

GOVERNMENT OF THE PEOPLE'S REPUBLIC OF BANGLADESH MINISTRY OF WATER RESOURCES

BANGLADESH WATER DEVELOPMENT BOARD

COASTAL EMBANKMENT IMPROVEMENT PROJECT PHASE-1 (CEIP-1)

Financed by World Bank with

Grant Contribution of PPCR - Climate Investment Fund

Quarterly Progress Report No. 18

January - March 2020

Progress Report for 3rd Quarter of GoB Fiscal Year 2019-20 Implementation Quarter 21 (since 01 January 2015)

Submitted to:

Project Management Unit CEIP-1

Prepared by
Sheladia Associates, Inc. (USA)
in association with BETS Consulting Services, Ltd.
Third Party M&E Consultants for Overall Project Implementation
(CONTRACT PACKAGE NO. CEIP-1/ C2/S3)





13 May 2020

BASIC DATA

Country : Bangladesh

Project Title : Coastal Embankment Improvement Project, Phase-1

Implementing Agency : Bangladesh Water Development Board

Report number : 18

Reporting Period : Quarter of January-March 2020

CURRENCY EQUIVALENTS

(Exchange Rate Effective May 15, 2013) Currency Unit = Bangladeshi Taka (BDT)

US\$ 1 = BDT 79

Currency Unit = Special Drawing Rights (SDR)

US\$ 1 = SDR 0.66269

FISCAL YEAR

July 1 - June 30

Grant Project Component: Pilot Program for Climate Resilience (PPCR)

2.1.1. Grant Source : Climate Investment Fund

2.1.2. Grant Amount : US\$ 25 Million 2.1.3. Date of Grant Approval : 29 May 2013

US\$ 5 Million are allocated for Project Component C 3 Long Term Monitoring, Research and Analysis of

Bangladesh Coastal Zone.

Table i-1: PPCR Expected Disbursements

Pilot Progra	Pilot Program for Climate Resilience (PPCR) Expected Disbursements (in US\$ Million)								
Fiscal Year	2014	2015	2016	2017	2018	2019	2020	2021	
Annual			10	10	5				
Cumulative			10	20	25				

Source: Project Appraisal Document, 2013

Loan IDA

2.2.1. Loan Number / Project ID : No. P128276
2.2.2. Loan Amount : US\$375 Million
2.2.3. Date of Loan Approval : 29 May 2013

2.2.4. Date of Loan Declared Effective /

Project Implementation Start Date : 02 Sep 2013 2.2.5. Expected Closing Date : 31 Dec 2020

Table i-2: IDA Expected Disbursements (US\$ Million)

	IDA Expected Disbursements (US\$ Million)							
Fiscal Year	2014	2015	2016	2017	2018	2019	2020	2021
Annual	5	5	10	45	75	75	75	85
Cumulative		10	20	65	140	215	290	375

Source: Project Appraisal Document, 2013



ACRONYMS AND ABBREVIATIONS

ADB Asian Development Bank

aka also known as

BDT Bangladeshi Taka

BFD Bangladesh Forestry Department

BoQ Bill of Quantities

BUET Bangladesh University of Engineering & Technology

BWDB Bangladesh Water Development Board

C&AG Controller and Auditor General

C-ESMP Contractor's Environmental and Social Management Plan

CCGP Cabinet Committee for Government Purchase

CCL Cash Compensation Under Law

CEGIS Center of Excellence for Geospatial Information Science

CEIP Coastal Embankment Improvement Project
CERC Contingent Emergency Response Component

CIF Climate Investment Fund
COI Conflict of Interest

CPTU Central Procurement Technical Unit
CQS Consultant Qualifications-Based Selection

CUL Compensation Under Law

DA Designated Account
DC Deputy Commissioner
DG Director General

DLAC District Land Acquisition Committee

DoE Department of Environment

DSC Detailed Design, Construction Supervision & Project Management Support Consultants
DDCS&PMSC Detailed Design, Construction Supervision & Project Management Support Consultants

DVD Digital Video Disk

EA Environmental Assessment

EC Entitlement Cards

ECC Environmental Clearance Certificate (of DoE)

EHS Environmental Health and Safety
EIA Environment Impact Assessment

EP Entitled Persons

EMF Environnent Management Framework EMP Environnemental Management Plan

Eol Expression of Interest

FAPAD Foreign Aided Project Audit Directorate

F&C Fraud and Corruption FGD Focus Group Discussion

FIDIC Federation Internationale des Ingenieurs Conseils (French); International Federation

of Consulting Engineers

FM Financial Management

FMS Financial Management Specialist

FO Field Office FY Fiscal Year



GAAP Governance and Accountability Action Plan

GBM Ganges, the Brahmaputra or Jamuna, and the Meghna

GCC General Conditions of Contract

GCM Global Climate Model

GIS Geographic Information System

GoB Government of People's Republic of Bangladesh

GPS Global Positioning System
GRC Grievance Redress Committee
GRM Grievance Redress Mechanism

ha hectare

HOPE Head of the Procuring Entity

HQ Headquarters

IC Individual Consultant

ICB International Competitive Bidding

ICBPQ International Competitive Bidding with pre-qualification

ICT Information and Communications Technology

ID Identification

IDA International Development Association (World Bank Group)

IFB Invitation for Bid

IMED Implementation Monitoring and Evaluation Division (Ministry of Planning

IOL Inventory of Losses

IPCC Intergovernmental Panel on Climate Change IPDP Indigenous Peoples Development Plan

IPM Integrated Pest Management
IPOE Independent Panel of Expert
IRM Immediate Response Mechanism
ISM Implementation Support Mission
IUFR Interim Unaudited Financial Report

IWM Institute of Water Modeling

JVS Joint Verification Survey

km kilometer

KMC Knowledge Management Consultants, Ltd. (RAP Team of DDCS&PMSC)

LAP Land Acquisition Plan
LCS Labor Contracting Societies

LG Local Government

LGED Local Government Engineering Department

MDSP Multipurpose Disaster Shelter Project

MEAG M&E Advisory Group

MIS Management Information System

MoL Ministry of Lands

MoWR Ministry of Water Resources M&E Monitoring & Evaluation

NCB National Competitive Bidding NGO Non-Government Organization

NID National ID

NOL No Objection Letter



NCR Non-Compliance Register/Record

O&M Operation and Maintenance

OP Operation Policy

PAH Project Affected Household PAP Project Affected Person

PAVC Property Asset Valuation Committee

PC Polder Committee

PCM Public Consultation Meeting

PD Project Director

PDO Project Development Objectives
PMU Project Management Unit

PMIS Project Management Information System
PPCR Pilot Program for Climate Resilience
PPE Personal Protective Equipment

PRAC Physical Relocation Assistance Committee

PRMP Procurement Risk Mitigation Plan
PSC Project Steering Committee

PY Project Year

Q Quarter

QBS Quality Based Selection QPR Quarterly Progress Report

RAP Resettlement Action Plan

RE Resident Engineer

REOI Request for Expression of Interest

RFP Request for Proposal

ROW Right-of-Way

RTI Right to Information

SAP Social Action Plan
SDR Special Drawing Rights

SECU Social, Environment and Communication Unit

SLR Sea-Level Rise

SMRPF Social Management and Resettlement Policy Framework

TA Technical Assistance
ToR Terms of Reference

UNDB United Nations Development Business

USD United States Dollar

WB World Bank

WMO Water Management Organization

WMIP Water Management Improvement Project

XEN Executive Engineer



Quarterly Progress Report No. 18 January-March 2020

Table of Contents

BASIC [DATA	•••••		i
ACRON	IYMS A	AND ABE	BREVIATIONS	ii
EXECU	TIVE SI	JMMAR	Υ	X
1.	PROJ	ECT BAC	CKGROUND	1
2.	PROJ	ECT INP	UTS	4
	2.1	Finance	e and Disbursements	4
	2.2	Project	Inputs – Personnel and Equipment	7
		2.2.1	Project Organization Chart	
		2.2.2	Project Management Unit (PMU)	8
		2.2.3	Detailed Design, Construction Supervision and Project Management Supp	
		Consul	tant (DDCS&PMSC)	8
		2.2.4	NGO Consultancy Service to Implement: (a) Social Mobilization with So	cial
		Action	Plan (including setting up WMOs), (b) Social Afforestation and (c) Integra	ated
		Pest M	anagement (IPM) Plan	9
		2.2.5	Consultancy Service for Long Term Monitoring, Research and Analysis	of
		Bangla	desh Coastal Zone	10
		2.2.6	Works Contractors	10
		2.2.7	Works Contractor Package 1	10
		2.2.8	Third Party M&E Consultants	14
	2.3		ement	
3.	STAT	US OF P	ROJECT OUTPUTS BY COMPONENT	16
	3.1	Output	s of Component A: Rehabilitation and Improvement of Polders	
		3.1.1	Outputs of A1: Rehabilitation and Improvement of Polders -Package 01	16
		3.1.2	Outputs of A1: Rehabilitation and Improvement of Polders –Package 02	21
		3.1.3	Output of A2: (a) Social Mobilization with Social Action Plan (including set	_
		•	IOs), (b) Social Afforestation and (c) Integrated Pest Management (IPM) Plan	
	3.2	_	s of Component B: Implementation of Social and Environmental Management	
	Fram	eworks	and Plans	
		3.2.1	Outputs of B1: Implementation of Social Action Plans	
		3.2.2	Outputs of B2: Implementation of Social Management and Resettlement Pol	•
			work (SMRPF) and Resettlement Action Plans (RAPs)	
		3.2.3	Outputs of B3: Implementation of EMF and EMPs	
	3.3	_	s of Component C: Construction Supervision, Project Monitoring and Evaluat	
	and C		Zone Monitoring	
		3.3.1	Outputs of C1: Detailed Design and Construction Supervision of Package 01	
		3.3.2	Outputs of C1: Detailed Design and Construction Supervision of Package 02	
		3.3.3	Outputs of C1: Detailed Design and Construction Supervision of Package 03	
		3.3.4	Outputs of C2: Third Party Monitoring and Evaluation of Project	40



			Outputs of C3: Long-Term Monitoring, Research and Analysis of Bangl	
			al Zone	
	3.4	Outpu	ts of Component D: Project Management, Technical Assistance, Training	g and
	Stra	tegic Stu	ıdies	
		3.4.1	Outputs of D1: Project Management Support and Audits	42
		3.4.2		
	3.5	Outpu	ts of Component E: Contingent Emergency Response	43
4.			MANCE INDICATORS	
5.	PLA	NS FOR 1	THE NEXT TWO QUARTERS AND BEYOND	47
	5.1	Planne	ed Outputs for Component A: Rehabilitation and Improvement of Polders	47
		5.1.1	Planned Outputs of A1: Rehabilitation and Improvement of Polders	47
		5.1.2	Planned Output of A2: Afforestation	48
	5.2	Planne	ed Outputs of Component B: Implementation of Social and Environn	nental
	Mar	nagemen	t Frameworks and Plans	49
		5.2.1	Planned Outputs of B1: Implementation of Social Action Plans	49
		5.2.2	Planned Outputs of B2: Implementation of Social Management and Resettle	ement
		Policy	Framework (SMRPF) and Resettlement Action Plans (RAPs)	49
		5.2.3	Planned Outputs of B3: Implementation of EMF and EMPs	50
	5.3	Planne	ed Outputs of Component C: Construction Supervision, Project Monitoring	g and
	Eva	luation a	nd Coastal Zone Monitoring	51
		5.3.1	Planned Outputs of C1: Detailed Design and Construction Supervision	51
		5.3.2	Design Work	51
		5.3.3	Preparation of Bidding Documents	51
		5.3.4	Construction Supervision	51
		5.3.5	Planned Outputs of C2: Third Party M&E Consultants	51
		5.3.6	Planned Outputs of C3: Long-Term Monitoring, Research and Analyst	sis of
		Bangla	adesh Coastal Zone	52
	5.4	Planne	ed Outputs of Component D: Project Management, Technical Assistance, Tra	iining
	and	Strategio	Studies	52
		5.4.1	Planned Outputs of D1: Project Management Support and Audits	52
		5.4.2	Planned Outputs of D2: Technical Assistance and Training	52
		5.4.3	Planned Outputs of D3: Strategic Studies and Future Project Preparation	52
	5.5	Planne	ed Outputs of Component E: Contingent Emergency Response	52
	5.6	Agree	d Actions	53
6.	CON	ITRACTU	IAL, LEGAL AND ADMINISTRATIVE MATTERS	58
	6.1	Works	S Contract W-01	58
		6.1.1	Performance Bonds and Insurance	58
		6.1.2	Invoices and Payments	58
		6.1.3	Contract Modifications	58
	6.2	Works	S Contract W-02	58
		6.2.1	Performance Bonds and Insurance	58
		6.2.2	Invoices and Payments	58
		6.2.3	Contract Modifications	58
	6.3	Works	s Contract W-03	58
	6.4	DDCS	&PMS Consultants Contract	59
		641	Invoices and Payments	50



	6.4.2	Contract Modifications	59
6.5	Third	Party M&E Consultants Contract	59
	6.5.1	Invoices and Payments	59
	6.5.2	Contract Modifications	59
7. ISS	UES AND	RECOMMENDATIONS	60
ANNEXES			A-1
An	nex 1 Ma	p of the Project Area	A-1
An	nex 2: Ba	sic Characteristics of the Project Polders as per PAD	A-2
An	nex 3: Ov	verview of PMU Staff	A-3
An	nex 4 Pro	ject Input: Budget and Disbursements- December 2019	A-6
An	nex 6 Go	vernance Accountability and Action Plan	A-29
Ke	v Perform	nance Indicators and Targets per PAD/DPP	A-35



List of Tables

Table 1: World Bank Disbursements to CEIP-1	X
Table 2: World Bank Disbursements to CEIP-1	4
TABLE 3: REVENUE EXPENDITURES / INPUT COST UP TO 2 ND QUARTER OF FY 2019-20 (AS OF 31 DEC 19)	5
TABLE 4: CAPITAL EXPENDITURES / OUTPUT COST AS OF 2 ND QUARTER OF FY 2019-20 (AS OF 31 DEC 19)	5
Table 5: Share of Disbursement which is Revenue Expenditure - FY 2017-18	6
TABLE 6: STATUS OF DEPLOYMENT OF MOST CRITICAL STAFF OF DDCS&PMS CONSULTANT	8
Table 7: Manpower Mobilized by Package 01 Contractor	
Table 8: Required Equipment –Estimate of DDCS&PMSC Package 01	11
TABLE 9: EQUIPMENT DEPLOYED BY PACKAGE 01 CONTRACTOR AS OF 31 DECEMBER 2019	11
Table 10: Manpower Mobilized by Package 02 Contractor	
Table 11: Equipment Requirements and Status – Package 02	
TABLE 12: EQUIPMENT DEPLOYED BY PACKAGE 02 CONTRACTOR AS OF 31 DECEMBER 2019	13
TABLE 13: NUMBER OF MANUAL AND AUTOMATED CC BLOCK MACHINES BY LOCATION	16
Table 14: Package 01 Progress on Embankment Re-sectioning/Retired in kms	17
TABLE 15: PACKAGE 01 PROGRESS ON EMBANKMENT EARTHWORK IN M ³	18
Table 16: Summary of Number of Hydraulic Structures in Progress by Polder	18
Table 17: Package 02 Progress on Embankment Re-sectioning/Retiring in kms	21
TABLE 18: PACKAGE 02 PROGRESS ON EMBANKMENT EARTHWORK IN 000 M3	22
TABLE 19: CC BLOCK PRODUCTION OF PACKAGE 2	23
TABLE 20: NUMBER OF TITLED AND NON-TITLED ENTITIES (EXCLUDING TENANTS AND WAGE LABORERS) IN PACKAGE 01 POLD	ERS. 26
TABLE 21: BREAKDOWN OF NON-TITLED EPS BY POLDER AND CATEGORY IN PACKAGE 01	26
TABLE 22: STATUS OF NON-TITLED EPS COMPENSATION PAID IN PACKAGE 01	27
Table 23: Status of Relocation of Compensated EPs	27
TABLE 24: PAYMENTS TO TITLED EPS — PACKAGE 01	27
TABLE 25: SUMMARY PROGRESS OF LAP AND RAP IMPLEMENTATION — PACKAGE 01	28
Table 26: Land Requirement for Package-01	
Table 27: Status of Land Acquisition – Package 01	
Table 28: Focus Group Formation and Number of Meetings-Package 01	29
Table 29: Number of Titled and Non-Titled Entities (excluding tenants and wage laborers) Pkg 02	
TABLE 30: BREAKDOWN OF NON-TITLED EPS BY POLDER AND CATEGORY IN PACKAGE 02	
TABLE 31: STATUS OF NON-TITLED EPS COMPENSATION PAID IN PACKAGE 02	
Table 32: Status of Relocation of Compensated EPs	32
TABLE 33: PAYMENTS TO TITLED EPS – PACKAGE 02	32
Table 34: Summary Progress of LAP and RAP Implementation – Package 02	
Table 35: Status of Land Acquisition – Package 02	34
Table 36: Focus Group Formation and Meetings-Package 02	
Table 37: Project-Affected Rakhine People	
Table 38: Overall Environmental Safeguards activities	
TABLE 39: ENVIRONMENTAL TRAINING OF CONTRACTOR EXPATRIATE AND LOCAL WORKERS - PACKAGE W-01	37
Table 40: Environmental Training of Contractor expatriate and local workers - Package W-02	
Table 41: Achievement of Afforestation Program	
Table 42: Status of Design for Package 02	
Table 43: Status of Design for Package 03	
TABLE 44: STATUS OF PMU INSTITUTIONAL SETUP AND FINANCIAL MANAGEMENT ARRANGEMENTS	
Table 45: Estimate of Area and Population Protected by the Embankment Works – Dec 2019	46



List of Figures

FIGURE 1: ACTUAL AND PROJECTED DISBURSEMENTS AS OF 30 SEPTEMBER 2019 (USD MILLION)	XI
FIGURE 2: ACTUAL AND PROJECTED EXPENDITURES AS OF 30 SEPTEMBER 2019 (USD MILLION)	XII
FIGURE 3: PROJECT ORGANIZATION CHART	7
FIGURE 4: COMPARISON OF EQUIPMENT AVAILABLE AND REQUIRED — PACKAGE 01	12
FIGURE 5: COMPARISON OF EQUIPMENT AVAILABLE AND REQUIRED — PACKAGE 02	14
FIGURE 6: CUMULATIVE GRIEVANCES – PACKAGE 01	30



Quarterly Progress Report No. 18

January-March 2020

EXECUTIVE SUMMARY

Introduction

This Quarterly Progress Report (QPR) presents the status of project inputs and outputs and provides information on the activities, processes, accomplishments, constraints, issues and recommendations for the January – March 2020 quarter. It covers all consultancies and contracts of the Project and thus is a consolidated progress report.

The QPRs are intended to provide the Project Director, Project Steering Committee (PSC) and World Bank with information on emerging issues as well as a record of the project as it evolved through the last quarter. It is intended to also show the plans for the project overall, and specifically the next two quarters and to report progress against the respective targets. Should delay occur the report aims to alert as to the potential impact which such delay may have on the project schedule overall. The report consolidates the individual reports of several implementing partners under the project. These partners will present their own data. In general, such data would be incorporated as it was reported and the PMU and the M&E team may also verify data independently.

The Executive Summary contains the following sections:

- Summary of Achievements during the Quarter and Annual
- Issues and Recommendations
- Summary of Plans for Next Two Quarters

Summary of Achievements during the Quarter

Disbursements and Expenditures

Data for the quarter could not be obtained from PMU due to the stay-at-home order of the GoB; PMU has not produced the requisite IMED reports from which our official data are drawn. Therefore, the following sections report prior quarter figures.

Cumulative figures of disbursements from the World Bank (and PPCR) to the BWDB appear below, converted from BDT to USD at a rate of 79 BDT per USD.

Disbursements to the Project stand at 47.07% of the total amount <u>as of 31 December 2019</u> which is up very slightly from 46.95% in the prior quarter and up from the prior fiscal year's 25.72%. The total disbursed to date is \$188.3 million comprised of IDA Credit US\$169.3 m plus Trust Fund PPCR Grant US\$ 24.9 million.

Table 1: World Bank Disbursements to CEIP-1

Cumulative as of	IDA Credit	PPCR Grant	Total	As % of Total
Given Date	(USD million)	(USD million)	(USD million)	Project Cost
31-Mar-20	Not available	Not available	Not available	Not available
31-Dec-19	165.709	24.920	190.629	47.66%



30-Sep-19	163.342	24.920	188.262	47.07%
30-Jun-19	163.342	24.474	187.816	46.95%
30-Jun-18	82.871	20.000	102.871	25.72%
30-Jun-17	38.481	16.876	55.357	13.84%
30-Jun-16	17.215	8.608	25.823	6.46%

As of March 2020, the Loan had become effective for 79 months. According to the IMED reports prepared by PMU (and using the original exchange rate of BDT 79 per USD), total disbursement by the project is as follows:

December 2019 - US\$ 178.6 million, or 44.7% of total project cost
 September 2019 - US\$ 173.7 million, or 43.4% of total project cost
 June 2019 - US\$ 173.6 million, or 43.4% of total project cost
 June 2018 - US\$ 97.0 million, or 23.4% of total
 June 2017 - US\$ 50.4 million, or 12.6% of total

Figure 1 compares the actual disbursement to the project and actual project expenditures with the planned disbursement levels as per the Project Appraisal Document. There was a dramatic improvement during the FY18/19 as works and land acquisition expenditures accelerated that year. Expenditures by CEIP-1 in the first two quarters of FY19/20 are level but this is due in part to the monsoon season each year, but in this case also due to delays in submitting and processing IPCs.

Disbursement by World Bank to CEIP-1 and
CEIP-1 Expenditures

400

CEIP Expenditures

350

Planned Disbursements by WB
per PAD

Actual WB Disbursement

240

Actual WB Disbursement

250

165

174.3

178.6

100

85

103

104

255.8

Planned Disbursement

240

Actual WB Disbursement

240

190.6

187.8

174.3

178.6

174.3

178.6

174.3

178.6

Figure 1: Actual and Projected Disbursements as of 31 December 2019 (USD million)

A total of \$101.27 million is projected to be expended during the current FY 2019-20. During the last quarter, a modest \$4.3 m has been expended. Current quarter data is not available.



Figure 2 presents the expenditures through 31 December 2019 and projected expenditures classified by capital and revenue categories. Capital expenditures include physical works and land acquisition costs while revenue expenditures include consultancies, resettlement compensation and project administration. The expenditures as of the original closing date of 31 December 2020 are projected to reach less than \$270 million so the proposed extension through 30 June 2022 is warranted.

Annex 4 provides further details on the status on Finance and Disbursements by the Project.

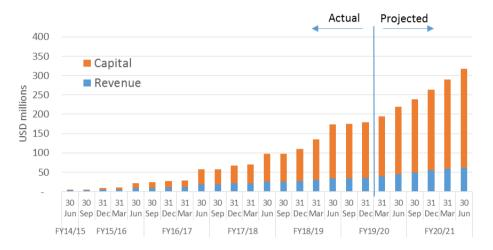


Figure 2: Actual and Projected Expenditures as of 31 December 2019 (USD million)

Institutional Arrangements

The PMU is staffed with qualified and dedicated professionals, and most key positions have been filled. The PD position has been filled continuously, and the Deputy PD position has finally been filled in January 2020. The Financial Management Specialist became vacant on 30 September 2019 but has since been filled.

Procurement

All the action of items has already been done with the last consultancy contract - Feasibility studies and Preparation for Design for CEIP-2 — having been evaluated for calling expressions of interest. The EOI submission date was 31 January 2020.

Works - Contract 01

Contractor : CHWE (China)

Contract Signature Date : 01 November 2015

Notice to Commence : 26 January 2016

Original Contract Duration: 36 months to 25 January 2019 Proposed Revised Duration: 53 months to 25 June 2020

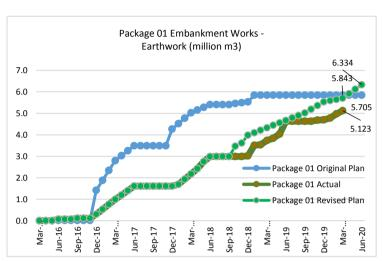
Physical progress was slow in the first 12 months but improved substantially thereafter starting with the 2017/18 construction season and especially during 2018/19. A revised Work Program was approved in August 2018 which shows completion in June 2020 – an extension of 17 months.



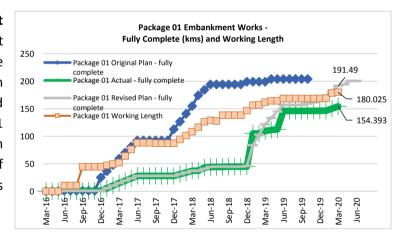
There has been exceptionally good physical progress during the quarter. At the 50-month mark (94% of time consumed considering the new completion date), progress stands at 87% complete by the Consultant's calculation up from 81.5% in the prior quarter. However, with only 3 months remaining in the contract, the rains about to start and the COVID-19 challenges, the balance of the works are not going to be completed by the 25 June2020 end date.

Physical progress as of March 2020 is shown in the figures which follow, comparing it to the status of previous quarters and years.

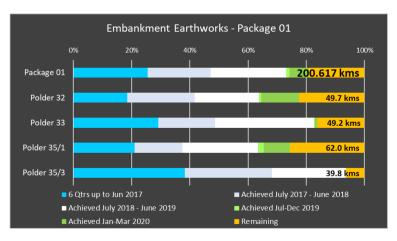
Embankment works stand at 80.9% complete as of 31 March 2020 in terms of m³ of earthwork compared to 74.2% on 31 December 2019. This is not a particularly strong increase this quarter given that it is dry season.



The working **length of embankment** as of 31 March 2020 stands at 180.03 kms of which 154.39 kms are fully completed which is up from 178.59 kms working length and 150.04 kms fully completed as of 31 December 2019. This represents an increase from 74.8% to 77.0% of total contract length of 200.617 kms as being fully complete.

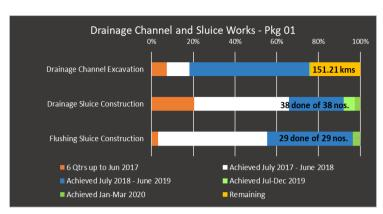


While Package 01 has achieved 80.9% progress for **embankment earthworks** in cubic meter terms, there is variability across polders. Polder 35/3 is the furthest advanced at 94.0% complete, Polder 33 at 83.85% complete, then Polder 32 at 77.55% and 35/1 approaching 74.80%.



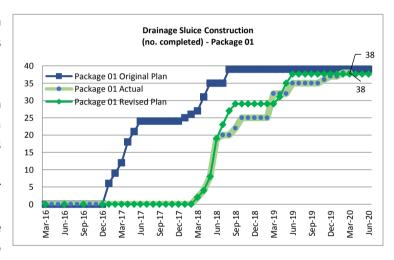


There was only 0.5% additional work done during the quarter on drainage channel excavation and this is unexpected as it was the dry season. While drainage channel work is showing only 75.9% completion, the DDCS&PMS Consultants advise that "a length of 33.160 km is required to be omitted from the re-excavation program of CEIP-1 as this length is



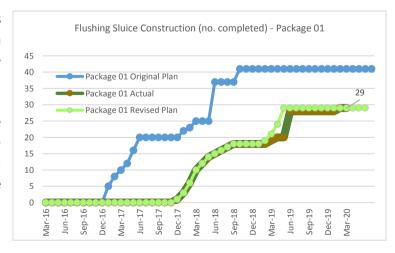
fully effective to provide the purposes of the drainage system." In such case the accomplishment of 115.55 kms of drainage channel work (out of 118.05) represents 97.9% achievement and only 2.5 kms remain to be done.

New drainage sluice construction progress percentage is calculated as the number of sluices completed divided by the target number. Progress stands at 100% in March 2020 compared to 97.3% progress in December 2019, meaning all 38 drainage sluices are now completed. This compares to 37 in December 2019 and 35 as of September 2019. Also, the 2 drainage sluices to be repaired were completed prior to June 2019.



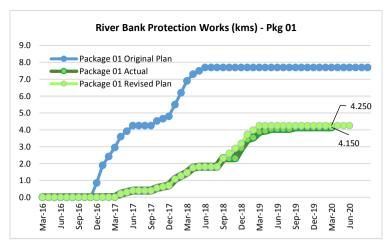
All 29 **new flushing sluice** works were fully completed as of March 2020 which compares to 28 in the prior quarter December 2019.

As for **flushing inlet repair**, 13 of the 14 structures are repaired and the last one is in process. This is up from 12 structures fully repaired in the quarter ending December 2019.

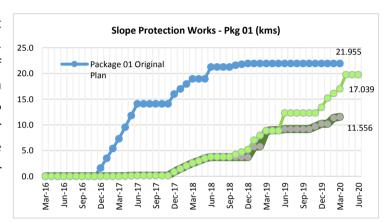




Bank protection works stand at 4.15 kms out of 4.45 kms to be done. Works remain to be completed only in Polder 35/1. This was same level of progress as in the prior quarter and compares to 4.05 kms done as of June 2019.

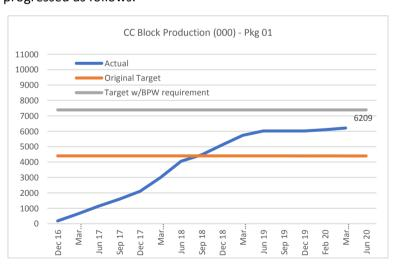


Slope protection works stand at 11.566 kms done out of 19.766 kms. This represents a 58% level of progress and compares to a cumulative figure of 10.216 kms (51% progress) done at the end of the prior quarter. Slope protection works are fully completed in only one polder – Polder 35/3.



Package 01 CC block production has progressed as follows:

6.209 million
6.031 million
6.015 million
6.015 million
5.738 million
5.118 million
4.470 million
4.056 million
2.994 million
2.097 million
1.586 million
1.140 million



There has been some CC block production in Package 01 during the past quarter at approximately 179,000 blocks. In the 12 months ending March 2020, only about 471,000 blocks have been produced. If Package 01 still requires 7.386 million blocks in total, then another 1.177 million blocks will need to be produced. Under the best circumstances, this will require another 6 months, taking the operation to late 2020. Current production has reached 81.4% of the required number.



Works - Contract 02

Contractor : CICO (China)

Contract Signature Date : 08 March 2017

Notice to Commence : 12 July 2017

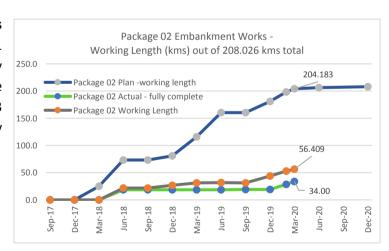
Contract Completion : 11 January 2021

Contract Duration : 42 months

- Mobilization and physical progress have been very slow, but there has been some improvement in the current construction season. As of March 2020, 32.5 months of this 42-month contract period have elapsed, or 77% of the time. Works overall stand at 50.61% complete by the Supervision Consultant's calculation, which is an appreciable change from the 28.85% progress level of June 2019. Based on the revised work program submitted by the Contractors in March 2020 itself, the progress target is 52.65%.
- Out of 50 **drainage sluices**, the contractor is working on 22 that are essentially completed, and 13 others are in progress.
- Out of 51 **flushing sluices**, the contractor is working on 16 nos. that are essentially completed and 5 others are in progress.
- About 432,431 CC blocks have been produced in the last quarter for a cumulative production to date of 5,483,131 CC blocks as of 31 March 2020 compared to a requirement of 8.45 million blocks.
- Emergency works were undertaken in five locations in three Polders.

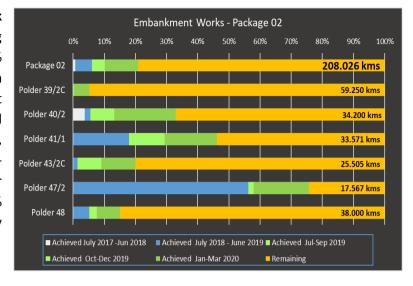
The following figures present some of the works achieved to date.

The working length of **embankments** as of 31 March 2020 stands at 56.41 kms of which 34.00 kms are fully completed. This compares to the prior quarter working length of 43.83 kms of which 19.17 kms were fully completed.



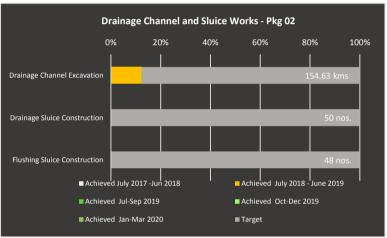


Embankment earth work progressed incredibly well during this quarter. It stands at 20.8% complete compared to 10.2% in the prior quarter. The initial effort in embankment works focused almost exclusively on Polder 40/2, but during the past year and one-half the earthworks on Polder 47/2 have advanced to 75.7% complete and work got under way in all the other polders.

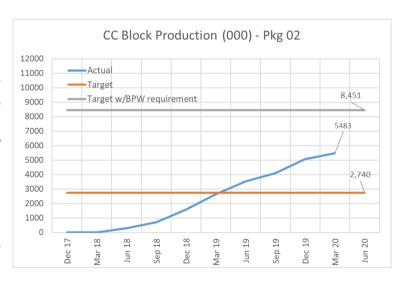


Except in Polder 39/2C, work has started on **drainage channels**, for a total of 19.081 kms in Package 02. The Package 2 requirement is for 154.63 kms in total. This represents progress of 12.3%.

As for structures, while none are fully complete, 22 drainage sluices and 16 flushing sluices are nearing completion. The target of flushing sluices is actually 51 per the restructuring, but 3 sluices are reported to require repair only.



CC block production as of 31 March 2020 reached 64.9% of the total required up from 59.8% at the end of December 2019. The achievement this quarter was 5.1% total required production compared to 10.2% in the prior quarter. At this rate, the total can be reached in about 7 more quarters, or December 2021. Clearly, the production must be scaled up to reach the target before the contract end date or an extension of time will be required.





Design and Supervision

The DDCS and PMS Consultants have been in place since January 2015 and have been carrying on their work diligently. Their major responsibilities are:

- a) Detailed Engineering Design and Construction Supervision for remaining Polders
- b) Project Management Support,
- c) Preparation of EIA of remaining Polders, and
- d) RAP

The DDCS&PMSC is comprised of Royal HaskoningDHV in association with DevCon/KMC/CEGIS, DPM, IWM and DHI.

All detailed designs have been completed for Package 01 works in 2015, based on modeling that determined the design parameters as well as geotechnical surveys and investigations. Designs were approved by the BWDB Design Circle.

In Package 02, design approval is still awaited for the 8 closures. The flood wall is no longer needed. Other works were designed and approved in 2018.

The design of Package 03 polders commenced during the October-December 2016 quarter and stalled out at about 25% complete for two years. The design was, in fact, completed on 07 October 2019. The approval process must now be expedited.

SI	ltem	Package 03	31 De	c 2019	31 Mar 2020	
31	пеш	Target	Designed	Approved	Designed	Approved
1	Embankment (kms)	209.98	209.98	209.98	209.98	209.98
2	Drainage Channel (kms)	167.37	167.37	0	167.37	0
3	Drainage Sluice (no.)	53	53	5	53	15
4	Flushing Sluice (no.)	19	19	0	19	0
5	Riverbank Protection (kms)	1.6	1.6	0	1.6	0
6	Embankment Slope (kms)	4.78	4.78	0	4.78	0

Environment

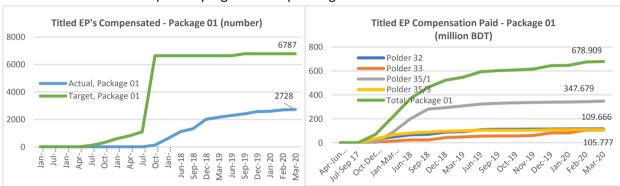
During the reporting period, WB comments on the EIA of polder 14/1 were addressed, the report was shared with IPOE (environment) and currently under his review. WB comments on EIA of Polder 14/1 are also being addressed with remaining EIAs of Package-03. After approval from WB, EAPs of Contractor of W01 were translated in Bengali and Chinese languages during the reporting period. Bi-Annual Environmental Monitoring Report was submitted to WB and received WB comments and submitted the revised report addressing the comments. Fourth Annual Environmental Audit was carried out by 3rd Party M&E Consultants during the reporting period. Contractor of W01 conducted training on EHS issues for its 1, 606 expatriate and local staff, and Contractor of W02 conducted the said trainings for its 885 local and expatriate staff. Some refresher training was ongoing during the quarter. Twice-monthly environmental checklists are being submitted by the Contractors to the supervision consultants.



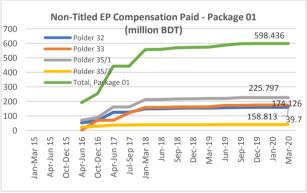
RAP/LAP Preparation and Implementation

Package 01

- 40.2% of titled landholders have been compensated to date up from 38% in the prior quarter and double the number of landholders from a year earlier when 1,334 titled landholders had been paid. An additional 164 nos. titled landholders were compensated for their land during the quarter, bringing the number to 2728 EPs, for a total payment of BDT 679 million up from BDT 644 million in the prior quarter.
- **87.3% of non-titled** EPs have been compensated (4054 out of 4645 total) and 97.7% of these EPs (94.2% of all non-titled EPs) have relocated from the right-of-way (ROW) as of 31 March 2020. Amount of compensation paid to non-titled EPs so far is BDT 597.117 million.
- PMU is pro-actively facilitating the payment of compensation for land by DCs to an increased number of titled EPs (currently 2728 nos. out of 6787 nos. have been compensated).
- To date, 167 **grievances** have been raised with 49 resolved on the spot and 114 resolved by GRC. There are reportedly 4 grievances pending.



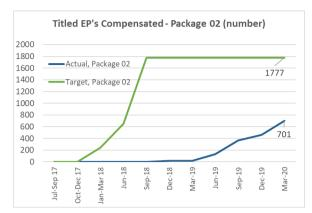


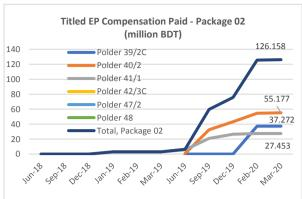


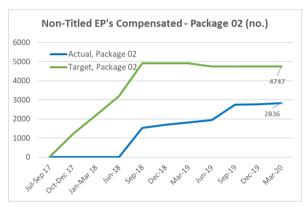
Package 02

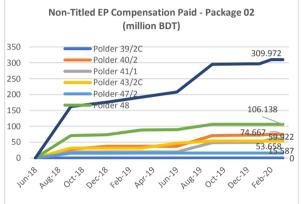
- **4.06% of titled EPs** (701 out of 17257) have been compensated to date, up from 2.67% in the prior quarter. The total payment to date is BDT 127,67 million.
- **59.74% of non-titled EPs** (2836 Out of 4747) have been compensated to date up from 59.14% in the prior quarter. The total payment to date is BDT 309.972 million.
- As of the Oct-Dec 2018 quarter, all PAVCs have been formed.











Monitoring and Evaluation

Key accomplishments January-March 2020 include:

- Prepared the 17th Quarterly Progress Report.
- Prepared the 4th Annual Environmental Audit Report.
- Participated 8th Bi-Annual Environmental Report.
- Reviewed and commented on Technical Reports and QPR of Long-Term Monitoring Consultant.
- Reviewed and commented on the MPR and QPR of the NGOs
- Aided the NGOs on use of the monitoring tracking tool in excel for the NGOs program which was finalized with input of the World
- In process of cleaning data from the second round Baseline Survey for Package 02 households and mid-line survey for Package 01 households covering general population, PAHs and comparison households.
- Reviewed and commented on progress reports of DDCS&PMS Consultants
- Made field visits for monitoring of implementation, physical progress, and safeguards compliance and consultation with PAPs.
- Web based PMIS is now on Live <u>www.ceip-bwdb.gov.bd</u>
- Advanced the development of the web based PMIS.
- Participated in World Bank field visits.



Administration

In the prior quarter, a draft DPP proposal was submitted to the World Bank through ERD focusing on the re-allocation of Package 03 budget and seeking additional funds to cover additional Bank Protection Works, Land Acquisition fund shortfall and the extension of time to June 2022 to accommodate the works and appurtenant services. This proposal is currently under discussion.

Issues and Recommendations

New Issues

b....

Issue QPR18-1: COVID-19 Pandemic Inhibits Field Visits and Physical Progress to Some Extent

Status:

- Package 01 progress advanced from 81.51% complete on 31 December 2019 to 87.00% on 31
 March 2019. With the public holiday in effect during part of March, all of April and now
 continuing into May, Package 01 progress advancing to completion by 30 June 2020 will be a
 bigger challenge than was already the case.
- Contractor, supervision consultant, M&E consultant and NGO teams are clearly hampered by the social distancing standards that are rightly being observed.

Recommendation:

DDCS&PMS Consultant may request the Contractors to employ drone technology and video uploads to provide near real-time images of the status of works that could be shared with PMU, M&E Consultants and the World Bank. Work methods may be observed using cameras and local works inspectors may need to be guided by phone or even trained so they may properly note and report their observations in the absence of more senior staff. PPE must now include face masks for all workers and visitors and procedures for sanitizing any commonly touched items. The Contractors may need to train staff in improved (intensified) hygiene practices and, in fact, it is recommended that they develop a COVID-19 Practices Guideline that should then be reviewed and approved by the DDCS&PMS Consultants.

Red Flag Issues Unresolved from Prior Quarters

All of the "red flag" issues – new and old – are both urgent and important and they must be pursued in parallel. The issues bulleted below represent the full list of most critical among the issues remaining unresolved from prior quarters. The numbering scheme relates to the quarterly report in which the issue was first raised, followed by the serial number of the issue in that report.

- Issue QPR17-1: Completion of Package 01 Works by June 2020 Contract End Date is Unlikely. As DDCS&PMS report in their MPR of December 2019, overall physical progress of Package 01 works stood at 82.26% on Polder 32, 92.07% on Polder 33, 58.76% on Polder 35/1, 92.13% on Polder 35/3 and 81.51% for Package 01 as a whole (and as of 31 March 2020, it stood at 87.00% complete as a whole). In Polder 35/1, 41.24% of the work remains to be done by June 2020. Also, except for the drainage and flushing sluices, it is questionable whether the other interventions will be finished in time.
- Issue QPR17-2: Land Acquisition for Polder 35/1 Embankment Realignment is Stalled. Due to erosion of the river at Polder 35/1, the alignment of the embankment has been shifted,



so a new 6.93 ha (1.8 kms) of land need to be acquired. The Consultant team has submitted the land acquisition proposal to DC office on 18 February 2019. For unknown reasons, the DC office has not yet sent the request to MoL for approval.

- Issue QPR17-3: Public Awareness of Grievance Redress Mechanism Needs to be Enhanced. During the last 5 quarters for Package 02 (through December 2019), no new grievances have been reported. This would be good news if there are actually no issues, however, this is highly unlikely as the construction work is going on and RAP and LAP are being implemented. During field visits of M&E team, it was found that most PAPs are not aware of the GRM or they may have forgotten because it has been a few years since the awareness raising campaign was done by the DDCS&PMS Consultant. Access to grievance redress is not only the right thing to have in place for the benefit of the project-affected persons and communities, it is a covenant of the loan agreement with the World Bank. Furthermore, such access benefits the project by bringing issues to the fore before they reach a crisis level or produce bad publicity that could in the most extreme cases halt the project altogether.
- Issue QPR17-4: Slow Formation of WMOs Will Adversely Impact Project Benefits. CEIP-1 seeks to provide coordination among the competing needs of various users and to ensure equity and sustainability by assigning operation and maintenance responsibility to the Water Management Groups (WMG) and polder-level Water Management Associations (WMA). As of 31 March 2020, only 52 (Khulna 11 & Bagerhat 41) of 146 WMGs have been formed but no WMAs formed yet. There are several reasons including delays in mobilization, less experienced professionals or key staff vacancies, lack of support (or even opposition) from local community leaders and in some cases lack of the NGO's experience in consultancy work. Further delay of having trained WMOs in place will adversely affect the planned benefits from the project as effective water management must occur in parallel with the physical improvements that are put in place.
- Issue QPR16-1: NGO Package S01-C (Pirojpur District) and Package S01-E (Patuakhali District) work progress is slow. NGO Package S01-C (Pirojpur District) has received notice to commence on 24 February 2019 and Package S02-E has received notice to commence on 02 May 2019. While the inception phase work has been done the tasks related to formation of WMOs have not sufficiently advanced. A revised realistic timetable for deliverables should be prepared within the original duration of the contract and the NGOs should commit to meet these new deadlines.
- Issue QPR16-2: Supervision Consultant Key Staff Vacancies Are Likely to Impede Work. The RE of Package -2 have been absent for over a year, however RE of Package -1 has joined in his In prior quarter. The national Social Safeguard Specialist has also been absent for a long time. Key staff must be remobilized as the 2019/20 construction season gets underway.
- Issue QPR15-1:Communities Near Newly-Constructed Drainage Sluices that are in Operation Are Experiencing Problems. Five drainage sluices in Polders 32 and 35/3 have been completed and have been in operation since early 2019. At each location, community members are reporting that they continue to suffer from salinity and/or waterlogging because the gates do not fully close. The Contractor should rectify and monitor water quality (specifically, salinity and pH) in the area affected in the interior of the polder. In cases where it is a social issue, the NGO responsible for the WMO formation and any ad hoc WMO



committee already in place should be made aware of the issue so they may participate in its resolution.

- Issue QPR15-3: DDCS&PMS Consultants do not meet all tasks of LAP preparation as per contract. The LAP-related part of the scope of work includes: land management data; digital representation of cadastral maps and revenue maps with the plot number; central repository of all the land related data, owner details etc.; pictorial representation of Land Map on Satellite image; Viewing of daily Land Acquisition status on color coded thematic map; Customized report generation with graphical representation on charts, graphs with dashboard; Land Cost Estimation, Calculation & Payment to the Land owner; etc. A time-based action plan to deliver all elements should be developed by the Consultants and implemented.
- Issue QPR12-1: Package 02 Contractor physical progress is weak. Comparing to Package 01 Contractor's progress five quarters after notice to proceed, the Contractor for Package 02 is off to a much worse start even though they are doing slightly better with respect to structures. Progress of the Package 02 contractor stood at about 5.65% (as of December 2018) whereas at this same point in time after NTP, the progress of the Package 01 contractor was about 18%. As of September 2019, after more than two years, progress is 33.3%. Even if one considers that Package two is 42 months compared to 36 for Package 01, the performance is poor. Resource-based detailed modular planning is required and Package 02 Contractor's senior management must continue to be engaged by DDCS&PMS Consultant and PMU.
- Issue QPR9-1: **Functionality of PAVCs, PRACs and GRCs is At Risk.** Simply due to the lack of honoraria or allowance, committees that are critical to the Project are not functioning well and are at risk of losing the interest of participants. Participation in these committees represents additional duty and requires extra effort and expense for travel, which is not compensated. Since the World Bank will not cover additional payments to government employees and since it is the practice of GoB to pay honorarium for such service, it is recommended that the GoB consider including its own funds for such purpose in the revised DPP.
- Issue QPR6-2: **Engineer Needs to Deploy Additional Site Staff** now that the Package 02 Contractor is mobilizing. The DDCS&PMS Consultants have submitted a request for budget re-allocation for this purpose to the PMU and the way forward must be agreed quickly so there is adequate supervision in place. This is still pending with BWDB.
- Issue QPR4-1: Land Acquisition Cost Has Increased Dramatically. World Bank and GoB to consider and formally agree on the budget re-structuring and financing to meet the increased land acquisition costs. Restructuring has now been agreed between the parties. Formal DPP approval is pending.
- Issue QPR4-4: **Livelihood Restoration Program Needs Attention**. Limited training needs assessment has been done and no training delivered to date.
- Issue QPR2-2: DPP (GoB Authorizing Document) and Loan Agreement Amount Requires
 Amendment to accommodate cost increases in estimated cost of works, land acquisition and consulting services (and change in the USD/SDR Exchange Rate as well as change in tax rate).



This process takes as long as one year. In 2019, the BWDB submitted a draft proposal for DPP revision to the World Bank through ERD that takes the project through June 2022.

- Issue QPR2-10: Capacity Building and Independent Advice Needed for PMU/BWDB in FIDIC and Contract/Claims Management. While these competencies are not expected of the PMU since the Engineer has been hired for this purpose, such training and advice would benefit the Project and the BWDB. The World Bank has provided a useful one-day orientation in 2016 followed by another in April 2018, but more is needed.
- Issue QPR1-4: LAP and RAP and the compensation payments must be expedited so that work sites can be handed over to the Contractor. As of 31 March 2018, compensation to non-titled EPs stood at 83% of compensated EPs for Package 01 and 95% of this number have vacated their premises (thus 79% of all non-titled EPs). This is good progress, but it spanned 18 months. As of March 2020, after more than four years, only to 2728 titled land-holders out of a total of 6787 in Package 01 have been compensated 40.2% of titled EPs. While the scattered, non-contiguous encumbrance free stretches of embankment may have been a constraint initially, they are much less an issue now. Efforts must be made to avoid this type of problem persisting in Package 02, where after two years (as of June 2019), only 134 of 1777 titled EPs have been compensated and as of March 2019 only 701 out of 17257

Status of All Issues Raised in Prior Quarters

All the issues from the prior Quarterly Progress Reports – whether red flag issues or otherwise – are summarized in the chapter on Issues along with the current status of implementation of recommendations.

Summary of Plans for the Next Two Quarters

Finance and Administration:

- Additional disbursement will be requested from the World Bank.
- Revised DPP will be further discussed with a view to reprogramming and increasing funding level to address priority and global requirements of CEIP-1.
- Extension period budget expected to be finalized for DDCS&PMS Consultants and for M&E Consultants.

Procurement:

- For Package 03, the RAP/LAP and tender document preparation will be completed.
- Call for EOI will be issued for the Consultancy Services for the Feasibility Studies and Preparation of Design for the next phase of CEIP, shortlist will be announced, and proposals will begin to be evaluated.

Design:

Complete the small amount of Package 02 and 03 design that is outstanding and obtain approval.



Works:

Package 01

Notice to commence was issued 26 January 2016. EOT was granted to 30 June 2020.

SI	Activity	Contract Quantity	thr	Done through June 2018		one om -June 2019	Work to be completed during 2019-20	
			Full	Part	Full	Part	Full	Part
1	Embankment	200.617 kms	44.25	84.63	101.91	22.387	54.454	0.00
2	Drainage Channel excavation	151.21 kms	27.51	0	87.26	0	36.44	0.00
3	Drainage Sluice construction	38 nos.	20	12	15	3	3.00	0.00
4	Drainage Sluice repair	2 nos.	0	2	2	0	0.00	0.00
5	Flushing Sluice construction	30 nos.	15	6	13	1	2	0.00
6	Flushing Sluice repair	14 nos.	0	9	12	1	2	0.00
7	Slope protection	19.966 kms	3.73	0	11.58	0	4.652	0.00
8	River Bank protection	4.45 kms	2.19	0	1.86	0	0.40	0.00
9	Closure	1 no.	0	0	0	0	1	0.00

Package 02

Notice to commence was issued 12 July 2017, but physical works got underway in January 2018.

SI	Activity	Contract Quantity	Do thro	ugh	Dor from	n		completed 2019-20
			June 2		Jul 2018-Ju		F. II	Dovt
			Full	Part		Part	Full	Part
1	Embankment	208.71 kms	18.6	3.3	0	13.24	100	0.00
2	Drainage Channel excavation	154.632 kms	0	0	19.081	0	100	0.00
3	Drainage Sluice construction	50 nos.	0	1	0	19	23	0
4	Drainage Sluice repair	6 nos.	0	0	0	1	6	3
5	Flushing Sluice construction	50 nos.	0	8	0	15	30	0
6	Flushing Sluice repair	30 nos.	0	0	0	2	8	0
7	Slope protection	9.48 kms	0	0	0.15	0	5	0.00
8	Riverbank protection	4.92 kms	0	0	1.9	0	3	0.00
9	Closure	8 no.	0	0	0	0	4	0
10	Road Pavement on embankment and	51 kms	0	0	0	0	0	0
10	road crossing embankment	21 KIII2	U	U	U	U	U	U
11	RCC Flood Wall construction	0 kms						
11	(no longer required)	(was 17)						

Construction Supervision:

The DDCS&PMSC will continue their focus on detailed planning with the Contractors to enable better monitoring to take place and more timely action on Contractor's part as delays will become apparent earlier. The S curves for Packages 01 and 02 appear at the end of the Executive Summary.

RAP/LAP:

The plans for RAP and LAP of Package 01 covering the next two quarters include:

- DLAC meeting for 0.58 ha of land in Polder-32 and 0.68 ha of land in Polder-35/3.
- DLAC meeting in section from km 4.250 to km 4.500, from km 14.750 to km 17.000.
- Program for development of database of land ownership and land taking under existing embankments with timetable.
- Ensure PRAC and GRC are functional and pro-actively supporting PAPs that will be displaced.



The plans for RAP and LAP of <u>Package 02</u> covering the next two quarters include:

- Polder -39/2C: Issue notice under section (U/S)-7 will be served for the remaining two (2) mouzas; these are under Jhalokathi District.
- Polder-40/2: Out of 12.45 ha of land to be handed over only 0.77 ha land is not yet handed over; it is pending a court case.
- Polder-43/2C: Out of eleven (11) mouzas issue notice under section (U/S)-4 has been served for five (5) mouzas. For the remaining six (6) mouzas DLAC has approved four (4) mouzas for acquisition and two (2) mouzas are under process. Issue notice under section (U/S)-4 will be served for another two (2) mouzas.
- Polder-47/2: Notice under section (U/S)-7 will be issued for all lands.
- Polder-48: Out of 1.07 ha of land possession received for 0.90 ha. Notice U/S-4 will be issued for the remaining 0.17 ha land.
- Payment of compensation for titled EP's will continue.
- Ensure PRAC and GRC are functional and pro-actively supporting all affected persons, PAPs that will be displaced, and relocation process.
- Development of database of land ownership and land acquisition under existing embankments with timetable (representative sample from each package).

The plans for RAP and LAP of <u>Package 03</u> covering the next two quarters include:

• LAP for all Polders under Package -3 to be finalized after proper verification by XEN, CEIP-1, Khulna. RAP for Package-3 has been submitted to World Bank by PMU on 03 July 2019.

Environmental Safeguards:

- Addressing the comments of WB and IPOE- Environment on EIA of Polder 14/1 and remaining EIA reports of Package 03.
- Conduct of the disclosure meeting of Package 03 EIAs.
- Preparation of 9th Bi-Annual Environmental Monitoring Report and submitting to WB,
- Continuous supervision and monitoring of the Contractors' implementation of EHS activities.

Monitoring and Evaluation:

The M&E Consultants are to prepare the 18th and 19th Quarterly Progress Reports and 2019-2020 Annual Progress Report, complete the second round Baseline Survey data analysis given the staggered start-up of Package 02, prepare the Baseline Survey Report, improve on the web-based PMIS, participate in preparing the 9th Bi-Annual Environmental Monitoring Report, monitor the performance of CEIP-1, review the reports of the various CEIP-1 consultants and provide M&E training. The M&E team will also participate in any ISR missions of the World Bank.



Package W-01 Contractor's S curve

					Year		2016	2016	2017	2017	2018	2019	2019	2019						20	20		
					Schedu	led		6	1	6		6	1	6	10	11	12		2	3	4	5	6
Bill No.	Description	Value (Taka)	Weight	Presions	This Month	To Date																	
1	General	496,465,529	6.85%	5.95%	0.82%	6.77%									397.2	0.0	0.0	0.0	0.0	0.0	1900x	-0.0	99.3
2	Construction/Re-sectioning of Embarioment	1,448,823,605	20.00%	18.63%	0.56%	19.19%									1185.7	0.0	23.9	47.8	47:8ax	20.8	47.8	47.8	0.0
3	Excavation/Re-excavation of Drainage Channel	144,057,665	1.99%	2.09%	0.19%	2.16%									118.0	0.0	0.0	352873	5.2	13.2°0	5.2	5.2	0.0
4	Construction of Drainage Staice	652,657,699	9.01%	9.73%	0.00%	9:39%								92:3 <u>13</u>	65 ⁵⁰ 7 ^{3 (t)}	6 h 15%	81.51%	82.03% 513 0.0	0.0	0.0	0.0	0.0	0.0
5	Repairing of Drainage States	8,401,791	0.12%	0.12%	0.00%	0.12%								1	8.4	0.0	0.0	0.0	0.0	75.278	0.0	0.0	0.0
6	Construction of Flushing Inlets	975,848,420	5.19%	5.57%	0.00%	5.57%							05. 13	72 429	73. 42% 375.8	73. 42% 0.0	73.42% 0.0	73. 42% 0.0	73. 42% 0.0	0.0	0.0	0.0	0.0
7	Repeiring of Flushing Inlets	\$2,961,662	1.10%	1.30%	0.00%	1.36%									82.4	0.0	0.0	0.0	0.0	0.0	0.0	0.0	0.0
8	Embanisment Slope Protection Work	1,490,472,110	19.75%	17.49%	0.02%	17.45%						53.19		/	563.0	123.9	123.9	123.9	123.9	123.9	123.9	123.9	0.0
9	River Bank Protection Work	1,617,950,044	22.34%	19.62%	0.49%	20.00%							/		1584.0	6.8	6.8	6.8	6.8	6.8	0.0	0.0	0.0
10	Dismonting Work	133,991,406	1.85%	0.37%	0.00%	0.37%						1	47.72		15.8	0.0	19.7	19.7	19.7	19.7	19.7	19.7	0.0
11	Construction of a locure-dam	182,925,081	2.53%	1.37%	1.02%	2.39%						1900			54.9	0.0	18.3	27.4	27.4	19.3	18.3	18.3	0.0
	Sub Total	6,573,964,952	98.75%	81.98%	2.99%	84,96%					30.9	. /			5097.9	130.7	192.6	230.9	230.9	221.7	215.0	215.0	99.
1	Daywork (Provisional Sum)	29,712,992	0.33%	0.29%	0.00%	0.29%																	
2	Specified Provisional Sum	60,200,000	0.89%	0.86%	0.00%	0.86%				21. 9		/											
3	Provinional Sum for Physical and Price Contingencies	311,245,861	4.30%	0.89%	0.00%	0.89%																	
	Sub Total	395,158,253	5.40%	2.04%	0.00%	2.04%			11.4	K	16.10	*											
	Miscellenous	274,549,682	3.79%	0.00%	0.00%	0.00%				/													
	Grand Total	7,243,662,987	100%	84.01%	2.987%	87.00%	0.0	2. q	4.0						5760.2	117.9	196.1	228.3	229.3	219.2	210.7	210.7	83.
he-hide	Monthly Accomplishment	'					0.00%	6.87%	4.38%	10.14%	9.08%	22.72%	11.04%	11.21%	0.03%	1.43%	2.57%	3.13%	3.13%	3.01%	2.01%	2.91%	1.13
e-bd-	dCanadative Accomplishment						0.00%	6.87%	11.45%	21.59%	30.67%	33.19%	63.13%	80.34%	80.33%	81.17%	83.72%	86.87%	90.02%	93.03%	93,94%	98.83%	100.0
rund M	untidy Accomplishment						0.00%	6.87%	4.38%	10.14%	9.08%	22.12%	11.04%	13.91%	1.30%	1.17%	0.00%	0.33%	1.08%	2.00%			
nud C	undaliw Accomplishment						0.00%	6.87%	11.45%	21.39%	30.67%	33.19%	63.13%	79.04%	80.34%	81.31%	81.31%	82.03%	84.01%	87.00%			
Silyange							0.00%	0.00%	0.00%	0.00%	0.00%	0.00%	-1.30%	-0.00%	0.38%	-2.21%	-4.83%	-6.00%	4.03%				
IPC NO.												upto IPC-14	PC46	PC-19-820 821									
Cumulative Amount of IPC in EDT							•	(FTSABAS)	24 00 1 10		SMIGUE	MATURANA	545543445		*******	1000 00000			1100000	Married			
Current Amount of B [*] C in BDT							•	P7548083	1041801	*********	6508754	W1114	1000.018	********	•	•		•		B3988843			
landative EPC Precentage 0.00% 2.40% 4.02% 16.40% 16.10% 43.35% 47.32% 73.42% 73.42% 73.42% 73.42% 73.42% 73.42%																							

Package W-02 Contractor's S curve

					Year		2017		31	118								2019											2820							1101
			1	_	Sileda	del	7	,	10	11	12	1	1	3	4	5	6	7		,	18	11	п	1	1	3	4	5	6	7	1	,	10	11	п	1
Bill No.	Description	Value (Talka)	Weight	Brian	Tir Hedi	5 10																														Г
ı	General	100,000	1196	0596	com	600		459	6.30		0.16	522	0.08		616		5.07									6.80	630	690	68			\Box	CHE	6.00	630	•
2	ContradianRe-exclusing of Technolomes	LTNSH, PARK	11384	186	un	149		40.03			11.88	30.0	428	9.00	544	10	144					225	631	2679	98.70	18.74	181.74	181,74	BLN			\Box	BLN	шх	jids	-
3	Scendalle-comin d'Ining Charl	N/M/M/d	1.004	000	000%	sen								6.10	180	136	19-6								0.56	11.90	18:90	1890	11.9			П	16.90	нар	15.00	
4	Controller of Drainings States	(SHOR(SHO)	15386	1384	un	138		2559	63	0.46	4.00	12.6	7654	1.9	706	204	31.86	0.69	1.85	630	66	1749	9.2	51.39	8.11	9.00	90.00	9932	9K S			\Box	900	, W.E.	92	Г
5	Repairing of Desirage States	1000,5600	1194	0386	0.0%	000		634			600	0.20		6.35	614	0.15	0.10	0.07			co	009	16	6.9	1.05	1.57	1.57	LST	1.5			\Box	157	1.57	1.5	Γ
6	Contrador of Plating Islan	FIRE	tim	::::	00%	118		91.22	13	0.48	430	12.31		11.6	69	12.86	1921	0.30	1.00	6.17	0.39	11.97	T.O	3221	KB	71.51	71.50	71.50	E ONTLE	H.135	00.150	-	71.58	71.51	7.5	Г
7	Repairing of Planting Labor	1646,0000	0194	00%	0.00%	0.074		634			0.00	0.17		630	655		an	0.07	1.5	4.85	cor	0.30	1.6	0.46	166	1.6	1.49	7 16	1.6			\Box	1.6	1.0	1.6	Γ
1	Solveimed Steps Protection Wat	LEGENTA	12/94	COR	6394	129		94.0	15.52	17.91	836	18.40	4078	1.0	644	401.30	-85.00	16.96	30.00	118	44.57	1601	-100.0	21.75	11.55	3 N	N.B	748	74.8	NE	N.S	7488	74.88	74.88	XX	Γ
9	River Back Protection Work	(BUIDES	367%	20	101	3.0		1114	me	10.5	16.76	394.88	363.55	7.5	1808		613	1921	11.51	64.96	212.00	13660		5500	61.135 HB4K	1810	1600	10502	101.0	18.0	18.00	10500	105.00	15.0	15.0	Г
В	Disnerling Work of the Dasking Shines & Rooks	11,00(11.0	0586	0396	0.00%	039						0.39			GM		830						0.43	***		610	613	613	60			\Box	613	6.0	6.03	Γ
п	Contradio of Chil Crosing Chron	BUZQUE	com.	0100	0.00%	0.00															25.58%	11.13	2.00										\Box			Γ
0	Construction of Read Personnel over Technologies at and Read Crossing Technologies		0.004	000	0.0%	0.00											9.5	1.13	218	20.318						115										Ī
D	Contradio of RCC Real Well		0.00%	010%	0.00%	0.00									20.	11.0							29.835	21.125	31.136							П	\Box		\Box	Γ
	Sub Trool	RATHERADE	1120	con	14%	RUM		aus	DRSK	180.6	287.36	50.06	16239	mi	als also	501.34	36.00	18GH	DLG	11146	24.6	24537	76.27	1630	10.6	59.00	58.00	5000	50.0	15.00	179.90	17990	SALIC	50.00	58.00	
ı	Devid Problem (14)	134003	0306	000	0.00%	000							10%			_6	3 11.2									640	641	641	64				66	64	64	Ī
2	Specified Provisional State	RIGHT	00%	0.60	0.00%	0.0		148		8.0		10														621	621	621	62				621	62	628	L
,	Professional Service Regulated Prior Confession		CHEN	01994	0.0%	100		1.16				931	13. 1	<u></u>	48 2.	5										11.00	18.00	1500	100				29.00	10.00	400	
	Sub Treal	11(80/13)	1186	1294	0.00%	623	17	AM	1.10	21		921	-					-	-			-	-		-	20	30.00	2742	21.0		-		41.02	226	16.0	Ĺ
	Great Total		1838%	6175	14%	50.65		69.9	DIA	110.6	23726	521.27	1839	17636	20.60	58124	366.86	1801	121.6	131.6	364.66	1637	7827	198.33	anta	99463	596.0	98.0	596.63	179.90	179.90	179.90	69.63	910	940	,
-	d Medity Armophisms						00%	00%	1196	1396	12%	101	1196	13%	12%	20%	38%	18%	cms	13%	20%	386	0%	10%	18%	43%	42%	53%	42%	LIN	18%	10%	62%	Des.	10%	1
	d Canadado Arrengilidades						un	6206	uns	LCL	1140	158%	113%	284%	24%	25.89%	200	3120%	aun.	31276	35.9%	8175	GEN	6375	605	nes.	NAME.	an	ces	82%	eur	0.8%	1530%	N/F	NAM.	
	indity to magnifestated						00%		11%	1586	18%	48%	186	14%	10%	23%	18%	18%	CITY.	18%	21%	28%	496	10%	18%	16%						\Box	\Box		\Box	Γ
ed 0	lamini e Arregisiares						un	LINE	uns	un	MIN	IMPN	nas	ж	11.0%	300%	206	12%	LIN	1.7%	200	nes.	GIR	60%	6.0%	MAS										Γ
								0.00%	10%	urs	62%	600%	4365	ses.	0.00%	10%	LON.	0.00%	630%	100%	185	Lan.	cass	100%	610%	0.00						\Box	\Box	\Box	\Box	Г
CPE.								\$0.00 \$0.00			(KIN.1)	(0140)		PC966 (\$0145)		(2010)		(2010)					(00H II)		(00040) (00040)	(0000) (0000)						\Box	\Box		\Box	Γ
-	te Assess of PC is RET									nenent.			*******	DELMANDEE	(DE ANGELEE	CHURCHIA	CHURCHER	Special contract of	(MCMORISE	1,890,000 at	Sharket 1	Secretaria	SWIEDING	(MIJOL) NA	1,210,140,001.16	TATAMAN MINI						\Box	\Box			Ī
-	lener (PC) (BT													40,00,004		000000		MURCHA					10,00,000		36(34,763)	1637,646						\Box	\Box	\Box		ſ
	te PCPensing						n	1386	33%	139%	100%	42%	62%	10.07%	11.0%	17 12 76	D.DN	30.30%	34.10%	34.50%	300	3.0%	310%	206	31.77%	2.75						\neg	\Box	\Box	\Box	Γ

1. PROJECT BACKGROUND

After the implementation of CERP-II, Cyclone Sidr struck in 2007 and then Cyclone Aila in 2009, causing extensive damage and losses including loss of life. The Government of Bangladesh obtained a Credit of US\$ 375 million from the International Development Association (IDA) and a Grant of US\$ 25 million the Climate Investment Fund (CIF) to finance the cost of the Coastal Embankment Improvement Project-Phase I (CEIP-I).

The objective of the investment is to support the Government of Bangladesh's efforts to protect the population and their productive assets in the polders and strengthen the embankments' long-term durability through embankment heightening, improved drainage, and foreshore afforestation. The project aims at restoration of the agriculture sector within the polder areas and rehabilitation of infrastructure with designs of a climate resilient standard that can guard against both tidal flooding and frequent storm surges.

The project will pilot the mobilization of Water Management Organizations (WMOs) to provide coordination among the competing needs of various users and to ensure sustainability by assigning maintenance responsibility to the WMO.

The project will also provide long term monitoring of the coastal zone, technical assistance, and strategic studies and training to strengthen the role of the polder infrastructure in protection of human lives, physical assets, the environment and agricultural productivity.

Most importantly it will support the initial implementation of the first slice of a fifteen- to twenty-year program for polder scheme rehabilitation and upgrading. Given Bangladesh's high level of vulnerability to natural disasters and climate change, and the large population residing in the coastal zone, this project is vital to its development. A map showing the Polders included under the Project is presented in Annex 1. A description of the basic characteristics of the polders included under the Project is presented in Annex 2 and the key outcomes of the project are as follows:

			Current Target
	Key PDO Indicator	Original Target	(after restructuring)
1	Gross Area Protected	100,800 hectares	66,012 hectares
2	Direct Project Beneficiaries	760,000 people	724,202 people
3	Cropping Intensity	180%	180%

This QPR covers the entire Project, with all components as presented below.

Component A - Rehabilitation and Improvement of Polders (US\$291 million).

Component AI: Rehabilitation and Improvement of Polders (US\$ 286 million). (US\$ 266 million from IDA Credit; 20 million Grant from PPCR). The reconstruction and rehabilitation works will be designed with improved standards so that protection is for both tidal flooding and frequent storm surges. Investments will include improving O&M systems improvements.



Component A2: Afforestation (US\$5 million). Afforestation is important as it provides protection from tidal flooding and storm surge. This will include:

- Planting selected mangrove and other salt tolerant species are planned on BWDB's on the riverside of the embankment.
- Planting a range of commercial wood, fruit and other shallow rooting social forestry tree species is proposed on the foreshore lower slopes of embankments.

Plantings would commence after resolving land ownership and competing land-use (fish and shrimp ponds, rice paddies, livestock grazing, settlement, etc.) issues and the completion of needed earthworks on the embankments.

Component B-Implementation of Social and Environmental Management Frameworks and Plans (US\$56 million).

Component B1: Implementation of Social Action Plans (US\$3 million). It is envisaged that this component, along with the social afforestation (Component A2) will be implemented through a well-established Non-Government Organization (NGO). Social mobilization is expected to last around two years. This will be piloted in 4-6 polders and follow an eight step process, as identified in the Guidelines for Integrated Planning for Sustainable Water Resources Management, published by BWDB in 2008. The objective is to enable participatory WMOs to become responsible for the operation and minor maintenance works of the polders under a memorandum of understanding with BWDB and enhance efficiency of local water management with their involvement. Should the participatory approach prove to be successful, it would be scaled up under the next phase of investments.

Component B2: Implementation of Social Management and Resettlement Policy Framework (SMRPF) and Resettlement Action Plans (RAPs) (US\$49 million). This component will finance:

- (i) the implementation of the RAP, including land acquisition and the resettlement and rehabilitation of PAPs,
- (ii) the development of a system to computerize land acquisition and resettlement data with Global Positioning System (GPS) reference, and
- (iii) an independent institute to undertake surveys and verify field data in order to guard against improper targeting of beneficiaries and/or false delivery of benefits in case of RAP.

Component B3. Implementation of EMF and EMPs (US\$4 million). This component will finance:

- (i) the preparation of EIAs for all remaining polders;
- (ii) the implementation of the Environment Management Plan (EMP) and environmental mitigation and enhancement measures; and
- (iii) the establishment of an environmental monitoring system in BWDB.

Some of the items under EMP will be integrated with the civil works and included in the budget of Component A1.



Component C- Construction Supervision, Monitoring and Evaluation of Project and Coastal Zone Monitoring (US\$32 million)

Component C1: Detailed Design and Construction Supervision (US\$16 million). This component will cover consulting services for

- (i) surveys, designs of remaining polders to be included in the project (other than the 5 for which detailed designs have already been completed), and
- (ii) Construction supervision of rehabilitation and improvement of coastal embankments.

The component will also finance surveys required prior to construction work.

Component C2: Third Party Monitoring and Evaluation of Project (US\$4 million). This component will cover consulting services for continuously monitoring project activities and providing feedback to the government and the implementing agency on the project's performance. This includes supervising the implementation of the Governance and Accountability Action Plan (GAAP), EMP and RAP. This will be provided through third party assessment and monitoring of key aspects of project implementation.

Component C3: Long Term Monitoring, Research and Analysis of Bangladesh Coastal Zone (US\$12 million at appraisal, but \$8.5 million in DPP). (US\$7 million from IDA credit; US\$5 million Grant from PPCR).

The project will support a comprehensive monitoring and morphological assessment of the Bangladesh Delta by financing procurement of goods, services, and incremental operation costs including for advanced technology and equipment, high resolution remote sensing images etc. This work will be carried out by key institutions in Bangladesh in cooperation and twining arrangements with international institutions and experts concerning specific topics.

Component D - Project Management, Technical Assistance, Training and Strategic Studies (US\$21 million).

Sub-Component D1: Project Management Unit (PMU) will be established and maintained and all necessary audit reports financed;

Sub-Component D2: Technical assistance and training will support the coordination and management of the PPCR at program level and provide institutional capacity building, technical assistance and training for BWDB.

Sub-Component D3: Strategic studies and future project preparation: whereby resources will be provided for needed strategic studies (including the continuous updating of the strategic polder assessment as well as all necessary preparatory studies for following phases of the CEIP.

Component E - Contingent Emergency Response: This component is included to enable a speedy response in the event of a serious calamity. It will enable quick re/allocation of funds for such event, but has no fund allocation at appraisal.



2. PROJECT INPUTS

2.1 Finance and Disbursements

Due to the COVID-19 pandemic, PMU staff have been generally working from home and have not been able to provide financial data. Therefore, the data presented here are from 31 December 2019.

Disbursements from the World Bank to the Project

Cumulative figures of disbursements from the World Bank (and PPCR) to the BWDB appear below, converted from BDT to USD at a rate of 79 BDT per USD.

Disbursements to the Project stand at 47.07% of the total amount as of 31 December 2019 which is up very slightly from 46.95% in the prior two quarters and up from the prior fiscal year's 25.72%. The total disbursed to date is \$190.6 million comprised of IDA Credit US\$165.7 million plus Trust Fund PPCR Grant US\$24.9 million.

IDA Credit PPCR Grant As % of Total Cumulative as of Total Given Date (USD million) (USD million) (USD million) **Project Cost** 31-Mar-19 Not available Not available Not available Not available 31-Dec-19 165.709 24.920 190.629 47.66% 163.342 47.07% 30-Sep-19 24.920 188.262 30-Jun-19 163.342 24.474 187.816 46.95% 30-Jun-18 82.871 20.000 102.871 25.72% 30-Jun-17 38.481 16.876 55.357 13.84% 17.215 30-Jun-16 8.608 25.823 6.46%

Table 2: World Bank Disbursements to CEIP-1

There has been a dramatic improvement in both disbursements by the World Bank and expenditures by the Project during the last 6 quarters as works and land acquisition expenditures have accelerated.

Project Expenditures

Tables 3 and 4 present the Revenue/ Input Expenditure Data as well as Capital/ Output Expenditure Data as of 31 December 2019.

Revenue expenditures in the second quarter of FY 2019/2020 were at 6.83% of the planned expenditures for the current FY (column 8, last row of Table 3), which is typical for first quarters given it is rainy season and pending bills would have been cleared by the close of the prior fiscal year.

Cumulatively, revenue expenditures stand at 45.85% of the project budget for these expenditures as of 31 December 2019 (column 10, last row), up from 32.39% six quarters earlier in June 2018.

As for capital expenditures, the expenditures reached 3.87% of the planned expenditures for the current FY (column 8, last row of Table 4). Cumulatively, the project has disbursed 44.3% of the total budgeted for the project (last row of column 10). This represents a 1.0% expenditure of the project's total capital budget expended in the first two quarters of the fiscal year compared to a remarkable 18.9% of the project's total capital budget having been expended during the 2018-19 fiscal year.



Table 3: Revenue Expenditures / Input Cost up to 2nd Quarter of FY 2019-20 (as of 31 Dec 19)

							All BL	OT in Lakh Ta	aka ("00,000)	
	Services Package	Planne	ed for		Prog	gress			%) of this FY ainst	nieved e Total Cost
	Major items of action	Total Project	FY 2019-20	Cum. upto last FY	This (2nd) Quarter of the FY	This	; FY	This FY's Plan	Total Project	Cum. achieved against the Total Project Cost
		BDT	BDT	BDT	BDT	BDT	US\$	%	%	%
Rf#	1	2	3	4	5	6	7	8	9	10
1.	Implementation of SAP and EN									
1.a	Resettlement / Compensation Payments other than Land Acquisition	12,700.00	2,000.00	8,969.70	12.59	12.59	15,937	0.6%	0.1%	70.73%
1.b	Consultancy service to Implement (a) Social afforestation;(b) social action plan (incl. setting up WMOs)		1,200.00	231.54	81.37	81.37	103,000	6.8%	4.1%	15.75%
2.	Construction Supervision, M&	E, Delta Monit	oring							
2.a	Consultancy Services for Construction Supervision & Detailed Engineering Design of remaining 12 Polder under CEIP, Phase-1	14,092.29	2,400.00	10,041.42	•	-	-	-	-	71.25%
2.b	Third Party Monitoring & Evaluation (M&E) of overall project implementation, RAP & EMP	2,699.51	500.00	1,761.41	56.83	56.83	71,937	11.4%	2.1%	67.35%
2.c	Consultancy Service for Long term monitoring, research of Bangladesh Coastal Zone	11,860.60	4,100.00	2,391.72	516.89	516.89	654,291	12.6%	4.4%	24.52%
3.	Project Management, TA, Trai	ning, Strategic	Studies							
3.a	Project management support and audits	9,600.21	783.00	2,421.82	93.44	149.93	189,785	19.1%	1.6%	26.79%
4.	Overseas Training	745.45	250.00	302.20	-	-	-	-	-	40.54%
5.	Honorarium/ Fees/ Remuneration	30.00	7.00	13.93	1.45	1.45	1,835	20.7%	4.8%	51.27%
Oth	ner Activities not yet undertaken *	5,069.09	760		-	-	-	-	-	-
	Sub-total Revenue Component	58,784.36	12,000.00	26,133.74	762.57	819.06	1,036,785	6.83%	1.39%	45.85%
	* Other Activities include the activities for the following phase of CEIP"	ities - "Consultar	ncy Services fo	or Institutional	Capacity build	ing and Feasik	oility studies ar	nd preparation	n of design	
	Source: IMED-05 report December	er, 2019 of CEIF	P-1						1 USD=79 BL	ΟT

Table 4: Capital Expenditures / Output Cost as of 2nd Quarter of FY 2019-20 (as of 31 Dec 19)

							All BL	OT in Lakh Ta	ka ("00,000)	
	Goods & Works Package	Planne	ed for		Prog	gress		Achieved (%	achieved the Total	
	Component / Sub-Component	Total Project	FY 2019-20	Cum upto last FY	This (2nd) Quarter of the FY	Thi	s FY	This FY's Plan	Total Project	ist Se
		BDT	BDT	BDT	BDT	BDT	US\$	%	%	%
Rf#	1	2	3	4	5	6	7	8	9	10
1.a	Equipment and goods under Comp. B, C, D (6800)	1,545.30	600.00	717.38		0.73	924.00	0.122%	0.047%	46.5%
1.b	Afforestation	3,280.00	1,000.00	250.00	200.00	200.00	253,165.00	20.0%	6.1%	13.7%
2.a	Acquisition of Land (544.16 ha)	45,394.95	3,000.00	21,552.40	-		ı	-	-	47.5%
3.a	Construction & Reconstructions of Drainage Structures (7041)	29,602.93	7,000.00	6,800			-	-	-	23.0%
3.b	Others (7081)	173,904.23	56,400.00	81,715.01	2,428.69	2,428.69	3,074,291	4.3%	1.4%	48.4%
Oth	er Activities not yet undertaken **	2,815.00	-	-	-	-	-		-	-
	Sub-total Capital Component	256,542.41	68,000.00	111,034.79	2,628.69	2,629.42	3,328,380	3.87%	1.02%	44.3%
	** Other Activities include the activ	rities - "CD & SD	"							
	Source: IMED-05 report December	er, 2019 of CEIP	P-1						1 USD=79 Bi	DT



Table 5 presents the share of expenditures for revenue items. It shows a 19.2% share to date (compared to 21.5% in June 2018) which is in line with the overall life-of-Project plan of 18.6% as land acquisition disbursements have been much higher than originally expected and works have recently intensified. The expenditure under consultancies and non-titled compensation normally precedes capital (works and land acquisition) expenditures due to design, procurement and land title documentation efforts required. For the current fiscal year, revenue expenditure is higher as of the 2nd quarter since works see limited progress during the monsoon. Capital expenditures will certainly increase substantially in the 3rd and 4th quarters.

Table 5: Share of Disbursement which is Revenue Expenditure - as of 31 December 2019

	Planned for FY 2019-20	Actual up to this Quarter of FY 2019-20	Actual Inception to Date	Plan for Overall Project
Revenue Expenditure	15,189,873	1,036,785	34,117,469	74,410,582
Capital Expenditure	86,075,949	3,328,380	143,878,747	324,737,228
Share of Cost which is Revenue	15.0%	23.8%	19.2%	18.6%

As of December 2019, the Loan had become effective for 76 months. According to the IMED reports prepared by PMU, total disbursement by the project to date is as follows:

Cumulative Disbursements by the Project

Date	Cumulative Disbursed (\$million)	Cumulative Disbursed (% of total project cost)
30-Dec-19	Not available	Not available
30-Dec-19	178.00	44.5%
30-Sep-19	173.70	43.4%
30-Jun-19	173.63	43.4%
30-Jun-18	96.96	23.4%
30-Jun-17	50.44	12.6%
30-Jun-16	21.97	5.7%

Source: IMED reports

A total of \$101.27 million is projected to be expended during the current FY 2019-20.

Annex 4 provides further details on the status on Finance and Disbursements by the Project.



2.2 Project Inputs – Personnel and Equipment

2.2.1 Project Organization Chart

The Project Organization chart is depicted in Figure 2 below.

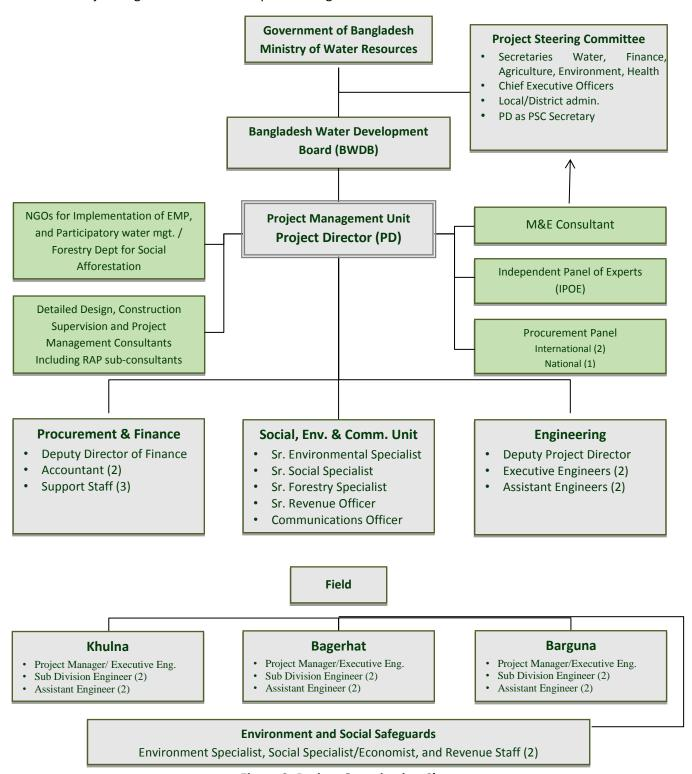


Figure 3: Project Organization Chart



2.2.2 Project Management Unit (PMU)

The PMU is to oversee overall project implementation. The Project Director (PD) is in charge of the PMU. The PD is signatory of all relevant project actions including on the project accounts.

PMU staff assists the PD in the discharge of project duties. The list of staff and deployment dates is attached as Annex 2. The PMU office and staff in Dhaka oversee all consultants working on the project. The PMU maintains three district-based offices in Khulna, Bagerhat, and Barguna. The Khulna office has had a CEIP-1 dedicated XEN since 2015 who looks after Package 01 works in both Khulna and Bagerhat Districts with the assistance of the regular BWDB staff in the Bagerhat office as needed. Instead of designating a CEIP-1 XEN for Package 2 of existing O&M division, the regular BWDB XENs for the four districts concerned have been directed by BWDB to take an additional responsibility of CEIP-1.

2.2.3 Detailed Design, Construction Supervision and Project Management Support Consultant (DDCS&PMSC)

The DDCS&PMSC has been engaged for the design of the physical works and to devise and implement the Resettlement Action Plan and implement the Environment Impact Assessment (EIA) and Environment Implementation Plan (EMP). The DDCS&PMSC also supervises construction as the Engineer under FIDIC conditions of contract. The DDCS&PMSC is comprised of Royal HaskoningDHV in association with DevCon, DPM, IWM and DHI.

The Consultant was mobilized in January 2015. The DDCS&PMSC maintains two field offices. The DDCS&PMS Consultant retains contractual responsibility for these services.

The status of the most critical key staff deployment is shown in the table below.

- Position of Construction Resident Engineer (Int.) for Package 01 has been vacant since August
 2018
- Position Resettlement Specialist (Nat.) is vacant for a long period of time.

Table 6: Status of Deployment of Most Critical Staff of DDCS&PMS Consultant

SI.	Position	Name	Status	Status	Status
			31-Dec18	31-Dec-19	31-Mar-20
	Professional	(International)			
1	Team Leader	Jean Henry Laboyrie & Gerard Pichel	Derk Jan (Dick) Kevelam in place	In place, though Laboyrie to replace Kevelam in October 2019	Laboyrie n place
2	Construction Resident Engineer- Package 01	Paul Zwetsloot	Vacant	Vacant	Vacant
3	Construction Resident Engineer- Package 02	Trevor Morrish Hale	Vacant as of Aug 2017; One candidate approved but failed to join due to health; proposed candidate under review.	GM Akram Hossain in place	GM Akram Hossain in place



SI.	Position	Name	Status	Status	Status
			31-Dec18	31-Dec-19	31-Mar-20
	Professional	(National)			
1	Deputy Team Leader	Md. Habibur Rahman	In place	In place	In place
2	Deputy Resident Engineer-Pkg 01	Mazibur Rahman Khan	Vacant	A.K.M. Sayeed Uddin in place	A.K.M. Sayeed Uddin in place
3	Deputy Resident Engineer-Pkg 02	Md. Gulzer Hossain	Mr. Abu Sayed Kamruzzaman in place	Mohammad Ali in place	In place
4	Resettlement Specialist/ Sociologist	M. A. Latif	Md. Zainal Abedin	Vacant	Vacant

The DDCS&PMSC's RAP Team commenced their field work on 01 March 2015. On 01 March 2016, a second field team was established for the Package 02 polders.

Status of deployment of consultant's RAP Team

- The staffing pattern today is very much reduced from the first years of the project.
- There are now only 14 staff whereas there used to be 37. There is a concern as to whether
 this is contributing to the length of time required to prepare indents and process
 compensation.
- In addition, FGD/community consultation would have been substantially reduced.

2.2.4 NGO Consultancy Service to Implement: (a) Social Mobilization with Social Action Plan (including setting up WMOs), (b) Social Afforestation and (c) Integrated Pest Management (IPM) Plan

According to the policy of the GoB, work on WMO formation should begin prior to commencement of civil works so that users are consulted during both design and implementation of the project and to ensure ownership and commitment to effective O&M. These consultancies have been delayed, but the five NGO contracts have been awarded – three in February 2019 and two in April 2019 – and work is underway. Earlier, it was planned to implement social afforestation though these same NGOs, however, considering sustainability/raising of the planned trees (which takes at least 10 years) after completion of the project, it was decided to carry out the task of planting trees through the Bangladesh Forest Department (BFD) with which MOUs have been executed.

The NGOs are involved in motivation and awareness raising of the local people towards afforestation program, group formation for the afforestation under social forestry rule, provide training to the participants and other stakeholder, explore the suitable livelihood options for the participants etc. along with the other two (2) main tasks - i.e., Social Mobilization with Social Action Plan (incl. setting up WMOs) and Integrated Pest Management (IPM) Plan. World Bank has concurred with this changed arrangement.

There are five packages for doing NGO services consultancy implementation, therefore, their contract signing date, services commenced date and office setup status are given below-



- Package S01-A (Khulna District) Contract signed on February 24, 2019 and services commenced from March 18, 2019. Office setup has been done, one is at Khulna and another one is at Dacope.
- Package S01-B (Bagerhat District) Contract signed on February 24, 2019 and services commenced from March 18, 2019. Office setup has been done, one is at Bagerhat and another one is at Sharonkhola.
- Package S01-C (Pirojpur District) Contract signed on February 24, 2019. The Consultant has commenced the services from March 18, 2019. Office setup has been done at Bhanadaria.
- Package S01-D (Barguna District) Draft Contract signed on 08 April, 2019. Contract signed on 02 May, 2019. Office setup has been done, one is at Barguna and another one is Patharghata.
- Package S01-E (Patuakhali District) Contract signed on 02 May, 2019. Office setup has been done, one is at Galachipa and another one is Kalapara.

2.2.5 Consultancy Service for Long Term Monitoring, Research and Analysis of Bangladesh Coastal Zone

The Consultants have been engaged for Long Term Monitoring Research and Analysis of Coastal Zone of Bangladesh. The objectives of the studies are:

- 1. Create a framework for polder design, based on understanding of the long term and large-scale dynamics of the delta and on sustainable polder concepts.
- 2. Present an overview of values of relevant parameters at locations in the polder area, now and in the future, as boundary conditions for polder design and management
- 3. Develop a long-term investment plan for implementation of the proposed design and management improvements leading to integrated water resources management, targeting sustainable development goals.
- 4. Build the analytical foundation and technical capacity of BWDB and other stake holders including local communities, as appropriate, to engage in science driven decisions on floods, storm surges and drought hazards in the coastal region of Bangladesh;

The Consultant mobilized on 28 October 2018. The project office is situated at Flat #3/B, House #4, Road #23/A Block B, Banani, Dhaka-1213. The office was fully equipped and functional on 14th December 2018.

2.2.6 Works Contractors

2.2.7 Works Contractor Package 1

The First Engineering Bureau of Henan Water Conservancy of China was contracted on 01 November 2015 for the construction work involving Polder 32, 33, 35/1 and 35/3 and received notice to commence on 26 January 2016. The original Project Manager was replaced at the request of the Engineer due to poor performance.

Table 7 provides the contractor's manpower mobilization status at the end of the quarter compared to the prior quarter. The number of staff is higher as of 31 March 2020 compared to 31 December 2019 which is expected since it was pre-dry season in the prior quarter. A list of the contractor's key staff with contact details is given in Annex 3.



Table 7: Manpower Mobilized by Package 01 Contractor

SN	Staff Category	Total Nos. 31 Dec 2019	Total Nos. 31 Mar 2020	Khulna	32	33	35/1	35/3
1	Management	4	4	1	1	1	1	1
2	Technical Staff	76	82	19	14	17	19	13
3	Operator/ Driver	99	128	2	40	22	34	30
4	Skilled Worker	64	77	3	20	16	24	14
5	Laborers	291	291	4	36	151	80	20
6	Logistic	21	20	2	5	5	4	5
	Total	555	602	31	116	212	162	83

Source: Contractor CHWE Monthly Progress Report, September and December 2019

Tables 8 and 9 present the contractor's equipment mobilization status against Engineer's estimate of requirements, which was updated in March 2020. The DDCS&PMSC calculated the equipment needs for Contract W-01 based on standard capacities and utilization.

Table 8: Required Equipment –Estimate of DDCS&PMSC Package 01

Name of Polder	S.F roller, Compactor		Exca- vator	Concrete Mixing Machine	_	Sheet pile driving equip- ment	CC block manu- facturing machine	Batching plant	Positioning ship	Survey Vessel	Barge	Wheel Loader
1	2	3	4	5	6	7	8	9	10	11	12	13
32	6	23	13	6	4		2	2	1	1	6	3
33	5	17	11	12	10	2	1	1	1	1	6	2
35/1	12	48	23	15	9	2	3	3	1	1	8	3
35/3	5	16	9	7	5	1	1	1	1	1	4	6
Total	28	104	56	40	28	6	7	7	4	4	24	14

[&]quot;nr" denotes "not reported"

Source: Report Received from DDCS&PMSC, March 2020

Table 9 shows the actual equipment in place as of 31 December 2019. Given the revised Work Program that was approved by DDCS&PMS Consultants (as Engineer) and its 17-month extension of time, these levels appear to be adequate.

Table 9: Equipment Deployed by Package 01 Contractor as of 31 March 2020

Name of Polder	Bulldozer S.F roller, Compact	Oump Truck + carry Scraper + Tractor	Exca- vator	Concrete Mixing Machine	Sand pile driving equip- ment	Sheet pile driving equip- ment	CC block manu- facturing machine	Batching plant	Positioning ship	Survey Vessel	Barge	Wheel Loader
1	2	3	4	5	6	7	8	9	10	11	12	13
32	1+2+0	15+5+38	9	6	4	1	2	0	1	1	2	3
33	3+0+0	10+5+36	10	6	1	1	1	1	1	1	2	2
35/1	15+0+5	32+3+25	15	18	5	1	2	2	1	1	4	6
35/3	6+2+0	12+5+22	11	7	6	1	1	1	1	1	2	6
Total 31 Mar 20	34	208	45	37	16	4	6	4	4	4	10	17
Total 31 Dec 19	34	208	45	37	16	4	6	4	4	4	10	17

Source: Contractor CHWE Monthly Progress Reports of December and March 20120



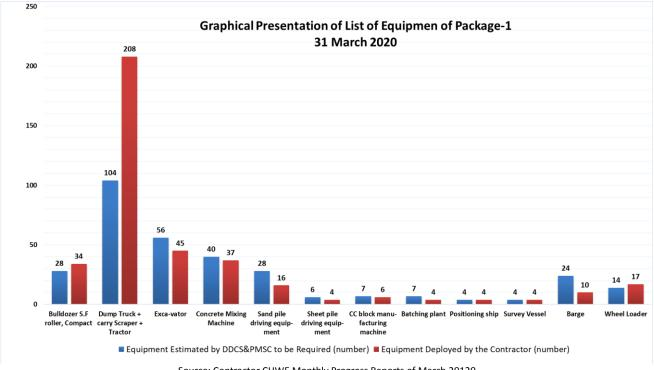


Figure 4: Comparison of Equipment Available and Required - Package 01

Source: Contractor CHWE Monthly Progress Reports of March 20120

2.2.7.1 **Works Contractor Package 2**

Background and Status Prior Quarter	Current Quarter	update
Contractor has deployed key staff and a substantial percentage of required equipment is	Pre-construction	n survey
now in place. Pre-construction survey works and campsite construction are underway.	works, and	campsite
Emergency works have taken place in two locations.	construction	are
	continuing.	
As background: Notice of Award was issued to Chongqing International Construction		
Corporation of China (CICO) on 15 December 2016 and contract was signed on 08 March		
2017. Contractor has received the first 5% advance payment in June 2017 and the second		
advance payment in June 2018. Notice to commence was issued on 12 July 2017.		
Automated CC block machines have been delivered and have been commissioned.		

Table 10: Manpower Mobilized by Package 02 Contractor

SN	Staff Category	Total Nos. 31 Dec 2019	Total Nos. 31 Mar 2020	Dhaka	Patua- khali	39/2C	40/2	41/1	43/2C	47/2	48
1	Management	7	8	2	3	2	1	0	0	0	0
2	Technical Staff	128	156	2	0	46	10	25	14	4	55
3	Operator/ Driver	178	220	2	2	54	31	28	41	9	53
4	Skilled Worker	229	310	0	1	63	20	116	55	18	37
5	Laborers	523	528	2	2	45	85	131	103	27	133
6	Admin/Support	39	34	1	0	10	3	10	2	2	6
	Total	1104	1256	9	8	220	150	310	215	60	284



Source: Contractor CICO Monthly Progress Report, September and December 2019

Table 11 presents the equipment requirements according to the DDCS&PMS Consultants.

Table 11: Equipment Requirements and Status - Package 02

					Equ	ipment	Estimate	ed by DD	CS&PMS	C to be F	Require	d (num	ber)			
Name of Polder	Exca- vator	•	Bull- dozer and Roller	Flat- bed Truck	Truck with crane	Crane	Pay loader	Water Bowser	Sheet pile driving equip- ment	Sand pile driving equip- ment	Fork- lift	Barge	Survey Vessel	Position- ing ship	CC block manu- facturing machine	Mixture Machine
1	2	3	4	5	6	7	8	9	10	11	12	13	14	15	16	17
39/2C	14	20	5	3	1	1	4	1	1	3	15	3	0	0	5	3
40/2	9	11	3	1	0	0	3	1	1	1	1	0	0	0	0	4
41/1	5	6	1	2	1	0	4	1	1	2	2	1	0	0	0	7
42/3C	6	8	2	0	0	0	3	0	1	2	2	0	0	0	0	4
47/2	2	3	1	2	0	0	3	1	1	2	1	0	0	0	0	6
48	13	21	6	3	1	0	7	1	1	1	1	0	0	0	0	5
Total	49	69	18	11	3	1	24	5	6	11	22	4	0	0	5	29

Table 12 reports on the equipment available with the Package 02 Contractor.

Table 12: Equipment Deployed by Package 02 Contractor as of 31 December 2019

		Equipment Estimated by DDCS&PMSC to be Required (number)														
Name of Polder	Exca- vator	Dump Truck	Bull- dozer and Roller	Flat- bed Truck	Truck with crane	Crane	Pay loader	Water Bowser	Sheet pile driving equip- ment	Sand pile driving equip- ment	Fork- lift	Barge	Survey Vessel	Position- ing ship	CC block manu- facturing machine	Mixture Machine
1	2	3	4	5	6	7	8	9	10	11	12	13	14	15	16	17
39/2C	14	10	5	0	0	0	4	0	0	2	0	0	0	0	10	0
40/2	33	66	5	0	0	0	3	0	0	0	0	0	0	0	7	0
41/1	14	13	1	0	0	0	3	0	0	4	0	0	1	0	5	0
42/3C	27	9	3	0	0	0	4	0	0	4	0	0	0	0	7	0
47/2	3	4	1	0	0	0	1	0	0	0	0	0	1	0	9	0
48	10	38	4	0	0	0	4	0	0	0	0	0	0	0	12	0
Total 31 Mar 20	101	140	19	0	0	0	19	0	0	10	0	0	0	0	50	0
Total 31 Dec 19	36	78	11	11	3	1	21	5	0	nr	66	3	0	5	5	51
Total 30 Sep 19	36	78	11	11	3	1	21	4	0	7	65	3	nr	0	5	51
Total 30 Jun 18	31	69	9	11	3	1	21	4	0	6	39	0	nr	0	5	15



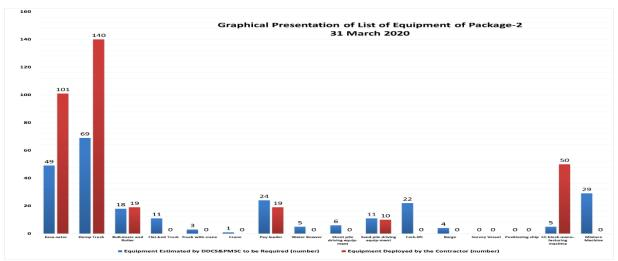


Figure 5: Comparison of Equipment Available and Required – Package 02

Source: DDCS&PMS Consultant Monthly Progress Report and CICO Contractor Monthly Progress Report, March 2020.

2.2.7.2 Works Contractor Package 3

Being deferred to a future phase of CEIP.

2.2.8 Third Party M&E Consultants

Background and Status Prior Quarter	Current Quarter
	update
As background, the M&E Consultants assist the PMU in monitoring the RAP, SAP and EMP and in	All staff are in
monitoring processes and outputs and evaluating the impacts of CEIP-1 overall. The M&E Consultants	place.
signed the contract on 01 October 2015 and mobilized on 01 November 2015. All of the key staff have	
been mobilized. The national Environmental Specialist, became unavailable and a candidate was	
proposed as his replacement in August 2016 and subsequently approved. The national Social	
Safeguards Specialist became unavailable and a candidate was proposed in January 2019 and	
subsequently approved and mobilized on 01 August 2019.	
A budget-neutral contract modification #1 was approved in 2018.	
A budget-neutral contract modification #2 was approved on 21 October 2019.	



2.3 **Procurement**

There are 44 procurement packages under services – 11 packages for firms and 33 for individual consultants. Two packages for firms and five packages for individual consultants have been dropped. For the 9 packages to be contracted out to firms, 8 have been contracted – namely,

- DDCS&PMS Consultants,
- Third-Party M&E Consultants,
- Long-Term Monitoring, Research and Analysis of Bangladesh Coastal Zone; and
- Five packages for the Consultancy for Social Afforestation, SAP and WMOs (now with Social Afforestation re-assigned to the Department of Forestry). Two of these five packages were signed during the quarter on 8 April 2019.

Only the consultancy for Feasibility Studies and Preparation of next phase of CEIP-1 remains to be awarded. A call for Expressions of Interest was made in January with submission due by 30 January 2020. These submissions are currently being evaluated so that a shortlist can be prepared.

As of 31 March 2020, out of the 33 consultancy packages for individuals, 27 are in place and one is in process. For details of all procurement see Annex–5: **Project Input Procurement Status and Plans.**



3. STATUS OF PROJECT OUTPUTS BY COMPONENT

Outputs are presented by component and based on the reports of the partners responsible for the respective component.

3.1 Outputs of Component A: Rehabilitation and Improvement of Polders

3.1.1 Outputs of A1: Rehabilitation and Improvement of Polders – Package 01

3.1.1.1 Mobilization and Preconstruction Activities

These activities are complete, though they were slow to materialize as described in earlier reports.

Engineer's Site Offices, Laboratory and Inspection Sheds

All Engineer's site offices, laboratories and facilities have been essentially completed since Mar 2018.

Contractor Main Offices and Site Offices/Camp Sites

Background and Status Prior Quarter	Current Quarter update
The Contractor established their main office in Dhaka and Khulna shortly within the	Done.
time of commencement. The Contractor has built permanent site offices, and living	
quarters, which are 100% completed and fully functioning.	
• The Contractor has set up a functioning laboratory at BWDB's Numagar premises in	
Khulna.	
Warehouse facilities for storage of cement and other perishable material has been put	
in place in each polder.	
CC block manufacturing machines – 5 fully operational (the manual machines are not in	Only two machines
production any more)	currently in use.

Location of the CC block pre-casting yards is summarized in the table below.

Table 13: Number of Manual and Automated CC Block Machines by Location

SN	Location by Type	Number in Production	Number not in Production
1	Manual Process Yards		
1.1	Polder 32 at km 36+000 (Dacope)		1 set
1.2	Polder 33 at km 37+450 (Chunkuri)		1 set
1.3	Polder 35/1 at km 15+000 (Boraitola)		1 set
1.4	Polder 35/3 at km 29+000 (Khagraghat)		2 set
2	Automated CC Block Machine Yards		
2.1	Polder 32 (Khulna)	1	1
2.2	Polder 33 (Mongla)		1
2.3	Polder 35/1 at km 18+600 (Tafalbari)	1	
2.4	Polder 35/3 at km 14+000 (Daratana)		1
	Total Automated CC Block Machines	2	3

Source: Contractor (CHWE) monthly progress reports



Pre-Construction Survey Works

According to the Contractor's monthly progress reports, cross-section survey works for preconstruction survey have been done as follows:

- Embankment 99%
- Hydraulic Structure 100%
- Bank protection 98%
- Drainage channel 80%

3.1.1.2 GC Sub-Clause 8.3 Work Program

Background and Status Prior Quarter	Current Quarter update
Consultants have approved a revised Work Program on 26 August 2018 which shows completion of the works in June 2020. This represents a 17-month extension and has been approved.	No change.
The Contractor's progress has slipped relative to the program and overall progress stands at 80% compared to the planned 83% level planned as of 30 June 2019.	Overall progress stands at 81.51% per DDCS&PMS Consultants compared to the planned 83.72%. Given that the revised Work Program of August 2018 builds from the actual achievement on that date, the progress is not lagging too much, but completion by June 2020 is not likely.
	Contractor should be requested to provide a work programme for this construction season showing how they intend to complete the work on time.

3.1.1.3 Embankment Works

Fully completed embankment totals 154.393 kms done as of 31 March 2020 which compares to 146.363 kms as of 31 December 2019. However, the working length has reached 180.03 kms which was 168.853 kms in December 2029. See Table 14.

Table 14: Package 01 Progress on Embankment Re-sectioning/Retired in kms

		As of 31 Dec 2019			As of 31 Mar 2020		
Polder	Revised Target (Kms.)	Length of Working Area (kms)	Fully Done (kms)	In Progress (kms)	Length of Working Area (kms)	Fully Done (kms)	In Progress (kms)
32	49.666	44.440	30.240	14.200	49.037	34.055	14.982
33	49.154	43.161	41.591	1.570	43.691	41.691	2.000
35/1	61.972	43.372	38.802	4.570	49.422	42.917	6.505
35/3	39.825	37.880	35.730	2.150	37.880	35.730	2.150
Total	200.617	168.853	146.363	22.490	180.03	154.393	25.637

Source: DDCS&PMSC and CHWE data on December 2019 and March 2020, verified by the M&E Consultants based on spot checks.

The earthwork progress totals 80.88% as of March 2020, a moderate improvement from a total of 74.17% in December 2019. See Table 15.



Table 15: Package 01 Progress on Embankment Earthwork in m³

			31-Dec-20		31-Mar-20	
Polder	Revised Contract Length (km)	Contract Qty (000 m3)	Qty (000 m3)	% Done	Qty (000 m3)	% Done
32	49.666	1618.396	1045	65.00%	1255	77.55%
33	49.154	1004.225	832	83.00%	842	83.85%
35/1	61.972	2317.57	1516	65.00%	1722	74.30%
35/3	39.825	1393.57	1304	94.00%	1304	94.00%
Total	200.617	6333.761	4698	74.17%	5123	80.88%

Source: CHWE data on December 2019 and March 2020, verified by the M&E Consultants based on spot checks.

3.1.1.4 **Drainage Sluices and Flushing Sluices**

Progress in construction of drainage and flushing sluices have fully done as of March 2020 which is 99% as it was 31 December 2019. Out of 38 drainage sluices, 38 are fully completed. As for flushing sluices, out of 29 flushing sluices, 29 are fully completed. See Table 16.

Table 16: Summary of Number of Hydraulic Structures in Progress by Polder

			31-Dec-20		31-N	/lar-20
Polder	Structure Type	Contract Quantity (no.)	Number	Weighted % complete	Number	Weighted % complete
32	DS	8	8	100%	8	100%
32	FS	1	1	99%	1	100%
33	DS	12	12	99.88%	12	100%
33	FS	6	6	100%	6	100%
35/1	DS	14	14	100%	14	100%
35/1	FS	13	13	92.31%	13	100%
35/3	DS	4	4	100%	4	100%
33/3	FS	10	10	100%	10	100%
·	DS	38	38	99.96%	38	100%
Total	FS	29	29	96.62%	29	100%
	Both DS+FS	69	67	99%	67	100%

Source: DDCS&PMSC and CHWE data on December 2019 and March 2020, verified by the M&E Consultants based on spot checks.

3.1.1.5 **Drainage Channel Excavation/Re-excavation**

Background and Status Prior Quarter	Current Quarter update
92.93% of earthwork done of Prior Quarter	98.95% of earthwork done to date.



Table 17: Excavation/Re-excavation of Drainage Channels in m³ and Ratio Length

				31-Dec-20			31-Mar-20			
Polder	Revised Length (km)	Revised Qty (000 m3)	Qty (000 m3)	% Done	Ratio Length (Kms)	% Done	Qty (000 m3)	% Done	Ratio Length (Kms)	% Done
32	14.95	154.82	150.811	89.06%	13.45	76.86%	150.811	97.41%	13.45	89.97%
33	53.82	648.1	648.1	96.41%	53.82	85.14%	648.1	100.00%	53.82	100.00%
35/1	49.28	475.86	457.181	88.32%	47.5	67.38%	466.493	98.03%	48.28	97.97%
35/3	0	0	0	na	0	na	0	na	0	na
Total	118.1	1278.78	1263.06	92.93%	114.77	75.90%	1265.4	98.95%	115.55	75.90%

Source: DDCS&PMSC and CHWE data on December 2019 and March 2020, verified by the M&E Consultants based on spot checks.

3.1.1.6 Bank Protection Works

Bank protection works commenced in March 2017 with the placement of CC blocks in lieu of hard rock. The original anticipated length of such works was 7.70 kms, but the revised contract length is officially 4.45. There is some further adjustment and the total length required may now be 4.25 kms. There has been no activity on bank protection works during the quarter.

Table 18: Package 01 Bank Protection Works - Progress Compared to Target

			31-D	31-Dec-19		31-Mar-20	
Polder	Original Contract Length (kms.)	Revised Contract Length (kms)	Completed (equiv't kms)	% of blocks placed	Completed (equiv't kms)	% of blocks placed	
Polder 32	2	2	2.000	100.0%	2.000	100.0%	
Polder 33	1.7	1.4	1.300	92.9%	1.300	92.9%	
Polder 35/1	1.5	0.9	0.700	77.8%	0.700	77.8%	
Polder 35/3	2.5	0.15	0.150	100.0%	0.150	100.0%	
Package 01 Total	7.7	4.45	4.150	93.3%	4.150	93.3%	

Source: DDCS&PMSC and CHWE data on December 2019 and March 2020, verified by the M&E Consultants based on spot checks.

3.1.1.7 Slope Protection Works

Slope protection works depend on completion of the construction of embankments so work in this respect will necessarily gear up towards the later part of the works contract. The Slope Protection Work totals 11.566 kms in current quarter and 10.216 kms done in 31 December 2020. See Table 19.

Table19: Slope Protection Works - Progress Compared to Target

			31-Dec-19		31-Dec-19	
Polder	Original Contract Length (kms)	Revised Contract Length (km))	Completed (kms)	% done	Completed (kms)	% done
Polder 32	3.275	3.3	2.3	69.70%	2.3	69.70%
Polder 33	6.03	4.016	3.716	92.53%	3.716	92.53%
Polder 35/1	11.75	11.75	3.50	29.79%	4.84	41.19%
Polder 35/3	0.9	0.7	0.70	77.78%	0.70	100.00%
Package 01 Total	21.955	19.766	10.216	51.17%	11.566	58.46%

Source: DDCS&PMSC and CHWE data on December 2019 and March 2020, verified by the M&E Consultants based on spot checks.



3.1.1.8 Status of Emergency Works (under BOQ item Environmental Mitigation Works)

To date, the DDCS&PMS Consultant had authorized emergency works in Package 01 as follows:

1st batch starting January 2016 : 25 locations
 2nd batch Cyclone Roanu, May 2016 : 19 locations

• 3rd batch 2017 monsoon : 61 locations (20 new locations added during July-Sep)

4th batch post-2017 monsoon : 12 locations
 5th batch 2018 monsoon : 1 location

• 6th batch 2018 monsoon : 58 locations – 100% complete on 31 December 2018

New vulnerable sites are continually under assessment by a tripartite team comprising XEN, Engineer and Contractor.

The total allocation for emergency works under the environmental mitigation provisional sum BoQ item is BDT 40 million, but contingencies budget is also being used to perform some of these works. A total of 7.62 kms of emergency works have been undertaken to date in Package 01 under Environmental Mitigation Works at a cost of BDT 39,991,142. Another 12.62 kms of emergency works have drawn on contingencies at a cost of BDT 76,423,135.

It is worth mentioning that at least some of the emergency works may not have been needed if the Contractor's work progress had been on schedule. It should also be noted also that maintenance will not be carried out by BWDB until the polders are handed back over to GoB as these polders are now under the Project.

3.1.1.9 Nalian Closure Dam – Polder 32

Background and Status 31 Dec 2019	Status 31 March 2020
A substantial amount of work was performed during the quarter with more than 300,000 bags dumped.	The Nalian closure dam has been done on 17 February 2020, crest level and c/s & r/s slope work are in progress
Cumulatively, the Contractor has dumped about 1,538,219 nos. bags among which: 50Kg Synthetic Bag, 1,327,182 nos. 75Kg Synthetic Bag. 121,006-nos. 250Kg Geo- Bag 45,335 nos. and 175Kg Geo- Bag 44,696.	

3.1.1.10 CC Block Production

Background and Status 31 Dec 2019	Status 31 Mar 2020
6,015 million CC blocks produced to date, but no block produced during the quarter. This is	193, 392 blocks have
82.3% of total required.	been produced in this
The number of CC blocks required has increased from the original 4.4 million given that the	quarter.
Contractor has opted to use CC blocks for bank protection works in lieu of hard rock (but at	
the unit rate of hard rock).	
Original plan was to have four automated CC block manufacturing machines. Six	3 CC block machines are
automated CC block manufacturing machines are functioning; the seventh machine is to	being operated.
be commissioned.	



It has been found through field visits that three block production plants are operational, but the other 3 plants have not produced any block in the past 10 months. The three operating plants are as follows:

- 2 Nos of Pankhali CC Block Casting Yard at Polder 32, Rupsa, Khulna
- 1 No of Tafalbari CC Block Casing Yard at Polder 35/1, Shoronkhola, Bagerhat.

Each machine has a theoretical capacity of 3000 blocks per day assuming 8-9 hours of operation. Thereafter, to reach the remaining production target of 1.12 million, these three plants will take 5 more months if all three plants work in full operation. While there appears to not be enough time to complete the production before contract completion in June 2020, the idling of the plants does raise some concern.

Table 20: CC Block production of Package 1

		31-Dec-19	31-Mar-20	
Polder Number	Estimated Quantity Required	Cumulative Total Produced	Cumulative Total Produced	
32	1,918,026	1,886,840	1,886,840	
33	1,619,763	1,155,600	1,256,353	
35/1	3,628,073	2,760,128	2,852,767	
35/3	220,567	212,954	212,954	
Total	7,386,429	6,015,522	6,208,914	

Source: DDCS&PMSC and CHWE data December 2019 and March 2020, verified by the M&E Consultants based on spot checks.

3.1.2 Outputs of A1: Rehabilitation and Improvement of Polders – Package 02

3.1.2.1 Embankment Works

Fully completed embankment totals 33.991 kms in this quarter which is up from the cumulative total of 19.17 kms from the prior quarter. Working length has reached 56.41 kms in this quarter compared to 43.85 kms in prior quarter. This is moderate progress for the quarter, but far from the rate of progress required to reach 208.71 kms by the loan closing date of 2022.

Table 17: Package 02 Progress on Embankment Re-sectioning/Retiring in kms

		As of 31	December, 201	19	As of 31 March, 2020			
Polder	Target	Length of Working Area (kms)	Fully Done (kms)	In Progress (kms)	Length of Working Area (kms)	Fully Done (kms)	In Progress (kms)	
39/2C	59.25	0.15	0	0.15	0	1.7	0	
40/2	34.40	14.14	2.4	8.04	6.10	5.55	8.46	
41/1	33.81	18.60	0	10.93	7.67	2.15	9.3	
43/2C	25.70	4.25	0	3.60	0.65	6.68	0.4	
47/2	17.55	16.2	16.2	0	16.20	16.54	0.336	
48	38.00	2.53	0.57	1.96	1.79	1.72	3.913	
Total	208.71	43.85	19.17	24.68	56.41	34.34	22.409	

Source: DDCS&PMSC and CHWE data on December 2019 and March 2020, verified by the M&E Consultants based on spot checks.

The cumulative earthwork progress totals 24.07% as of 31 March 2020 which is up from 11.78% on 31 December 2019. While this is appreciable progress for the quarter, it is still at a very low level given that the Contractor is well into the third construction season.



Table 18: Package 02 Progress on Embankment Earthwork in 000 m3

			As of 31 D	ec, 2019	As of 31 N	lar, 2020
Polder	Contract Length (kms)	Contract Qty (000 m3)	Qty (000 m3)	% Done	Qty (000 m3)	% Done
39/2C	59.25	1949.317	3.100	0.16%	102.000	5.23%
40/2	34.20	1251.063	178.374	14.26%	446.494	35.69%
41/1	33.57	391.914	179.500	45.80%	281.500	71.83%
43/2C	25.51	346.218	76.000	21.95%	168.341	48.62%
47/2	17.50	171.121	123.742	72.31%	162.003	94.67%
48	38.00	2038.779	163.458	8.02%	322.379	15.81%
Total	208.03	6148.412	724.174	11.78%	1479.717	24.07%

Source: DDCS&PMSC and CHWE data on December 2019 and March 2020, verified by the M&E Consultants based on spot checks.

3.1.2.2 Drainage Sluices and Flushing Inlets

- Out of 50 **drainage sluices to be newly constructed**, the contractor is working on 22 that are essentially completed, and 13 nos. are in progress.
- Out of 48 flushing sluices to be newly constructed, the contractor is working on 16 nos. that
 are essentially completed, and 5 others are in progress. Three drainage sluices that were
 considered for new construction (making the total 51 nos.) have been reclassified as only
 needing repair.

3.1.2.3 Drainage Channel Excavation/Re-excavation

Out of 154.632 kms of Drainage Channel Excavation Works 19.581 kms have been fully completed, which is a 0.5 km increase from the previous quarter. Completion thus stands at 12.7%.

3.1.2.4 Bank Protection Works

Out of 4.92 kms of Riverbank Protection Works 3.97 kms have been fully completed, which is a 0.62 kms increase from the previous quarter. Completion thus stands at 80.7%.

3.1.2.5 Slope Protection Works

Slope protection works depend on completion of the construction of embankments so work in this respect was expected to just get started after a substantial lag. Out of 9.476 kms of Slope Protection Work, 0.62 kms have been done up to this quarter up from the 0.25 kms level in the prior quarter. These works stand at 6.54% complete.

3.1.2.6 CC Block Production

There has been an increase in the production rate over the last couple of months, but it could still be improved. Current production has reached 64.9% of the more than 8.45 million that must be produced. The achievement this quarter was 5.1% of total required production compared to 10.2% in the prior quarter. At this rate, the total can be reached in about 7 more quarters, or December 2021. Clearly, the production must be scaled up to reach the target before the contract end date or an extension of time will be required. See details in the table below.



Table 19: CC Block production of Package 2

		31-Dec-19		P	Production du	uring January	to March 20)		31-Mar-20
Polder Number	Estimated Quantity	Cumulative Total	40x40x40 (cms)	40x40x20 (cms)	30x30x30 (cms)	40x40x30 (cms)	30x60x40 (cms)	30x60x60 (cms)	Quarter Total	Cumulative Total
39/2C	5,985,778	4,111,287	253,909	0	0	44,872	0	0	298,781	4,410,068
40/2	429,969	174,694	8,680	0	0	0	0	0	8,680	183,374
41/1	577,846	267,933	3,053	0	0	0	0	0	3,053	270,986
43/2C	435,342	26,128	27,240	0	3,948	0	0	0	31,188	57,316
47/2	482,227	257,695	65,900	1,141	0	61	0	0	67,102	324,797
48	539,493	212,963	0	1,096	2,747	0	19,513	271	23,627	236,590
Total	8,450,654	5,050,700	358,782	2,237	6,695	44,933	19,513	271	432,431	5,483,131

Source: DDCS&PMSC and CHWE data December 2019 and March 2020, verified by the M&E Consultants based on spot checks.

3.1.3 Output of A2: (a) Social Mobilization with Social Action Plan (including setting up WMOs), (b) Social Afforestation and (c) Integrated Pest Management (IPM) Plan

Progress of NGO key activities are shown below. Formation of WMG is remarkable progress of Khulna package (Polder 32 & 33) and Bagerhat package (Polder 35/1 & 35/3), perhaps Barguna Package has been done some base work to achieve the target, Pirojpur package has been done Ad Hoc committee but Patualkhai package is very slow.



Coastal Embankment Improvement Project, Phase 1 (CEIP-1)

	Pold	or 2 2	Pold	or 22	Doldo	r 35/1	Doldo	r 35/3	Doldor	· 39/2c	Doldo	r 40/2	Doldo	r 41/1	Doldo	· 43/2C	Doldo	r 47/2	Dold	er 48
	Dec-	Mar-	Dec-	Mar-	Dec-	Mar-	Dec-	Mar-	Dec-	Mar-	Dec-	Mar-	Dec-	Mar-	Dec-	Mar-	Dec-	Mar-	Dec-	Mar-
	19	20	19	20	19	20	19	20	19	20	19	20	19	20	19	20	19	20	19	20
	19	20	19	20	19	20	19		O Format	_	15	20	15	20	19	20	19	20	19	20
Household Census Survey	9336	9336	13372	13372	20791	20791	5158	5158	22492	22492	9401	9401	9310	9310	4076	4076	1189	1189	6970	6970
Boundary Area Demarcation	15	15	18	18	29	29	14	14	17	17	14	14	14	14	8	8	9	9	8	8
Ad Hoc Committee formed	9	11	2	9	29	29	12	12	13	13	11	14	14	14	0	0	9	9	0	0
Executive Committee elected	9	9	0	2	29	29	12	12	0	0	0	0	0	0	0	0	0	0	0	0
WMG formed; first meeting	9	9	0	2	29	29	12	12	0	0	0	0	0	0	0	0	0	0	0	0
Bylaws drafted and ratified	0	3	0	2	5	17	1	3	0	0	0	0	0	0	0	0	0	0	0	0
bylaws drafted and ratified		3		_	1	1,	_		и о ИО Registe			Ü	, ,	· ·	1	· ·	•	Ü	•	Ü
Number of Members	3318	4642	978	6065	11774	13252	780	942	0	0	880	6312	4593	6741	0	0	0	0	0	0
Number of Members who							780		0	U	880		4333			U	U	U	U	U
are Women	1055	1463	289	1518	4018	5344	239	323	0	0	369	2219	1875	2883	0	0	0	0	0	0
Percent of Members who are Women (must reach 30%)	31	32	30	25	34	40	31	34	0	0	42	35	41	43	0	0	0	0	0	0
Number of households in the Hydrological Boundary	5237	9336	1356	13372	20778	19408	4049	4449	0	0	6288	9013	7970	7970	0	0	0	0	0	0
Percent of Population Participating (must reach 75%)	63	50	72	.4.35	57	68	19	21	0	0	14	70	58	85	0	0	0	0	0	0
Number of Members in the Executive Committee	108	108	24	24	120	288	24	24	0	0	0	0	0	0	0	0	0	0	0	0
Number of Women in the Exec. Committee	36	36	8	8	40	96	7	7	0	0	0	0	0	0	0	0	0	0	0	0
Percent of Exec. Cmte. who are Women (must reach 30%)	33	33	33	33	33	33	29	29	0	0	0	0	0	0	0	0	0	0	0	0
								Social	Afforesta	tion			•							
Total Persons	0	511	0	448	1160	1160	0	543	0	0	50	50	0	0	0	0	0	0	0	0
Male	0	258	0	232	806	806	0	378	0	0	46	46	0	0	0	0	0	0	0	0
	0	253	0	216	354	354	0	165	0	0	4	4	0	0	0	0	0	0	0	0
Female		233	1 0	210	334	334				-	•	4	1 0	U	1 "	U	l o	U	ı "	U
					1		Inte	grated Pe	st Manage	ement (IPI	√ I)				1		1		1	
Identify Participants for Demos - farmers	0	10	0	5	0	40	0	0	0	0	0	0	0	0	0	0	0	0	0	0

Coastal Embankment Improvement Project, Phase I (CEIP-I)

	Pold	er 32	Pold	er 33	Polde	r 35/1	Polde	r 35/3	Poldei	39/2c	Polde	r 40/2	Polde	r 41/1	Polder	· 43/2C	Polde	r 47/2	Pold	er 48
	Dec-	Mar-	Dec-	Mar-	Dec-	Mar-	Dec-	Mar-	Dec-	Mar-	Dec-	Mar-	Dec-	Mar-	Dec-	Mar-	Dec-	Mar-	Dec-	Mar-
	19	20	19	20	19	20	19	20	19	20	19	20	19	20	19	20	19	20	19	20
Identify Participants for Demos - fishermen	0	0	0	0	0	0	0	0	0	0	0	0	0	0	0	0	0	0	0	0
Identify Participants for Demos - forestry	0	0	0	0	0	0	0	0	0	0	0	0	0	0	0	0	0	0	0	0
Demos and/or FFS Established	1	10	0	5	0	0	0	0	0	0	0	0	0	0	0	0	0	0	0	0

3.2 Outputs of Component B: Implementation of Social and Environmental Management Frameworks and Plans

3.2.1 Outputs of B1: Implementation of Social Action Plans

Social Action Plans are being developed by the NGOs.

3.2.2 Outputs of B2: Implementation of Social Management and Resettlement Policy Framework (SMRPF) and Resettlement Action Plans (RAPs)

3.2.2.1 RAP and LAP for Package 01

The RAP Team of DDCS&PMS Consultants commenced fieldwork in March 2015. The number of Project-Affected Households and Entitled Persons is presented in Tables 20 and 21 below. There is almost no change in these numbers since the quarter ending September 2017.

Table 20: Number of Titled and Non-Titled Entities (excluding tenants and wage laborers) in Package 01 Polders

	Numb		and Non-Titled of 31 March, 20	Entities by pol	der	As of 31 December, 2019
Category	Polder 32	Polder 33	Polder 35/1	Polder 35/3	Total	Total
Titled	3003	2208	1087	489	6787	6787
Non-titled	1263	1470	1624	288	4645	4637
Total	4266	3678	2711	11,432	11,424	

Source: RAP Team, IOL Survey in December 2019, DDCS&PMSC with update from March 2020 MPR.

Table 21: Breakdown of Non-Titled EPs by Polder and Category in Package 01

	Number o	f Non-Titled	EPs by Polders	as of 31 March	2020	As of 31 December 2019
Category	Polder 32	Polder 33	Polder 35/1	Polder 35/3	Total	Total
Squatters	1263	1470	1624	288	4645	4637
Tenants	86	157	196	9	448	448
Wage Laborers	23	75	171	11	280	280
Total	1372	1702	1991	308	5373	5365

Source: RAP Team, IOL Survey in December 2019, DDCS&PMSC with update from March 2020 MPR.

Implementation of the RAP for Package 01 has progressed as shown in the two tables below. There was a small number of payments under Package 01 during the quarter. Cumulatively, a total of 87.3% of non-titled EPs have been compensated to date and 97.7% of these EPs (94.2% of all non-titled EPs) have relocated. It should be noted that payment to wage laborers is lagging with only 54 out of 280 having been compensated as of 31 March 2020. In compliance with WB safeguards policy, immediate attention needs to pay for payment of compensation to wage laborers. Also, none of the 448 tenants has been compensated.



Table 22: Status of Non-Titled EPs Compensation Paid in Package 01

-			As of Decem	ber 2019		As of March 2020					
Polder No.	Target Nos	Paid Nos	Percentage (%)	Payment in million	Paid Nos	Percentage (%)	Payment in million				
Polder 32	1263	1260	99.76	158.813	1260	99.76	158.813				
Polder 33	1470	1210	82.31	174.126	1210	82.31	174.126				
Polder 35/1	1624	1322	81.40	225.797	1322	81.40	225.797				
Polder 35/3	288	262	92.58	39.700	262	92.58	39.700				
Total	4,645	4054	87.28	597.117	4054	87.28	597.117				

Source: DDCS&PMSC Monthly Progress Report, December 2019 and March 2020

Table 23: Status of Relocation of Compensated EPs

		Num	ber of so	quatters re Mar	as of31	As of 31 December 2019			
SN	Status of relocation	P-32	P-33	%	Total	%			
1	Relocated on own land	672	722	629	133	2156	53.22%	2156	53.22%
2	Relocated on purchased land	97	72	272	45	486	12.00%	501	12.37%
3	Relocated on other's land	245	173	213	65	696	17.18%	679	16.76%
4	Relocated Temporarily at nearby area/Govt. land	208	190	104	2	504	12.44%	480	11.85%
5	Not yet relocated	0	53	0	0	53	1.31%	94	2.32%
6	Market Relocation	6	0	21	17	44	1.09%	44	1.09%
7	Group relocation	29	0	29	0	58	1.43	43	1.06%
	Total	1257	1210	1322	262	4051	100.0%	4051	100%

Source: DDCS&PMSC Monthly Progress Report, December 2019 and March 2020

So far, to date, one group of 14 squatters and two markets have been relocated—one each in Polder 35/1 and 35/3. The LAP/RAP team is trying to convince more group relocation in other places in the four Polders under Package 01, but so far this is the only group relocation.

Two markets have been relocated – one each in Polder 35/1 and 35/3.

Payments to titled EPs have risen slightly during the prior quarter to 2,728 EPs as of 31 March 2020 from 2,564 EPs as of 31 December 2019. Moreover, total cumulative amount paid in this quarter is 72.72% compared to 69.05% in the prior quarter. Please see table below.

Table 24: Payments to Titled EPs - Package 01

			N	1arch 2020		Dec	ember 2020	
Polder	Total Awardees	Amount to be Paid by DCs in BDT (Lakh)	Number of Cheques Issued Against Awardees	Total Amount Paid in BDT (Lakh)	Progress BDT %	Number of Cheques Issued Against Awardees	Total Amount Paid in BDT (Lakh)	Progress BDT %
32	3003	1,615.37	811	1,157.87	71.67	798	1,145.95	70.94
33	2208	1,683.51	516	1057.77	62.83	433	823.46	49.00
35/1	1087	4,525.92	988	3476.79	76.82	937	3,386.13	74.82
35/3	489	1,510.51	413	1096.66	72.60	396	1,090.64	72.2
Total	6787	9,335.31	2,728	6789.09	72.72	2,564	6446.18	69.05

Source: DDCS&PMSC Monthly Progress Report, March 2020

While payment of compensation to titled EPs saw improvement during the last three quarters, it is still far from satisfactory given the stage of project implementation. Efforts are being made by BWDB,



but a case-wise plan needs to be developed and aggressively pursued. Payment to non-titled EPs is considerably simpler but has stagnated with the last 12.7% of these EPs still to be compensated.

Table 25: Summary Progress of LAP and RAP Implementation – Package 01

		Duaguaga	Duaguari f
SN	Milestone Actions	Progress as of 31 March 2020	Progress as of 31 December 2019
	Video recording of assets in the	31 Warch 2020	31 December 2019
1	ROW	done	done
2	Joint Verification Survey	done	100%
3	Photography of non-titled EPs	done	100%
4	ID Card preparation for Eps	done	done
7	To card preparation for Eps	done	done
5	ID Card Issuance by XEN	100%	done
J	To Card Issuance by ALIN	done	done
6	ID Cards distribution	nr	nr
7	Collection of NID	nr	nr
0	Bank Account Opening for non-	100%	100%
8	titled EPs	done	done
9	Focused group meetings	done	done
10	Land Acquisition Proposals sub'd to DC Khulna, Bagerhat	done	done
		4 polders	4 polders
11	Notice issued under Section 6	(except 11.12 ha of P-35/1,	(except 11.12 ha of P-35/1,
	by DC	0.58 ha of P-32 and 0.68 ha of P-33)	0.58 ha of P-32 and 0.68 ha of P-33)
		4 polders	4 polders
12	Notice issued under Section 7	(Except Polders- 35/1, 32 & 33)	(Polders 35/1)
	Final land acquisition cost		
13	estimate	done	done
14	Property Assessment Valuation Committee formed	done	done
15	PAVC assesses replacement value of assets	done	done
16	Grievance Redress Committee formed and approved by PD	Formed and now functioning, though expense issue inhibits meetings taking place	100% Formed and now functioning, though expense issue inhibits meetings taking place
		167 cases	151 cases
17	No. of grievances received and their status	114 resolved by GRC	114 resolved by GRC
	their status	42 resolved at entry level	37 resolved at entry level
	Componentian paid to Non	4054	4054
18	Compensation paid to Non- Titled EPs	(Plus 48 electric poles & Social Forestry 27 nos. CPR)	(Plus 48 electric poles & Social Forestry 27 nos. CPR)
19	Value of Compensation Paid to Non-Titled EPs	BDT 6036.39 Lac	BDT 6014.19 Lac
20	Value of Compensation Paid to titled EPs	BDT 6789.09 Lac	BDT 6446.18 Lac
21	Relocation status	4051 (out of 4051)	4051 (out of 4051)

Source: RAP Team and DDCS&PMSC Monthly Progress Reports

The land area that must be acquired for the four polders under Package 1 is given below as finalized after JVS and considering needed adjustments in alignment.



Table 26: Land Requirement for Package-01

Polder No	Total length embankment (km)	Area to be Acquired (hectares)
32	49.67	50.65
33	49.15	14.28
35/1	61.97	30.17
35/3	39.83	24.81
Total	200.62	119.91

Source: RAP Team, DDCS&PMSC, Monthly Progress Report, March 2020

90.64% of the land required is already in possession of the Project, received from DC office. 72.72% of payment due to the titled EPs has been made as of March 2020. With only 3 months remaining for Package 01, this continues to be critical.

Table 27: Status of Land Acquisition - Package 01

District	Polder	Program for L.A.	Possession received		ding a)	Fund (Lac in	Payment (Lac in	% of Pos Rece		% of Pa	ayment
District	No.	(ha)	(ha)	DC	MoL	BDT)	BDT)	Dec - 19	Mar- 20	Dec - 19	Mar- 20
Khulna	32	51.23 (Feb-20)	50.65	0.58	-	1615.37	1157.87	98.35%	98.35%	69.54%	71.68%
	33	14.28	14.28		-	1683.51	1057.77	100%	100%	33.63%	62.83%
Bagerhat	35/1	41.29	30.17	4.19	6.93	4525.92	3476.79	73.07%	73.07%	72.79%	76.82%
Dagernat	35/3	25.49	24.81	0.68	-	1510.51	1096.66	97.33%	97.33%	69.28%	72.60%
Package (1 Total	132.29	119.91	5.45	6.93	9335.31	6798.09	90.45%	90.64%	64.59%	72.72%

Source: RAP Team, DDCS&PMSC, Monthly Progress Report, December 2019 and March 2020

The DDCS&PMS Consultants had been undertaking a substantial consultative process as evidenced by the number of consultations they have reported as of 31 December 2018. All groups have received four or more rounds of consultation so far. No updates to the data have been provided in the **last 15 months** so there is a question as to whether these consultations are continuing.

Table 28: Focus Group Formation and Number of Meetings-Package 01

	Status on 31 Dec 2018					
Polder No.	Focus Groups Formed	Focus Group Discussions				
32	68	647				
33	63	719				
35/1	88	925				
35/3	18	236				
Total	237	2,527				

Source: RAP Team, DDCS&PMSC, email correspondence

The rounds of consultations follow a logical progression in their content as described below.

Agenda of $\mathbf{1}^{\mathrm{st}}$ Round FGD Meeting

- 1. Group Formation
- 2. Selection Member of FGD Committee
- 3. Select Designation of committee members
- 4. Describe objectives of FGD

Agenda of 3rd Round FGD Meeting

- 1. EP ID Card preparation
- Information Booklet distribution and reading out policies in the meeting



- 5. Describe objectives of Project
- 6. Responsibility of Committee Member
- 7. Approximate date of next Meeting

Agenda of 2nd Round FGD Meeting

- 1. Photography of EPs
- 2. Bank Account Opening
- Collection of certificate from LGIs, NID, Trade License and other papers

3. Procedure of payment from BWDB and required documents for payment

Agenda of 4th Round FGD Meeting

- 1. Timeline of the project and relocation requirements after payment
- Search alternative location from now for relocated by themselves after displacement
- Limitation of the project in providing relocation sites
- 4. Encouraging displaced people to be relocated in a cluster manner

Background & Status 31 Dec 2019- Package 01 **Status 31 Mar 2020** Same as previous quarter: Shortly after their formation, the PRAC have been only modestly active since their Relocation planning and work is entirely voluntary and no transport allowance or meeting allowance is being livelihood restoration provided. need more attention. Background: PRAC meeting allowance The relocation planning and livelihood restoration program have not been given issue to be resolved. adequate or early enough attention. Physical Relocation Assistance Committees (PRAC) were formed in November 2016 and only became functional in January 2017. Group relocation has taken place in one instance only in Package 01. This is in Polder 32, Kamarkhola (22+500 previous location). Twelve (12) EPs relocated together to 22+000. Background: No change. People have not agreed for cluster or group relocation so far despite the offer of community amenities; this is reportedly due to several reasons including kinship ties

Grievances

A total of 167 grievances have been raised in the Package 01 area; 42 of these have been resolved on the spot and 114 were submitted to the Grievance Redress Committee (GRC) where they have also been resolved. There are eleven pending grievances as of 31 March 2020.

scarcity of suitable land for group relocation.

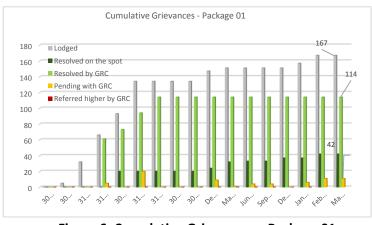


Figure 6: Cumulative Grievances – Package 01

Labor Influx

As of 31 December 2019, there are 602 laborers in Package 01 and the labor profile is as follows:

Gender –600 male, 2 females

Skill Level –180 skilled, 379 semi-skilled and 43 unskilled

with the host villages, mal-adjustment/mismatch with the neighboring people and

Origin —416 from same or adjoining district, 135 from other districts, 51 from abroad

• Age —222 are 18-25 years old, 350 are 25-50 years old, and 30 is above 50 years old.

A detailed labor influx report is available in the monthly progress reports of the DDCS&PMS Consultants.



3.2.2.2 RAP and LAP for Package 02

The number of Project-Affected Households and Entitled Persons is presented in Tables 29 and 30 below. There are 22,004 titled and non-titled entities as of 31 March compared to same in the prior quarter. The main reason for this major increase is due to the full accounting of Polder 39/2C having been completed.

Table 29: Number of Titled and Non-Titled Entities (excluding tenants and wage laborers) Pkg 02

		Number of Titled and Non-Titled Entities by polder 31 March 2020								
Category	Polder 39/2C	Polder 41/1	Polder 40/2	Polder 43/2C	Polder 47/2	Polde r 48	Total	Total		
Titled	15890	548	793	0	0	26	17257	17257		
Non-titled	52	844	1745	536	201	1369	4747	4747		
Total	15942	1392	2538	536	201	1395	22004	22004		

Source: RAP Team, IOL Survey in June 2018, DDCS&PMSC with update from December 2019 and March 2020 MPR.

Table 30: Breakdown of Non-Titled EPs by Polder and Category in Package 02

		Number of Non-Titled EPs by polders 31 March 2020									
Category	Polder 39/2C	Polder 41/1	Polder 40/2	Polder 43/2C	Polder 47/2	Polder 48	Total	Total			
Squatters	52	844	1745	536	201	1369	4747	4747			
Tenants	27	68	398	115	8	198	814	787			
Wage Laborers	11	12	95	24	1	185	328	327			
Total	90	924	2238	675	210	1752	5889	5861			

Source: RAP Team, IOL Survey in June 2018, DDCS&PMSC with update from December 2019 and March 2020 MPR.

It should be noted that none of the 328 entitled wage laborers was reported as paid.

Implementation of the RAP for Package 02 has progressed as shown in the table below. A total of 59.74% of non-titled EPs have been compensated and 91.09% of these EPs have relocated. This means 54.42% of total non-titled EPs (whether compensated or not) have relocated.

Table 31: Status of Non-Titled EPs Compensation Paid in Package 02

Polder No.	Target Nos	As of 31 March 2020			As of 31 December 2019			
		Paid Nos	%	Payment in million	Paid Nos	%	Payment in million	
Polder 39/2C	52	0	0%	0	0	0%	0	
Polder 40/2	1745	747	42.8%	74.67	731	41%	72.222	
Polder 41/1	844	471	55.8%	59.92	471	49%	48.787	
Polder 43/2C	536	458	85%	53.658	458	85%	53.658	
Polder 47/2	201	160	80%	15.587	160	80%	15.587	
Polder 48	1369	1000	73%	106.138	1000	73%	106.138	
Total	4747	2836	59.74%	309.972	2760	58.14	296.392	

Source: RAP Team and DDCS&PMSC Monthly Progress Reports

As to group relocation, four groups comprised of a total of 133 squatters are being relocated—one each in Polder 41/1, 40/2 and two groups in Polder 48 are planned to be relocated, but this has not



yet been implemented. Also, none of the markets have yet been relocated. There was no additional relocation in the Package 02 polders from prior quarter.

Table 32: Status of Relocation of Compensated EPs

			Num	As of 31 December 2019							
SN	Status of Relocation	P- 39/2C	P- 41/1	P- 40/2	P- 43/2C	P- 47/2	P- 48	Total	%	Total	%
1	Relocated on own land	0	169	392	253	98	320	1232	44.44	1033	37.27
2	Relocated on purchased land	0	68	44	29	5	131	277	9.99	226	8.15
3	Relocated on other's land	0	59	124	92	3	120	398	14.36	339	12.23
4	Relocated Temporarily at nearby area/Govt. land	0	88	84	56	49	208	485	17.50	454	16.38
5	Not yet relocated	0	24	89	30	5	99	247	8.91	587	21.17
6	Market Relocation	0	0	0	0	0	0	0	0	0	0
7	Group relocation	0	4	5	0	0	124	133	4.08	133	4.80
	Total	0	412	738	460	160	1002	2772	97.74	2772	100

Source: RAP Team and DDCS&PMSC Monthly Progress Reports

Payments have been made to 701 titled EPs as of 31 March 2020 up from 460 in the prior quarter. The pace of payments is worrisome given the scale awardee numbers.

Table 33: Payments to Titled EPs – Package 02

Polder No.	Total Awardees	Amount to be Paid by DCs in BDT (Lakh)	Number of Cheque Issue Against Awardees	Total Amount Paid in BDT (Lakh)	Progress BDT %
39/2C	15890	10052.33	23	382.90	3.81
41/1	548	444.52	274	279.56	62.89
40/2	793	879.92	400	551.77	62.71
43/2C	0	0	0	0	0
47/2	0	0	0	0	0
48	26	341.54	4	62.56	18.32
Total	17257	11718.31	701	1276.79	10.89

Source: RAP Team and DDCS&PMSC Monthly Progress Reports

While payment of compensation to titled EPs saw improvement during the last three quarters, payment to non-titled EPs has stagnated with the last 40.26% of these EPs still to be compensated.



Table 34: Summary Progress of LAP and RAP Implementation – Package 02

SN	Milestone Actions	Progress as of 31 March 2020	Progress as of 31 December 2019
1	Video recording of assets in the ROW	done	done
2	Joint Verification Survey	done	done
3	Photography of non-titled EPs	97.43% 4625 out of 4747 EPs	97.43% 4625 out of 4747 EPs
4	ID Card preparation for Eps	97.43% 4625 out of 4747 EPs	97.43% 4625 out of 4747 EPs
5	ID Card Issuance by XEN	97.19% 4614 out of 4747 EPs	58.33% 2769 out of 4747 EPs
6	ID Cards distribution	nr	nr
7	Collection of NID	nr	nr
	Bank Account Opening for non-titled	97.43%	97.43%
8	EPs	4625 out of 4747 EPs	4625 out of 4747 EPs
9	Focused group meetings	100%	100%
10	Land Acquisition Proposals sub'd to DC Pirojpur, Jhalokhathi, Barguna and Patuakhali	100% final	100% final
11	Notice issued under Section 6 by DC	Remain Polder-40/2 some portion and Polder-43/2C.	Remain Polder-40/2 some portion and Polder-43/2C.
12	Notice issued under Section 7	Remain Polder-40/2 some portion and Polder-43/2C.	Remain Polder-40/2 some portion and Polder-43/2C.
13	Final land acquisition cost estimate	Remain Polder-43/2C and Polder-47/2.	Remain Polder-43/2C and Polder-47/2.
14	Property Assessment Valuation Committee formed	100%	100%
15	PAVC assesses replacement value of assets	100%	100%
16	Grievance Redress Committee formed and approved by PD	Formed and now functioning, though expense issue inhibits meetings taking place	100% Formed and now functioning, though expense issue inhibits meetings taking place
		Total 45 cases	45 cases
17	No. of grievances received and their status	0 resolved by GRC; 17 pending	0 resolved by GRC; 20 pending
	-	28 resolved at entry level	25 resolved at entry level
18	Compensation paid to Non-Titled EPs	2836	2760
19	Value of Compensation Paid to Non- Titled EPs	BDT 3099.72 Lac	BDT 2963.92 Lac
20	Value of Compensation Paid to titled EPs	BDT 1276.79 Lac	BDT 767.86 Lac
21	Relocation status	2772 (out of 4747)	2772 (out of 4747)

Source: RAP Team and DDCS&PMSC Monthly Progress Reports

The Project has taken possession of 44.4% of the land that is to be acquired for Package 02 and 10.89% of payment has been made to EPs as of 31 March 2020. As works contract 02 has only two years remaining to finish its work (assuming an extension), possession of the land is critical, and during this quarter there was no progress of achievement in possession of land received by BWDB.



Table 35: Status of Land Acquisition – Package 02

District	Polder	Program for L.A.	received	Pendin	Pending (ha)		Payment (Lac in	% of Possession Received		% of Payment	
	NO.	(ha)	(ha)	DC	MoL	in BDT)	BDT)	Mar' 20	Dec'19	Mar'20	Dec'19
Pirojpur & Jhalokathi	39/2C	116.09	49.53	66.56	-	10052.33	382.90	42.66	42.66	3.81	0.97%
D	40/2	12.45	11.68	0		879.92	879.92	93.81	93.81	62.71	49.09
Barguna	41/1	8.41	8.29	0.12	-	444.52	279.56	98.57	98.57	61.76	61.66
	43/2C	17.96	0	17.96	-	0	0	0.00	0.00	0.00	0.00
Patuakhali	47/2	2.57	0	2.57	-	0	0	0.00	0.00	0.00	0.00
	48	1.07	0.90	0.17	-	341.54	62.56	84.11	84.11	18.32	18.32
Tota	ıl	158.55	70.40	92.83	-	11718.31	1267.79	44.40	44.40	10.89	6.64

Source: RAP Team, DDCS&PMSC, Monthly Progress Report, December 2019 and March 2020 MPR.

All **Focus Groups** have been formed and discussions started. The Bengali language information brochure has been distributed.

Table 36: Focus Group Formation and Meetings-Package 02

Polder	FGD Target	FGD Formed	FGD Meetings as of 31 March 2020	FGD Meetings as of 31 December
39/2C	32	32	79	74
40/2	57	57	227	224
41/1	38	38	190	188
43/2C	31	31	202	199
47/2C	9	9	76	74
48	60	60	262	260
Total	227	227	1036	1019

Source: RAP Consultant's Monthly Progress Report, December 2019 and March 2020 MPR.

A **Tribal People's Development Plan** (TPDP) for the Rakhine Community at Polder 48 has been prepared and submitted to the World Bank in early 2017. Throughout the CEIP-1 polders, Tribal Peoples are found only at Polder 48, Gora-Amkhola village of Lotachapli union under Kalapara Upazila in Patuakhali District.

Table 37: Project-Affected Rakhine People

Category of Impact	Affected HHs	Project Affected Persons (nos.)			PAPs in %
		Both Sexes	Male	Female	
Residential (with/without land)	11	44	23	21	73
Commercial (with/without land)	3	6	3	3	10
Only Tree (with/without land)	1	3	2	1	5
Others (HHs losing only secondary structure)	4	7	4	3	13
Total	19	60	32	28	100

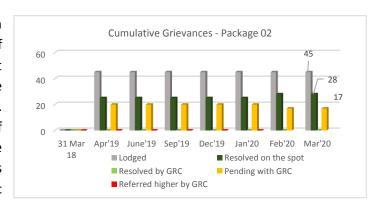
Source: MIS & Field Level Latest Status until February 2017, RAP Team

It is interesting to note that although traditionally Rakhine tribal families are generally headed by the mother, these families are now male-headed.



Grievances

A total of 45 grievances have been raised in the Package 02 area; 28 of these have been resolved on the spot and nothing was submitted to the Grievance Redress Committee (GRC). There are 17 pending grievances as of 31 March 2020. These numbers are unchanged for the last 7 quarters raising concerns about public awareness and access.



Labor Influx

As of 31 March 2020, there are 1256 laborers in Package 02 and the labor profile is as follows:

Gender –1243 male, 13 females.

• Skill Level —319 skilled, 409 semi-skilled and 528 unskilled.

• Origin —1123 from same or adjoining district, 133 from other districts, 0 from abroad.

Age —295 are 18-25 years old, 939 are 25-50 years old, and 22 are above 50 years old.

A detailed labor influx report is available in the monthly progress reports of the DDCS&PMS Consultants.

3.2.2.3 RAP and LAP for Package 03

Background and Status Prior Quarter

Current Quarter

Updated Resettlement Action Plan (RAP) Pkg 03 is being prepared and expected to be submitted soon.

No Change

In the meantime, the LAP/RAP team have submitted the LAP for Polder-17/1, 17/2 & 34/3 to DDCS&PMS Consultant as per Terms of Reference (ToR) of Acquisition & Requisition of Immovable Property Act 2017.

LAP for Polder-15, 16 & 23 will be submitted around mid-October 2018. It is noted that LAP for Polder-14/1 might be delayed due to fact that necessary documents are being processed from the concerned offices. Target date is to submit it by late December 2018.

Although the LAP/RAP team of DDCS and PMS Consultant has prepared almost all of the seven LAPs following the previous LA Act-1982 but due to requirements of the project, LAP/RAP Team is in the process of updating the LAPs again following the new Acquisition & Requisition of Immovable Property Act 2017. It is to be mentioned here that the new land acquisition act requires a lot of documents including "uma" and "cha" form and printing of the LA plan on the tracing cloth. The LAP revision will therefore require a few months.

The LAP/RAP team has completed the Households (HHs) numbering and IoL survey in all 7 polders under Package-3 of CEIP-1.

Total of 20 Community/Stakeholder Consultation meetings were held at 15 different venues of the Polders. Preparation of draft RAP is under process.

Preparation of LAPs of 6 Polders under Package-3 were completed and LAP of Polder-14/1 was almost completed. These are now being revised of verified as per latest land acquisition Act-2017.



3.2.3 Outputs of B3: Implementation of EMF and EMPs

The major activities relating to implementation of EMF and EMPs that have been carried out during the reporting period are review of EIA of Package 03 by IPOE-Environment, translating the EAP in Bengali and Chinese languages, preparation of Bi-Annual Environmental Monitoring Report, EHS monthly meeting, 4th Annual Environmental Audit, carrying out field visits to ensure proper implementation of EMF and EMPs, etc. The overall status of the implementation of EMF and EMPs are shown in Table 38.

Table 38: Overall Environmental Safeguards activities

SI	Activity	As of 31 December, 2019	As of 31 March, 2020
1	Finalize EIAs for the remaining 7 polders for Package W-03 to be approved	WB shared their further comments on EIA of Polder 14/1, suggested to address the comments also with other EIAs of Package-03. DDCS&PMSC with the assistance of PMU and M&E Consultants addressing comments.	After addressing the WB comments, EIA of Polder 14/1 was shared with IPOE-Environment for review and this is currently under his review as suggested by WB. After having the comments from IPOE-Environment, DDCS&PMS Consultants with assistance of PMU and 3 rd Party M&E Consultants will address those comments with EIA of Polder 14/1 and remaining 6 EIAs, and submit to WB accordingly.
2	Contractor EAPs for 4 polders of W01 to be updated	EAPs of the Contractor of W01 were updated as per the comments of the WB and have been approved by the WB. Those have been translated to Bengali and Chinese languages by the Contractor during the reporting period.	All of the 4 EAPs have been translated to Bengali and English languages by the Package 01 Contractor during the reporting period.
3	C-ESMPs for Package W- 02 polders to be updated	Contractor of W02 addressed the comments of the WB and those were approved by the WB. The contractor of the W02 also translated the documents in English and Chinese languages.	No pending job for the ESMPs of Package 02 Contractor during the reporting period
4	Prepare Bi-Annual Environmental Monitoring Report	Need to prepare the eighth report which is due in February covering the period Jul-Dec 2019.	Eighth Bi-Annual Environmental Monitoring Report was prepared duly by the joint efforts of DDCS&PMS Consultants, PMU and 3 rd Party M&E Consultants. WB shared comments on it and after addressing WB comments the revised report was submitted to WB.
5	Conduct of field visits for improvement of EMP compliance	Continuous	Field visits by DDSC &PMS Consultants, PMU and 3rd Party M&E Consultants continued.
6	DDCS&PMS Consultant to deliver environmental training for Pkg 02 staff, with cascade training to follow by Contractor	Need to carry out.	Training was conducted by DDSC &PMSC and PMU during the reporting quarter as on-the-job training during the field visits, but additional formal training will be needed.
7	PMU, M&E and DDCS&PMS Consultant to assess effectiveness of cascade training strategy for Package 01	Need to be defined	Same



The Contractor of Package 1 conducted training on EHS issues for its expatriate and local staff. 1,606 participants were trained during the quarter. The Package 02 Contractor trained 885 participants during the quarter. For both packages, participants were counted multiple times if they participated in more than one training. Details are provided in Table 39 and Table 40.

Table 39: Environmental Training of Contractor expatriate and local workers - Package W-01

Polder	Jan	Feb	Mar	3-month Total
32	98	91	84	273
*33	70	66	62	198
35/1	201	198	194	593
*35/3	37	36	34	107
Khulna	178	114	50	342
Nalian Closure Dam	31	31	31	93
Total	615	535	455	1606

Source: Training report of Contractor W-01

Table 40: Environmental Training of Contractor expatriate and local workers - Package W-02

Polder	Jan	Feb	Mar	3-month Total
39/2C	110	85	60	255
40/2	30	40	50	120
41/1	50	60	70	180
43/2C	50	50	50	150
47/2	20	20	20	60
48	40	40	40	120
Total	300	295	290	885

Source: Training report of Contractor W-02

Status of Afforestation

All the MOU forest department for all the Polders of W01 and W02 were signed with the relevant Forest Department during last reporting period. As of the reporting period total 208 ha of embankment has been planted and the achievement of afforestation program is mentioned in Table 41.

Table 41: Achievement of Afforestation Program

Seedlings raised		s raised	Se	edlings plant	ed	Raised	Targ	get of 2018	3-19	Achieven	Over all	
Polder	Embank- ment	Man- grove	Embank- ment	Man-grove	Total planted	seedlings left for 2019-20	Embank- ment	Man- grove	Total target	Embank- ment	Man- grove	achieve ment in %
47/2	67500	25000	67500	25000	92500	0	67500	25000	92500			
40/2	22500	0	10000	0	10000	12500	22500	0	22500			
41/1	31500	12500	0	12500	12500	31500	31500	12500	44000			
32	111750	0	111750	0	111750	0	112500	10000	122500			
33	89400	0	89400	0	89400	0	90000	10000	100000			
35/1	111750	0	111750	0	111750	0	112500	30000	142500			
35/3	89400	0	89400	0	89400	0	90000	0	90000			
Total	523800	37500	479800	37500	517300	44000	526500	87500	614000	91.10%	42.85%	84.25%



3.3 Outputs of Component C: Construction Supervision, Project Monitoring and Evaluation and Coastal Zone Monitoring

3.3.1 Outputs of C1: Detailed Design and Construction Supervision of Package 01

3.3.1.1 Design Status of Package 01

All detailed designs have been completed for Package 01 works in earlier quarters, based on modeling that determined the design parameters as well as geotechnical surveys and investigations. Revisions are being made as needed based on field conditions.

3.3.1.2 Preparation of Bidding Documents for Package 01

Bid Documents were completed in 2015 and the Contractor has commenced services on 26 January 2016.

3.3.1.3 Construction Supervision for Package 01

The completed and ongoing construction works are shown in section 3.1.1. The DDCS&PMSC is undertaking the required site supervision activities. The Contractor submitted a revised quality assurance manual in early 2016. Overall a construction site supervision system is operational, but could be improved. The M&E Consultants have provided some observations based on the visit of its international M&E Specialist/Engineer in May-June 2019.

3.3.2 Outputs of C1: Detailed Design and Construction Supervision of Package 02

3.3.2.1 Design Status of Package 02

December

2019

208.71

208.71

208.71

188.00

188.00

The status of design of the various elements of the works are summarized in the tables that follow. For Package 02 all designs have been prepared and approved except for the closures and the flood wall.

River Bank Embankment (Km) Drainage Channel (Km) Drainage Sluice (No.) Flushing Sluice (No.) Protection Works (kms) Achievement Achievement Achievement Achievement Achievement Design Design 39/2C 59.25 59.25 59.25 54.23 54.23 54.23 13 13 13 20 20 20 3.5 3.5 3.5 40/2 34.40 34.40 34.40 32.56 32.56 32.56 9 9 9 11 11 11 33.81 33.81 33.81 30.16 30.16 30.16 10 10 10 16 0.875 0.875 0.875 41/1 16 16 43/2C 25.70 25.70 25.70 28.25 28.25 28.25 8 8 8 15 15 15 0.500 0.500 0.500 47/2 17.55 17.55 17.55 9.70 9.70 9.70 4 4 4 5 5 5 0.520 0.520 0.520 33.10 33.10 48 38.00 38.00 38.00 33.10 6 6 6 3 3 3 Total 31 70 70 208.71 208.71 208.71 188.00 188.00 188.00 50 50 70 5.395 5.395 5.395 March 2020 Total 31

Table 42: Status of Design for Package 02



5.395

5.395

188.00

50

50

50

70

70

70

5.395

				Claus											G	ates &	Hoists		
	Embankment Slope Protection Works (km)		Flood	Wall (K	Km) Paved Road (Km)			(Km)	Closure (No.)			Drainage Sluice (No.)		uice	Flushing Sluice (No.)		uice		
			Achieve	<u>-</u>		Achie	ve-		Achi	eve-		Achie	ve-		Achie	eve-	Achieve-		
			ment			mer	nt		me	ent		me	nt		me	nt		me	nt
SI No.	Polder	Farget	Design Prepared	Design Approved	Target	Design Prepared (**)	Design Approved	Target	Design Prepared	Design Approved	Target	Design Prepared (**)	Design Approved	Target	Design Prepared (***)	Design Approved	Target	Design Prepared	Design Approved
1.	39/2C	4.000	4.000	4.000	1.95	-	-	11.04	11.04	11.04	8	8	-	1	1	1	1	1	1
2.	40/2	1.137	1.137	1.137	8.30	8.30	-	5.40	5.40	5.40	-	-	-	1	1	1	1	1	1
3.	41/1	0.00	-	-	7.15	-	-	21.35	21.35	21.35	-	-	-	1	1	1	1	1	1
4.	43/2C	0.261	0.261	0.261	-	-	-	5.50	5.50	5.50	-	-	-	1	1	1	1	1	1
5.	47/2	0.00	-	-	-	-	-	0.00	-	-	-	-	-	1	1	1	1	1	1
6.	48	3.989	3.989	3.989	-	-	-	7.00	7.00	7.00	-	-	-	1	1	1	1	1	1
	otal 31 rch 2020	9.387	9.387	9.387	17.40	8.30	0	50.29	50.29	50.29	8	8	0	6	6	6	6	6	6
De	otal 31 cember 2019	9.387	9.387	9.387	17.40	8.30	0	50.29	50.29	50.29	8	8	0	6	6	6	6	6	6

Source: DDCS & PMSC Consultants Monthly Progress Reports March 2020

Notes:

- (*) Typical design of Flushing Sluice with classified locations have been identified and preparation of detailed design are in progress
- (**) The contractor shall design and prepare final drawings for each closure and submit to the Engineer for approval.
- (***) Typical Gate Design prepared for these polders.

3.3.2.2 Preparation of Bidding Documents for Package 02

Bid documents for Package 02 were completed and issued on 04 December 2015 and bids were evaluated in 2016. Notice of award was issued on 15 December 2016 and contract was signed on 08 March 2017.

3.3.2.3 Construction Supervision for Package 02

Contractor commenced to mobilize in June 2017 and started surveying work and establishment of camps and stockyards. Notice to commence was issued 12 July 2017. DDCS&PMS Consultants reviewed and approved site layouts and supervised emergency works in two polders. While site supervision is ongoing, some of the final sluice locations have been less than ideal from a land acquisition standpoint. It would have been better to build the new sluices as close as possible to the original structures.

3.3.3 Outputs of C1: Detailed Design and Construction Supervision of Package 03

3.3.3.1 Design Status of Package 03

Modeling for detailed design is now complete with frequency analysis of wave height for cyclonic waves, wind data analysis, computation of embankment crest level, etc. Survey work is fully completed. Embankment design, and in the most recent quarter much additional design work, has been completed and is waiting for approval from Board. Please see Table 44.



Table 43: Status of Design for Package 03

		Em	ıbankment (k	(m)	Draina	ge Channel (Km)	Drai	nage Sluic	e (No.)	Flus	hing Sluic	e (No.)	
			Achieve	mont		Achieve-				ve-		Achieve-		
c.	<u>_</u>		Acmeve	- mem		ment			ment			ment		
SI No.	Polder	Target	Design Prepared	Design Approved										
1	14/1	31.25	31.25	31.25	13.23	13.23	0	4	4	0	1	1	0	
2	15	30.78	30.78	30.78	15.44	15.44	0	4	4	0	О	0	0	
3	16	44.75	44.75	44.75	47.90	47.90	0	17	17	1	О	0	0	
4	17/1	38.50	38.50	38.50	35.80	35.80	0	10	10	1	О	0	0	
5	17/2	11.00	11.00	11.00	12.40	12.40	0	3	3	2	О	0	0	
6	23	36.70	36.70	36.70	31.50	31.50	0	12	12	0	12	12	0	
_ 7	34/3	17.00	17.00	17.00	11.10	11.10	0	3	3	1	6	6	0	
Total	31 Mar 20	209.98	209.98	209.98	167.37	167.37	0	53	53	5	19	19	0	
Total	31 Dec 19	209.98	209.98	209.98	167.37	167.37	0	53	53	5	19	19	0	

Source: DDCS & PMCS Consultants Monthly Progress Reports March202020

		River B	ank Protecti	on Works	En	nbankment	Slope			Gates 8	& Hoists	S			
			(Km)		1	Protection (Km)			Drainage Sluice (No.)				Flushing Sluice (No.)		
No.	Į.		Achieve	<u>-</u>		Achiev	e-		Achiev	e-		Achiev	e-		
	Polder		ment			ment			ment			ment			
SL	Pc	arget	Design Prepared	Design Approved	arget	Design Prepared	Design Approved	Farget	Design Prepared	Design Approved	arget	Design Prepared	Design Approved		
1	14/1	0	0	0	4.78	4.780	0			0			0		
2	15	1.60	1.600	0	0	0	0			0			0		
3	16	0	0	0	0	0	0			0			0		
4	17/1	0	0	0	0	0	0			0			0		
5	17/2	0	0	0	0	0	0			0			0		
6	23	0	0	0	0	0	0			0			0		
7	34/3	0	0	0	0	0	0			0			0		
Tota	al 31 Mar 20	1.60	1.60	0	4.78	4.78	0	1	1	0	1	1	0		
Tot	al 31 Dec 19	1.60	1.60	0	4.78	4.78	0	7	7	0	5	0	0		

3.3.3.2 Preparation of Bidding Documents for Package 03

Some sections of the bidding documents have been completed and BOQ is not ready due to need to complete designs and drawings of some components.

3.3.3.3 Construction Supervision for Package 03

No activities as contract for Package 03 has not yet commenced. Package 03 is being dropped from CEIP Phase 1.

3.3.4 Outputs of C2: Third Party Monitoring and Evaluation of Project

Key accomplishments January-March 2020 include:

- Undertook 4th Annual Environmental Audit
- Contributed to the 8th Bi-Annual Environmental Audit Report
- Prepared the 17th Quarterly Progress Report.
- Reviewed and commented on Technical Reports and QPR of Long-Term Monitoring Consultant.
- Reviewed and commented on the MPR and QPR of the NGOs
- Developed a monitoring tracking tool in excel for the NGOs program which was finalized with input of the World Bank and then delivered orientation to the NGOs on its use



- Reviewed and commented on progress reports of DDCS&PMS Consultants
- In process of cleaning data from the second round Baseline Survey for Package 02 households and mid-line survey for Package 01 households covering general population, PAHs and comparison households.
- Made field visits for monitoring of implementation, physical progress, and safeguards compliance and consultation with PAPs.
- Web based PMIS is now on Live www.ceip-bwdb.gov.bd
- Advanced the development of the web based PMIS.

3.3.5 Outputs of C3: Long-Term Monitoring, Research and Analysis of Bangladesh Coastal Zone

During the January-March 2020 quarter, the Consultant made the following progress:

- Survey data collection continued bathymetry, discharge, water level, monitoring cross-section, suspended sediment and bed samples.
- Interactive geo-database for coastal zone is being developed.
- Macro level modelling work in being processed.
- Fine sediment dynamics being investigated.
- Riverbank erosion modelling is being progressed.
- Polder-scale sediment dynamics under study in being progressed.



3.4 Outputs of Component D: Project Management, Technical Assistance, Training and Strategic Studies

3.4.1 Outputs of D1: Project Management Support and Audits

3.4.1.1 Project Institutional and Implementation Arrangements

Table 44: Status of PMU Institutional Setup and Financial Management Arrangements

SI.	Action Item	Status	Status
٥١.		30 Sep 2019	31 Dec 2019
1	Special Accounts – Two separate designated accounts to be opened, one for the IDA Credit and one for the PPCR Grant	Complied on 16 Feb 2014	Complied
2	All payments to be made directly by PD from PMU; no payments to be handled through the division/ regional offices.	Complied	Complied
3	100% beneficiary bank accounts will be opened for resettlement payments and no cash payments or cash checks will be issued. Resettlement payments will be shown as an individual category of expenditure in the financial statement.	Bank accounts have been opened by 98.9% of Package 01 non-titled EPs and 95.5% of those in Package 02. Complying with prohibition on cash payments.	No change
4	Interim Unaudited Financial Report (IUFR), in a format acceptable to the Bank, to be submitted on a quarterly basis to the World Bank for review within 45 days from the end of each quarter	IUFR for 30 June 2019 submitted by deadline and stands accepted	IUFR for July-Sep 2019 submitted on 20 Oct 2019
5	Annual audit of the financial statement by the Foreign Aided Project Audit Directorate (FAPAD) of the Auditor & Comptroller General's Office (C&AG). Audited project financial statements are to be submitted to the Bank within six months from the close of each fiscal year until the close of the credit.	FAPAD audit for FY 2016/17 completed.	Annual audit for FY 2017/18 has been done from 24-29 August 2019. FY 2018/19 not yet due.
6	Performance audit – an independent performance audit, including review of the financial management system and verification of procurements will be carried out by a Chartered Accountant two years before the credit closing date. The process of selection and TOR for such audit(s) will be agreed with the Bank.	This has become due but may be delayed if there is an extension of the closing date. This is being discussed during the next WB mission.	No change
7	Internal audit – will be carried out by the Internal Audit Wing of BWDB and the report shall be submitted to the Bank within 15 days of receipt of such report by the project.	PMU has proposed to WB to eliminate this requirement as BWDB capacity for such audits is limited and it would be redundant with the FAPAD audit. World Bank did not agree. PMU prepared TOR and it has been reviewed and accepted by the Bank.	Internal audit has been done for 13/14, 14/15, 15/16, 16/17. Shortlist for Selection of Firm (EoI) is being approved for FY 16/17, 17/18, 18/19.



SI.	Action Item	Status	Status		
31.	Action item	30 Sep 2019	31 Dec 2019		
8	Project Audit Committee shall be established within the PMU to follow up implementation of valid audit recommendations. This committee shall be chaired by an individual independent of the project operation and consist of no less than three people including the Chairman and the PD. The committee will meet within every 120 days and minute the decisions and discussion held. These minutes will be shared with the Bank within 15 days from the data of the meeting.	Not yet established	Not yet established		
9	The Project will follow the Public Works Department (PWD) Accounts Code/Manual with updating (BWDB system). Should it become necessary, PMU will prepare a separate FM Manual for the project, which will be aligned with BWDB's financial management, compatible with the agreed funds flow arrangements and reviewed by the Bank.	No action needed. PWD Accounts Code / Manual with updating BWDB system in conformity with the PPA-06 & PPR-08 are being followed.	No action needed.		

3.4.1.2 Governance Accountability and Action Plan

The Governance Accountability and Action Plan (GAAP) is being complied with most of the action items completed. The GAAP is presented in Annex 6.

3.4.2 Outputs of D3: Strategic Studies and Future Project Preparation

The ToR was drafted by the DDCS&PMS Consultants, reviewed by BWDB and the World Bank and finalized. A call for EOIs for the preparation of CEIP-2 was issued in December 2019 and EOIs were submitted by the due date of 30 January 2020. They are under evaluation for shortlisting. CEIP-2 will proceed with World Bank financing.

3.5 Outputs of Component E: Contingent Emergency Response

Component E has not been triggered.



4. KEY PERFORMANCE INDICATORS

The key performance indicators (KPI) as defined by the PAD/DPP are listed below along with their cumulative values. There was minimal change in the KPI during the quarter. A more detailed table showing targets and achievements is found in Annex 7.

S. No.	PDO Indicators per PAD/DPP	Indicator Type	Total Project Target	Cumulative Value as of 31 Dec 2019	Cumulative Value as of 31 Mar 2020
1	Gross area protected	outcome	66,012 ha	All Pkg – 28,689 (28.5%)	All Pkg – 30,437 (46.11%)
				Pkg 01 – 26,441 (72.4%) Pkg 02 – 2,248 (7.5%)	Pkg 01 – 28.124 (76.96%) Pkg 02 – 4,848 (16.49%)
2	Direct beneficiaries from increased resilience to climate change	outcome - core	724,202 (50% women)	All Pkg –248,894 (32.6%)	All Pkg –333,914 (46.1%)
	(number) and % women (PPCR core indic. A1.3)			Pkg 01- 235,915 (71.4%) Pkg 02 – 12,975 (3.3%)	Pkg 01- 254,194 (77.0%) Pkg 02 – 64,810 (16.5%)
3	Cropping intensity	outcome	180		
4	Contingent Emergency Appropriation	input	No target		
5	Length of Upgraded Embankment	Output	409.33 kms	All Pkg – 165.33 done	All Pkg – 188.733 done
			Pkg 01: 200.62 Pkg 02: 208.71	Pkg 01: 146.16 kms done Pkg 02: 19.17 kms done	Pkg 01: 154.393 kms done Pkg 02: 34.34 kms done
6	Drainage structures replaced	output	88 no	All Pkg – 57 substantially complete; 35 fully done	All Pkg – 60 substantially complete; 38 fully done
			Pkg 01: 38 no	Pkg 01: 38 substantially done (of which 35 are 100% done and 3 in progress)	Pkg 01: 38 fully done
			Pkg 02: 50 no	Pkg 02: 19 substantially done	Pkg 02: 22 substantially done
7	Drainage sluices repaired	output	8 nos.	All Pkg – 2 done	All Pkg – 2 done
			Pkg 01: 2 no Pkg 02: 6 no	Pkg 01: 2 done Pkg 02: 0 done (and 1 in progress)	Pkg 01: 2 done Pkg 02: 0 done (and 1 in progress)
8	Flushing inlets constructed and upgraded	output	77 nos	All Pkg – 28 fully done; 15 in progress	All Pkg – 29 fully done; 15 in progress
			Pkg 01: 29 no Pkg 02: 48 no	Pkg 01: 29 substantially done (of which 28 are 100% done); Pkg 02: 14 nos substantially done	Pkg 01: 29 fully done Pkg 02: 21 nos substantially done
8a	Flushing inlets repaired	output	46 nos	All Pkg – 13 substantially done	All Pkg – 14 substantially done
			Pkg 01: 14 no Pkg 02: 32 no	Pkg 01: 12 substantially done; 1 in progress Pkg 02: 1 substantially done; 1 in progress	Pkg 01: 12 done; 1 in progress Pkg 02: 1 done; 9 in progress



S. No.	PDO Indicators per PAD/DPP	Indicator Type	Total Project Target	Cumulative Value as of 31 Dec 2019	Cumulative Value as of 31 Mar 2020
9	Length of drainage channels upgraded	output	272.61 km Pkg 01: 118.05 Pkg 02: 154.63		134.338 kms done Pkg 01: 115.55 kms done (97.88 % of Pkg 1) Pkg 02: 20.068 kms done (13 % of Pkg 2)
9A	NEW PROPOSED INDICATOR – River Bank Protection works	output	9.170 kms (excl Pkg 03) Pkg 01:	All Pkg – 6.43 kms Pkg 01: 4.15 kms	All Pkg – 8.12 kms Pkg 01: 4.15 kms
			4.250 kms Pkg 02: 4.920 kms	Pkg 02: 2.28 kms	Pkg 02: 3.87 kms
9В	NEW PROPOSED INDICATOR – Slope Protection works	output	29.444 kms (excl Pkg 03)	All Pkg – 10.466 kms	All Pkg – 12.170 kms
			Pkg 01: 19.966 kms Pkg 02: 9.480 kms	Pkg 01: 10.216 kms Pkg 02: 0.250 kms	Pkg 01: 11.556 kms Pkg 02: 0.614 kms
10	Area Afforested (PPCR core indic. B3)	output - 300 ha All Pkg – 208 ha core Pkg 01: 162 ha Pkg 02: 46 ha		Pkg 01: 162 ha	All Pkg – 208 ha Pkg 01: 162 ha Pkg 02: 46 ha
				Seedling (nos) All Pkg – 517,000 Pkg 01: 402,300 Pkg 02: 115,000	Seedling (nos) All Pkg – 517,000 Pkg 01: 402,300 Pkg 02: 115,000
11	Water Management Organizations functioning (meeting regularly, operations, no. of disputes)	outcome	4 no	0	0
12	Water Management Organization (WMO) formed	output	4 no	O formed, but ad hoc formation committees are in place: P-32: 4 WMG (Aug) P-33: 5 WMG (Aug) P-35/1: 27 WMG, 1 WMA P-35/3: 14 WMG, 1 WMA P-40/2 &41/1: 2 WMG	52 formed, and 111 ad hoc formation committees are in place: P-32: 9 WMG P-33: 2 WMG P-35/1: 29 WMG P-35/3: 12 WMG
13	Improved coastal monitoring - studies undertaken (as related to PPCR core indicator on the use of climate information in decision- making)	output	2 no	O Consultant commenced services October 2018.	O Consultant commenced services October 2018.
14	BWDB days of training provided (total person-days) (women person-days)	output - core	160 days	45 (461 p-days) (66 w-days)	45 (461 p-days) (66 w-days)
15	Grievance Redress Committees (GRC) established	output	17 no of polders	10 polders (Pkg-01: 15 GRC, functioning; Pkg-02: 21 GRC formed)	10 polders (Pkg-01: 15 GRC, functioning; Pkg-02: 21 GRC formed)



Note on Indicators 1 and 2

The estimate of area and population protected is calculated as the proportion of total length of embankment of each polder for which the earthwork is completed.

Table 45: Estimate of Area and Population Protected by the Embankment Works – Mar 2020

Polder No. and Package No.	Total Polder Area (ha)	Total Polder Population (BBS 2011 with assumed 1.4% annual growth rate)	Embankment Fully Done (kms)	Embankment Target (kms)	Estimated Share of Area Protected	Area Protected to Date (ha)	Population Protected to Date
32	8,097	59,258	34.055	49.67	68.56%	5,552	40,629
33	8,600	86,503	41.691	49.15	84.82%	7,295	73,375
35/1	13,058	142,714	42.917	61.97	69.25%	9,043	98,836
35/3	6,790	41,828	35.73	39.83	89.71%	6,091	37,522
Pkg 01	36,545	330,303	154.393	200.62	76.96%	28,124	254,194
39/2C	10,748	136,404	1.7	59.25	2.87%	308	3,914
40/2	4,453	84,931	5.55	34.4	16.13%	718	13,703
41/1	4,048	80,330	2.15	33.81	6.36%	257	5,108
42/3C	2,753	27,501	6.68	25.7	25.99%	716	7,148
47/2	2,065	7,277	16.54	17.55	94.25%	1,946	6,858
48	5,400	57,457	1.72	38	4.53%	244	2,601
Pkg 02	29,467	393,899	34.34	208.71	16.45%	4,848	64,810
TOTAL, Protected	66,012	724,202	188.733	409.33	46.11%	30,437	333,914



5. PLANS FOR THE NEXT TWO QUARTERS AND BEYOND

5.1 Planned Outputs for Component A: Rehabilitation and Improvement of Polders

See Agreed Actions table in Section 5.6 for detailed tasks to be completed in the next two quarters.

5.1.1 Planned Outputs of A1: Rehabilitation and Improvement of Polders

5.1.1.1 Works Package **01**

Based on the field office of DDCS&PMS Consultant, the remaining work plan is given below.

Package 01

SI	Activity	Contract	Done		D	Done		Work to be	
		Quantity	thr	ough	fr	rom	completed during		
			June	2018	Jul 2018	-June 2019	2019-20		
			Full	Part	Full	Part	Full	Part	
1	Embankment	200.617 kms	44.25	84.63	101.91	22.387	54.454	0.00	
2	Drainage Channel excavation	151.21 kms	27.51	0	87.26	0	36.44	0.00	
3	Drainage Sluice construction	38 nos.	20	12	15	3	3.00	0.00	
4	Drainage Sluice repair	2 nos.	0	2	2	0	0.00	0.00	
5	Flushing Sluice construction	30 nos.	15	6	13	1	2	0.00	
6	Flushing Sluice repair	14 nos.	0	9	12	1	2	0.00	
7	Slope protection	19.966 kms	3.73	0	11.58	0	4.652	0.00	
8	River Bank protection	4.45 kms	2.19	0	1.86	0	0.40	0.00	
9	Closure	1 no.	0	0	0	0	1	0.00	

5.1.1.2 Works Package 02

Package 02

Notice to commence was issued 12 July 2017, but physical works got underway in January 2018.

SI	Activity	Contract	Do	ne	Doi	ne	Work	to be
		Quantity	thro	through		m	completed during	
			June 2	2018	Jul 2018-June 2019		2019-20	
			Full	Part	Full	Part	Full	Part
1	Embankment	208.71 kms	18.6	3.3	0	13.24	100	0.00
2	Drainage Channel excavation	154.632 kms	0	0	19.081	0	100	0.00
3	Drainage Sluice construction	50 nos.	0	1	0	19	23	0
4	Drainage Sluice repair	6 nos.	0	0	0	1	6	3
5	Flushing Sluice construction	50 nos.	0	8	0	15	30	0
6	Flushing Sluice repair	30 nos.	0	0	0	2	8	0
7	Slope protection	9.48 kms	0	0	0.15	0	5	0.00
8	River Bank protection	4.92 kms	0	0	1.9	0	3	0.00
9	Closure	8 no.	0	0	0	0	4	0
10	Road Pavement on							
	embankment and road	51 kms	0	0	0	0	0	0
	crossing embankment							



5.1.1.3 Works Package **03**

Ref	Activity	Status
1	Package W-03 Bidding Document prepared	Preparations are to continue. Projected to be ready by mid-2020.
2	Detailed Design of Package W-03	The Detailed Design activities are to continue as agreed during the MTR mission. Was expected to be completed in late 2019.

5.1.2 Planned Output of A2: Afforestation

Divisional Forest Officers are now planning for maintaining the afforestation so far raised in 2018-19 and will prepare the plan for 2019-20 afforestation program. But fixing the afforestation target will depend on the completion of polder construction and it will be finalized discussing with DDCS & PMS consultants. The Divisional Forest officers will follow the time schedule for maintenance of 2018-19 plantation as well as raising of nurseries and plantation of 2019-20 as given below:

Package	District	Polder No.	Length of polder in km	Length for afforest- ation (km)	Slope planting in (ha)	Seedlings of slope plantation (Non- mangrove) (000)	Coconut seedlings in number	Tal seedlings number	Total seedlings for slope plantation	Fore-shore (Mangrove golpata) Plantation	Seedlings to be slope planted (000)
1	Bagerhat	35/1	62.5	20	36	88.4	1	0.6	90	10	25
		35/3	40	10	18	44.2	0.5	0.3	45	5	12.5
	Khulna	32	49.5	10	18	44.2	0.5	0.3	45	5	12.5
		33	49.5	5	18	22.1	0.25	0.15	22.5	10	25
	Package 1 to	tal	201.5	45	9	198.9	2.25	1.35	202.5	30	75
2	Patuakhali	47/2	17	2	3.6	8.84	0.1	0.06	9	5	12.5
		48	37.36	0	0	0	0	0	0	0	0
		43/2C	37.36	10	18	44.2	0.5	0.3	45	0	0
	Barguna	40/2	33.75	15	27	66.3	0.75	0.45	67.5	0	0
		41/1	33.64	13	23.4	57.46	0.65	0.39	58.5	5	12.5
	Pirojpur	39/2C	59.25	10	54	44.2	0.5	0.3	45	5	12.5
	Package 2 To	tal	218.36	50	126	221	2.5	1.5	225	15	37.5
-	Package 1 & 2 t	total	419.86	95	216	419.9	4.75	2.85	427.5	45	112.5



Package	District	Polder No.	Foreshore (Mangrove/ Keora/ bayen/gewa) plantation (ha)	Seedlings to be planted (000)	Enrich- ment plantation ha	Seedlings to be planted (000)	Total mangrove are (ha)	Total mangrove seedlings	Total area ha	Seedlings to be planted (000)
1	Bagerhat	35/1	3	7.5	5	1.5	18	34	54	124
		35/3	2	5	0	0	7	17.5	25	62.5
	Khulna	32	0	0	0	0	5	12.5	23	57.5
		33	5	12.5	0	0	15	37.5	33	60
	Package 1	total	10	25	5	1.5	45	101.5	135	304
2	Patuakhali	47/2	5	12.5	0	0	10	25	13.6	34
		48	0	0	0	0	0	0	0	0
		43/2C	0	0	0	0	0	0	18	45
	Barguna	40/2	0	0	0	0	0	0	27	67.5
		41/1	5	12.5	0	0	10	25	33.4	83.5
	Pirojpur	39/2C	0	0	0	0	5	12.5	59	57.5
	Package 2	Total	10	25	0	0	25	62.5	151	287.5
-	Package 1 &	2 total	20	50	5	1.5	70	164	286	591.5

5.2 Planned Outputs of Component B: Implementation of Social and Environmental Management Frameworks and Plans

See Agreed Actions table in Section 5.6 for detailed tasks to be completed in the next two quarters.

5.2.1 Planned Outputs of B1: Implementation of Social Action Plans

The five NGOs for WMO formation, mobilization for social forestry and IPM training will organize WMOs and facilitate election of the executive committees and begin their training.

5.2.2 Planned Outputs of B2: Implementation of Social Management and Resettlement Policy Framework (SMRPF) and Resettlement Action Plans (RAPs)

The plans for RAP and LAP of <u>Package 01</u> covering the next two quarters include:

- Waiting DLAC Meeting concerning 0.58 ha of land in Polder 32, 4.19 ha of land in Polder 35/1 and 0.68 ha of land in Polder 35/3.
- PMU and DDCS&PMS Consultants to pro-actively facilitate the payment of compensation for land by DCs to an increased number of titled EPs (current status is 2728 EPs out of 6787 have been compensated).
- Program for development of strategy and action plan for settlement of pending land legacy issues with timetable. (Report submitted to the World Bank dated on 04.07.2019).



- Program for development of database of land ownership and land taking under existing embankments with timetable.
- Ensure PRAC and GRC are functional and pro-actively supporting PAPs that will be displaced.

The plans for RAP and LAP of <u>Package 02</u> covering the next two quarters include:

- Polder -39/2C: In Pirojpur District, out of 22 mouzas, notice under section -7 has been served for 21 mouzas and CUL Payment is ongoing. In Jhalokathi District, out of five (5) mouzas notice under section-7 has been served for four (4) mouza's another one (1) mouza is under process.
- Polder-40/2: All land to be handed over by DC to BWDB except the court case portion (0.77 ha) and CUL payment to continue.
- Polder-43/2C: Out of 11 mouzas, notice under section (U/S)-4 has been served for five (05), and four (4) mouzas have been sent to the MoL for final approval. The remaining two (2) mouzas are pending with the Patuakhali DC Office.
- Polder-47/2: Notice U/S-7 will be served for all lands.
- Polder-48: Out of 1.07 ha of land, possession has been received for 0.90 ha. Notice under section (U/S)-4 will be served for remaining 0.17 ha of land.
- Payment of compensation for titled EP's to continue.
- Ensure PRAC and GRC are functional and pro-actively supporting PAPs that will be displaced and relocation is going on.
- Program for development of database of land ownership and land taking under existing embankments with time table (representative sample from each package)

The plans for RAP and LAP of <u>Package 03</u> covering the next two quarters include:

• LAP for all Polders under Package-3 to be finalized after proper verification by XEN, CEIP-1, Khulna. RAP for Package-3 has been submitted to World Bank by PMU dated on 03.07.2019.

5.2.3 Planned Outputs of B3: Implementation of EMF and EMPs

The major activities planned for next two quarters are-

- 1. Addressing the comments of WB and IPOE- Environment on EIA of Polder 14/1 and remaining EIA reports of Package 03
- 2. Completing the disclosure of meeting of Package 03 EIAs
- 3. Preparing the Bi-Annual Environmental Monitoring Report and submitting to WB
- 4. Carry out continuous supervision and monitoring of the Contractors' implementation of EHS activities
- 5. Following up on the recommendations of the 4th Annual Environmental Audit Report.

The detailed plan with specific deadlines has been provided in the Agreed Actions table at the end of Chapter 5. In addition, several other activities are planned as per the following:

SI	Activity	Status	Current Target Completion Date
1	Consultation and disclosure for Package 07 EIAs at local and regional level via consultative workshops	It is a long pending item, and the deadline was shifted November 2019 but not yet achieved	September 2020



CI	Activity	Status	Current Target
31	Activity	Status	Completion Date
2	Prepare Bi-Annual Environmental	Report covering Jan-Jun 2020 will be prepared.	31 July 2020
	Monitoring Report		
3	Undertake Fifth Annual Environmental	4th Audit was carried out covering the period Jan-	07 Feb 2021
	Audit	Dec 2019 by M&E Consultants and report was	
		submitted, received and addressed WB comments	

5.3 Planned Outputs of Component C: Construction Supervision, Project Monitoring and Evaluation and Coastal Zone Monitoring

See Agreed Actions table in Section 5.6 for detailed tasks to be completed in the next two quarters.

5.3.1 Planned Outputs of C1: Detailed Design and Construction Supervision

5.3.2 Design Work

The only major design work remaining (other than adjustments for the two ongoing packages) is the design for the polders of Package 3. Most of the design work has been completed and approved. The remaining Package 03 design work will be completed in the next quarter.

5.3.3 Preparation of Bidding Documents

DDCS&PMS Consultants plan to finalize the bidding documents for Package 03 during the next 2 quarters.

5.3.4 Construction Supervision

The DDCS&PMS Consultants have committed to continue prodding the Contractors for both packages to expedite the work and try to meet their work program targets discussed in Section 5.1.

5.3.5 Planned Outputs of C2: Third Party M&E Consultants

Key activities planned for next two quarters are:

- 1. Continue development of the web-based PMIS and conduct orientation session for users.
- 2. Draft and Final Baseline Survey Report and Workshop
- 3. Review EIA, RAP, EAP/C-ESMP documents (ongoing, as they are provided)
- 4. Assist in preparation of Bi-Annual Environmental Monitoring Report (July 2019)
- 5. Prepare the 18th and 19th Quarterly Progress Reports and Annual Progress Report
- 6. Monitor the performance of CEIP-1
- 7. Provide M&E training
- 8. Participate in any ISR missions of the World Bank.



5.3.6 Planned Outputs of C3: Long-Term Monitoring, Research and Analysis of Bangladesh Coastal Zone

The contract was signed on 04 October 2018. The key action is to undertake broad consultations and develop the models.

5.4 Planned Outputs of Component D: Project Management, Technical Assistance, Training and Strategic Studies

See Agreed Actions table in Section 5.6 for detailed tasks to be completed in the next two quarters.

5.4.1 Planned Outputs of D1: Project Management Support and Audits

5.4.1.1 Project Institutional and Implementation Arrangements

During the next two quarters, the following major activities are planned:

• Renew contracts of PMU staff as needed

5.4.1.2 Financial Management and Fiduciary Aspects

During the next two quarters, the following major activities are planned:

SI.	Activity	Status
1	IUFR for future quarters	On track
2	Finalization of Internal Audit plan for FY 2016-2017	Prepare call for REOL

5.4.2 Planned Outputs of D2: Technical Assistance and Training

Training and technical assistance in FIDIC and contract management may be provided for PMU.

5.4.3 Planned Outputs of D3: Strategic Studies and Future Project Preparation

Review EOI submissions and issue the shortlist, evaluate proposals.

5.5 Planned Outputs of Component E: Contingent Emergency Response

Component E has not been triggered.



5.6 **Agreed Actions**

SL	Actions	Agreed time line as per October 15 to 27, 2019 Implementation Support Review
Monthly		t = th C
1	Monthly Progress Report incorporating the following aspects:	15 th of every month
	 Intermediate Result Indicators (Physical Works) Updated Physical Progress Milestone Matrix (W-01 and W-02) 	
	including Nalian Closure Polder 32	
	 Resource-based detailed modular planning from the Contractor 	
	of works packages and review resource requirements for CC	
	Block Production.	
	 Detailed work progress breakdown of each BoQ item 	
	EHS Compliance Report for works package W-01 and W-02	
	(Polders and CC Block Plants)Financial Progress by Works Packages	
2	Updated Procurement Status/ Plan in STEP	15 th of every month
3	Updated Disbursement Status and Projection for key packages (both	15 th of every month
	service and works)	15 Orevery monen
4	Implement (a) Social mobilization with Social Action plan (incl.	15 th of every month
	setting up WMOs) (b) Social afforestation and (c) Implementation of	
	Integrated Pest Management (IPM) Plan	
5	Web-based M&E System customizing as per the BOQ items (works	December 31, 2019
	packages) integrating physical progress monitoring tool.	
Quarterl	y Reports	
6	M&E Report	Within 45 days after the end
		of each quarter
7	Long Term Monitoring, Research and Analysis of the Coastal Zone	Within 45 days after the end
	reflecting the deliverables from Contract (ToR)	of each quarter
Physical		
8	Review Report on Nalian Closure Foundation works	November 15, 2019
9	An action plan in terms of mobilization of manpower and equipment	November 15, 2019
	on-site to complete the works for Nalian Closure	
10	Construction of Nalian Closure Polder 32	January 31, 2020
11	Review Report of finished portion of the bank protection works	November 15, 2019
	(Package 1) whether this has been dumped according to the	
	specifications	
12	Completion of Package 1	June 30, 2020
13	Revised Work Program for works packages W-01 and W-02	November 15, 2019
	including a general description of methodology as well as reasonable	
	estimate of the contractor's personnel and equipment	
14	Obtain updated resource-based detailed monthly modular	November 15, 2019
	planning from the Contractor of works package W-02 and review	
	resource requirements for CC Block Production.	
15	Technical assessment of the revised physical targets	November 15, 2019
16	Detailed design for package 3	Done



SL	Actions	Agreed time line as per October 15 to 27, 2019 Implementation Support Review
		(Date: October 7, 2019)
17	Approval of Detailed Design of Package 3 by Design Circle	January 31, 2020
18	Assessment of the package 3 bank protective works	November 15, 2019
19	Bid Document including technical specification for Package 3 submitted to the Bank	November 15, 2019
Social Sa	feguard	
20	ECRRP Final Report (LA & Resettlement Payment)	November 15, 2019
21	ECRRP LA & Resettlement Payment refund	November 30, 2019
22	Report on land legacy issues (storyline of the land legacy issues)	Done
23	RAP for Package 2 Polders: Public Disclosure	Done
24	RAP for Package 2 Polders: Bengali Translation	Done
25	RAP for Package 2 Polders: Bengali Version Disclosure	Done
26	Operationalization of computerized Payment System incorporating LA Payment, GRM, and Relocation in the PMU, field office	January 31, 2020
27	Prototype system of the Payment System incorporating LA Payment, GRM, and Relocation in the PMU, field office	November 15, 2019
28	Revise Social Management and Resettlement Policy Framework	Will be submitted within February 2020
29	RAP for Package 3	Will be submitted within February 2020
30	Report on impartial market price assessment of land for Works Package-1 shared with the Bank for review	Will be submitted within February 2020
31	Livelihood impact assessment and livelihood restoration program for the vulnerable affected persons across the project	Done: October 2, 2019
32	Design and plan for basic infrastructure (access road, drainage, toilet and drinking water facilities) for group relocated households in Polder 32 and 35/1	November 15, 2019
33	Complete verification for tenant and wage labor (W-01)	Will be submitted within March 2020
34	Payment of tenant and wage labor (W-01)	Will be submitted within March 2020
Environn	nental Safeguards	
35	Prepare the draft EHS Risk Assessment for W-02.	Implementation of EHS risk management measures should be reported in the Monthly Monitoring Report (15th of every month), in Bi-Annual Report (within 45 days from end of a six months period) and in the M&E Report (within 45 days from end of a quarter)
36	Complete revision of the draft C-ESMPs incorporating comments	Implementation of the C-



		Agreed time line as per
SL	Actions	October 15 to 27, 2019
3L	Actions	Implementation Support
		Review
	from WB/C-ESMP monitoring (new action)	ESMP to be reported in the
		Monthly Monitoring Report
		(15th of every month), in Bi-
		Annual Report (within 45
		days from end of a six
		months period) and in the
		M&E Report (within 45 days
		from end of a quarter).
37	Finalize ESIA reports for W-03	November 15, 2019.
38	Increase the number of toilets in work places/construction areas	November 1, 2019.
	to accommodate the increased number of workers.	
39	Conduct regular environmental sampling/testing for W-02	Include results of testing in
		the Monitoring Reports
		(15th of every month).
40	Annual Environmental Audit Report - action plan	Submitted on May 30, 2019
41	Establish grievance collection box for workers at each CC block	November 15, 2019
	manufacturing plant	
42	Share the operational procedure of police as security guard especially	November 15, 2019
	on the use of firearms and interaction with local community	
PMU Staffing		
43	Senior Communication Officer contract signed	Done
44	Financial Management Consultant	November 30, 2019
Technica	l Advisory & Counterpart Committees	
45	Formation of Technical Advisory Committee (TAC)	Done
46	Share the meeting announcement and minutes of TAC	Done
47	Request for Rationale: Selection of Polder 15 for Establishing Design	November 15, 2019
48	Formation of Counterpart Team from BWDB	Done
49	Share meeting minutes of Counterpart Team BWDB	November 15, 2019
	erm Monitoring, Research and Analysis of the Coastal Zone	110101111001 13) 2013
50	Review Report of Staffing Schedule	November 15, 2019
51	Revised Schedules for completion of outputs	November 15, 2019
52	Comparative Assessment of the deliverables as per the Contract	November 15, 2019
	(ToR) with PMU, Consultant Team and the World Bank	November 15, 2010
53	Technical Report on Literature Review	November 15, 2019
54	Action Plan (including timeline) for Capacity Building (In-country	November 15, 2019
	on-the-job technical training)	November 45, 2043
55	Deployment Plan for Home and Field Based inputs for key and non-	November 15, 2019
C	key staff	
	mobilization with Social Action plan (incl. setting up WMOs) and	
-	Profit in continuo van ort including work plan, and activity schoolule	Dana
56	Draft inception report including work plan, and activity schedule	Done



SL	Actions	Agreed time line as per October 15 to 27, 2019 Implementation Support Review
57	Baseline survey	November 15, 2019
58	Comparative Analysis of Baseline data by NGOs with M&E Consultant	December 31, 2019
59	Water Management Groups (WMG) Formed	November 15, 2019
Affores	tation	
60	Update of Total Area Afforested (ha) to date	Done
61	Update of Total Target for Area Afforested in FY 20	No update up to June 2020
62	Updated afforestation work plan (Polder wise)	No update up to June 2020
63	Physical Progress Matrix of Afforestation Program (Year wise and Polder wise)	No update up to June 2020
64	Updated Polder Maps of afforestation program (chainage-wise) (10 Polders)	No update up to June 2020
Feasibil CEIP	ity studies and preparation of design for the following Phases of	
65	Finalization of TOR and REol– Feasibility Study for Future Project	November 30, 2019
66	Submission of EoI Evaluation Report & RFP to the World Bank	December 31, 2019
67	Issuance of RFP	January 5, 2020
68	Evaluation of RFP (Report submitted to the Bank)	February 5, 2020
69	Draft Negotiation Completed	February 28, 2020
70	Contract Signed	March 31, 2020
Procure	ement	
71	Updated monthly projection for works packages W-01 and W-02 as well as service packages S2, S3 and S4.	Done
72	Deployment Plan (DDCS&PMS Consultant) for Home and Field Based inputs for key and non-key staff.	Done
73	Modified Contract Proposal 3 DDCS&PMS Consultant	December 15, 2019
Financi	al Management	
74	Submitting IUFRs	Within 45 days from end of a quarter
75	REol for Internal Audit: Float	Done
76	EoI Evaluation/ Shortlisting and RFP approval	November 05, 2019
77	Issuance of RFP	November 11, 2019
78	Proposal Received	December 11, 2019
79	Technical Evaluation	December 5, 2019
80	Opening Financial Proposal	December 9, 2019
81	Combined evaluation	December 12, 2019
82	Financial Negotiation/ draft Contract signed	December 18 to 20, 2019
83	Issuance of NoA	December 21, 2019
84	Contract Signed for Internal Audit: Onboard	December 31, 2019
85	Adjusting advances amounting to BDT 11,400,000 (US\$ 137,515) paid for compensation for acquisition of land	Done on June 2019
86	Arrange bipartite/tripartite meetings with FAPAD	November 15, 2019



SL	Actions	Agreed time line as per October 15 to 27, 2019 Implementation Support Review
87	Table with observations: add column with dates to be submitted to FAPAD.	Done
88	Resolve all the audit observations	December 31, 2019
Other I	mplementation Milestones	
89	Analysis of cost over-run and additional protection works, including financing commitments/needs, and submit to the Bank along with request for restructuring and extension of closing date.	Done: October 17, 2019
90	Updated additional bank protection works priority list (both W-01 and W-02)	November 15, 2019
91	Report on further erosion/accretion of banks on the additional bank protective sites (previously identified by DDCS&PMS Consultants)	November 15, 2019



6. CONTRACTUAL, LEGAL AND ADMINISTRATIVE MATTERS

6.1 Works Contract W-01

6.1.1 Performance Bonds and Insurance

The Contractor has submitted the required 10% Performance Bond. Evidence of insurance has been provided by the Contractor according to the supervision consultants.

6.1.2 Invoices and Payments

The last IPC (No. 22) was submitted to the Employer on 18 March 2020 with recommendation for payment.

6.1.3 Contract Modifications

A Zero Cost Variation (Variation Order No.04) has been approved during the period.

6.2 Works Contract W-02

6.2.1 Performance Bonds and Insurance

The Contractor has submitted the required 10% Performance Bond. Evidence of insurance has been provided by the Contractor.

6.2.2 Invoices and Payments

IPC-11 has been submitted to the Engineer on 04 February 2020 and the IPC was sent by the Engineer to the Employer on 06 February 2020 with recommendation for payment and paid by the Employer on 19 February 2020.

IPC-12 has been submitted to the Engineer on 04 March 2020 and the IPC was sent by the Engineer to the Employer on 07 March 2020 with recommendation for payment and paid by the Employer on 24 March 2020.

6.2.3 Contract Modifications

A Zero Cost Variation (up to Variation Order No.01) was submitted to PMU on 05 January 2020 and subsequently revised based on World Bank comments and re-submitted to PMU on 04 March 2020. The VO was forwarded to the World Bank which gave its no objection and the VO is now awaiting signature by the competent authority.

6.3 Works Contract W-03

This package will be deferred to CEIP-2.



6.4 **DDCS&PMS Consultants Contract**

6.4.1 Invoices and Payments

Invoice #30 was submitted during the quarter and also paid during the quarter. All FC and LC invoices have been paid with the exception of the partially paid LC Invoices #8 and #15.

6.4.2 Contract Modifications

A budget-neutral reallocation proposal has been submitted to the Client in early 2017 and it was approved February 2018. Another such amendment has been approved. Now a third budget-neutral amendment is under discussion—submitted to PMU on 18 June 2019 and resubmitted on 25 September 2019, then forwarded to the World Bank on 26 September. Initial comments provided by the World Bank on 30 September 2019. The Modification to the Contract No.03 of DDCS & PMS Consultants has been signed by the Project Director and the Consultants on 15th December 2019.

6.5 Third Party M&E Consultants Contract

6.5.1 Invoices and Payments

One invoice (#24) has been submitted during the quarter and all prior invoices have been paid.

6.5.2 Contract Modifications

A budget-neutral reallocation proposal has been submitted to the Client in October 2017. It has received NOL from the World Bank in December and was approved by the BWDB via its letter dated 18 March 2018. The Modified Contract has been signed and is fully executed.

A second budget-neutral reallocation proposal has been submitted to the BWDB and was approved in October 2019. The main purpose is to allow additional input of both the Team Leader (from home base) and the Deputy Team Leader to ensure the data and reports continue to be provided at a high level of quality and accuracy.



7. **ISSUES AND RECOMMENDATIONS**

New Issues

Issue QPR18-1: COVID-19 Pandemic Inhibits Field Visits and Physical Progress to Some Extent

Status:

- Package 01 progress advanced from 81.51% complete on 31 December 2019 to 87.00% on 31 March 2019. With the public holiday in effect during part of March, all of April and now continuing into May, Package 01 progress advancing to completion by 30 June 2020 will be a bigger challenge than was already the case.
- Contractor, supervision consultant, M&E consultant and NGO teams are clearly hampered by the social distancing standards that are rightly being observed.

Recommendation:

DDCS&PMS Consultant may request the Contractors to employ drone technology and video uploads to provide near real-time images of the status of works that could be shared with PMU, M&E Consultants and the World Bank. Work methods may be observed using cameras and local works inspectors may need to be guided by phone or even trained so they may properly note and report their observations in the absence of more senior staff. PPE must now include face masks for all workers and visitors and procedures for sanitizing any commonly touched items. The Contractors may need to train staff in improved (intensified) hygiene practices and, in fact, it is recommended that they develop a COVID-19 Practices Guideline that should then be reviewed and approved by the DDCS&PMS Consultants.

Issues from Prior Quarters

The issues from the prior Quarterly Progress Reports – whether red flag issues or otherwise – are summarized below along with the status of recommendations.

Issues	Recommendation in brief	Status	Follow-up Actions
from QPR17			
Issue QPR17-1:	As DDCS&PMS report in their MPR of	IN PROCESS	
Completion of	December 2019, overall physical progress of		
Package 01 Works	Package 01 works stood at 82.26% on Polder		
by June 2020	32, 92.07% on Polder 33, 58.76% on Polder		
Contract End Date	35/1, 92.13% on Polder 35/3 and 81.51% for		
is Unlikely	Package 01 as a whole. In Polder 35/1,		
•	41.24% of the work remains to be done by		
	June 2020. Also, except for the drainage and		
	flushing sluices, it is questionable whether		
	the other interventions will be finished in		
	time		



Issues	Recommendation in brief	Status	Follow-up Actions
Issue QPR17-2: Land Acquisition for Polder 35/1 Embankment Realignment is Stalled	Due to erosion of the river at Polder 35/1, the alignment of the embankment has been shifted, so a new 6.93 ha (1.8 kms) of land need to be acquired. The Consultant team has submitted the land acquisition proposal to DC office on 18 February 2019. For unknown reasons, the DC office has not yet sent the request to MoL for approval.	IN PROCESS	
Issue QPR17-3: Public Awareness of Grievance Redress Mechanism Needs to be Enhanced	During the last 5 quarters for Package 02, no new grievances have been reported. This would be good news if there are actually no issues, however, this is highly unlikely as the construction work is going on and RAP and LAP are being implemented. During field visits of M&E team, it was found that most PAPs are not aware of the GRM or they may have forgotten because it has been a few years since the awareness raising campaign was done by the DDCS&PMS Consultant. Access to grievance redress is not only the right thing to have in place for the benefit of the project-affected persons and communities, it is a covenant of the loan agreement with the World Bank. Furthermore, such access benefits the project by bringing issues to the fore before they reach a crisis level or produce bad publicity that could in the most extreme cases halt the project altogether.	NOT RESOLVED	
Issue QPR17-4: Slow Formation of WMOs Will Adversely Impact Project Benefits	CEIP-1 seeks to provide coordination among the competing needs of various users and to ensure equity and sustainability by assigning operation and maintenance responsibility to the Water Management Groups (WMG) and polder-level Water Management Associations (WMA). As of 31 March 2020, 52 (Khulna 11 & Bagerhat 41) of 146 WMGs have been formed but no WMAs formed yet. There are several reasons including delays in mobilization, less experienced professionals or key staff vacancies, lack of support (or even opposition) from local community leaders and in some cases lack of the NGO's experience in consultancy work. Further delay of having trained WMOs in place will	IN PROCESS	PMU to request NGO workplans



Issues	Recommendation in brief	Status	Follow-up Actions
	adversely affect the planned benefits from the project as effective water management must occur in parallel with the physical improvements that are put in place.		
from QPR16			
Issue QPR16-1: NGO Package S01-C (Pirojpur District) and Package S01-E (Patuakhali District) - work progress is slow. Flagged RED	While the inception phase work has been done the tasks related to formation of WMOs have not sufficiently advanced. A revised realistic timetable for deliverables should be prepared within the original duration of the contract and the NGOs should commit to meet these new deadlines.	NOT RESOLVED	PMU to request NGO workplans.
Issue QPR16-2: Supervision Consultant Key Staff Vacancies Are Likely to Impede Work Flagged RED	The RE of Package -2 has been absent for over a year, however RE of Package -1 has joined in prior quarter. The national Social Safeguard Specialist has also been absent for a long time. Key staff must be remobilized as the 2019/20 construction season gets underway. Key staff must be remobilized as the 2019/20 construction season is already far advanced.	PARTIALLY RESOLVED	
from QPR15			
Issue QPR15-1: Communities Near Newly-Constructed Drainage Sluices that are In Operation Are Experiencing Problems Flagged RED	Five drainage sluices were visited in Polders 32 and 35/3 that have been completed and have been in operation now for nearly six months. At these locations, community members are reporting that they continue to suffer from salinity and/or waterlogging. The problem seems to be that the gates are not fully closing. While the problem appears physical, it may also be exacerbated by the lack of functioning WMGs. DDCS&PMS Consultants to check and have Contractor rectify.	IN PROCESS	
Issue QPR15-2: Long Term Monitoring Consultant's Progress is Weak	Consultant should accelerate and provide a revised realistic timetable for deliverables within the original duration of the contract and the Consultant should commit to meet these new deadlines. Phase 2 preparation will depend on the output from this Consultancy.	NOT RESOLVED. Action plans, detailed delivery plans and certain reports are past due.	



Issues	Recommendation in brief	Status	Follow-up Actions
Issue QPR15-3: DDCS&PMS Consultants do not meet all tasks of LAP preparation as per contract Flagged RED	The Consultants should prepare a detailed action plan that is time-bound to meet the LAP-related part of their scope of work. LAP preparation generally involves the following: Multiple location-wise Land Management data; Digital representation of cadastral maps & revenue maps with the plot number; Central Repository of all the land related data, Owner details etc.; Pictorial representation of Land Map on Satellite image / Google map; Viewing of daily Land Acquisition status on color coded thematic map; Land Cost Estimation, Calculation & Payment to the Land owner; and others.	PARTIALLY RESOLVED. Progress in getting this started.	
from QPR14	,		
Issue QPR14-1: Package 03 LAP/RAP will be obsolete unless the works are started promptly	BWDB should take steps to get the works underway as soon as possible.	IN PROCESS While it has been decided that Package 3 will not be part of Phase 1, a project must be developed without delay. BWDB and World Bank have agreed to issue REOI in November 2019.	BWDB to take the lead.
from QPR13			
Issue QPR13-1: Decision is Needed on Project Restructuring and Additional Financing if Pkg 02 Land Acquisition is to be Completed and Pkg 03 is to Proceed Flagged RED	 World Bank and BWDB to revise DPP and restructure the project as required 	While it has been decided that Package 3 will not be part of Phase 1, additional funds are still required to complete the land acquisition of Package 02	BWDB to move forward on DPP revision.
from QPR12			,
Issue QPR12-1: Package 02 Contractor physical progress is weak. Flagged RED	Resource-based detailed modular planning is required and Package 02 Contractor's senior management must continue to be engaged by DDCS&PMS Consultant and PMU.	Progress of the Package 02 Contractor's work stands at about 33.3% as of September 2019 – two years since commencement.	Close monitoring is needed from DDCS&PMS



Issues	Recommendation in brief	Status	Follow-up Actions
Issue QPR12-2: Nalian Dam Work Is Now Urgent. Flagged RED	The Contractor for Package 01 has deferred work on Nalian Dam for two years. There is serious weakness in the ring dyke at the site of the Nalian Dam due to the hydrodynamic forces and its failure is increasingly likely. Construction of the Nalian Dam cannot be deferred another year, without costly rehabilitation of the ring dyke to buy time so it should proceed immediately.	NOT YET RESOLVED Sub-structure work has been nearly completed by June 2019.	The upcoming 2019/20 construction season is the critical for completing the Dam and DDCS&PMS Consultant must monitor work progress closely.
from QPR9			
Issue QPR9-1: Functionality of PAVCs, PRACs and GRCs is At Risk. Flagged RED	Simply due to the lack of honoraria or allowance, committees that are critical to the Project are not well functioning and are at risk of losing the interest of participants. Participation in these committees represents additional duty and requires extra effort and expense for travel, which is not compensated. It is recommended that the BWDB and DDCS&PMS Consultants meet to devise a solution. The Consultants are responsible for RAP implementation, but the ToR does not specifically address this matter.	NOT YET RESOLVED	1. PMU office has to take action and create budget allocation for honoraria or allowance of all committees.
from QPR8			
Issue QPR8-1: Package 01 Work Program is not credible without the underpinning detail Flagged RED	to monitor progress and address delays on a weekly basis.	work Programme was submitted and subsequently accepted on 26 August 2018	
Issue QPR8-2: Package 02 EPs Awareness of RAP Provisions is Inadequate	The DDCS&PMS Consultant should appoint sufficient numbers of RAP team staff to Package 02 polders and ensure full coverage and disclosure of all important information. The tools (such as Bengali language pamphlets) have already been developed for Package 01, so this is simply a matter of staff allocation. Number of FGD meetings to be increased and held regularly during these months as release of compensation payments nears. Also, PRACs should be formed and made functional without delay.	PARTIALLY RESOLVED. FGD meetings have increased and compensation payments have begun	



Issues	Recommendation in brief	Status	Follow-up Actions
from QPR7			
Issue QPR7-1: Upcoming Absence of Supervision Consultant's Top Three Key Staff - Team Leader and Resident Engineers for Package 1 & 2 Flagged RED	An interim Team Leader is currently in place, and the replacement has been accepted by World Bank and recommended to MoWR. RE for Package 01 and RE for Package 02 continue to be vacant. Qualified replacements must be identified and approved without delay.	RESOLVED DDCS&PMS Consultants proposed replacements for these three positions. All 3 (three) positions have been approved by competent authority. The new Team Leader joined, but RE did not join due to health reason.	Replacement staff have been approved and were in place. (However, see update in QPR#16.)
Issue QPR7-2: RAP Irregularities Have Been Alleged so Systems Must be Strengthened	The DDCS&PMS Consultant may look into the matter diligently and also make sure that systems and procedures of the RAP Implementation Consultants and DDCS&PMSC are strengthened for proper targeting, better oversight and greater transparency. For example: • EPs should receive advance notice of their compensation to be paid with detailed breakdown of the basis of calculating payment (square footage, type of structure, material of the structure, etc.); • The PAVC rates should be public knowledge and widely disseminated • EPs should continue to be clearly informed that they are not obligated to make any payment to FGD president or anyone else in order to receive their entitlement	Status of Investigation – NOT KNOWN. Status of Improved Information Flows to EPs – NOT RESOLVED.	May be investigated by DDCS&PMSC and system improvements enacted. Steps taken may be communicated.
from QPR6			
Issue QPR6-1: River Bank Protection Works Need Urgent Attention and Additional Resources Flagged RED	Some of these works are already foreseen and budgeted in Works Package 01, but additional BPW with estimated cost of about \$80m are reported to be needed in the four polders as well. This has been subdivided into two roughly equal groups – those that are essential and those that would be useful. An economic analysis should be undertaken to examine best options/designs and value engineering done, source of funds to be	DDCS&PMS Consultants prepared a proposal with budget and supplemental EIA in the Apr-Jun 2017 quarter.	Options to be evaluated on economic basis, fund source identified, and procurement to proceed once approvals obtained.



Issues	Recommendation in brief	Status	Follow-up Actions
	arranged and procurement to proceed on an urgent basis.		
Issue QPR6-2: Engineer Needs to Deploy Additional Site Staff Flagged RED	With the signing of the works contract for Package W-02, the Engineer will need to deploy additional site staff in parallel with their mobilization. The DDCS&PMS Consultants have submitted a request for budget re-allocation for this purpose to the PMU.	NOT YET RESOLVED Next dry season, consultant will deploy	The DDCS&PMSC and PMU need to agree on the contractual aspects so that additional site staff can be deployed on time.
from QPR5			
Issue QPR5-1: Specifications Need Heightened Attention - In Particular Specifications 9.1 to 9.5 Dewatering of Subsurface and Surface Water Flagged RED	A dewatering plan needs to be developed based on know-how of the local conditions. Properly executed pumping tests and relevant geo-technical survey would provide such know-how which is needed in a timely fashion. The DDCS&PMSC may need to provide added attention and assistance to the Contractor to ensure compliance with specifications and timely completion of the foundation and other works before the monsoon.	While the first sand piling activities produced flooding of the excavated foundation of DS 1 of Polder 35/3, the DDCS&PMSC has worked closely with the Package 01Contractor to put in place a dewatering plan and also to undertake the needed surveys at all future DS sites.	To be monitored.
Issue QPR5-2: Better Planning to be Achieved in Work Program for Package 02	The DDCS&PMSC is to provide the Contractor with advice on time and equipment requirements of the aggregated work items. This information should form the basis for developing work break down structure and modular schedules for each of the BoQ items which could be aggregated as per the experiences under Works Package 01. Subsequently the Contractor is to subdivide works per polder into sections and develop work programs for each section. These sectional work programs would be aggregated to a realistic and final GCC 8.3 Programme. Next the work program should incorporate resettlement requirements and associated temporary hindrances. The work program should be prioritized accordingly and incorporating the schedules and risks of the resettlement program.	Work Programme details submitted and reviewed by DDCS&PMSC.	Work breakdown structure for typical sections and items of work to be developed.
Issue QPR5-3: Embankment	The design should consider appropriate measures on the country side of the dyke if a	RESOLVED	1. May be investigated by



Issues	Recommendation in brief	Status	Follow-up Actions
Seepage May Be Exacerbated by Adjacent Fish Ponds	pond has encroached near to the country side toe. This may include compaction and earthworks on the country side slope. In this way excessive seepage through the dyke is to be prevented.	No seepage found during later field visits.	DDCS&PMSC 2. DDCS&PMS has to supervise closely.
Issue QPR5-4: Review and Timeliness of Afforestation	The DDCS&PMSC should review the afforestation needs (there seems to be a potentially useful additional site in the vicinity of the cyclone shelter of polder 33). The NGO responsible for the afforestation effort under the project should be contracted as soon as possible.	RESOLVED. Agreements have been signed with BFD in some districts in late 2018. Plantation is going on and BFD has given plan for 2019-20.	CQS method of procurement is being used to expedite procurement of NGOs. Afforestation is being cut from TOR of NGOs and shifted to BFD.
Issue QPR5-5: Need for Project Implementation Manual / Updating and Completion of Method Statements	The contractor has provided a general description of methods on 22 April, 2016 but these do not reflect any re-survey. The method statement lists technical work steps but does not include aspects of measurements as basis for final billing. Further, method statements on dewatering, sand piling, sheet piling and other works have not yet been completed. The DDCS&PMSC should work with the Contractor to finalize method statements for the different works required. These statements should include methods of measurements as basis for billing and should identify work steps in a work break down structure. Overall method statements should be consolidated in a Contract specific (or overall) Project Implementation Manual.	PARTIALLY RESOLVED	
Issue QPR5-6: Micro-level Planning / Monitoring Requires Strengthening	Over time, micro-level planning in line with detailed work breakdown structures (WBS) would improve as experience would enhance knowledge of time requirements etc.	NO EVIDENCE	Contractors to prepare these plans with guidance of DDCS&PMS Consultants.
Issue QPR5-7: Early Prioritization of LA/Resettlement Concerns Is Needed	Certain cases of LA are more complicated due to various reasons such as lack of official title. The Consultants should review the time and effort required for processing particular LA/resettlement concerns and give early attention to those which proved most difficult to resolve in the past for.	PARTIALLY RESOLVED DDCS&PMS Consultant's RAP Team is adapting based on lessons, but a systematic review has not been provided.	



Issues	Recommendation in brief	Status	
from QPR4			
Issue QPR4-1: Land Acquisition Cost Has Increased Dramatically	World Bank and GoB may consider and formally agree on the budget reappropriation and financing to meet the increased land acquisition costs. The GoB has passed a law that compensation for land shall be at 3x market value, with effect from 01 July 2017. This will affect Package 02 cost and has been taken into account.	PARTIALLY RESOLVED The World Bank and GoB have agreed to re- structure CEIP-1 and provide the needed funds.	Get approval for revised DPP and World Bank approval for restructuring that includes adequate resources for LA.
Issue QPR4-2: Delay in Signing of Contract for Works Package 02	World Bank and GoB agree on way forward, given shortfall in land acquisition budget.	RESOLVED Notice of Award issued and contract signing proceeded with a proviso that full works on two polders will depend on obtaining LA financing.	
Issue QPR4-3: Relocation Planning and Assistance to be Improved Flagged RED	 The DDCS&PMS Consultants (through their RAP team) should develop a tally of each and every PAH as to where they are moving, whether temporary or permanent, etc. and verify this information. PRAC should begin to function immediately and be given an orientation by DDCS&PMS Consultants and PMU's Senior Social Specialist as to their mandate and operation guidelines and some logistic support provided so they can execute their responsibilities. Make sure that the PRAC for Package 02 is operational before the resettlement process advances to relocation stage. DDSC&PMS Consultant and the PRACs should monitor and report any cases where squatters are having difficulty identifying a place to relocate. EPs to be informed in advance of the total estimated amount of compensation they are to receive under the entitlement framework specified by the RAP and not left to guess how much they will get until the day they receive their check. Such advance information would allow the EPs 		 To be followed going forward PRACs need to convene and some modest honorarium is required. To be followed going forward To be implemented by RAP Consultants and/or PMU and reported. DDCS&PMS to take action to achieve their civic amenities.



Issues	Recommendation in brief	Status	Follow-up Actions
	to know how much they have to work with when looking for a new place to live. 5. Group relocation needs to come with civic amenities.		
Issue QPR4-4: Livelihood Restoration Program Needs Attention Flagged RED	There is no plan for the livelihood restoration program. The DDCS&PMSC should develop a training program and oversee its implementation. A needs assessment must be conducted of each PAH, taking into account their skills, resources, risk tolerance, desires and business/ livelihood opportunities at the sites/ locations where they are relocating. Then a relevant training program (having relevant tailored content, sequencing of a series of topics, and refresher trainings) must be developed and delivered with outcome-based targets. The training should commence prior to relocation and continue afterwards.	Based on assessment survey for livelihood by DDCS&PMS, PMU has prepared report on livelihood restoration and submitted to World Bank for review. The finding is 5% EPs livelihood have gone downward. In principle, PMU has agreed to pay to the effected EPs.	DDCS&PMSC to report on the actions it is taking. The Consultants are responsible for implementing the RAP and, per their TOR, the RAP includes "[an] implementation schedule including timelines for land acquisition milestones, relocation and livelihood restoration of PAPs" PMU to take action.
Issue QPR4-5: PMU Team Needs Assistance	All the required PMU staff should be recruited.	Remaining recruitment in process	13 of 14 individual consultants for PMU are in place. In addition, Deputy PD remains to be recruited.
Issue QPR4-6: Environmental Monitoring Capability Must be Strengthened Further	 Environmental monitoring and mitigation training must involve a series of sessions. The training program must be developed and implemented without delay since the 2016/2017 construction season has commenced in late September. As already recommended by the DDCS&PMS Consultants, the Contractor should appoint at least one Environmental Officer and polder-wise environmental monitors should be in place that carry no other responsibility. 	1. RESOLVED The training program has not been laid out, though training is taking place. 2. PARTIALLY RESOLVED One Environmental Officer has been appointed, but the polder-wise environmental staff carry additional (non-environmental) duties.	Training program (plan) to be outlined. Polder- level environmental staff to be monitored as to effectiveness. Though training is taking place which are on job but formal/ classroom- based training should be conducted both by the Environ- mental Specialists of DDCS&PMS Consultants & PMU.



Issues	Recommendation in brief	Status	Follow-up Actions
Issue QPR4-7: Preparation of CEIP- Phase 2 Should Commence Soon Given the Serious Need	Since project preparation and appraisal takes a substantial amount of time and the need for embankment improvement in the coastal polders is apparent, it is recommended that the World Bank and GoB begin planning for the preparation of CEIP-2 as soon as practically possible.	PARTIALLY RESOLVED The new Procurement Plan prepared in the quarter ending 31 March 2017 projects TOR preparation for August 2017. DDCS&PMS Consultants preparing background material for Phase 2.	PMU has prepared ToR and finalized based on World Bank comments. REOI to be issued in November 2019.
from QPR3			
Issue QPR3-1: Security is a Growing Concern	The security situation in Bangladesh has not directly affected the works or services as of this time, but judgment and caution must be exercised for any travel within the country. Signage at campsites may be made inconspicuous. Consultants and Contractors may wish to develop and put in place a security plan for their Dhaka staff and field staff.	RESOLVED for now, but CAUTION required. The Contractor has actually suggested they wish to avoid erecting certain signboards at campsites so that the presence of foreigners is not so conspicuous. PD has written to the police in the project area and they have standing orders to accompany staff to the field when requested. The building in Dhaka where the DDCS&PMSC hold office has been guarded by armed police since August 2016.	Security risks should continue to be monitored as they could constrain field activities of international staff. Police guards at the Dhaka office of the Consultants should be maintained through 2017.
Issue QPR3-2: Equipment Mobilized on Contract W-01 is Inadequate Flagged RED	Given that the monsoon season precludes earthwork, the Contractor should use this season to fully equip its operation so that work can begin without delay and in earnest in October.	RESOLVED. UPDATE (30 Sep 2018): Due to the acceptance of the revised Work Program, the equipment in hand may well suffice.	If required, additional equipment should be procured or rented immediately.
from QPR2			
Issue QPR2-1: Overall Reporting	Reports should be submitted on time by all consultants, otherwise this consolidated	PARTIALLY RESOLVED. The M&E Consultants	DDCS &PMS Consultant reports



Issues	Recommendation in brief	Status	Follow-up Actions	
System Needs Attention and Improvement	report will be delayed or incomplete. It is essential that reports segregate current period accomplishments and activities from cumulative numbers and compare monthly/quarterly progress against monthly/quarterly plans. Explanations of deviations from plan should be provided.	egate current guidance on the content activities from and presentation of reports and continue to work with the DDCS b		
Issue QPR2-2: DPP (GoB Authorizing Document) and Loan Agreement Amount Requires Amendment Flagged RED	The project is now estimated to cost more than planned due to a number of reasons – higher land acquisition costs, additional bank protection works, additional consultancy costs, and increased taxes. Also the USD/SDR exchange rate has changed resulting in a budget shortfall of at least \$27 million. A DPP revision should be prepared without delay capturing whatever changes are required utilizing savings from the elimination of package 03.	NOT RESOLVED. A proposal for DPP revision was prepared in September 2017 and shared with the World Bank. It did not cover all cost increase areas, but focused on additional Bank Protection Works and increased Land Acquisition costs.	Any other required changes for works and consultancy services contracts should be captured and the revised DPP drafted so that key changes can be approved before budget constraints hamper project implementation.	
Issue QPR2-3: JVS on Polder 35/1 and Land Valuation in Package 01 Appears Stalled Flagged RED	BWDB may request the DC to give priority to completing (i) the compensation rates for non-titled PAPs and thus enable updating of the RAP, payment calculations and issuance of checks by the PD, and (ii) the JVS of Polder 35/1.	RESOLVED. JVS for remaining section of polder 35/1 completed in September 2016.		
Issue QPR2-4: There may not be a consistently systematic approach to document processing and control	Each survey or technical report needs submission through a formal process. Copy should be provided to IPOE and the M&E Consultant. A table of reports and review status should be provided by the DDCS&PMS Consultants at the end of every quarter.	ESSENTIALLY RESOLVED. Improvement is noted as technical reports are generally being submitted to PMU and M&E Consultant. A table of reports is being provided by DDCS&PMSC.	consistently follow the	
Issue QPR2-5: Measure of physical progress needs to be developed	Currently, the S-curve presented in the DDCS&PMSC reports shows cumulative physical progress (actual versus planned) only in financial terms. De facto, this will always show physical progress ahead of financial disbursement and will not provide any alert as to potential cost overrun. A weighting of physical progress is required, building up from the BOQ elements and not	RESOLVED. DDCS&PMS Consultant has prepared and adopted a percent progress formula for embankment works that is based on physical works.	DDCS&PMSC to propose methodology and organize a meeting with PMU, IPOE and M&E to finalize the weighting of physical elements of the works.	



Issues	Recommendation in brief	Status	Follow-up Actions
	directly related to the cost of these items. The DDCS&PMS Consultants to propose an approach and meet with PMU and M&E Consultants to discuss and finalize.		
Issue QPR2-6: Environmental Concerns may need attention – mitigation for fish migration	DDCS&PMSC to study the question and inform their plans for satisfying the requirement for free passage of migrating fishes from three perspectives – 1) physical design; 2) construction work methods; 3) hydraulic structure operation guidelines. In addition, the question must be answered as to who (what agency) will practically ensure (and how) that fish spawning needs are looked after in the operational planning and decision-making with respect to water control structure operation.	PARTIALLY RESOLVED. M&E Consultants met with the Fisheries Expert of DDCS&PMSC to elaborate the concern and provide guidance.	DDCS&PMSC to explain options and make their recommendations to PMU. DDCS&PMSC and PMU to monitor the fish migration issues with the relevant structures from design level to construction level.
Issue QPR2-7: Periodic Environmental Reports Required	DDCS&PMS Consultants to prepare Environmental Compliance Monitoring Reports and quarterly, semi-annual and annual environmental reports. PMU to provide guidance on the content and format of these reports.	RESOLVED. PMU, M&E Consultants and World Bank have provided some guidance on the content of various environmental reports.	
Issue QPR2-8: Recently Procured Project Vehicles Have Not Been Assigned to the Field	It is observed that none of the 11 project vehicles recently procured by PMU and delivered to the project have been allocated to the field. While currently the vehicles provided by the Contractor for PMU field staff appear to be adequate, the works have barely gotten underway. Procurement of a few more vehicles is planned and it is recommended these vehicles be made available to the implementation staff in the field offices as the field work will soon intensify.	PMU in the field has been provided with 2 vehicles by the Contractor for Package 01, so there is sufficient transport available for	Vehicles purchased in the future may be allocated to the field as packages 2 and 3 will result in more transport demand due to intensified field work.
Issue QPR2-9: Construction Supervision Systems to be Strengthened	Given the transition from Survey and Design Phase to Construction Supervision Phase, Construction Supervision Management Systems need to be put into place (or strengthened), including Quality Assurance System, Contract Supervision and Management, Daily Site Reporting Formats, Safety Manual, Safety training, Registration Formats for all Workers and ID system, Billing Formats and Procedures, Variation Management and Procedures, and training of DDCS& PMSC site supervisors and Contractor's Site Construction Managers, etc.	PARTIALLY RESOLVED. DDCS&PMS Consultants continue to elaborate and improve their systems.	DDCS&PMS Consultants will report on the status of their systems by system element in their monthly and quarterly reports.



Issues	Recommendation in brief	Status	Follow-up Actions	
Issue QPR2-10: Capacity Building and Independent Advice Needed for PMU/BWDB in FIDIC and Contract/Claims Management Flagged RED	The PMU staff, and BWDB more generally, are not conversant with FIDIC Conditions of Contract, Contract Management and Claims Avoidance/ Management. While Consultants have been hired to serve as Engineer, the Owner needs to understand the roles, authorities and responsibilities of each party in order to effectively manage the Project. Training may be provided and would be of great use given the upcoming award of two additional large construction contracts under CEIP-1. Currently, the PMU has no in-house expertise for advice on contract issues. With respect to advice on contract issues, the PMU should recruit an independent specialist for this purpose.	PARTIALLY RESOLVED. The World Bank, during its June 2016 mission, signaled its willingness to consider whatever support PMU might need. The WB provided an experience-sharing opportunity in the first week of October 2016 for the PD CEIP-1 with other PDs. Another FIDIC overview was offered by the WB in April 2018. The DDCS&PMSC who also has the responsibility to provide project management support to the Client may be tapped for some capacity building on-the-job. The M&E Consultants could provide such expertise, with an amendment to the ToR and resources.	PD to decide on appropriate option to pursue in consultation with the BWDB, Ministry and then World Bank.	
from QPR1				
Issue QPR1-1: Physical Progress on Works Package W- 01 is in danger of being delayed.	Progress on own equipment is available. ii. Administration of the works would best be managed polder-wise, meaning that a deputy iii. RESOLVED i. The Contractor complied after delay and		DDCS&PMSC should continue to review adequacy of equipment available at site especially for Works Package 2.	
Issue QPR1-2: Contractor for Works Package W- 01 has a limited ability to communicate due to language barrier. Issue QPR1-3:	 i. Contractor should bring in additional bilingual (Chinese-English) staff or make interpreters available. ii. The Contractor may also bring in a qualified Bengali sub-contractor to assist not only with works, but with communication and cultural understanding. i. For future packages, the Pre-Qualification 	i. RESOLVED i. Contractor has appointed interpreters to serve on each of the four polders. ii. Contractor has hired a Bangladeshi subcontractor. ges, the Pre-Qualification i. RESOLVED i. Contractor has appointed interpreters to serve on each of the four polders. ii. Contractor has hired a Bangladeshi subcontractor.		
Procurement of Works Contractors by ICB has failed to attract broad	criteria should be reviewed and possibly adjusted (for example, to better specify the meaning of experience in similar projects to include physical, logistic and complexity	ii. NOT RESOLVED.	completed for all packages.	



Issues	Recommendation in brief	Status	Follow-up Actions
Issue QPR1-4: LAP and RAP and the compensation payments must be expedited so that work sites can be handed over to the Contractor Flagged RED	aspects relevant to the Bangladesh coastal zone) and past performance references should be checked. ii. Exceptionally low priced bids should be eliminated from consideration. iii. Consider the option of issuing bid packages of 2-3 polders each for the remaining works. i. Appointment of PAVC members must be completed quickly. ii. PAVC must finalize the compensation rates for various types of losses without delay. iii. Handing over of the sites to the contractor should be done in sections as areas become fully unencumbered. The DDCS&PMSC/RAP Consultants will have to maintain a calendar projecting when certain sections of the embankments will be free of hindrances to allow the Contractor to plan their works.		PAVC members for Package 02 may be appointed and begin their work without delay. System for tracking unencumbered sections by way of a calendar yet to be developed. DDCS&PMS to take immediate action to achieve the target and PMU may follow up to DC office to get land before beginning of dry season 2019/20.
		hectares of land to the contractor because	
		compensation will have to be paid by DC office.	
Issue QPR1-5:	PMU to develop a time-bound plan for	RESOLVED	
	·	NESOLVED	
Recruitment of	procurement/ recruitment of these		
NGOs and	consultants and services – e.g., IPOE,		



Issues	Recommendation in brief	Status	Follow-up Actions
Additional PMU	Afforestation/WMO NGO, Specialists for	Recruitment and	
Staff is to be phased	PMU field offices, FIDIC/Contracts Specialist,	procurement process	
in during the next	etc.	had taken much time.	
two quarters		13 of 14 individual	
Flagged RED		consultants have been	
		recruited. Deputy PD	
		position vacant.	
Issue QPR1-6:		RESOLVED	
The M&E	The M&E Consultants to prepare a detailed	A preliminary draft	
Consultants will be	justification for the additional resources	justification has been	
required to expend	required and submit to BWDB and World	shared with PMU,	
additional resources	Bank for approval.	followed by a proposal.	
given the need for		Finally, the M&E	
multiple baselines		Consultants have	
and large sample		managed to meet	
required		requirements within	
		existing budget.	
Issue QPR1-7:		ESSENTIALLY RESOLVED	
Reporting Formats	M&E Consultant will continue to work with	DDCS&PMSC have	
of implementing	the other consultants to develop a clear	substantially and	
partners do not	format for the reporting of all project inputs,	progressively improved	
consistently provide	processes and outputs.	their monthly progress	
needed information		reporting over time.	



ANNEXES

Annex 1 : Map of the Project Area

Annex 2 : Basic Characteristics of the Project Area

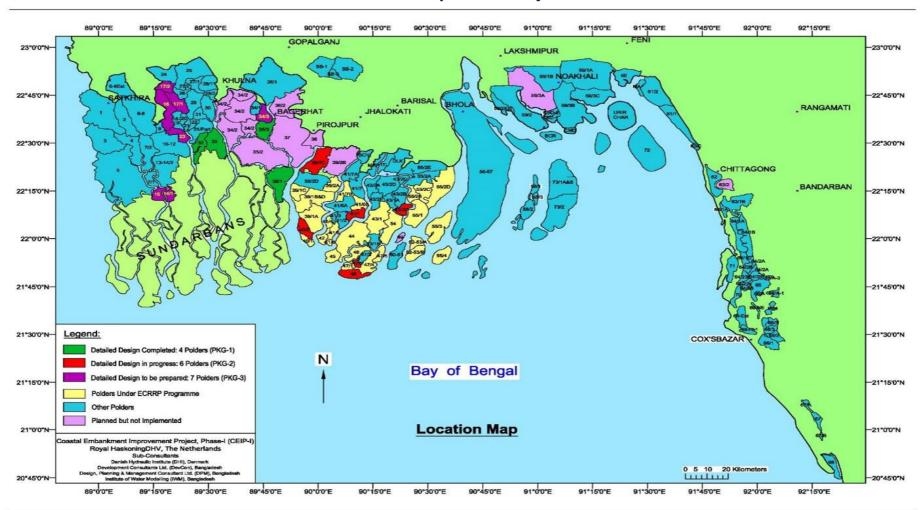
Annex 3 : Overview of PMU StaffAnnex 4 : Budget and DisbursementsAnnex 5 : Procurement Status and Plans

Annex 6 : GAAP Report

Annex 7 : Key Performance Indicators and Targets as per PAD/DPP



Annex 1 Map of the Project Area



Annex 2: Basic Characteristics of the Project Polders as per PAD

SI	Polder	Location	District	Gross	Cultivable		Existing Pro	oject Featur	e	Av. Existing level	Polder
No.	No,/ Polder Name	Thana		Protected Area (HA)	area (Ha)	Embkt. (km)	Regulator (No)	Flushing Inlet (No)	Drainage Channel (km)	of Embankment (m PWD)	Population
1	14/1	Koyara	Khulna	2,933	2,350	30.50	4	-	30	3.75	20,578
2	15	Symnagor	Satkira	3,441	2,925	30.78	5	-	40	4.00	31,788
3	16	Paikgacha, Tala,Dumuria	Satkira, Khulna	10,445	8,102	45.00	12	31	21	3.00	118,616
4	17/1	Dumuria	Khulna	5,020	4,000	38.50	11	0	43	3.50	23,919
5	17/2	Dumuria	Khulna	3,400	2,700	11.00	6	0	21	3.50	34,070
6	23	Paikgacha	Khulna	5,910	4,872	37.00	11	39	36	3.30	23,888
7	32	Dacope	Khulna	8,097	6,500	49.50	16	35	45	3.75	38,397
8	33	Dacope	Khulna	8,600	7,600	52.50	13	19	100	3.80	62,305
9	34/3	Bagerhat	Bagerhat	3,656	2,930	16.75	3	6	35	2.80	65,399
10	35/1	Sharankhola, Morelgonj	Bagerhat	13,058	10,700	62.50	14	25	56	4.35	99,182
11	35/3	Bagerhat Sadar, Rampal	Bagerhat	6,790	5,090	40.05	4	11	75	2.70	31,075
12	39/2C	Matbaria, Bhandaria	Pirojpur	10,748	8,500	59.25	-	4	57	2.50	84,853
13	40/2	Pathargatha	Barguna	4,453	3,300	35.58	12	21	50	4.30	41,317
14	41/1	Barguna Sadar	Barguna	4,048	3,440	33.81	6	28	84	4.00	41,051
15	43/2C	Galachipa	Patuakhali	2,753	2,000	25.70	6	16	24	4.00	14,851
16	47/2	Kalapara	Patuakhali	2,065	1,850	17.55	3	6	30	4.25	5,411
17	48	Kalapara	Patuakhali	5,400	3,715	37.88	8	3	45	5.30	26,260
				100,817	80,574	624	134	244	792		762,960

Source: Project Appraisal Document 2013



Annex 3: Overview of PMU Staff

PMU Office Mobilization & Contact Numbers PABX-9899320, 9899373

Fax: +88-02-9899325

PMU Staff

SI	Designation	Name of Persons	Mobile Number	First	Status
				Mobilization	
				Date	
1	Project Director	Dr. Md. Mizanur Rahman		February 2020	
	Project Director	Mr. Akhil Kumar Biswas	01716-362472	20 Jan 20	Transferred
	Project Director	Mr. Md. Habibur Rahman	01745-650854	29 Jan 18	Promoted
	Project Director	Mr. Md. Delwar Hossain	01745-650854	09 Feb 16	Transferred
	Project Director (former)	Mr. Md. Sarafat Hossain Khan	01715-038519	Nov 2013	Promoted
2	Deputy Project Director	Mr. Abdul Awal	01727-002764	20 Jan 20	
3	Project Manager/Executive Engineer	Md. Kohinoor Alam	01725-317790		
	Project Manager/Executive Engineer	Mr. Musa Nurur Rahman	01715-740505		Transfered; vacant
4	Executive Engineer	Mohammad Ali	+88-029899373		
	Project Manager/Executive Engineer	Mr. Jakaria Pervez	0171 2660025		
	Project Manager/Executive Engineer	Mr.Md. Nazibur Rahman	01711-134034		Transfered; vacant
5	Executive Engineer	Mohammad Samiul Hoque	0172-6233262		
	Project Manager/Executive Engineer Khulna	Mr. Md. Abdul Hannan	01712-101250		
6	Project Manager/Executive Engineer Bagerhat	Mr. Mashiur Rahman		Apr-Jun 2017	
7	Deputy Director (Accounts)	A.M.M Farid Uddin Chowdhury	01711-370421		
	Additional Director (Account)	Mr. Md. Kabir Ahmed	01712 062333		
8	Deputy Director (Audit)	Vacant			Vacant
	Sub Divisional Engineer (former)	Mr. Md. Safiqul Islam Sheikh	01734-601836		Promoted & Transfered
	Sub Divisional Engineer	Mr. Md. Rezaul Karim	01868-555198		Promoted &
	(former)				Transfered
	Sub Divisional Engineer	Mr. Md. Abdullah Al Mamun	01727-002788		Promoted &
			01715 145975		Transfered
9	Assistant Engineer	Md. Salauddin	+88-029899373		
	Assistant Engineer	Mr. Md. Samiul Hoque	0172 6233262	01 Feb 16	
10	Assistant Engineer	Mr. Md. Mustafizur Rahman	0171-5418687	10 Nov 16	
11	Sub Assistant Engineer	Md. Moyez Uddin			
	Sub Assistant Engineer	Mr. Biplob Kumar Gun	01715 007621		Promoted &
	(former)				Transfered
12	Sub Assistant Engineer	Mr. Md. Kabirul Islam	01711-943281	16 Feb 14	
13	Accountant	Mr. Md. Badarudduza	0174-9044491	24 Mar 14	
14	Cashier	Mr. Md. Kajal Hawlader	0181-6223451	27 Aug 15	



SI	Designation	Name of Persons	Mobile Number	First	Status
				Mobilization	
				Date	
	Secretary	Ayesha Salam	01816 365597		Resigned
					July 2016
15	Account Assistant	Mr. Swapan Kumar Sarker	_		
16	Office Assistant Cum	Md Bellal Hossain	+88-029899373		
	Computer				
17	Office Assistant Cum	Md. Jakaria Islam	_		
	Computer				
18	Driver	Md. Rashedul Islam Rashed	_		
19	Driver	Anup sewli	_		
20	Driver	Md. Sumon	_		
21	M.L.S.S	Md. Mohiuddin	_		
22	M.L.S.S	Shimul Islam	_		
23	M.L.S.S	Md. Azad Ali	_		
24	M.L.S.S	Md. Alhaj Sheikh	_		

Certain vacancies to be filled once the work commences in Package 02 including the following for each Bagerhat and Barguna: Sub-Divisional Engineer, Assistant Engineer, Assistant Director, Deputy Assistant Engineer, Office Assistant cum Computer Operator and support staff.

Individual Consultants to PMU

1	IPoE	Dr. Ainun Nishat	04478-444093	23 Mar 15	Completed
			01819-228245		contract Dec
					2017
2	Procurement Specialist	Mr. A.K.M Bodruddoza	01718-666946	21 Nov 13	First contract
					expired 30
					Oct 16,
					extension
					issued
3	Procurement Panel Chairman	Mr. Narayan Sharma		25 Nov 13	Completed
	(International 1)				contract
4	Procurement Panel Expert	Mr. I.A Khan		01 Apr 15	Completed
	(International 2)	Daniel Thirion		13 Apr 13	contract
5	Procurement Panel Expert	Mr. Aminul Haque	01966-464646	25 Nov 13	Completed
	(National)				contract
6	Sr. Revenue Specialist	Mr. M. A. Saleque	01199-001112	12 Aug 14	First
					contract
					expired 22
					Dec 16;
					extended to
					22 Sep 19
7	Sr. Social Specialist	Mr. Mustafizur Rahman		07 Aug 17	
	Sr. Social Specialist	Mr. Hasanur Rahman	01712-780176	02 Oct 14	Resigned 03
					Jan 17
8	Financial Management Spec.	Mr. Michael Gomes		24 Apr 17	
	Financial Management Spec.	Mr. Nasser Ahmed	01924-274567	02 Mar 15	Resigned 29
	(former)				Feb 16
9	Sr. Environmental Specialist	Dr. Ashadul Alam	01747-215770	13 Apr 15	Did not
					renew
					contract that



SI	Designation	Name of Persons	Mobile Number	First Mobilization Date	Status
					expired July 2018.
10	Sr. Forestry Specialist	Mr. Md. Akbar Hossain	01711-543475	Jul 17	
11	IPoE Social Expert	Dr. Hafiza Khatun	0177-7817001	Jul 2017	
12	IPOE Panelists (3)	Vacant			Deferred indefinitely
13	Communication Officer	Kamal Najmus Salehin		Jul 2018	



Annex 4 Project Input: Budget and Disbursements- December 2019 (March data not available)

												1 US\$=	79 BDT
An	nex 4.1: Financial	Progress (E	xpenditures)	– Capital C	omponent o	f the 2nd	Quarter of	f the FY(2	2019-2020)) [Oct-Dec	2019]		_
		-5 (All BDT in La	l akh Taka i	("00 000").
		Total	Project	Planned for				Progress			All DOT III E	Achieved (%)	
	Major items of action		ŕ	the current FY	Cumulative up to Last FY	Q-1	Q-2	Q-3	Q-4	Current FY	Cumulative up to this Qtr.	Year's Plan	Project Target
		BDT	US\$	BDT	BDT	BDT	BDT	BDT	BDT	BDT	BDT	%	%
1.	Acquisition of Ass	<u>ets</u>											
1.a	Equipment and goods under Comp. B, C, D (6800)	1,545.30	1,956,076	600.00	717.38	0.73				0.73	718.11	0.12%	46.47%
1.b	Afforestation	3,280.00	4,151,899	1,000.00	250.00	-	200.00			200.00	450.00	20.00%	13.72%
2.	Acquisition/Purcha	se of Land		<u> </u>						·•			
2.a	Acquisition of Land (544.16 ha)	45,394.95	57,461,962	3,000.00	21,552.40	-				-	21,552.40	-	47.48%
3.	Works Contract Pa	ckages 1 to	3_							•			
3.a	Construction & Reconstructions of Drainage Structures (7041)	29,602.93	37,472,063	7,000.00	6,800.00	-				-	6,800.00	-	22.97%
3.b	Others (7081)	173,904.23	220,131,937	56,400.00	81,715.01	-	2,428.69			2,428.69	84,143.70	4.31%	48.39%
4.	CD & SD	2,815.00	3,563,291	-	-	-				-	-	-	-
	Sub-total Capital Component	256,542.41	324,737,228	68,000.00	111,034.79	0.73	2,628.69	-		2,629.42	113,664.21	3.87%	44.31%
	Source: IMED-05 r	eport Decem	ber, 2019 of	CEIP-I									

												1 US\$=	79 BDT
An	nex 4.2 Financial F	rogress (E)	kpenditures) -	– Revenue (Component	of the 2n	d Quarter	of the FY	(2019-202	20) [Oct-De	ec 2019]		
					•						All BDT in L	akh Taka	("00,000)
				Planned for			Progr	ess / Achi	/ement		J.	Achiev	red (%)
	Major items of action	Total	Project	the current FY	Cumulative up to Last FY	Q-1	Q-2	Q-3	Q-4	Current FY	Cumulative up to this Qtr	Year's Plan	Project Target
		BDT	US\$	BDT	BDT	BDT	BDT	BDT	BDT	BDT	BDT	%	%
1.	Implementation of	SAP and EM	<u>P</u>				!		!		!		-
1.a	Resettlement / Compensation Payments other than Land Acquisition	12,700.00	16,075,949	2000.00	8,969.70	-	12.59			12.59	8,982.29	0.63%	70.73%
1.b	Consultancy service to Implement (a) Social afforestation;(b) social action plan (incl. setting up WMOs)	1,987.21	2,515,456	1200.00	231.54	-	81.37			81.37	312.91	6.78%	15.75%
2.	Construction Supe	rvision, M&E	E, Delta Monito	ring									
	Consultancy Services for Construction Supervision & Detailed Engineering Design of remaining 12 Polder under CEIP, Phase-1	14,092.29	17,838,342	2400.00	10,041.42	-	-			-	10,041.42	-	71.25%
2.b	Third Party Monitoring & Evaluation (M&E) of overall project implementation, RAP & EMP	2,699.51	3,417,101	500.00	1,761.41	-	56.83			56.83	1,818.24	11.37%	67.35%

2.c	Consultancy Service for Long term monitoring, research of Bangladesh Coastal Zone	11,860.60	15,013,418	4100.00	2,391.72	-	516.89			516.89	2,908.61	12.61%	24.52%
3.	Project Managemei	nt, TA, Traini	ng, Strategic	Studies_	_								
3.a	Project management support and audits	9,600.21	12,152,165	783.00	2,421.82	56.49	93.44			149.93	2,571.75	19.15%	26.79%
3.b	Consultancy Services for Institutional Capacity building, technical assistance and training to BWDB personnel	745.45	943,608	60.00	-		-			<u>.</u>		1	
3.c	Consultancy Services for Feasibility studies and preparation of design for the following Phases of CEIP	4,323.64	5,472,962	700.00	-	-	-			-	-	-	
4.	Overseas Training	745.45	943,608	250.00	302.20	-	-			-	302.20	-	40.54%
5.	Honorarium/ Fees/ Remuneration	30.00	37,975	7.00	13.93	-	1.45			1.45	15.38	20.71%	51.27%
	Sub-total Revenue Component	58,784.36	74,410,584	12,000.00	26,133.74	56.49	762.57	-	-	819.06	26,952.80	6.83%	45.85%
	Source: IMED-05 repo	ort December	, 2019 of CEIP-	I									

Annex 5 Project Input Procurement Status and Plans

Annex 5.1 Project Input Procurement Status and Plans – Services

At present there are 44 procurement items of service categories. Among them, 11 (eleven) consulting services would be contracted through firms and 33 consulting services would be recruited though individual consultant. "Procurement progress tracking" is discussed below separately: - firms and Individual Consultant (IC).

Consulting Service through Firm: Out of 11, eight (8) were contracted out and work is going on. The procurement for the Package number CEIP-1/D3/S23 has been deferred. Package number CEIP-1/D2/S22 would not be required. Procurement of Package No. CEIP-1/D1/S26 is under process. Detail procurement process statistics are shown in the Tables 5.1a.

Recruitment of Individual Consultants (IC):.33 Individual Consultants are planned to be recruited. Out of them, 27 have been recruited. Recruitment of 1 Individual Consultants (Package No.CEIP-1/D1/S9-A) is under process. 2 Packages (Package CEIP-1/D1/S24 & CEIP-1/D1/S25) under CEIP-1 have been dropped. Recruiting of remaining 3 (three) ICs (IPOEs) was initiated, but was cancelled considering that the IPOEs would not be required as this stage of the project. Detailed procurement process statistics are shown in Table 5.1b.

Note: Amounts shown below in USD converted as follows: 1 USD = 79 BDT and 1 Euro = 94.34 BDT.

Table 5.1a: Procurement Process Tracking Report Consulting Services (Firms) as on 31 December 2019 (March data not available)

A. Serial number 1 Package (CEIP-1/A2 & B1/S01) has been divided in 5 Sub-Packages and Procurement Method has been changed from QCBS to CQS (Selection Based of Consultant's Qualification). Details status of procurement of those sub-packages of Package 1 are as Follows:

SI	,		procurement of		- V	1				
	1	a	1	b		1c		1d		1e
Description of Services	Consultancy serv (a) Social action up WMOs) (b) So and c) Integ Managen	plan (incl. setting ocial afforestation grated Pest	(a) Social action up WMOs) (b) So	Pest Management	(a) Social action up WMOs) (b) S and c) Inte	vice to Implement plan (incl. setting ocial afforestation egrated Pest ment Plan	Social action WMOs) (b) Soc	rvice to Implement (a) plan (incl. setting up ial afforestation and c) st Management Plan	(a) Social acti up WMOs) (b	service to Implement on plan (incl. setting) Social afforestation ed Pest Management Plan
Package No	CEIP-1/A2	& B1/S1-A	CEIP-1/ B2,E	3 & C1/S1-B	CEIP-I/	C2/S1-C	CEIP	-1/ C3/S1-D	CEIP	-1/ D2/S1-E
Reference #	CEIP-1/A2	& B1/S1-A	CEIP-1/ B2,E	33 & C1/S1-B	CEIP-I/	C2/S1-C	CEIP	-1/ C3/S1-D	CEIP	-1/ D2/S1-E
Location / District	Khu	lna	Bage	erhat	Pir	ojpur	E	Barguna	Pa	atuakhali
P.P Executing Agency:	2014-1-BW	DB-BWDB	2014-1-BW			2014-1-BWDB-BWDB		BWDB-BWDB	2014-1-	BWDB-BWDB
Method:	CQS (Consultar Selec		CQS (Consultar Selec	nt Qualifications ction)		ant Qualifications ection)		ultant Qualifications election)		ultant Qualifications election)
Estimated / Actual	Estimated	Actual	Estimated	Actual	Estimated	Actual	Estimated	Actual	Estimated	•
Amount in US\$	531,232		619,489		459,287		457,830		398,992	
Preparation of ToR	21-Aug-17	21-Aug-17	21-Aug-17	21-Aug-17	21-Aug-17	21-Aug-17	21-Aug-17	21-Aug-17	21-Aug-17	21-Aug-17
NOL on ToR & REol	24-Aug-17	24-Aug-17	24-Aug-17	24-Aug-17	24-Aug-17	24-Aug-17	24-Aug-17	24-Aug-17	24-Aug-17	24-Aug-17
Approval on TOR and REOI	30-Aug-17	24-Sep-17	30-Aug-17	24-Sep-17	30-Aug-17	24-Sep-17	30-Aug-17	24-Sep-17	30-Aug-17	24-Sep-17
List of NGO from DC	14-Sep-17	02-Nov-17	14-Sep-17	12-Nov-17	14-Sep-17	04-Dec-17	14-Sep-17	01-Nov-17	14-Sep-17	03-Jan-18
Receipt of REol	01-Oct-17	22-Nov-17	01-Oct-17	27-Dec-17	01-Oct-17	27-Dec-17	01-Oct-17	22-Oct-17	01-Oct-17	
Evaluation of EOI and Approval	31-Oct-17	Completed	31-Oct-17	Completed	31-Oct-17	Completed	31-Oct-17	18-Dec-18	31-Oct-17	18-Dec-18
Receive of Combined Proposal from 1st ranked NGO	07-Nov-17	RFP was issued and last date of proposal submission is 16-Aug-18.	07-Nov-17	RFP was issued and last date of proposal submission is 16-Aug-18	07-Nov-17	RFP was issued and last date of proposal submission is 16-Aug-18 See remarks	07-Nov-17	RFP was issued and last date of proposal submission is 02-Feb-19	07-Nov-17	RFP was issued and last date of proposal submission is 02-Feb-19
Negotiation	28-Nov-17	29-Oct-18 11-Nov-18	28-Nov-17	25-Oct-18	28-Nov-17	19-Nov-18	28-Nov-17	27-Mar-19	28-Nov-17	27-Mar-19
Notification of Intention of Award										
Contract Signature Date		24-Feb-19		24-Feb-19		24-Feb-19		2 May 2019		2 May 2019

SI					1									
	1a		1b			С		1d		1e				
Description of Services	Consultancy service (a) Social action p up WMOs) (b) Social and c) Integrity Management	lan (incl. setting cial afforestation rated Pest ent Plan	Consultancy servic (a) Social action pl up WMOs) (b) Soc and c) Integrated Po Plar	an (incl. setting ial afforestation est Management	Consultancy serv (a) Social action up WMOs) (b) So and c) Integ Managen	plan (incl. setting ocial afforestation grated Pest nent Plan	Social action p WMOs) (b) Social	vice to Implement (a) plan (incl. setting up al afforestation and c) t Management Plan	(a) Social ac up WMOs) (l	service to Implement tion plan (incl. setting b) Social afforestation ted Pest Management Plan				
Total days of Process (Bid Opening to Contract Signing Date) Commencement of		192 days 18 Mar 19		192 days 18 Mar 19		192 days 18 Mar 19		259 days		259 days				
Services				TO WAT TO		TO MIGIT TO								
End of Contract (Completed)														
Remarks	1st Negotiation Mee 29 October 2018. 2 on 18 November 2 was successful. Pu was sent to M December 2018 for Contract signed of 2019. The C commenced the March 18, 2019.	2nd one was held 018. Negotiation irchase Proposal finistry on 27 approval. on February 24, onsultant has	1st Negotiation Mee 29 October 2018. 2n November 2018. I successful. Purchas sent to Ministry of 2018 for approval. Contract signed of 2019. The Commenced the sent 18, 2019.	nd was held on 18 Negotiation was see Proposal was no 27 December n February 24, onsultant has	Proposals. So, 2 ¹ issued with the final with deadline for 21-10-18. The submitted Proposal was extended to 2018 for approval TER approved by subsequently rearried out by TEO NGO on 18-12-2 was successful. and Draft Continuity of the contract signed issued in the submitted to December 2018. Contract signed	ate of submission 6-Aug-18. I didn't submit the drank NGO was RFP on 25-09-18 submission up to 2nd rank NGO posals. Technical valuated and the Board on 31-10- I DG, BWDB and degotiation was C with the 2nd rank 2018. Negotiation Financial Report ract have been Board on 27 on February 24, Consultant has	World Bank's Procurement of recommended for existing process invitation of R additional list of ef Barguna The NG Eols would be eligifresh REol. Additional list of N DC, Borguna. RE listed NGOs deadline for subm November 2018 (four) Eols were evaluated by the 2018. Evaluation Draft RFP has be on 27 December 20 Draft Contract signed	Consultants, PEC r cancellation of the and to go for fresh Eol after obtaining fectual NGOs from DC, GOs that had submitted gible for submission of GO was received form ols were issued to the on 23-10-2018 with ission of Eol is up to 15 Within the deadline 4 received. Eols were PEC on 18 December Report along with the en submitted to Board	DC Patuakha one (1) NGC was requested to furnish r effective NG received. List of effectuation DC, Patua REol was issued on 16-10-20 submission November 20 were received Eols were eva 18 December Report along been submitt December 20 Draft Contract 2019. Contract significance	ued to the listed NGOs 18 with deadline for of EoI up to 08 118. 4 (four) Nos. EoI d within the deadline. aluated by the PEC on er 2018. Evaluation with the Draft RFP has ted to Board on 27 18 for approval. et signed on 08 April, and on 02, May 2019. ant commenced the				

B. Details status of procurement of other Packages (Consulting Services - Firm) are as Follows:

SI		2		3		4	5		6		7	7
Description of Services	Construction Detailed Engine remaining Polder of EIA of remainin	Services for a) Supervision & ering Design for rs, b) Preparation ng Polders and c) AP	Evaluation project implen	ty Monitoring & (M&E) of overall nentation, RAP, EIA nd EMP	Term a Monite and Analysis	Services for Long oring, Research of Bangladesh al Zone.	Consultancy Institutiona building, t assistance ar BWDB pe	Capacity echnical d training to	Consultancy S Feasibility Si preparation of of following Pha	tudies and design for the	Consultanc for conduct Audit of	ing Internal
Package No	CEIP-1/ B2,I	B3 & C1/S02	CEIF	P-I/ C2/S03	CEIP-1	/ C3/S04	CEIP-1/	D2/S22	CEIP-1/ I	D3/S23	CEIP-1/	D1/S26
Reference #		F-CEIP-1/ B2,B3 /S02		SBC-CF-CEIP-I/ C2/S03	CEIP-1-42CF	CEIP-1-42CF-CEIP-1/ C3/S04		CEIP-1-40-SBC-CF-CEIP- 1/D2/S22		C-CF-CEIP- S23	CEIP-	1/S26
Location / District	Dha	aka		Dhaka	Dhaka		Dha	ka	Dha	ka	Dha	aka
P.P Executing Agency:	2014-1-BW	/DB-BWDB	2014-1-BWDB-BWDB		2014-1-B\	WDB-BWDB	2014-1-BW	DB-BWDB	2014-1-BWI	OB-BWDB	2014-1-BW	/DB-BWDB
Method:	QI	BS .		QBS			QE	S	QB	S	QC	BS
Estimated / Actual	Estimated	Actual	Estimated	Actual	Estimated	Actual	Estimated	Actual	Estimated	Actual	Estimated	Actual
Amount in US\$	17,290,228	17,319,577	3,302,646	3,447,175	8,602,564		909,000		5,273,000		15,400.00	
Preparation of ToR		ToR was finalized		ToR was finalized		01-Jan-15	01-Aug-17	Dropped	01-Aug-17		10-Jun-19	10-Jun-19
NOL on ToR							20-Aug-17		20-Aug-17		25-Jul-19	27-Jul-19
Advertisement of Eol		19-Jul-13		19-Jul-13		05-May-15	24-Aug-17	N/A	24-Aug-17	N/A	05-Au-19	05-Aug- 19
Receipt of REol		22-Aug-13		22-Aug-13		22-Jun-15	25-Sep-17	N/A	25-Sep-17	31-Jan-20	26-Aug-19	26-Aug- 19
Evaluation of REol		Evaluation done		Evaluation done		Evaluation done		N/A		N/A	17-Oct-19	20-Oct-19
SL submitted to WB												23-Oct-19
Shortlist gets WB NOL						18-Nov-15						
Preparation of RFP and Short List	20-Jan-14	15-Dec-13	06-Jan-14	15-Dec-13	30-Oct-14		30-Nov-17		30-Nov-17			
No Objection to RFP and Short List	03-Feb-14	28-Jan-14	03-Feb-14	20-Feb-14	20-Nov-14		14-Dec-17		14-Dec-17			
Issuance of RFP	27-Feb-14	19-Feb-14	27-Feb-14	26-Feb-14	30-Nov-14	19-Nov-15	18-Dec-17	N/A	18-Dec-17	N/A		
Deadline for proposals & Bid Opening	17-Apr-14	17-Apr-14	12-May-14	08-May-14	29-Jan-15	28-Dec-15	29-Jan-18		29-Jan-18			

SI	2	2		3		4	5		6		7			
Description of Services	Consultancy S Construction S Detailed Engine remaining Polder of EIA of remainin	ering Design for rs, b) Preparation ng Polders and c)	Evaluation project implen	ty Monitoring & (M&E) of overall nentation, RAP, EIA nd EMP	Term a Monit and Analysis	Services for Long oring, Research of Bangladesh al Zone.	Consultancy S Institutional building, to assistance an BWDB pe	Capacity echnical d training to	Feasibility st preparation of d	Consultancy Services for Feasibility studies and preparation of design for the following Phases of CEIP		Feasibility studies and paration of design for the		cy Services ting Internal f CEIP-1
Package No	CEIP-1/ B2,E	33 & C1/S02	CEIF	P-I/ C2/S03	CEIP-1	/ C3/S04	CEIP-1/ I	02/\$22	CEIP-1/ D	CEIP-1/ D3/S23		/ D1/S26		
Technical Evaluation	19-May-14	Evaluation done	30-Jun-14	Evaluation done	31-Mar-15	31-Dec-15	26-Feb-18	N/A	26-Feb-18	N/A				
Technical Evaluation Report submitted to WB				Dec-14			26-Feb-18		26-Feb-18					
No Objection to Technical Evaluation	09-Jun-14		21-Jul-14	Jan-15	30-Apr-15	03-Mar-16	12-Mar-18		12-Mar-18					
Financial proposal opening				05-Apr-15		17-Apr-16	25-Mar-18		25-Mar-18	Mar-18				
Financial evaluation and combined Tech/Fin evaluation report completed							09-Apl 18		09-Apl 18					
Combined Evaluation Report submitted to WB							10- Apl-18		10- Apl-18					
WB gives NOL on combined evaluation							24- Apl- 18		24- Apl- 18					
Final Evaluation and Negotiation	07-Jul-14		25-Aug-14		28-May-15		30-Apl-18		30-Apl-18					
Negotiation		21-Aug-14		09-Apr-15		29-Jan-18	07-May-18		07-May-18					
Negotiated draft contract sent to WB		31-Aug-14		19-Apr-15		29-Jan-18	08-May-18		08-May-18					
WB gives NOL on draft contract	28-Jul-14	30-Sep-14	15-Sep-14	28-Apr-15	22-Jun-15	25-May-18	20-May-18		20-May-18					
GOB Purchasing Committee (CCGP) approval		27-Aug		27-Aug-15		12-Sep-18	10-Jun-18		20-Jun-18					
Contract Signature Date	18-Aug-14	30-Dec-14	27-Oct-14	01-Oct-15	08-Sep-15	04/10/2018	20-Jun-18		30-Jun-18					

SI	2	2		3		4	5	j	6			7
Description of Services	of EIA of remainin	Supervision & ering Design for rs, b) Preparation ng Polders and c)			Consultancy Services for Long Term a Monitoring, Research and Analysis of Bangladesh Coastal Zone.		Consultancy Services for Institutional Capacity building, technical assistance and training to BWDB personnel		Consultancy Services for Feasibility studies and preparation of design for the following Phases of CEIP		for conduct Audit of	cy Services ting Internal f CEIP-1
Package No	CEIP-1/ B2,	33 & C1/S02	CEIF	P-I/ C2/S03	CEIP-1	/ C3/S04	CEIP-1/	D2/S22	CEIP-1/	D3/S23	CEIP-1/	D1/S26
Total days of Process (Bid Opening to Contract Signing Date)	123 257		168	511	222				162			
Commencement of Services				01-Nov-15								
End of Contract (Completed)	30-Jun-20		30-Jun-20			30-Jun-20	30-Jun-18		30-Jun-20			
Remarks	Negotiation meeting with 1st ranked Consulting Firm was concluded and minutes were signed on 21 Aug 2015. Draft contract and Financial Evaluation Report was sent to WB on 31 August. NoL received on 30 Sept and Contract was signed on 30 Dec, 2014. Consultants mobilized on 21-Jan-2015. The Consultant is on board and carrying out its assignment.		Consulting Firm April, 2015. Financial Evalu to WB on 19 Ap on 28 April and was approve August 2015. C 01 Oct, 2015. C on 0° The Consulta	eeting with 1st ranked was concluded on 09 Draft contract and ation Report was sent ril 2015. NoL received d Purchase Proposal ed by CCGP on 27 ontract was signed on Consultants mobilized I Nov 2015. ant is on board and ut its assignment.	per RFP, delayer process that we meeting held of 2017. Government approved the recommendation meeting of 12 Contract signer 2 The Consultar	f the Consultant as and the procurement was solved in the on September 30, ent of Bangladesh the Contract on on of CCGP in its September 2018. The contract on the contract of	planned to us purposes of B\ different renov Institutes in hor	The provision of this Package is planned to use for training purposes of BWDB officer in different renowned Training Institutes in home and abroad. The BWDB has concluded that this service would not be			August 201	vived on 26 19 are under lation.

Table 5.1b: Procurement Process Tracking Report Consulting Services (Individual Consultants) as on 31 December 2019 (March data not available).

SI No		1		2			3		4		5
Description of Services	International Prod	curement Expert (Panel)	Internati	onal Technical Expe	rt (Panel)		expert (National) for Panel		t Expert (National) r Panel		nsultant as Procurement alist PMU (Nat'l)
Package No	CEIF	P-1/ D1/S05		CEIP-1/ D1/S06		CEIP-	-1/ D1/S07	CEIP-	1/ D1/S7-A	CE	EIP-1/ D1/S08
Reference #	CEIP-1-8-IC-	-CI-CEIP-1/ D1/S05	CEIP	-1-9-IC-CI-CEIP-1/ D	1/S06	CEIP-1-10-IC-CI-CEIP-1/ D1/S07				CEIP-1-11-IC-CI-CEIP-1/ D1/S08	
Location / District		Dhaka	Dhaka		Dhaka		Dhaka		Dhaka		
P.P Executing Agency:	2014-1-	BWDB-BWDB	2014-1-BWDB-BWDB		2014-1-E	BWDB-BWDB			2014-	1-BWDB-BWDB	
Method:		IC		IC			IC		IC		IC
Estimated / Actual	Estimated	Actual	Estimated	Actual 1st	Actual 2 nd	Estimated	Actual	Estimated	Actual	Estimated	Actual
Amount in US\$	1,104,590	0.43; 0.564 million ^[1] ; 0.642 ^[2]	1,104,590	0.17 million	0.490 million	225,641	0.111 million; 0.134 million		0.134 million	384,295	0.121 million ^[4] ; 0.054 million ^[5]
Preparation of ToR		Both ToR & Eol Finalized		Both ToR & Eol Finalized			ToR Finalized				ToR & REol Finalized
NOL to the TOR	14-Oct-13	27-Jul-13	31-Oct-13	31-Jul-13		31-Oct-13	11-Jun-13		25/02/2016	31-Oct-13	02-Jul-13
Advertisement of Eol		31-Jul-13		06-Aug-13			No Advertisement		N/A ¹		28-Jul-13
Receipt of REol		25-Aug-13		29-Aug-13			Only CV of were collected	N/A	N/A		20-Aug-13
Evaluation of REol		Evaluated and concurred by WB		Evaluation done			Evaluated and concurred by WB	N/A	N/A		Evaluated
Shortlist submitted to WB											
Shortlist gets WB NOL											
Combined Evaluation Report submitted to WB											concurred by WB
WB gives NOL on combined evaluation											
Negotiation											
Negotiated draft contract to WB									10/04/2016		
WB gives NOL- draft contract											
Contract Signature Date	31-Dec-13	25-Nov-13	30-Jan-14	05-Mar-14	13-Apr-15	31-Dec-13	25-Nov-13		14/06/2016	31-Dec-13	23-Nov-13; 14-Mar-17; 03-May-18; 14-Jan-19
Total days of Process (Bid Opening to Contract Signing Date)		92		188							93
End Date of Activity	28	B-Feb-17	31-N	Mar-18		30-	-Jun-18		30/06/2018		13-Jun-20
Remarks	Mr. Narayan D. 25 Nov, 2013. C sent to WB. Perio	ent between BWDB and Sharma was signed on ontract Agreement was od of contract expired on which was extended up	2015. He expres	ct with Mr. Daniel end ssed his unwillingnes 1, Bangladesh. So, fr initiated.	s to continue his	Mr. M. Aminul Haque signed Contract Agreement on 25 Nov, 2013. Allotted 300 days input of Mr. Haque was consumed in October 2015. Fresh contract for 200 days we signed on 14 June 2016 over period of 32 (thirty-two) montr		June 2016 over a (thirty-two) months		ntract with Mr. A.K.M. Ided on 31 October 2016.	

¹ Procured through SSS Basis

SI No	1	2	3	4	5
Description of Services	International Procurement Expert (Panel)	International Technical Expert (Panel)	Procurement Expert (National) for	Procurement Expert (National)	Individual Consultant as Procurement
			Panel	for Panel	Specialist PMU (Nat'l)
Package No	CEIP-1/ D1/S05	CEIP-1/ D1/S06	CEIP-1/ D1/S07	CEIP-1/ D1/S7-A	CEIP-1/ D1/S08
	to 31 January 2017. 3rd time extension	Fresh Contract with Mr. I.A. Kahn entered on April 13,		2018]. Contract was completed	
	up to 28-02-2018 with increase of inputs	2015 and completed on April 30, 2018.		on June 30, 2018	
	by 50 days has been approved. Contract				
	was completed on February 28, 2018				

SI No		6		7		8		9			10
Description of Services	Procurement (Nation	Consultant as Specialist PMU al)- 1 No	Procurement S (National	onsultant as Specialist PMU al)- 1 No	Procurement (Nation	Consultant as Specialist PMU al)- 1 No		sultant as Financi Specialist (Nationa		Management Sp 1	ultant as Financial ecialist (National)- No
Package No	CEIP-1/	D1/S8-A	CEIP-1/	D1/S8-B	CEIP-1/S8-C			CEIP-1/ D1/S09		CEIP-1/ D1/S9-A	
Reference #							CEIP-1	-27-IC-CI-CEIP-1	/D1/S09		
Location / District								Dhaka			
P.P Executing Agency:							20)14-1-BWDB-BWI	OB		
Method:	I	С		С	I	C	IC				C
Estimated / Actual	Estimated	Actual	Estimated	Actual	Estimated	Actual	Estimated	Actual 1st	Actual 2 nd		
Amount in US\$		0.054 million		0.051 million		0.092 million	247,000	0.113 million	0.101 million		0.0289 million
Preparation of ToR								Fresh REol	Fresh REol		
NOL to the TOP		40/44/0040		00/44/0047		04/40/0040	04 D 40	Finalized	Finalized		00/00/0040
NOL to the TOR		18/11/2016		08/11/2017		04/10/2018	31-Dec-13	11-Dec-13			28/08/2019
Advertisement of Eol		Procured through SSS Basis		Procured through SSS Basis		Procured through SSS Basis		03-Nov-14	16-Mar-16		N/A
Receipt of REol		N/A		N/A		N/A		01-Dec-14	14-Apr-16		N/A
Evaluation of REol		N/A		N/A		N/A		Evaluated	Evaluated		N/A
Shortlist submitted to WB											
Shortlist gets WB NOL											
Combined Evaluation Report submitted to WB											
WB gives NOL on combined evaluation								by WB	13-Apr-17		
Negotiation											
Negotiated draft contract to WB		13/02/2017		10/04/2018		17/12/2018					27/09/2019
WB gives NOL- draft contract											
Contract Signature Date		14/03/2017		03/05/2018		14/01/2019	29-May-14	02-Mar-15	24-Apr-17		27/09/2019
Contract signed											
Total days of Process (Bid Opening to Contract Signing Date)								187	375		
End Date of Activity		31/10/2017					30-Oct-19		31-Oct-19		

SI No	6	7	8	9	10
Description of Services	Individual Consultant as Procurement Specialist PMU (National)- 1 No	Individual Consultant as Procurement Specialist PMU (National)- 1 No	Individual Consultant as Procurement Specialist PMU (National)- 1 No	Individual Consultant as Financial Management Specialist (National)	Individual Consultant as Financial Management Specialist (National)- 1 No
Package No	CEIP-1/ D1/S8-A	CEIP-1/ D1/S8-B	CEIP-1/S8-C	CEIP-1/ D1/S09	CEIP-1/ D1/S9-A
Remarks	Fresh contract for 12 months was signed on 14 March, 2017 with retroactive commencement date from 01 November 2016 that ended on 31 October 2017.	2nd contract with Mr. A.K.M. Bodruddoza on SSS Method, for a period of 12 months commencing from 01 November 2017, was signed. Contract ended on 31 October 2018.	3rd Contract with Mr. A.K.M. Bodrudddozza ended on 31 October 2018. Another fresh Contract was signed 14-Jan-2019 for 18 months and Consultant is on Board	The original Consultant Mr. Md. Nasser Ahmed signed a Contract Agreement on 02 March, 2015 but he resigned on 29 Feb.2016. So, fresh Contract was initiated. Fresh 35 REol were received on 14 April 2016. Negotiation with 3rd ranked candidate Mr. Michael Gomes was carried out by PEC on 06 April 2017 and contract with Mr. Michael Gomes was signed on 24-04-2017. The contract ended on 29-09-2019 and recruitment of a replacement is underway.	Selected on Direct Selection Method on obtaining WB's concurrence. Draft contract was signed on 09-09-2019. It was expected to sign the contract by 27-9-2019. But unfortunately the Consultant expressed his unwillingness on 24 September 2019 to work in CEIP-1, on the plea on getting better offer. So, this Package has been cancelled in the STEP and other Package No.CEIP-1/D1/S9A has been created and World Bank provided NoL to it.

SI No	10a	1		11	1:	2		13		14	
Description of Services	Individual Consulta Management Spec 1 No	cialist (National)-		onsultant as Sr. cialist (PMU/Dhaka)	Individual Con Environmen (PIU/Dha	nt Specialist ka)- 1 No	Sr. Environn (PIU/Dha	Consultant as nent Specialist aka)- 1 No	Individual	Consultant as Sr. Soc (PMU/Dhaka)	cial Specialist
Package No	CEIP-1/ D	01/S9A	CEIP-	1/ D1/S10	CEIP-1/ [01/S10-A	CEIP-1/ D1/S10A		CEIP-1/ D1/S11		
Reference #			CEIP-1-28-IC-(CI-CEIP-1/D1/S10					CEIP-1-29-IC-CI-CEIP-1/D1/S1		D1/S11
Location / District			Dhaka							Dhaka	
P.P Executing Agency:			2014-1-B'	WDB-BWDB						2014-1-BWDB-BWD	В
Method:	IC			IC	IC	0		IC		IC	
Estimated / Actual	Estimated	Actual	Estimated	Actual	Estimated	Actual	Estimated	Actual	Estimated	Actual 1st	Actual 2 nd
Amount in US\$ million		0.045	212,000	0.101 million		0.08 million		0.08 million	212,000	0.0884 mio	0.0648 mio
Preparation of ToR				ToR & REOI finalized				28-10-18		ToR & REOI finalized	19-Jan-17
NOL to the TOR		29/10/2019	24-Jun-14			04/06/2018		12-11-18	29-Apr-14	15-Apr-14	25-Jan-17
Advertisement of EoI		N/A		21-Oct-14		N/A ²		06/12/2018	•	21-Apr-14	14-Mar-17
Receipt of REol		15/12/2019		18-Nov-14		N/A		24/12/2018		15-May-14	12-Apl-17
Evaluation of REol		22/12/2019		Evaluated		N/A		28/01/2019		Evaluated	23-May-17
Shortlist submitted to WB											
Shortlist gets WB NOL											
Combined Evaluation Report submitted to WB											
WB gives NOL on combined evaluation				WB concurred						WB concurred	
Negotiation											
Negotiated draft contract to WB	20/02/2020					09/07/2018		15/02/2019			
WB gives NOL- draft contract											
Contract Signature Date	23/02/2020		27-Nov-14	13-Apr-15		08/10/2018		12/03/2019	17-Jul-14	02-Oct-14	02-Aug-17
Total days of Process (Bid											
Opening to Contract Signing				146						140	147
Date)											
End Date of Activity									03-Jan-17	19-Sep-19	
Remarks	Procurement through in proc			n signed contract on 13- ued upto 19-Jun-2018.	The Consultant failed to sign the contract within the final extended time up to 15 October, 2018. So, after obtaining permission from WB, fresh procurement is in processes under Package No.CEIP-1/D1/S10A. This Package has been cancelled in STEP		The Consultant is on board		on 02-Oct-20 contract was	nur Rahman signed a Co 114 and resigned on 03-v entered into with Mr.Mus ne contract ended on 17-	Jan-2017. Fresh stafizur Rahman

-

² Procurement was processed through SSS after obtaining WB's concurrence.

SI No	1	5	1	16	,	17		18			19
Description of Services	· 11	st (PIU/Dhaka)- No	Forestry (PMU/	nsultant as Sr. Specialist 'Dhaka)	Forestry (PIU/Dha	nsultant as Sr. Specialist aka)- 1 No	Individual Con	sultant as Commu (PMU/Dhaka)		Revenue Off	nsultant as Senior icer (PMU/Dhaka)
Package No	CEIP-1/ [D1/S11-A		/D1/S12	CEIP-1/	D1/S12-A		CEIP-1/ D1/S13		CEIP	-1/ D1/S14
Reference #				IC-CI-CEIP- 1/S12			CEIP-1	-31-IC-CI-CEIP-1	/D1/S13	CEIP-1-32-IC	-CI-CEIP-1/D1/S14
Location / District			Dh	aka				Dhaka		ŀ	(hulna
P.P Executing Agency:			2014-1-BWDB-BWDB				2	014-1-BWDB-BWI	OB	2014-1-6	BWDB-BWDB
Method:	J(C	I	С	I	С		IC			IC
Estimated / Actual	Estimated	Actual	Estimated	Actual	Estimated	Actual	Estimated	Actual 1st & 2nd	Actual 3 rd	Estimated	Actual
Amount in US\$		0.041 million	212,000	0.083 million		0.0359 million	131,000	0.067 million		131,000	0.0847 million; 0.0644 million
Preparation of ToR				01-Jan-17				ToR & REOI finalized			Prepared
NOL to the TOR		25/07/2019	29-Dec-15	12-Jan-17		03/07/2019	17-Aug-14			23-Dec-13	22-Dec-13
Advertisement of Eol		N/A		14-Mar-17		N/A		23-Nov-14 (1 st); 24-Jan- 16 (2 nd)			30-Dec-13
Receipt of REol		N/A		12-Apr-17		N/A		15-May-15 (1 st) 24-Feb- 16 (2 nd)	30-Jun-17		06-Feb-14
Evaluation of REol		N/A		23-May-17		N/A		Evaluated	Evaluated		Evaluated
Shortlist submitted to WB											
Shortlist gets WB NOL											
Combined Evaluation Report submitted to WB								concurred by WB	concurred by WB		concurred by WB
WB gives NOL on combined evaluation											
Negotiation									10-Apr-18		
Negotiated draft contract to WB		06/08/2019				06/08/2019					
WB gives NOL- draft contract								19-Oct-17			
Contract Signature Date		15/09/2019	28-Apr-16	02-Aug-17		25/08/2019	31-Dec-14	Did not take place	01-Jul-18	29-May-14	12-Aug-14
Total days of Process (Bid Opening to Contract Signing Date)				71					366		187
End Date of Activity				01-Aug-19				TBD	30-Jun-20		22-Dec-16
Remarks	Selected on Direct Selection Contract is ended on Method after obtaining WB 01/08/2019		Selected on Direct Selection Method after obtaining WB's		\ \ /			Contract Agreement between BWDB and Mr. M A Saleque was			

CO	oncurrence. The Consultant is	concurrence. The consultant is	were received on 24 February 2016. Contract	signed on 12 Aug, 2014. Contract
	on Board	on board.	Agreement between BWDB and Mr. A K M	ended on 22 Dec 2016.
			Rahmat Ali Howlader was signed on 28 March	
			2017. But he didn't join. Negotiation with 2nd	
			candidate failed. So, fresh procurement was	
			initiated through collection of CVs as per	
			suggestions of WB. Draft Contract with 1st	
			ranked candidate was signed on 19 Oct 2017,	
			but Mr. Akhtaruzzaman didn't sign the contract	
			due to his personal problems. The 2 nd ranked	
			candidate Mr. Aktar Uddin was invited on 08	
			March 2018 to attend contract negotiation	
			meeting on 14 March 2018. But he didn't attend.	
			Consequently, on obtaining WB's concurrence,	
			the 3 rd ranked candidate Mr. Kamal Najmus	
			Salehin was negotiated on 10 April 2018 and	
			contract was signed on 01 July 2018. The	
			Consultant is on board	

SI No		20		21		22		23		24
Description of Services	Individual Con	sultant as Senior	Individual Co	nsultant as Senior	Individual Co	nsultant as Senior	Individual Con	sultant as Social		Consultant as Social
		(PIU/Dhaka) - 1 No		er (PIU/Dhaka) - 1 No		r (PIU/Dhaka) - 1 No		omist (PMU/Field)		nomist (PIU/Field) - 1 No
Package No	CEIP-1/	D1/S14-A	CEIP-	1/ D1/S14-B	CEIP-1	/ D1/S14-C		/D1/S15	CEIF	P-1 /D1/S15-A
Reference #							CEIP-1-33-IC-0	CI-CEIP-1/D1/S15		
Location / District								nulna		
P.P Executing Agency:							2014-1-B\	NDB-BWDB		
Method:		IC	IC			IC		IC		IC
Estimated / Actual							Estimated	Actual		
Amount in US\$		0.0644 million		0.059 million		0.035 million	131,000	0.0578 million		0.0257 million
Preparation of ToR								01-Jan-17		
NOL to the TOR		19-12-16 & 28- 12-16		16-05-18 & 24-05- 18		11-Aug-19	24-Sep-14	03-Jan-17		03-Jul-19
Advertisement of EoI		N/A ³		N/A ⁴		N/A		14-Mar-17		N/A
Receipt of REol		N/A		N/A		N/A		12-Apl-17		N/A
Evaluation of REol		N/A		N/A		N/A		Evaluation completed		N/A
Shortlist submitted to WB								•		
Shortlist gets WB NOL										
Combined Evaluation Report										
submitted to WB										
WB gives NOL on combined evaluation										
Negotiation										
Negotiated draft contract to WB		27-Apr-17		09-Jul-18		12-Sep-19				06-Aug-19
WB gives NOL- draft contract										
Contract Signature Date		10-Dec-07		25-Jul-18		09-Oct-19	31-Dec-14	20-Jul-17		25-Aug-19
Total days of Process (Bid Opening								100		
to Contract Signing Date)										
End Date of Activity							30-Jun-17	19-Jul-19		
Remarks	services of land other related action of Mr. M A Sale sole source ba Contract for 1	continuation of the d acquisition and vities, the services eque procured on sis under a fresh 8 months that is 22-Jun-2018.	Saleque on Sir (SSS) Method fo was signed on 29 is on board. The	contract with Mr. M.A. agle Source Selection r a period of 15 months 5 July 2018. Consultant Contract will be ended 8-10-2019	contract on Direct on btaining WB's	was selected as fresh tt Selection Method on s concurrence. Draft gned on 09-09-2019.	Eol received on 12 April 2017 and evaluated. The contract was signed on 20-Jul-17 and the contract is ended on 27-Jul-2019.		obtaining WB's	ect Selection Method after concurrence. Consultant is on board.

_

³ Procured through SSS Method after obtaining WB's concurrence

⁴ Procured through SSS Method after obtaining WB's concurrence

SI No	2	5	26	2	27	2	28		29
Description of Services	Individual Consulta Specialist (PMU/Field)	Individual Consultant as Environment Specialist (PIU/Field)- 1 No		ologist and Estuarine/Tidal cs Expert		rodynamics & deling Expert	Embankment Stru	sign Expert in and Hydraulic ctures
Package No	CEIP-1/	D1/S16	CEIP-1/ D1/S16-A	CEIP-1	/ D1/S17	CEIP-1	/ D1/S18	CEIP-1/ D1/S19	
Reference #	CEIP-1-34-IC-CI	-CEIP-1/D1/S16		CEIP-1-35-IC-CI-CEIP-1/D1/S			IC-CI-CEIP- I/S18	CEIP-1-37-IC-CI-CEIP- 1/D1/S19	
Location / District	Khu	ılna		Dhaka		Dh	aka	Dł	naka
P.P Executing Agency:	2014-1-BWDB-BWDB			2014-1-BV	VDB-BWDB	2014-1-BV	VDB-BWDB	2014-1-BV	VDB-BWDB
Method:	I(C	IC	I	С	I	С		IC
Estimated / Actual	Estimated	Actual		Estimated	Actual	Estimated	Actual	Estimated	Actual
Amount in US\$	131,000	0.0481 million	0.021 million	181,600		181,600		165,000	
Preparation of ToR		Prepared			28-Nov-16		28-Nov-16		01-Jan-17
NOL to the TOR	24-Sep-14	28-Dec-16	18-Aug-19	24-Sep-14	13-Dec-16		13-Dec-16	24-Sep-14	19-Jan-17
Advertisement of EoI		12-Feb-17	N/A		30-Jul-17		30-Jul-17		30-Jul-17
Receipt of REol		14-Mar-17	N/A		14-Sep-17		14-Sep-17		14-Sep-17
Evaluation of REol		Re-invitation of REol.	N/A						
Shortlist submitted to WB									
Shortlist gets WB NOL									
Combined Evaluation Report submitted to WB		N/A							
WB gives NOL on combined eval'n									
Negotiation									
Negotiated draft contract to WB		07-Sep-17	18-Sep-19						
WB gives NOL- draft contract		05-Oct-17							
Contract Signature Date	31-Dec-14	30-Oct-17	29-Oct-19	31-Dec-14				31-Dec-14	
Contract signed		231							
Total days of Process (Bid Opening to Contract Signing Date)									
End Date of Activity	30-Jun-17	29-Oct-2019		30-Jun-20		30-Jun-20			
Remarks	Eol received on 14 Ma applications were r meeting on 06 April 20 fresh invitation. WB su through direct appro including the 2 Eo Procurement complete is on board from 30- ended on 29	eceived. PEC in its 017, recommended for ggested to collect CVs ach and to evaluate Is received earlier. ed and the Consultant Oct-2017 and the is	Selected on Direct Selection Method after obtaining WB's concurrence. Contract is signed on 29-10-2019 with Mr. Amir Faizal. The consultant on Board.	s TL-DSC and TL- M&EC, has reviewed the ToR of the remaining four IPoE members and are of the opinion that		IPoE member as "Hydrodynamic and Coastal Modelling Expert" was sent to WB on 28 September 2016. WB accepted the proposal on 07 November, 2016. It is opted that the IPOE would not be required.		Bank approved 3 2017. It is opto	WB on 1-Jan-17. FOR on 19 January and that the IPOE be required.

SI No	30		3	1	3	2		33
Description of Services	IPoE for Soc	cial Expert	and Pold	t, Water Management er Expert	Accounting and Financian Specialist (AFM)	MSS) (National)	Procurement of Individual Consultant as Information Technology Specialist (ITS) (National)	
Package No	CEIP-1/ [CEIP-1/	D1/S21	CEIP-1/	D1/S24	CEIP-1/ D1/S25	
Reference #	CEIP-1-38-IC 1/D1/3		CEIP-1-39-IC-C	I-CEIP-1/D1/S21				
Location / District	Dha	ka	Dh	aka	Dha	aka		Dhaka
P.P Executing Agency:	2014-1-BWI	DB-BWDB	2014-1-BW	/DB-BWDB				
Method:	IC		Į.	С	10	S		IC
Estimated / Actual	Estimated	Actual	Estimated	Actual	Estimated	Actual	Estimated	Actual
Amount in US\$	165,000	0.124 million	165,000	0.154 million				
Preparation of ToR		Prepared		Updated ToR				
NOL to the TOR	24-Sep-14	07-Nov-16	24-Sep-14	concurred by WB		14-Feb-16		14-Feb-16
Advertisement of Eol		N/A		N/A		Through collection of 3 CVs		Through collection of 3 CVs
Receipt of REol		N/A		N/A		10-Mar-16		10-Mar-16
Evaluation of REol		N/A		N/A				
Shortlist submitted to WB								
Shortlist gets WB NOL								
Combined Evaluation Report								
submitted to WB								
WB gives NOL on combined								
evaluation								
Negotiation								
Negotiated draft contract to WB		31-May-17						
WB gives NOL- draft contract		07-Jun-17		12-Mar-15				
Contract Signature Date	31-Dec-14	17-Jul-17	31-Dec-14	23-Mar-15				
Contract signed								
Total days of Process (Bid Opening to Contract Signing Date)								
End Date of Activity	30-Jun-20	30-Jun-20	30-Jun-20	30-Jun-2020				
Remarks	WB provided NoL			Contract was received	This is a new Package concurred by World		This is a new Pack	age concurred by World
romano	November 2016 a CV approach for the social IPOE on 28 Procurement com IPOE is now	and concurred 3 e selection of the November 2016. apleted and the	on 12 March, 2015. between BWDB and D was signed on 23 M completed on Januar	rch, 2015. Contract Agreement DB and Dr. Ainun Nishat as IPoE and Dr. 2015. Contract DB and Dr. Ainun Nishat as IPoE and Dr. 2015. Contract DB and entered into Revised Procurement Plan (PP- 2016-1). But it was decided that this service will be procured through GoB's revenue on January 31, 2018 which is in DB ank and entered into Revised Procurement Plan (PP- 2016-1). But it was decided that this service will be procured through GoB's revenue budget. This Package was dropped. The procurement budget by the procurement of		tered into Revised (PP- 2016-1). But it was service will be procured evenue budget. This was dropped.		

Annex 5.2a: Procurement Status and Plans - Works

As per the DPP, there are 4 packages of Works under the project. But these packages were reviewed and decided that works contract will be three packages. Package -01 has already contacted out. Package-02 is under way of procurement. Package -03 is yet to initiate due to shortfall of fund. Detail status of procurement of works as on 31 December 2019 is described below:

initiate due to shortfall of fund. Detail status of p	procurement of works as or	31 December 2019 is					
SI. No	1		2 (Rev	- /	3 (Rev	- /	4
Description of Works	Rehabilitation / Recon of Polder 32, 33, 35/1		⁵ Rehabilitation and upgrading of F & 23 (Actual Nos. of Polder in package		⁶ Rehabilitation and upgrading (Actual Nos. of Polder in this I 17/1, 17/2, 2	Package are 14/1, 15, 16,	⁷ Rehabilitation and upgrading of Polder 40/2, 41/1, 34/3 and 39/2C
	·	•	47/2 and		1771, 1772, 25	0 Q 04/0)	03/20
Package No	CEIP-	1/W-1	CEIP-1/W-2 (revised)		CEIP-1/W-3	(revised)	
Reference #	CEIP-1-12-LPIPO	Q-O-CEIP-1/W-01	CEIP-1-13-LPIPQ-O-CE	EIP-1/W-02 (Rvsd.)	CEIP-1-13-LPIPQ-O-CI	EIP-1/W-03 (Rvsd.)	
Districts	Khı	lna	Patuakhali, Bargun				
P.P Executing Agency:	2014-1-BW	OB - BWDB	2014-1-BWDE	3 - BWDB	2014-1-BWDE	3 - BWDB	
Method:	ICB with post-	qualification_8	ICB with post-q	ualification	ICB		
Estimated / Actual	Estimated	Actual	Estimated	Actual	Estimated	Actual	
Amount in US\$	104,276,026.00	88,216,800.379	150,355,767.20	137,969,172.6010	86.66 million USD		
Preparation of Document							
Tender Docs Submitted to WB		02-Mar-15		14-Oct-15, 09-Nov-15			
Bank's NOL	30-Jun-14	09-Mar-15	03-Jan-16	03-Dec-15			
Publication / Invitation	15-Jul-14	10-Mar-14	10-Jan-16	04-Dec-15			
Deadline tenders & Bid Opening	14-Sep-14	25-May-15	14-Mar-16	24-Mar-16			
Evaluation of Bids	18-Oct-14	13-Jun-15	18-Apr-16	19-Jun-16			
WB gives NOL on evaluation		19-Jul-15		04-Aug-16			
Negotiated draft contract sent to WB							
No Objection to Evaluation Report	10-Nov-14		09-May-16				
GOB Purchasing Committee approval		09-Sep-15		20-Aug-16			
Issuing NOA		21-Sep-15		15-Dec-16			
Contract signed	09-Jan-15	01-Nov-15	28-Jun-16	08-Mar-17			
Advance Issued							
Commencement of Services		26-Jan-16		12-Jul-17			
Total days of Process	117	160	106	349			
End of Contract (Completed)	31/12/2017	25-Jan-19	30/06/2018	11-Jan-21			
Remarks	7 Nos. Bids were recei		7 Nos. Bids were received.		Due to shortfall of fund, it is being discussed whether to		This Package will be treated
	Engineering Bureau		Chongqing International Construct		drop this package. Meanwh		void since the polders under
	Conservancy of Chir		with the Contract. Contract was si		Package have been limited up	this package have been	
	contract. Contract wa 2015. Works are goin		Notice to Commence issued on 12 on.	July 2017. Works are going	document.		incorporated in the packages 2 & 3 (re-arranged)

⁵ Nos. of Polders for this Package have been changed as '39/2C, 40/2, 41/1, 43/2C, 47/2 and 48' instead of previously included Nos of '14/1,15,16,17/1,17/2 & 23'

⁶ All the three (3) Polders of this Package (43/2C, 47/2 and 48) have been included under Package No.CEIP-1/W-02. So, this Package has been rearranged in terms of inclusion new Polders from Package #2 and #4

Out of four (4) Polders, three (3) (40/2, 41/1 and 39/2C) have been included under Package CEIP-1/W-02. The remaining one (1) is included in Package #3 and this Package has been declared void.

⁸ Method has been changed from ICBPQ (International Competitive Bidding with pre-qualification) to ICB (with post qualification)

⁹ Original Contract Value of W-01 is BDT 6,969,127,229.

¹⁰ Original Contract Value of W-02 is BDT 10,899,564,634.65.

Annex 5.3a: Procurement Status and Plans - Goods

As per the DPP, 14 items of Goods would be procured. Among them, procurement for the 6 items were deferred for the next Fiscal Year (2019-2020) as per the statement of "Status of Procurement" as on 31 December 2019, which is described below: (March data not available)

Contract Approving Authority	Package No	Description of Procurement as per TAPP/DPP Goods	Unit	Quantity	Procurement Method & (Type)	Source of Funds	Estimated Cost/ Contract Price (Million USD)	Invitation for Tender	Signing of Contract	Completion of Contract	Remarks
1	2	3	4	5	6	7	8	9	10	11	12
HOPE		Procurement of Motor Vehicles a) 4-WD Jeep/Cross Country (Total 15 Nos.) b) Micro Bus-(Total 2 Nos.)	Lots	Motor Vehicle-10 Nos, Microbus-2 Nos	OTM(ICB)	WB/IDA	0.7500	25-Dec-14	18-Nov-2015 & 07-Jan-2016	January,2016	Contract for 1 No. Microbus (Lot No.2) executed on 18 November 2015 and supply completed. Contract for 10 Nos. 4WD (Lot No.1) vehicle executed on 07 January 2016 and supply completed
PD		Procurement of 10(ten) Nos. Motor Cycle (125 CC) with accessories and related Services	Nos.	Motor Cycle-10 Nos	OTM(NCB)	WB/IDA	0.0234	09-Jul-15	04-Oct-15	October,2015	Tender was evaluated by BWDB TEC members. Contract executed on 04 October 2015. Supply completed
PD		Procurement of Speed Boat with engine & other accessories (Total 9 nos.)	Nos.	Speed Boat-5 Nos	OTM(NCB)	WB/IDA	0.0609				Activities shown as per Procurement Plan. Procurement is deferred to the FY 2019-2020.
PD		Procurement of a) Computer - (Total 35 Nos, Laptop-10+Desktop-25), b) Colour/Black & White Printer-A3/A4 (Total 20 Nos), c) UPS= (Total 25 Nos), d) IPS = 10 Nos with ancillaries	Nos.	Computers - a) Laptop-5 Nos, Desktop-20 Nos, b) Printer-10 Nos, c) UPS-20 Nos, d) IPS = 10 Nos with ancillaries	OTM(NCB)	WB/IDA	0.0650	19-Mar-14	08-Jun-14	June, 2014	3 Tenders received on 09 April, 2014 and Evaluation done. Work Order issued on 12 May 2014. All Desktop Computer, Laptop, Printer, & UPS with Accessories were received 8-Jun-2014.
PD	CEIP-1/G-05	Engineering Equipment- a) Levelling instrument with accessories (Total-10 Nos), Total Station (Total-5 Nos)	Nos.	a) Levelling instrument - 5 Nos.; b) Total Station-3 Nos	OTM(NCB)	WB/IDA	0.0103	09-Jul-15	04-Oct-15	January,2014	Tender was evaluated by BWDB TEC members. Contract executed on 04 October 2015. Supply completed.

Contract Approving Authority	Package No	Description of Procurement as per TAPP/DPP Goods	Unit	Quantity	Procurement Method & (Type)	Source of Funds	Estimated Cost/ Contract Price (Million USD)	Invitation for Tender	Signing of Contract	Completion of Contract	Remarks
1	2	3	4	5	6	7	8	9	10	11	12
PD	CEIP-1/G-06	Office equipment with accessories a) Multimedia Projector (Total 4 Nos), b) Air cooler- (Total-10 Nos), c) PABX Intercom System -1 Set, d) Photocopier 10 Nos. e) Fax- 10 Nos., f) Scanner A3 Size- 4 Nos., g) Spiral Binding machine 4 Nos, h) Plotter A0 Size-1 No	Nos.	a) Multimedia Projector- 2 Nos, b) Aircooler- 5 Nos, c) PABX Intercom System- 1 set d) Photocopier- 5 Nos, e) Fax-4 Nos, f) Scanner-2 Nos, g) Spiral Binding Machine- 2 Nos, h) Plotter A0 Size - 1 No	OTM(NCB)	WB/IDA	0.0280	01-Apr-14	09-Jun-14	June,2014	Tender was evaluated by BWDB TEC members. Work Order issued on 01 June 2014. All office equipment was supplied on 9-Jun- 2014
PD	CEIP-1/G-07	Fumiture (For Project Director, CEIP-1 BWDB, office)	LS	LS	OTM(NCB) /RFQ	WB/IDA	0.0064	Procurement through RFQ	24-Feb-14	February, 2014	All the furniture were supplied on 24-Feb-2014.
PD	CEIP-1/G-08	Procurement of Motor Vehicles a) 4-WD Jeep/Cross Country (Total 15 Nos.) b) Micro Bus- (Total 2 Nos.)	Nos.	Motor Vehicle-05 Nos	OTM(ICB)	WB/IDA	0.4490				Activities shown as per Procurement Plan. Procurement is deferred to the FY 2019-2020.
PD	CEIP-1/G-09	Procurement of Motor Cycle- Total= 20 Nos	Nos.	Procurement of Motor Cycle-10 Nos	OTM(NCB)	WB/IDA	0.0190				Activities shown as per Procurement Plan. Procurement is deferred to the FY 2019-2020.
PD	CEIP-1/G-10	Procurement of Speed Boat with engine & other accessories (Total 09 nos.)	Nos.	Speed Boat-4 Nos	OTM(NCB)	WB/IDA	0.0510				Activities shown as per Procurement Plan. Procurement is deferred to the FY 2019-2020.
PD	CEIP-1/G-11	Procurement of a) Computer- (Total 36 Nos, Laptop-10 + Desktop-25), b) Colour/Black & White Printer(Total 20 Nos), C) UPS= (Total 15 Nos), d) IPS = 10 Nos with ancillaries	Nos.	Computers- a) Laptop-5 Nos, Desktop-5 Nos, b) Printer-I0 Nos, c) UPS-5 Nos, d) IPS-5 Nos with ancillaires	OTM(NCB)	WB/IDA	0.0410	06-Jul-17	12-Sep-17	November, 2017	Supply completed on 20 November 2017.
PD	CEIP-1/G-12	Engineering Equipment -a) Levelling instrument with accessories (Total - 10 Nos) Total Station-) Total- 5 Nos)	Nos.	a) Levelling instrument - 5 Nos.; b) Total Station-2 Nos	OTM(NCB)	WB/IDA	0.0150				Activities shown as per Procurement Plan. Procurement is deferred to the FY 2019-2020.

Contract Approving Authority	Package No	Description of Procurement as per TAPP/DPP Goods	Unit	Quantity	Procurement Method & (Type)	Source of Funds	Estimated Cost/ Contract Price (Million USD)	Invitation for Tender	Signing of Contract	Completion of Contract	Remarks
1	2	3	4	5	6	7	8	9	10	11	12
PD		Office equipment with accessories a) Multimedia Projector (Total 4 Nos), b) Air cooler- (Total-10 Nos), c) PABX Intercom System -1 Set, d) Photocopier 10 Nos. e) Fax- 10 Nos. f) Scanner A3 Size 4 Nos., g) Spiral Binding machine 4 Nos, h) Plotter Ao Size-1 No.	Nos.	a) MultiMedia Projector- 2 Nos, b) Aircooler- 5 Nos, c) Photocopier- 5 Nos, d) Fax-6 Nos, e) Scanner- 2 Nos, f) Spiral Binding Machine- Mos	OTM(NCB)	WB/IDA	0.0230				Activities shown as per Procurement Plan. Procurement is deferred to the FY 2019-2020.
PD		Procurement of Motor: Micro Bus – 1 No	Nos.	Micro Bus – 1 No			0.0600				Activities shown as per Procurement Plan. Procurement is deferred to the FY 2019-2020.

HOPE=Head of the Procuring Entity

PD=Project Director

N/A = Not Applicable

Annex 6 Governance Accountability and Action Plan

		sible		Additional Action		
	Institutiona	al Risks				
capacity to handle exte	tablish PMU with internally or ternally hired staff as per the reed Organogram.	BWDB	Key staff recruited 3-6 months after project effectiveness.	Delays in conduct of procurement, execution of contracts and processing of payments.	Effectiveness date Nov 2013. PMU Staffing Project Director – Dec 2013 appointed Deputy PD – appointed Jan 2020 Procurement Spec – Nov 2013 Financial Management Spec- originally March 2015-Feb 2016; filled again Apr 2017-Sep 2019. Currently appointing a replacement. Sr. Environment Spec – April 2015 – July 2018; Contract signed with the replacement 12 Mar 2019. Sr. Social Spec – original expert in place Oct 2014-Jan 2017. Contract signed with the replacement in Aug 2017. Sr. Revenue Officer – August 2014 Communication Officer – July 2018. Sr. Forestry Spec. – August 2017. Social Spec./Econ (Field) – July 2017 Environment Spec. (Field) – Oct 2017 Consultancies: Procurement Panel – fully in place between 2014 and mid-2018 when	All of the PMU staff have been recruited, including Deputy PD Financial Management Specialist position became vacant on 30 September 2019 and replacement is being appointed.

Issues/Risks/ Objective	Actions	Agency respon- sible	Timeline - Plan	Early Warning Indicators to Trigger Additional Action	Timeline - Actual	Remarks
	Retain existing consultants or engage new consultants for design, construction supervision Contract Third Party M&E functions Increase frequency of Bank supervision missions, especially during the first 2 years.	BWDB	At least twice a year		M&E Consultant contracted Oct 2015 IPOE – 2 of 5 were hired; remaining 3 viewed by PMU as not needed. IPOE/Social Expert is on board since July 2017. IPOE Chairman/Environment, Water Management and Polder Expert was in place from March 2015 through 31 January 2018 when contract expired and was not renewed. World Bank Missions: Start (FY 2013/14)– 1 mission PY1 (FY 2014/15)– 1 mission PY2 (FY 2015/16)– 2 missions PY3 (FY 2016/17)– 2 missions plus sector-specific missions PY4 (FY 2017/18)- 2 missions (Jul/Aug and Feb) plus sector-specific missions PY5 (FY 2018/19) – 3 missions (Oct 2018, Feb & May 2019) plus sector- specific missions. PY6 (FY 2019/20) – 2 missions (Oct	
Need for proactive provision of information and enhanced transparency	Appoint a Communication Specialist as part of the PMU to act as RTI officer (until BWDB engages an RTI officer) in accordance with the RTI Act.	BWDB	3 -6 months after project effectiveness	Lack of information officer or frequent replacement	and Dec 2019) Communication Officer signed on, but then withdrew before joining (March 2017). NOL given to draft contract on 19 Oct 2017 for new candidate, but he also withdrew. 2 nd ranked candidate cleared by WB but did not appear at negotiations. 3 rd ranked candidate	

Issues/Risks/ Objective	Actions	Agency responsible	Timeline - Plan	Early Warning Indicators to Trigger Additional Action	Timeline - Actual	Remarks
	Quarterly Reporting on Project Implementation by PMU Set up a website and provide regular information on project performance as well as procurement information	BWDB	Quarterly Website set up by end of Year 1. Website regularly updated	Delays in establishment of website/ publishing information	signed draft contract on 10 Apr 2018 and final contract on 01 July 2018. First QPR submitted in Feb 2016 for quarter of Sep-Dec 2015. Consolidated QPRs being prepared routinely. From inception, notices and procurement results being posted on BWDB website and CPTU website (Ministry of Planning) or UN Development Business. New, easierto-navigate BWDB website is under development. M&E Consultants have piloted a partial beta version of a web-based PMIS in November 2016, updated in Sep 2017 and improved version available for users as of late 2017.	
Procurement Risks			,			
Reduce risk of corruption in procurement.	Retain design of few contracts processed in Dhaka to enhance scrutiny Publish/agree detailed mapping of	BWDB	On-going On-going	Procurement red flags in ex ante and ex post review Inconsistencies with	Procurement packages have been aggregated in size to facilitate scrutiny. Documentation and mapping of	PMU understands and
	procurement processes, including finite list of who has access to documents when in the process Enforce ICB procurement guidelines for documentation, timelines, and transparency	BWDB, Bank	On-going	'need to know' principles in procurement mapping, evidence of unauthorized access to information	processes completed December 2015. ICB guidelines are enforced.	

Issues/Risks/ Objective	Actions	Agency respon- sible	Timeline - Plan	Early Warning Indicators to Trigger Additional Action	Timeline - Actual	Remarks
	Appoint a Procurement Panel	BWDB	3-6 months after project effectiveness	Panel members not recruited	Int'l Proc. Expert – Nov 2013 Nat'l Proc. Expert – Nov 2013 Int'l Technical Exp. – 2013, with replacement in April 2015	Contracts of PP expired in 2018 and not renewed as this work is now minimal and being handled by PMU team.
	Enhance complaints mechanism with reporting established and follow-up guidelines	BWDB	On-going	Nature and frequency of complaints	GRC membership composition confirmed in Dec 2015. Fifteen (15) GRC formed in Package 01 area and 21 in Package 02. As of 31 March 2019, Pkg 01: A total of 151 complaints / grievances have been reported as received by GRC. Out of these, 32 complaints have been resolved at the entry level and the balance 114 cases have been resolved through investigations and formal hearing by GRC). Remaining 05 lodged grievances have been trying to resolve in entry level by the GRC. Pkg 02: A total of 45 grievances have been lodged – 25 complaints have been resolved at the entry level and the balance 20 cases under process for investigation and formal hearing by GRC	
Potential for or reduce risks of conflict of interest among participants in procurement	Declarations of no conflict of interest by BWDB personnel, including members of PP and bidders	BWDB	BWDB personnel by effectiveness; bidders at submission		Complied on rolling basis as staff, consultants and contractors join.	Periodic renewal of COI declaration may be considered.

Issues/Risks/ Objective	Actions	Agency responsible	Timeline - Plan	Early Warning Indicators to Trigger Additional Action	Timeline - Actual	Remarks
	Review statements of financial interests encompassing key project staff	BWDB	Within one month of submission		Not a separate declaration from COI above.	
	Require bidders' statements concerning agents and other possible connections to persons involved with procurement.	BWDB	At bidding stage		Complied on ongoing basis.	
Contract Execution and	Project Management Risks					
Avoid collusion of parties involved and ensure transparent management of contracts	BWDB website includes information on contract execution (e.g. gross estimate of completion of works etc.) Establish enhanced complaints mechanism, including ICT Numerous levels of scrutiny: - PD serve as Employer's representative - Construction Supervision Consultant as Engineer - Nominate Resident Engineers at the site - M&E Consultant to oversee project performance	BWDB Construction Consult-ants, M&E	As information becomes available By project effectiveness	Website does not include updated information	Complied on ongoing basis, as information is available. Please see cptu.gov.bd website. Select "Contract Award Notices", MOWR, BWDB. Services have not been uploaded here, but were uploaded to UN Development Business. GRM established in Pkg 01 and 02. In place: PD – Nov 2013 to Feb 2016 New PD appointed – Feb 2016 New PD appointed – Jan 2018 DDCS&PMSC – Jan 2015 REs nominated – Jan 2015; RE position for Package 01 vacant for over one year as of September 2019. RE position for Package 02 appointed – Nov 2018, but position remains vacant. M&E – Nov 2015	Services are also be uploaded to cptu.gov.bd website within the 30-day window after contract signing. The lack of REs for an extended period represents a substantial risk.

Issues/Risks/ Objective	Actions	Agency respon- sible	Timeline - Plan	Early Warning Indicators to Trigger Additional Action	Timeline - Actual	Remarks
Fraud and Corruption in	Delivery of RAP Benefits					
Potential for improper targeting of beneficiaries and/or false delivery	Contract out implementation of RAP to experienced NGOs, with reputable track record for similar programs	NGOs	Contract in place	Reviewers (BWDB, WB) receive plausible complaints borne out by frequency or other corroboration	DDCS&PMSC has KMC on its team, charged with looking after the RAP implementation (since Jan 2015).	There were some complaints of irregularities. DDCS&PMS Consultant has undertaken preliminary
	Ensure third party monitoring by the M&E Consultants	M&E	Contract in place		M&E Consultants in place Nov 2015 and developed a Comprehensive M&E Strategy which is being implemented.	investigation.
	Conduct survey among beneficiaries	M&E	Unit in place by effectiveness or before	Survey results identify improprieties	Baseline survey designed and implemented in early 2016 for Package 01 and early 2018 for Package 02 along with a midline for Pkg 01.	
	Enhance complaints mechanism, including use of ICT	M&E	Designated office in place by effectiveness, begin implementing expanded disclosure		In process of being developed. Communication Officer REOI readvertised in January 2016. Contract	
	Suo moto disclosure of information	BWDB	plan three months after effectiveness		signed in March 2017, but expert withdrew before joining. After additional rounds of procurement, officer signed contract on 01 July 2018 and now on board.	

Key Performance Indicators and Targets per PAD/DPP

Results Framework and Monitoring as of 31 March 2020

						Proj	ject Deve	lopment	Objective	es						
	a	Unit of	Base				Cumulat	ive Targe	et Values			1	Fre-	Data	Respon-	
Indicator Name	Core	Measure	line	YR1 14/15	YR2 15/16	YR3 16/17	YR4 17/18	YR5 18/19	YR6 19/20	YR7 20/21	YR8 21/22	End Target	quency	Source/ Meth.	Data Collection	Remarks
Gross area protected		1000 x ha	-	-	-	-	19.1	35.5	40.8	52.8	66.012	66.012	Annual	BWDB	M&E	Target area for Pkg 1 & 2 are 66.012 (1000 x ha)
Achievement				-	-	4.7	9.9	28.7	30.35							
Direct project beneficiaries from increased resilience to climate change (number) of which female (percentage) %	х	1000 x person	0	0	0	0	208	389	448	579	724 (50%)	724 (50%)	Annual	BWDB	M&E	The beneficiaries are counted in proportion to the share of embankment with earthwork completed. Package 1 & 2 Population 724,202
Achievement				0	0	39	76	248.9	333.024							
Increase cropping intensity		(%)	140	-	-	-	-	158	167	171	180	180	Annual	BWDB	M&E	Will be calculated via end line survey, though mid-line survey may also show results, in which case they will be reported.
Achievement				-	-	-	-	-	-							
Contingent Emergency Appropriation		Triggered, if requested [Y/N]	NA	NA	NA	NA	NA	NA	NA	NA	NA	NA	NA	BWDB	NA	Not triggered.
Achievement				NA	NA	NA	NA	NA	NA							

						Inte	ermediat	e Results	Indicator	rs						
		lluit of	Base				Cumulat	ive Targe	t Values				Fre-	Data	Respon- sible for	
Indicator Name	Core	Unit of Measure	line	YR1 14/15	YR2 15/16	YR3 16/17	YR4 17/18	YR5 18/19	YR6 19/20	YR7 20/21	YR8 21/22	End Target	quency	Source/ Meth.	Data Collection	Remarks
Length of upgraded embankment		km	0	-	11	68	173	254	309	350	408	408	Annual	BWDB	M&E	
Achievement				-	0.8	27.9	44.25	164.93	188.23							Pkg 01: 154.19 kms done Pkg 02: 34.34 kms done
Drainage structures replaced		No.	-	-	2	13	34	52	66	75	88	88	Annual	BWDB	M&E	
Achievement				-	0	0	19	35	38							All Pkg – Revised target 88 (Pkg 1—38, Pkg 2 – 50) 73 substantially complete; 38 fully done Pkg 01: 38 nos Pkg 02: 35 nos substantially
											l					done
Drainage structures repaired		No.	-	-	-	-	1	2	4	6	8	8	Annual	BWDB	M&E	
Achievement							0	0	2							
Flushing structures replaced		No.	-	-	3	14	33	47	57	66	77	77	Annual	BWDB	M&E	All Pkg – Revised target 77 substantially complete; 29 fully done Pkg 01: Revised target 29 and 29 nos done Pkg 02: Revised target 51 nos. 21 nos substantially done
Achievement				-	0	0	15	28	29							
Flushing inlets repaired		No.	-	-	-	-	8	15	25	35	46	46	Annual	BWDB	M&E	
Achievement		•	•				0	12	14							

						Inte	ermediat	e Results	Indicator	'S						
		llait of	Dana				Cumulat	ive Targe	t Values				Fue	Data	Respon- sible for	
Indicator Name	Core	Unit of Measure	Base line	YR1 14/15	YR2 15/16	YR3 16/17	YR4 17/18	YR5 18/19	YR6 19/20	YR7 20/21	YR8 21/22	End Target	Fre- quency	Source/ Meth.	Data Collection	Remarks
Length of River Bank Protection		kms				4.25	5.95	7.70	9.00	9.17	9.17	9.17				
Achievement						0.40	1.81	5.95	8.12							
Length of Slope Protection		kms				2	5	9.33	18.00	24.00	29.242	29.242	Annual	BWDB	M&E	
Achievement		•				0.117	3.73	9.33	12.17							Pkg 01: 11.55 kms Pkg 02: 0.62 kms
Length of Drainage Channels upgraded		kms	0	-	9	52	125	178	224	261	272.61	272.61	Annual	BWDB	M&E	
Achievement				-	-	11	27.5	134.34	135.13							135.13 kms done Pkg 01: 115.55 kms done Pkg 02: 20.068 kms done
Area restored re/afforested	х	ha	-	-	-	-	-	150	300	450	600	600	Annual	BWDB	M&E	
Achievement		•		-	-	-	-	208	208							Pkg 01: 162 ha Pkg 02: 46 ha
Water Management Organization (WMO)		Nb.	0	-	-	-	-	-	4	8	10	10	Annual	BWDB	M&E/ NGO	
Achievement				-	-	-	-	-	-							WMG formation done Khulna – 11 nos. Bagerhat – 41 nos.
Improved coastal monitoring		Studies	Limited data					1		2	2		Annual	BWDB	M&E	Consultant contract signed October 2018.
Achievement		-		-	-	-										

						Inte	ermediat	e Results	Indicator	rs						
		Unit of	Base				Cumulat	ive Targe	t Values				Fre-	Data	Respon- sible for	
Indicator Name	Core	Measure	line	YR1 14/15	YR2 15/16	YR3 16/17	YR4 17/18	YR5 18/19	YR6 19/20	YR7 20/21		End Target	quency	Source/ Meth.	Data Collection	Remarks
BWDB person-days of training provided	х	No.	0	160	320	480	640	800	960	1080	1200	1200	Annual	BWDB		
Achievement				341; 66 for women (33)	341; 66 for women (33)	341; 66 for women (33)	461; 66 for women (45)	461; 66 for women (45)	461; 66 for women (45)							Number of participants in parentheses
Grievance Redress Committee (GRC)		No.	0		15	15	36	36	36	36	36	36	Annual	BWDB	M&E/ NGO	
Achievement					15	15	36	36	36							
Detailed design of future 7 Polders (including EIA, RAP/LAP)		No.	0						7	7	7	7	Annual	BWDB	M&E	
Achievement		•														