

Government of the People's Republic of Bangladesh Bangladesh Water Development Board (BWDB)

# Coastal Embankment Improvement Project, Phase-1 (CEIP-1)



Consultancy Services for Detailed Design, Construction Supervision and Project Management Support

> Progress Report No. 58 Month of February 2020



# **Table of Contents**

Tat	ole of Co	ntentsi
List	t of Tabl	esiv
List	t of Figu	resvi
Abl	previatio	ons and Acronyms1
1.	Executi	ve Summary4
	1.1 G	eneral4
	1.2 Ir	nplementation of works under Package-1 and Package-24
	1.2.1	·
	1.2.2	Package-2 implementation5
	1.3 0	ther tasks of Consultants6
	1.4 K	ey challenges and risks and recommendations7
	1.2.3	
	1.2.4	Recommendations
	1.5 C	ontractual Tasks of DDCS&PMS Consultants9
2.	Summa	ry of Key Achievements during the reporting month10
	2.1 Pa	ackage-110
	2.2 Pa	ackage-212
	2.3 Pa	ackage-315
		DCS&PMS Consultancy Services15
3.	Project	Progress
		ask A: Review and updated the designs budding documents and related nvironmental and social plans (EIAs, EMPs and RAPs) already prepared,16
	3.1.1	Review and update of Design of Package-116
	3.1.2	Bid Documents of Package-1 16
	3.1.3	RAP Implementation Package-116
	3.1.4	Status of Physical and Commercial Displacement/Relocation (Non-titled) 19
	3.1.5	Relocation Status of Physical Displaced household (Non-titled) in Package-1 19
	3.1.6	Relocation Economically Displacement in Package-1
	3.1.7	Progress in relocation of the Titled Affected households in package-1
	3.1.8	Grievance Redress Mechanism (GRM) 23
	3.1.9	Consultation and Participation (Citizen Engagement)
	3.1.1	0 Status of Land Acquisition of Package-124
	3.1.1	1 Land Acquisition for Package-2
	3.1.12	2 Updating of RAP for Package-2
	3.1.13	3 Preparatory Activities

Royal HaskoningDHV Enhancing Society Together Leading Today for Tomerrow

Page i of vii

3.1.14	Implementation RAP for Package-2
3.1.15	Payment of Compensation / Resettlement Benefits for Package-2
3.1.16	Payment of Compensation under Law (CUL), Package-2
3.1.17	Relocation Status of Package-2 after compensation payment of First Indent 30
3.1.18	Physical and Economical Displacement/Relocation (Non-titled)
3.1.21	Grievance Redress Mechanism (GRM)
3.1.22	Focus Group Discussion for Package-2
3.1.23	Distribution of Information Brochure and GRM Leaflet of Package-2
3.1.24	Database Preparation of Package-2
3.1.25	Preparation of EIA of Package-1
3.2 Ta	sk B: Prepare Design, Bid Documents, EIAs, RAP, etc. for Package- 2 Polders
 3.2.1	Data processing & reviewing the chan drawings
3.2.1	Data processing & reviewing the shop drawings34Bid Documents of Package-234
3.2.2	Design status of Package-2
3.2.3	Preparation of EIA of Package-2
3.2.4	Environment-related Meeting
3.2.5	Report on Construction of Hygienic Toilet Facilities
3.2.0	Meeting with the incoming Project Director, CEIP-1
3.2.7	Comments on Bi-annual Environmental Monitoring Report
	Key EHS compliance (Package-1)
	Noise levels of work sites of Package-1
	Key EHS compliance (Package-2)
	Noise Measurement, Package-2
	Progress of Mechanical Work
	sk B: Prepare Design, Bid Documents, EIAs, RAP, etc. for Package-03
	Iders
3.3.1	Design
3.3.2	Bidding Document of Package-345
3.3.3	Preparation of EIA of Package-345
3.3.4	RAP Preparation for Package-345
3.3.5	LAP Preparation for Package-345
3.4 Ta	sk C: Supervise Construction & Administer Contract of Package-146
3.4.1	Introduction
3.4.2	Physical Progress (Mile Stone Matrix)
3.4.3	Staffing
3.4.4	Equipment Mobilization
CEIP-1	Page ii of vii

Royal HaskoningDHV Enhancing Society Together Leading Today for Tomerrow

Progress Report No. 58 – February 2020

3.4.5	Finances of Contractor Package-1
3.4.6	S-Curve of Package-1
3.4.7	Emergency Works in Package-CEIP-1/W-0167
3.5 Ta	sk C: Supervise Construction & Administer Contract of Package-2
3.5.1	Introduction
3.5.2	Physical Progress (Mile Stone Matrix)79
3.5.3	Advance Payments
3.5.4	Equipment mobilization91
3.5.5	Slow Progress During the Reporting Month (February 2020)
3.5.6	Plans for execution of works
3.5.7	Construction of Regional of Building at Patuakhali and others building at Kalapara and Pathorghata
3.5.8	Emergency works in different Polders
3.5.9	Finance (Invoices) Contractor Package-2 100
3.5.10	Contract Modifications 100
3.5.11	Progress on Purchase of vehicles
3.6 Ta	sk D: Project Management Support Services103
3.6.1	Financial Projection 103
3.6.2	Monthly Forecast of Payment of Package-W-2:
3.6.3	Modification No. 3 of Consultancy Contract
3.6.4	Support to PMU 104
3.7 Co	nsultant Inputs104
3.7.1	Staffing and staff changes approved or in process during the month 104
3.7.2	Monthly Forecast of Payment for DDCS & PMS Consultants:
3.7.3	Finance (Invoices) RHDHV/DDCS & PMS Consultants 106
Annex 1: Up	dated Physical Site Works: Package-1& 2108
Annex 3: La	bour Influx Report110
Annex 3: Ke	y Performance Indicators and Targets per PAD/DPP121

DevCon Leading Teday for Tomorrow

Royal HaskoningDHV

# **List of Tables**

Table 1-1: Action Log    7
Table 3-1: Updated numbers of Non-titled entities up to February, 2020
Table 3-2: Polder- wise payment made by DCs Khulna & Bagerhat till February, 2020 17
Table 3-3: Substantial progress report in payment of compensation under law till February, 2020
Table 3-4: Update Relocation Status as of February, 2020       18
Table 3-5: Physical and Economical displacement (non-titled) of Package-1
Table 3-6: Relocation Status of Residence (Physical Displacement) in Package-1
Table 3-7: Status Relocation Status of Economical Displacement (non-titled)
Table 3-8: Polder wise Number of relocated of Titled EP (Residence and Commercial Awardees)
compensation under law 20
Table 3-9: Organogram of GRC    23
Table 3-10: The status of complaints/cases received and resolved by GRC
Table 3-11: Status of land acquisition for four Polders under Package-1
Table 3-12: Status of land acquisition for Package-2    27
Table 3-13: Polder-wise numbers of Entitled Persons    28
Table 3-14: Status of ID card preparation for Implementation in Package-2         28
Table 3-15: Payment of Resettlement Benefit to squatter in package-2
Table 3-16: Polder- wise payment made by DCs (Patuakhali & Barguna) till February, 2020 29
Table 3-17: Status of relocation in Package 2
Table 3-18: Physical displacement and Economical displacement (non-titled) of Package-2 32
Table 3-19: Relocation Status of Residence (Physical Displacement) in Package-2
Table 3-20: Status Relocation Status of Economical Displacement (non-titled)         32
Table 3-21: Organogram of GRC    33
Table 3-22: The status of complaints/cases received and resolved by GRC
Table 3-23: Status on FGDs as of February, 2020
Table 3-24: Information relating to environment for the month of February, 2020
Table 3-25: Measures taken on EHS Risk Management and EAP for Package-01         36
Table 3-26: Noise levels of Tafalbari automatic CC block manufacturing area (P-35/1)
Table 3-27: Information relating to Environment under Package-2 for February, 2020           38
Table 3-28: Measures taken on EHS Risk Management and C-ESMP for Package-02
Table 3-29: Noise Level of Automated CC Block Manufacturing Plants, Polder 39/2C in the month
of February, 2020 40
Table 3-30: Noise level of Polder-40/2    41
Table 3-31: Noise level of Polder-41/1    42
Table 3-32: Noise level of Polder-43/2C    42
Table 3-33: Noise level of Polder-47/243
Table 3-34: Noise level of Polder-48    43
Table 3-35: Status of Design for Package-03    44
Table 3-36: Physical Works Status of Package-1 as on February, 2020       47
Table 3-37: Polder wise Physical Works status of Package-1 as on February, 2020       48
Table 3-38: Detailed information of Construction Status of Embankment of Package-1

Royal HaskoningDHV Enhancing Society Together Leading Teday for Temerrow

CEIP-1 Progress Report No. 58 – February 2020 Page iv of vii

Table 3-39: Detailed information of Construction Status of Drainage Channel of Package-1 53
Table 3-40: Detailed information of Construction Status of Drainage Sluices of Package-1 54
Table 3-41: Detailed Information of Construction Status of Flushing Sluices of Package-1 55
Table 3-42: Detailed Information of Repair of Drainage & Flushing Sluices of Package-1
Table 3-43: Detailed Information of Slope Protection Works of Package-1         57
Table 3-44: Detailed Information of Bank Protection Works of Package-1         58
Table 3-45: Detailed Information of Construction of Closure Dam of Package-1
Table 3-46: CC Blocks Production as on February, 2020
Table 3-47: Information of Repair of Flushing Sluices and Drainage Sluices         Sluices         64
Table 3-48: List of Flushing Sluices Dropped from the repairing Program         64
Table 3-49: List of Polder-wise Manpower Deployed to the Site of Package-1
Table 3-50: List of Equipment
Table 3-51: Tentative Monthly Forecast of Payment for FY 2019-2020 for Package-W/-01 65
Table 3-52: Summary of Emergency works under the head of "Environmental Mitigation Works"67
Table 3-53: Summary of Emergency works under the head of "Physical & Price Contingency" $\dots$ 67
Table 3-54: Details of Emergency Works under the head of "Environmental Mitigation Works" 68
Table 3-55: Detailed of Emergency Works under the head of "Physical & Price Contingencies" 71
Table 3-56: Physical Works Status of Package-02 as on 29 February 2020
Table 3-57: Polder wise Physical Works status of Package-2 as on 29 February 2020 80
Table 3-58: Detailed Information of Construction of Embankment for Package-2           81
Table 3-59: Detailed Information of Construction of Drainage Channel for Package-2 84
Table 3-60: Detailed Information of Construction Status of Drainage Sluice for Package-2 85
Table 3-61: Detailed Information of Construction Status of Flushing Sluice for Package-2 86
Table 3-62: Detailed Information of Repair of Drainage & Flushing Sluice for Package-2
Table 3-63: Detailed Information Slope Protection Work for Package-2         87
Table 3-64: Detailed Information Bank Protection Work for Package-2
Table 3-65: Detailed Information Construction of Closure Dam for Package-2         88
Table 3-66: CC Blocks Production as on February 2020         90
Table 3-67: Contractor Staffs available in Package-2
Table 3-68: Mobilisation List of Equipment for Package-291
Table 3-69: Summary of Emergency works under the head of "Environmental Mitigation Works"97
Table 3-70: Summary of Emergency works under the head of "Physical & Price Contingency" 97
Table 3-71: Detailed of Emergency Works under the head of "Provisional Sum"
Table 3-72: Detailed of Emergency Works under the head of "Physical & Price Contingency" 99
Table 3-73: Tentative forecast of Payment for FY 2019-2020 of Package-2103
Table 3-74: Overview of Staffing (including Proposed Replacements)         104
Table 3-75: Tentative forecast of payment for DDCS & PMS Consultants106
Table 3-76: Overview of Consultants Invoices since Project Inception         106

Royal HaskoningDHV Enhancing Society Together Leading Today for Tomerrow

# **List of Figures**

Figure 1-1: Polder Wise Progress of Package-1	
Figure 1-2: Polder wise Progress of Package-2	6
Figure 3-1: HH 952 Before relocation of Polder-32 2	20
Figure 3-2: HH 952 After relocation of Polder-32 2	20
Figure 3-3: HH 510 Before relocation of Polder-33 2	20
Figure 3-4: HH 510 After relocation of Polder-33 2	20
Figure 3-5: Group Relocation site: Meeting at CEIP Village, Uttar Kamarkhola under Polder-32 2	21
Figure 3-6: Group Relocation site: Nolian Dakkhin Para CEIP Village under Polder-32 2	21
Figure 3-7: Group Relocation site: Chunkuri (Dangapara) CEIP-1 Resettlement Village under Polder-33	
Figure 3-8: Group Relocation site at Jhilbunia of Polder 35/1 2	21
Figure 3-9: Group Relocation site at Khontakata of Polder 35/1 2	21
Figure 3-10: Relocation site at Mollikerber Madrasha Bazar in Polder-35/3 2	22
Figure 3-11: Market Relocation for Joynagar Bazar at Polder 32 2	22
Figure 3-12: Market Relocation for Anando Bazar, Razapur at Polder 35/1 2	22
Figure 3-13: CUL Payment Photo of Khulna DC Office at Polder-32 2	24
Figure 3-14: CUL Payment Photo of Khulna DC Office at Polder-32 2	24
Figure 3-15: CUL Payment Photo of Khulna DC Office at Polder-33 2	24
Figure 3-16: CUL Payment Photo of Khulna DC Office at Polder-33 2	24
Figure 3-17: Two different Group relocation sites of Poschim Kuakata of Polder 48 3	30
Figure 3-18: Khajura village Group relocation of Polder-48 3	31
Figure 3-19: Another group of relocation of Pochim Kuakata of Polder 48	31
Figure 3-20: HH 771 before relocation in Polder-40/2 3	31
Figure 3-21: HH 771 after relocation in Polder-40/2 3	31
Figure 3-22: HH 416 before relocation in Polder-41/1	31
Figure 3-23: HH 416 after relocation in Polder-41/1 3	31
Figure 3-24: HH 480 Before relocation in Polder-43/2C 3	31
Figure 3-25: HH 480 After relocation in Polder-43/2C 3	31
Figure 3-30: Item Wise Progress of Package-1 4	16
Figure 3-27: Construction/Re-sectioning of Embankment of Package-1 5	59
Figure 3-28: Drainage Channel of Package-1 5	59
Figure 3-29: Construction of Drainage Sluices of Package-1 5	59
Figure 3-30: Construction of Flushing Sluice of Package-1	50
Figure 3-31: Construction of Slope Protection of Package-1	50
Figure 3-32: Construction of Bank Protection works of Package-1	50
Figure 3-33: CC Blocks Production of Package-16	51
Figure 3-34: Completed Embankment in Polder-32 6	51
Figure 3-35: Completed Slope Protection Works in Polder-32	51
Figure 3-36: Completed DS of Polder-32 6	52
Figure 3-37: DS-9 of Polder-33 6	
Figure 3-38: DS-10 of Polder-33	52

DevCon Leading Teday for Tomorrow

CEIP-1 Progress Report No. 58 – February 2020

> Royal HaskoningDHV

Page vi of vii

Figure 3-	-39:	Completed Slope Protection Works in Polder-32
Figure 3-	-40:	Nalian Closure Dam of Polder-32 62
Figure 3-	-41:	Nalian Closure Dam of Polder-32
Figure 3-	-42:	DS-6 of Polder-35/1
Figure 3-	-43:	Nalian Closure Dam of Polder-3263
Figure 3-	-44:	FS-13 of Polder-35/1
Figure 3-	-45:	DS-1 of Polder-35/3
Figure 3-	-46:	DS-3 of Polder-35/3
-		FS-2 of Polder-32
Figure 3-	-48:	Revised S-Curve of Package-1 66
Figure 3-	-53:	Item Wise Progress of Package-2 78
Figure 3-	-50:	Construction / Re-sectioning of Embankment of Package-2
Figure 3-	-51:	Construction of Drainage Channel of Package-2
Figure 3-	-52:	Construction of Drainage Sluice of Package-2
Figure 3-	-53:	Construction of Flushing Sluice of Package-2
Figure 3-	-54:	Construction of Slope Protection of Package-2
Figure 3-	-55:	Construction of River Bank Protection of Package-2
Figure 3-	-56:	CC Blocks Production of Package-2
Figure 3-	-57:	Dumping the CC Block at Km 51 in Polder 39-2C
-		Dumping CC Block for river bank protection work (KM51+041-53+418) in Polder
Figure 3-	-59:	Dumping work in Polder-41/1
Figure 3-	-60:	Completed Section Drainage Channel for DS-07 in Polder 43/2C
Figure 3-	-61:	Earth Work for Embankment KM1+000 to Km2+000 in Polder 43 /2C
Figure 3-	-62:	Embankment work for K17 in Polder 48
Figure 3-	-63:	Back fill& Repair of access road for DS-01 in Polder 47/2
Figure 3-	-64:	Slope Protection work for K30 in Polder 48
Figure 3-	-65:	Install of Waring Tape for FS-3 in Polder 48
Figure 3-	-66:	Loading CC Block on the berge in Polder 39-2C
Figure 3-	-67:	CC Block Manufacturing in Polder 48 at yard-3
Figure 3-	-68:	Embankment work for Km 0-0+500 in Polder 43-2C
Figure 3-	-69:	Emergency Work of Polder-48
Figure 3-	-70:	S-Curve for Package-2102

DevCon Leading Teday for Tomorrow

Royal HaskoningDHV

# **Abbreviations and Acronyms**

CEIP-1	Page 1 of 123
EMP	Environmental Management Plan
EMA	External Monitoring Agency
EIA	Environmental Impact Assessment
EHS	Environmental Health and Safety
EDP	Estuary Development Program
ECRRP	Emergency Cyclone Recovery and Restoration Project
EAP	Environmental Action Plan
DPM	Design Planning & Management Consultants
DoF	Department of Fisheries
DoE	Department of Environment
DLR	Director Land Records
DHI	Danish Hydraulic Institute, Denmark
DevCon	DevConsultants Ltd. Bangladesh Consultants
DEM	Digital Elevation Model
DDCS&PMS	Detailed Design Construction Supervision and Project Management Support (RHDHV)
DC	Deputy Commissioner
DAE	Department of Agriculture Extension
CSPS	Cyclone Shelter Preparatory Study
CZWMP	Coastal Zone Water Management Program
CZPo	Coastal Zone Policy
CZE	Coastal Zone Embankment
CPP-II	Cyclone Protection Project - II
CPP-I	Cyclone Protection Project - I
CES	Coastal Embankment System
CERP	Coastal Embankment Rehabilitation Project
CEP	Coastal Embankment Project
CEIP-1	Coastal Embankment Improvement Project – Phase 1
CEGIS	Centre for Environmental and Geographic Information Services
CDSP	Char Development and Settlement Project
CDS	Coastal Development Strategy
CDMP	Comprehensive Disaster Management Program
CDP	Coastal Development Policy
CCL	Cash Compensation under Law
CC	Climate Change or Cement Concrete (no re-bar, e.g. CC blocks)
BM	Bench Mark
BWDB	Bangladesh Water Development Board
BTM	Bangladesh Transverse Mercator
BRRI	Bangladesh Rice Research Institute
BoQ	Bill of Quantities
BIWTA	Bangladesh Inland Water Transport Authority
BBS	Bangladesh Bureau of Statistics
BARI	Bangladesh Agriculture Research Institute
BADC	Bangladesh Agriculture Development Corporation
ARIPO	Acquisition and Requisition of Immovable Property Ordinance

Progress Report No. 58 – February 2020



EPs       Entibled Persons         ES       Embankment Settlers         FAP-7       Flood Action Plan -7         FCDI       Flood Control Drainage & Irrigation         FGD       Focus Group Discussion         FGG       Foreshore Forestry Group         GoB       Government of Bangladesh         GPP       Guidelines for People's Participation         GFX       Global Positioning System         GRM       Grievances Redress Mechanism         GRRP       Gorai River Restoration Project         IRBD       International Bank for Reconstruction & Development         ICB       Integrated Coastal Zone Management         ICZMP       Integrated Coastal Zone Management Plan         ICZMP       Integrated Coastal Zone Management Program         IDA       International Development Agency         IESCS       Important Environmental and Social Components         IoL       Inventory of Losses         IPC       Integrated Planning for Sustainable Water Management         IWM       Institute of Water Modelling         IEE       Initial Environmental Examination         KDFDP       Khuna Jessore Drainage Rehabilitation Project         KAFCO       Karmaphuli Fertilizer Company Limited         LAP       La	EPG	Embankment Protection Group	
FAP-7Flood Action Plan -7FCD1Flood Control Drainage & IrrigationFG0Focus Group DiscussionFGForeshore Forestry GroupGoBGovernment of BangladeshGPPGuidelines for People's ParticipationGPSGlobal Positioning SystemGRMGrievances Redress MechanismGRRPGorai River Restoration ProjectIBRDInternational Bank for Reconstruction & DevelopmentICEInternational Competitive BiddingICZMPIntegrated Coastal Zone Management PlanICZMPIntegrated Coastal Zone Management ProgramIDAInternational Development AgencyIESCSImportant Environmental and Social ComponentsIoLInventory of LossesIPCInterin Payment Certificate (invoice of Contractor)IPSWAMIntegrated Planning for Sustainable Water ManagementIWMInstitute of Water ModellingIEEInitial Environmental ExaminationKDDPKhulna Jessore Drainage Rehabilitation ProjectKAFCOKarnaphuli Fertilizer Company LimitedLAPLand Acquisition PlanM&ECMonitoring and Evaluation Consultants (Third Party Consultants)MESMinistry of Environment and ForestMOUFFMinistry of Water ResourcesMSLMean Sea Level (expressed in + or - mPWD)NEPoNational Environmental PolicyNGONon-Government OrganizationNWMPNational Environmental PolicyNGONon-Government OrganizationNWMPNational Envir			
FCDIFlood Control Drainage & IrrigationFGDFocus Group DiscussionFFGForeshore Forestry GroupGoBGovernment of BangladeshGPPGuidelines for People's ParticipationGPSGlobal Positioning SystemGRMGrevances Redress MechanismGRRPGorai River Restoration ProjectIBRDInternational Bank for Reconstruction & DevelopmentICBInternational Competitive BiddingICZMPIntegrated Coastal Zone ManagementICZMPIntegrated Coastal Zone Management PlanICZMPIntegrated Coastal Zone Management PlanICZMPIntegrated Coastal Zone Management PlanICMInventory of LossesIPCInternational Development AgencyIESCSImportant Environmental and Social ComponentsIoLInventory of LossesIPCIntegrated Planning for Sustainable Water ManagementIWMInstitute of Water ModellingIEEInitial Environmental ExaminationKUDRPKhulna Jessore Drainage Rehabilitation ProjectKAFCOKarnaphuli Fertilizer Company LimitedLAPLand Acquisition PlanM&ECMonitoring and Evaluation Consultants (Third Party Consultants)MESMegina Estuary StudiesMOEFMinistry of Food and Disaster ManagementMOWRMinistry of Food and Disaster ManagementMOWRMinistry of Stressed in + or - mPWD)NEPoNational Environment al PolicyNGONon-Government OrganizationNWMPNational Enviro			
FGDFocus Group DiscussionFFGForeshore Forestry GroupGOBGovernment of BangladeshGPPGuidelines for People's ParticipationGPSGlobal Positioning SystemGRMGrievances Redress MechanismGRRPGorai River Restoration ProjectIBRDInternational Bank for Reconstruction & DevelopmentICBInternational Competitive BiddingICZMIntegrated Coastal Zone Management PlanICZMPIntegrated Coastal Zone Management PlanICZMPIntegrated Coastal Zone Management ProgramIDAInternational Development AgencyIESCSImportant Environmental and Social ComponentsIoLInventory of LossesIPCIntegrated Planning for Sustainable Water ManagementIWMInstitute of Water ModellingIEEInitial Environmental ExaminationKJDRPKhulna Jessore Drainage Rehabilitation ProjectKAFCOKarnaphuli Fertilizer Company LimitedLAPLand Acquisition PlanM&ECMonitoring and Evaluation Consultants (Third Party Consultants)MESMeghna Estuary StudiesMOEFMinistry of Food and Disaster ManagementMOWRMinistry of Water ResourcesMSLMean Sea Level (expressed in + or - mPWD)NEPoNational Environmental PolicyNGONon-Government OrganizationNWMPNational Environmental PolicyNGONon-Government OrganizationNWMPNational Environmental PolicyNGDProject Affected People <td></td> <td></td> <td></td>			
FGForeshore Forestry GroupGoBGovernment of BangladeshGPPGuidelines for People's ParticipationGPSGlobal Positioning SystemGRMGrievances Redress MechanismGRPPGorai River Restoration ProjectIBRDInternational Bank for Reconstruction & DevelopmentICBInternational Competitive BiddingICZMPIntegrated Coastal Zone Management PlanICZMPIntegrated Coastal Zone Management PlanICZMPIntegrated Coastal Zone Management ProgramIDAIntegrated Coastal Zone Management ProgramIDAIntegrated Coastal Zone Management ProgramIDAIntegrated Planning for Sustainable Water ManagementIWMInstitute of Water ModellingIEEIntegrated Planning for Sustainable Water ManagementIWMInstitute of Water ModellingIEEInitial Environmental ExaminationKJDRPKhulna Jessore Drainage Rehabilitation ProjectKAFCOKarnaphuli Fertilizer Company LimitedLAPLand Acquisition PlanM&ECMonitoring and Evaluation Consultants (Third Party Consultants)MESMegIna Estuary StudiesMOEFMinistry of Environment and ForestMOWRMinistry of Water ResourcesMSLMean Sea Level (expressed in + or - mPWD)NEPoNational Mater Management PlanPAVCProperty Assessment and Valuation CommitteePBMPermanent Bench MarkPDCPolder Development CommitteePBMPermanent Bench MarkPD			
GoBGovernment of BangladeshGPPGuidelines for People's ParticipationGPSGlobal Positioning SystemGRMGrievances Redress MechanismGRPGorai River Restoration ProjectIBRDInternational Bank for Reconstruction & DevelopmentICBInternational Competitive BiddingICZMPIntegrated Coastal Zone Management PlanICZMPIntegrated Coastal Zone Management PlanICZMPIntegrated Coastal Zone Management ProgramIDAInternational Development AgencyIESCsImportant Environmental and Social ComponentsIoLInventory of LossesIPCInteim Payment Certificate (invoice of Contractor)IPSWAMIntegrated Planning for Sustainable Water ManagementIWMInstitute of Water ModellingIEEInitial Environmental ExaminationKJDRPKhulna Jessore Drainage Rehabilitation ProjectKAFCOKarraphuli Fertilizer Company LimitedLPLand Acquisition PlanM&ECMonitoring and Evaluation Consultants (Third Party Consultants)MESMeghna Estuary StudiesMOEDFMinistry of Environment and ForestMOWRMinistry of Vater ResourcesMSLMean Sea Level (expressed in + or - mPWD)NEPoNational Environmental PolicyNGONon-Government OrganizationNWMPNational Water Management PlanPAPProject Affected PeoplePAVCProperty Assessment and Valuation CommitteePBMPermanent Bench MarkPDC <td>FGD</td> <td></td> <td></td>	FGD		
GPPGuidelines for People's ParticipationGPSGlobal Positioning SystemGRMGrievances Redress MechanismGRRPGorai River Restoration ProjectIBRDInternational Bank for Reconstruction & DevelopmentICBInternational Competitive BiddingICZMIntegrated Coastal Zone Management PlanICZMPIntegrated Coastal Zone Management ProgramIDAIntegrated Coastal Zone Management ProgramIDAIntegrated Coastal Zone Management ProgramIDAInternational Development AgencyIESCSImportant Environmental and Social ComponentsIoLInventory of LossesIPCIntegrated Planning for Sustainable Water ManagementIWMInstitute of Water ModellingIEEInitial Environmental ExaminationKJDRPKhulna Jessore Drainage Rehabilitation ProjectKAFCOKarnaphuli Fertilizer Company LimitedLAPLand Acquisition PlanM&ECMonitoring and Evaluation Consultants (Third Party Consultants)MESMegina Estuary StudiesMOEFMinistry of Food and Disaster ManagementMOWRMinistry of Vater ResourcesMSLMean Sea Level (expressed in + or - mPWD)NEPoNational Environment and ForestMOWPNational Water Management PlanPAPProject Affected PeoplePAVCProperty Assessment and Valuation CommitteePBMPermanent Bench MarkPDCPolder Development CommitteePBMPermanent Bench Mark <trr>PDC<td< td=""><td>FFG</td><td></td><td></td></td<></trr>	FFG		
GPSGlobal Positioning SystemGRMGrievances Redress MechanismGRRPGorai River Restoration ProjectIBRDInternational Bank for Reconstruction & DevelopmentICBInternational Competitive BiddingICZMIntegrated Coastal Zone ManagementICZMPIntegrated Coastal Zone Management PlanICZMPIntegrated Coastal Zone Management ProgramIDAIntegrated Coastal Zone Management ProgramIDAInternational Development AgencyIESCsImportant Environmental and Social ComponentsIoLInvertory of LossesIPCIntegrated Planning for Sustainable Water ManagementIWMInstitute of Water ModellingIEEInitial Environmental ExaminationKJDRPKhulna Jessore Drainage Rehabilitation ProjectKAFCOKarnaphuli Fertilizer Company LimitedLAPLand Acquisition PlanM&ECMonitoring and Evaluation Consultants (Third Party Consultants)MESMegina Estuary StudiesMOEFFMinistry of Food and Disaster ManagementMOWRMinistry of Vater ResourcesMSLMean Sea Level (expressed in + or - mPWD)NEPoNational Water Management PlanPAPProject Affected PeoplePAVCProperty Assessment and Valuation CommitteePBMPermanent Bench MarkPDCPolder Development CommitteePMUProject Management UnitPWDPublic Works Department (e.g. + 3 mPWD)RHPHRecord of RightsSIASocial Impact A	GoB	Government of Bangladesh	
GRMGrievances Redress MechanismGRRPGorai River Restoration ProjectIBRDInternational Bank for Reconstruction & DevelopmentICBInternational Competitive BiddingICZMIntegrated Coastal Zone Management PlanICZMPIntegrated Coastal Zone Management ProgramIDAInternational Development AgencyIESCsImportant Environmental and Social ComponentsIoLInventory of LossesIPCIntegrated Planning for Sustainable Water ManagementIWMInstitute of Water ModellingIEEInitial Environmental ExaminationKDPPKhulna Jessore Drainage Rehabilitation ProjectKAFCOKarnaphuli Fertilizer Company LimitedLAPLand Acquisition PlanM&&ECMonitoring and Evaluation Consultants (Third Party Consultants)MESMeghna Estuary StudiesMOEFMinistry of Environment and ForestMOWRMinistry of Water ResourcesMSLMean Sea Level (expressed in + or - mPWD)NEPoNational Environmental PolicyNGONon-Government OrganizationNWMPNational Water Management PlanPAPProject Affected PeoplePAVCProperty Assessment and Valuation CommitteePBMPermanent Bench MarkPDCPublic Works Department (e.g. + 3 mPWD)RHDHVRoyal HaskoningDHV (The Engineer, DDCS&PMS Consultants)RAFResettlement Action PlanRoRRecord of RightsSIASocial Impact Assessment	GPP	Guidelines for People's Participation	
GRRPGorai River Restoration ProjectIBRDInternational Bank for Reconstruction & DevelopmentICBInternational Competitive BiddingICZMIntegrated Coastal Zone ManagementICZMPIntegrated Coastal Zone Management PlanICZMPIntegrated Coastal Zone Management ProgramIDAInternational Development AgencyIESCsImportant Environmental and Social ComponentsIoLInventory of LossesIPCInterim Payment Certificate (invoice of Contractor)IPSWAMInstitute of Water ModellingIEEInitial Environmental ExaminationKJDRPKhulna Jessore Drainage Rehabilitation ProjectKAFCOKarnaphuli Fertilizer Company LimitedLAPLand Acquisition PlanM&ECMonitoring and Evaluation Consultants (Third Party Consultants)MESMeghna Estuary StudiesMOEFMinistry of Environment and ForestMOFDFMinistry of Food and Disaster ManagementMOWRMinistry of Water ResourcesMSLMean Sea Level (expressed in + or - mPWD)NEPoNational Environmental PolicyNGONon-Government OrganizationNWMPNational Water Management PlanPAPProject Affected PeoplePAVCProperty Assessment and Valuation CommitteePBMPermanent Bench MarkPDCPublic Works Department (e.g. + 3 mPWD)RHDHVRoyal HaskoningDHV (The Engineer, DDCS&PMS Consultants)RAPResettlement Action PlanRoRRecord of Rights <td< td=""><td>GPS</td><td>Global Positioning System</td><td></td></td<>	GPS	Global Positioning System	
IBRDInternational Bank for Reconstruction & DevelopmentICBInternational Competitive BiddingICZMIntegrated Coastal Zone ManagementICZMPIntegrated Coastal Zone Management PlanICZMPIntegrated Coastal Zone Management ProgramIDAInternational Development AgencyIESCSImportant Environmental and Social ComponentsIoLInventory of LossesIPCInternational Development AgencyIPSWAMIntegrated Planning for Sustainable Water ManagementIWMInstitute of Water ModellingIEEInitial Environmental ExaminationKJDRPKhulna Jessore Drainage Rehabilitation ProjectKAFCOKarraphuli Fertilizer Company LimitedLAPLand Acquisition PlanM&ECMonitoring and Evaluation Consultants (Third Party Consultants)MESMeghna Estuary StudiesMOFDFMinistry of Food and Disaster ManagementMOWRMinistry of Water ResourcesMSLMean Sea Level (expressed in + or - mPWD)NEPoNational Environmental PolicyNGONon-Government OrganizationNWMPNational Water Management PlanPAPProject Affected PeoplePAVCProperty Assessment and Valuation CommitteePMUProject Affected PeoplePAVCPolder Development CommitteePMUProject Management UnitPWDPublic Works Department (e.g. + 3 mPWD)RHDHVRoyal HaskoningDHV (The Engineer, DDCS&PMS Consultants)RAPResettlement Action Plan <t< td=""><td>GRM</td><td>Grievances Redress Mechanism</td><td></td></t<>	GRM	Grievances Redress Mechanism	
ICBInternational Competitive BiddingICZMIntegrated Coastal Zone ManagementICZMPIntegrated Coastal Zone Management PlanICZMPIntegrated Coastal Zone Management ProgramIDAInternational Development AgencyIESCsImportant Environmental and Social ComponentsIoLInventory of LossesIPCIntegrated Planning for Sustainable Water ManagementIWMInstitute of Water ModellingIEEInitial Environmental ExaminationKJDRPKhulna Jessore Drainage Rehabilitation ProjectKAFCOKarnaphuli Fertilizer Company LimitedLAPLand Acquisition PlanM&ECMonitoring and Evaluation Consultants (Third Party Consultants)MESMeghna Estuary StudiesMOEFMinistry of Food and Disaster ManagementMOWRMinistry of Water ResourcesMSLMean Sea Level (expressed in + or - mPWD)NEPoNational Environment and Valuation CommitteePBMPermanent Bench MarkPDCPoject Affected PeoplePAVCProject Affected PeoplePAVCProject Management UnitPWDPublic Works Department (e.g. + 3 mPWD)RHDHVRoyal HaskoningDHV (The Engineer, DDCS&PMS Consultants)RAPResettlement Action PlanRoRRecord of RightsSIASocial Impact Assessment	GRRP	Gorai River Restoration Project	
ICZMIntegrated Coastal Zone ManagementICZMPIntegrated Coastal Zone Management PlanICZMPIntegrated Coastal Zone Management ProgramIDAInternational Development AgencyIESCsImportant Environmental and Social ComponentsIoLInventory of LossesIPCInterim Payment Certificate (invoice of Contractor)IPSWAMIntegrated Planning for Sustainable Water ManagementIWMInstitute of Water ModellingIEEInitial Environmental ExaminationKJDRPKhulna Jessore Drainage Rehabilitation ProjectKAFCOKarnaphuli Fertilizer Company LimitedLAPLand Acquisition PlanM&ECMonitoring and Evaluation Consultants (Third Party Consultants)MESMeghna Estuary StudiesMOEFMinistry of Food and Disaster ManagementMOWRMinistry of Vater ResourcesMSLMean Sea Level (expressed in + or - mPWD)NEPoNational Environment OrganizationNWMPNational Water Management PlanPAVCProject Affected PeoplePAVCProject Affected PeoplePMUProject Affected PeoplePMUProject Management UnitPWDPublic Works Department (e.g. + 3 mPWD)RHDIVRoyal HaskoningDHV (The Engineer, DDCS&PMS Consultants)RAPResettlement Action PlanRoRRecord of RightsSIASocial Impact Assessment	IBRD	International Bank for Reconstruction & Development	
ICZMPIntegrated Coastal Zone Management PlanICZMPIntegrated Coastal Zone Management ProgramIDAInternational Development AgencyIESCsImportant Environmental and Social ComponentsIoLInventory of LossesIPCInterim Payment Certificate (invoice of Contractor)IPSWAMIntegrated Planning for Sustainable Water ManagementIWMInstitute of Water ModellingIEEInitial Environmental ExaminationKJDRPKhulna Jessore Drainage Rehabilitation ProjectKAFCOKarraphuli Fertilizer Company LimitedLAPLand Acquisition PlanM&ECMonitoring and Evaluation Consultants (Third Party Consultants)MESMeghna Estuary StudiesMOEFMinistry of Food and Disaster ManagementMOWRMinistry of Water ResourcesMSLMean Sea Level (expressed in + or - mPWD)NEPoNational Environmental PolicyNGONon-Government OrganizationNWMPNational Water Management PlanPAPProject Affected PeoplePAVCProperty Assessment and Valuation CommitteePBMPermanent Bench MarkPDCPolder Development CommitteePMUProject Management (ie.g. + 3 mPWD)RHDHVRoyal HaskoningDHV (The Engineer, DDCS&PMS Consultants)RAPResettlement Action PlanRoRRecord of RightsSIASocial Impact Assessment	ICB	International Competitive Bidding	
ICZMPIntegrated Coastal Zone Management ProgramIDAInternational Development AgencyIESCsImportant Environmental and Social ComponentsIoLInventory of LossesIPCInterim Payment Certificate (invoice of Contractor)IPSWAMIntegrated Planning for Sustainable Water ManagementIWMInstitute of Water ModellingIEEInitial Environmental ExaminationKJDRPKhulna Jessore Drainage Rehabilitation ProjectKAFCOKarnaphuli Fertilizer Company LimitedLAPLand Acquisition PlanM&ECMonitoring and Evaluation Consultants (Third Party Consultants)MESMeghna Estuary StudiesMOEFMinistry of Food and Disaster ManagementMOWRMinistry of Water ResourcesMSLMean Sea Level (expressed in + or - mPWD)NEPoNational Environment PolicyNGONon-Government OrganizationNWMPNational Water Management PlanPAPProject Affected PeoplePAVCProperty Assessment and Valuation CommitteePBMPermanent Bench MarkPDCPolder Development CommitteePMUProject Management UnitPWDPublic Works Department (e.g. + 3 mPWD)RHDHVRoyal HaskoningDHV (The Engineer, DDCS&PMS Consultants)RAPResettlement Action PlanRoRRecord of RightsSIASocial Impact Assessment	ICZM	Integrated Coastal Zone Management	
IDAInternational Development AgencyIESCsImportant Environmental and Social ComponentsIoLInventory of LossesIPCInterim Payment Certificate (invoice of Contractor)IPSWAMIntegrated Planning for Sustainable Water ManagementIWMInstitute of Water ModellingIEEInitial Environmental ExaminationKJDRPKhulna Jessore Drainage Rehabilitation ProjectKAFCOKarnaphuli Fertilizer Company LimitedLAPLand Acquisition PlanM&ECMonitoring and Evaluation Consultants (Third Party Consultants)MESMeghna Estuary StudiesMOEFMinistry of Environment and ForestMOFDFMinistry of Water ResourcesMSLMean Sea Level (expressed in + or - mPWD)NEPoNational Environmental PolicyNGONon-Government OrganizationNWMPNational Water Management PlanPAPProject Affected PeoplePAVCProperty Assessment and Valuation CommitteePBMPermanent Bench MarkPDCPolder Development CommitteePMUProject Management UnitPWDPublic Works Department (e.g. + 3 mPWD)RHDHVRoyal HaskoningDHV (The Engineer, DDCS&PMS Consultants)RAPResettlement Action PlanRoRRecord of RightsSIASocial Impact Assessment	ICZMP	Integrated Coastal Zone Management Plan	
IESCsImportant Environmental and Social ComponentsIolInventory of LossesIPCInterim Payment Certificate (invoice of Contractor)IPSWAMIntegrated Planning for Sustainable Water ManagementIWMInstitute of Water ModellingIEEInitial Environmental ExaminationKJDRPKhulna Jessore Drainage Rehabilitation ProjectKAFCOKarnaphuli Fertilizer Company LimitedLAPLand Acquisition PlanM&ECMonitoring and Evaluation Consultants (Third Party Consultants)MESMeghna Estuary StudiesMOEFMinistry of Environment and ForestMOFDFMinistry of Water ResourcesMSLMean Sea Level (expressed in + or - mPWD)NEPoNational Environmental PolicyNGONon-Government OrganizationNWMPNational Water Management PlanPAPProject Affected PeoplePAVCProperty Assessment and Valuation CommitteePBMPermanent Bench MarkPDCPolder Development CommitteePMUProject Management UnitPWDPublic Works Department (e.g. + 3 mPWD)RHDHVRoyal HaskoningDHV (The Engineer, DDCS&PMS Consultants)RAPResettlement Action PlanRoRRecord of RightsSIASocial Impact Assessment	ICZMP	Integrated Coastal Zone Management Program	
IolInventory of LossesIPCInterim Payment Certificate (invoice of Contractor)IPSWAMIntegrated Planning for Sustainable Water ManagementIWMInstitute of Water ModellingIEEInitial Environmental ExaminationKJDRPKhulna Jessore Drainage Rehabilitation ProjectKAFCOKarnaphuli Fertilizer Company LimitedLAPLand Acquisition PlanM&ECMonitoring and Evaluation Consultants (Third Party Consultants)MESMeghna Estuary StudiesMOEFMinistry of Environment and ForestMOFDFMinistry of Food and Disaster ManagementMOWRMinistry of Water ResourcesMSLMean Sea Level (expressed in + or - mPWD)NEPoNational Environmental PolicyNGONon-Government OrganizationNWMPNational Water Management PlanPAPProject Affected PeoplePAVCProperty Assessment and Valuation CommitteePBMPermanent Bench MarkPDCPolder Development CommitteePMUProject Management UnitPWDPublic Works Department (e.g. + 3 mPWD)RHDHVRoyal HaskoningDHV (The Engineer, DDCS&PMS Consultants)RAPRecord of RightsSIASocial Impact Assessment	IDA	International Development Agency	
IPCInterim Payment Certificate (invoice of Contractor)IPSWAMIntegrated Planning for Sustainable Water ManagementIWMInstitute of Water ModellingIEEInitial Environmental ExaminationKJDRPKhulna Jessore Drainage Rehabilitation ProjectKAFCOKarnaphuli Fertilizer Company LimitedLAPLand Acquisition PlanM&ECMonitoring and Evaluation Consultants (Third Party Consultants)MESMeghna Estuary StudiesMOEFMinistry of Environment and ForestMOFDFMinistry of Food and Disaster ManagementMOWRMinistry of Water ResourcesMSLMean Sea Level (expressed in + or - mPWD)NEPoNational Environmental PolicyNGONon-Government OrganizationNWMPNational Water Management PlanPAPProject Affected PeoplePAVCProperty Assessment and Valuation CommitteePBMPermanent Bench MarkPDCPolder Development CommitteePMUProject Management UnitPWDPublic Works Department (e.g. + 3 mPWD)RHDHVRoyal HaskoningDHV (The Engineer, DDCS&PMS Consultants)RAPResettlement Action PlanRoRRecord of RightsSIASocial Impact Assessment	IESCs	Important Environmental and Social Components	
IPSWAMIntegrated Planning for Sustainable Water ManagementIWMInstitute of Water ModellingIEEInitial Environmental ExaminationKJDRPKhulna Jessore Drainage Rehabilitation ProjectKAFCOKarnaphuli Fertilizer Company LimitedLAPLand Acquisition PlanM&ECMonitoring and Evaluation Consultants (Third Party Consultants)MESMeghna Estuary StudiesMOEFMinistry of Environment and ForestMOFDFMinistry of Food and Disaster ManagementMOWRMinistry of Vater ResourcesMSLMean Sea Level (expressed in + or - mPWD)NEPoNational Environmental PolicyNGONon-Government OrganizationNWMPNational Water Management PlanPAPProject Affected PeoplePAVCProperty Assessment and Valuation CommitteePBMPermanent Bench MarkPDCPolder Development CommitteePMUProject Management UnitPWDPublic Works Department (e.g. + 3 mPWD)RHDHVRoyal HaskoningDHV (The Engineer, DDCS&PMS Consultants)RAPResettlement Action PlanRoRRecord of RightsSIASocial Impact Assessment	IoL	Inventory of Losses	
IWMInstitute of Water ModellingIEEInitial Environmental ExaminationKJDRPKhulna Jessore Drainage Rehabilitation ProjectKAFCOKarnaphuli Fertilizer Company LimitedLAPLand Acquisition PlanM&ECMonitoring and Evaluation Consultants (Third Party Consultants)MESMeghna Estuary StudiesMOEFMinistry of Environment and ForestMOFDFMinistry of Food and Disaster ManagementMOWRMinistry of Water ResourcesMSLMean Sea Level (expressed in + or - mPWD)NEPoNational Environmental PolicyNGONon-Government OrganizationNWMPNational Water Management PlanPAPProject Affected PeoplePAVCProperty Assessment and Valuation CommitteePBMPermanent Bench MarkPDCPolder Development CommitteePMUProject Management UnitPWDPublic Works Department (e.g. + 3 mPWD)RHDHVRoyal HaskoningDHV (The Engineer, DDCS&PMS Consultants)RAPResettlement Action PlanRoRRecord of RightsSIASocial Impact Assessment	IPC	Interim Payment Certificate (invoice of Contractor)	
IEEInitial Environmental ExaminationKJDRPKhulna Jessore Drainage Rehabilitation ProjectKAFCOKarnaphuli Fertilizer Company LimitedLAPLand Acquisition PlanM&ECMonitoring and Evaluation Consultants (Third Party Consultants)MESMeghna Estuary StudiesMOEFMinistry of Environment and ForestMOWRMinistry of Vater ResourcesMSLMean Sea Level (expressed in + or - mPWD)NEPoNational Environment and Valuation CommitteePAPProject Affected PeoplePAVCProperty Assessment and Valuation CommitteePBMPermanent Bench MarkPDCPolder Development CommitteePMUProject Management UnitPWDPublic Works Department (e.g. + 3 mPWD)RHDHVRoyal HaskoningDHV (The Engineer, DDCS&PMS Consultants)RAPRecord of RightsSIASocial Impact Assessment	IPSWAM	Integrated Planning for Sustainable Water Management	
KJDRPKhulna Jessore Drainage Rehabilitation ProjectKAFCOKarnaphuli Fertilizer Company LimitedLAPLand Acquisition PlanM&ECMonitoring and Evaluation Consultants (Third Party Consultants)MESMeghna Estuary StudiesMOEFMinistry of Environment and ForestMOFDFMinistry of Food and Disaster ManagementMOWRMinistry of Water ResourcesMSLMean Sea Level (expressed in + or - mPWD)NEPoNational Environmental PolicyNGONon-Government OrganizationNWMPNational Water Management PlanPAPProject Affected PeoplePAVCProperty Assessment and Valuation CommitteePBMPermanent Bench MarkPDCPolder Development CommitteePMUProject Management (e.g. + 3 mPWD)RHDHVRoyal HaskoningDHV (The Engineer, DDCS&PMS Consultants)RAPResettlement Action PlanRoRRecord of RightsSIASocial Impact Assessment	IWM	Institute of Water Modelling	
KAFCOKarnaphuli Fertilizer Company LimitedLAPLand Acquisition PlanM&ECMonitoring and Evaluation Consultants (Third Party Consultants)MESMeghna Estuary StudiesMOEFMinistry of Environment and ForestMOFDFMinistry of Food and Disaster ManagementMOWRMinistry of Water ResourcesMSLMean Sea Level (expressed in + or - mPWD)NEPoNational Environmental PolicyNGONon-Government OrganizationNWMPNational Water Management PlanPAPProject Affected PeoplePAVCProperty Assessment and Valuation CommitteePBMPermanent Bench MarkPDCPolder Development CommitteePMUProject Management UnitPWDPublic Works Department (e.g. + 3 mPWD)RAPResettlement Action PlanRoRRecord of RightsSIASocial Impact Assessment	IEE	Initial Environmental Examination	
LAPLand Acquisition PlanM&ECMonitoring and Evaluation Consultants (Third Party Consultants)MESMeghna Estuary StudiesMOEFMinistry of Environment and ForestMOFDFMinistry of Food and Disaster ManagementMOWRMinistry of Water ResourcesMSLMean Sea Level (expressed in + or - mPWD)NEPoNational Environmental PolicyNGONon-Government OrganizationNWMPNational Water Management PlanPAPProject Affected PeoplePAVCProperty Assessment and Valuation CommitteePBMPermanent Bench MarkPDCPolder Development CommitteePMUProject Management UnitPWDPublic Works Department (e.g. + 3 mPWD)RHDHVRoyal HaskoningDHV (The Engineer, DDCS&PMS Consultants)RAPRecord of RightsSIASocial Impact Assessment	KJDRP	Khulna Jessore Drainage Rehabilitation Project	
M&ECMonitoring and Evaluation Consultants (Third Party Consultants)MESMeghna Estuary StudiesMOEFMinistry of Environment and ForestMOFDFMinistry of Food and Disaster ManagementMOWRMinistry of Vater ResourcesMSLMean Sea Level (expressed in + or - mPWD)NEPoNational Environmental PolicyNGONon-Government OrganizationNWMPNational Water Management PlanPAPProject Affected PeoplePAVCProperty Assessment and Valuation CommitteePBMPermanent Bench MarkPDCPolder Development CommitteePMUProject Management UnitPWDPublic Works Department (e.g. + 3 mPWD)RHDHVRoyal HaskoningDHV (The Engineer, DDCS&PMS Consultants)RAPRecord of RightsSIASocial Impact Assessment	KAFCO	Karnaphuli Fertilizer Company Limited	
MESMeghna Estuary StudiesMOEFMinistry of Environment and ForestMOFDFMinistry of Food and Disaster ManagementMOWRMinistry of Water ResourcesMSLMean Sea Level (expressed in + or - mPWD)NEPoNational Environmental PolicyNGONon-Government OrganizationNWMPNational Water Management PlanPAPProject Affected PeoplePAVCProperty Assessment and Valuation CommitteePBMPermanent Bench MarkPDCPolder Development CommitteePMUProject Management UnitPWDPublic Works Department (e.g. + 3 mPWD)RHDHVRoyal HaskoningDHV (The Engineer, DDCS&PMS Consultants)RAPResettlement Action PlanRoRRecord of RightsSIASocial Impact Assessment	LAP	Land Acquisition Plan	
MOEFMinistry of Environment and ForestMOFDFMinistry of Food and Disaster ManagementMOWRMinistry of Water ResourcesMSLMean Sea Level (expressed in + or - mPWD)NEPoNational Environmental PolicyNGONon-Government OrganizationNWMPNational Water Management PlanPAPProject Affected PeoplePAVCProperty Assessment and Valuation CommitteePBMPermanent Bench MarkPDCPolder Development CommitteePMUProject Management UnitPWDPublic Works Department (e.g. + 3 mPWD)RHDHVRoyal HaskoningDHV (The Engineer, DDCS&PMS Consultants)RAPRecord of RightsSIASocial Impact Assessment	M&EC	Monitoring and Evaluation Consultants (Third Party Consultants)	
MOFDFMinistry of Food and Disaster ManagementMOWRMinistry of Water ResourcesMSLMean Sea Level (expressed in + or - mPWD)NEPoNational Environmental PolicyNGONon-Government OrganizationNWMPNational Water Management PlanPAPProject Affected PeoplePAVCProperty Assessment and Valuation CommitteePBMPermanent Bench MarkPDCPolder Development CommitteePMUProject Management UnitPWDPublic Works Department (e.g. + 3 mPWD)RHDHVRoyal HaskoningDHV (The Engineer, DDCS&PMS Consultants)RAPRecord of RightsSIASocial Impact Assessment	MES	Meghna Estuary Studies	
MOWRMinistry of Water ResourcesMSLMean Sea Level (expressed in + or - mPWD)NEPoNational Environmental PolicyNGONon-Government OrganizationNWMPNational Water Management PlanPAPProject Affected PeoplePAVCProperty Assessment and Valuation CommitteePBMPermanent Bench MarkPDCPolder Development CommitteePMUProject Management UnitPWDPublic Works Department (e.g. + 3 mPWD)RHDHVRoyal HaskoningDHV (The Engineer, DDCS&PMS Consultants)RAPRecord of RightsSIASocial Impact Assessment	MOEF	Ministry of Environment and Forest	
MSLMean Sea Level (expressed in + or - mPWD)NEPoNational Environmental PolicyNGONon-Government OrganizationNWMPNational Water Management PlanPAPProject Affected PeoplePAVCProperty Assessment and Valuation CommitteePBMPermanent Bench MarkPDCPolder Development CommitteePMUProject Management UnitPWDPublic Works Department (e.g. + 3 mPWD)RHDHVRoyal HaskoningDHV (The Engineer, DDCS&PMS Consultants)RAPResettlement Action PlanRoRRecord of RightsSIASocial Impact Assessment	MOFDF	Ministry of Food and Disaster Management	
NEPoNational Environmental PolicyNGONon-Government OrganizationNWMPNational Water Management PlanPAPProject Affected PeoplePAVCProperty Assessment and Valuation CommitteePBMPermanent Bench MarkPDCPolder Development CommitteePMUProject Management UnitPWDPublic Works Department (e.g. + 3 mPWD)RHDHVRoyal HaskoningDHV (The Engineer, DDCS&PMS Consultants)RAPResettlement Action PlanRoRRecord of RightsSIASocial Impact Assessment	MOWR	Ministry of Water Resources	
NGONon-Government OrganizationNWMPNational Water Management PlanPAPProject Affected PeoplePAVCProperty Assessment and Valuation CommitteePBMPermanent Bench MarkPDCPolder Development CommitteePMUProject Management UnitPWDPublic Works Department (e.g. + 3 mPWD)RHDHVRoyal HaskoningDHV (The Engineer, DDCS&PMS Consultants)RAPResettlement Action PlanRoRRecord of RightsSIASocial Impact Assessment	MSL	Mean Sea Level (expressed in + or – mPWD)	
NWMPNational Water Management PlanPAPProject Affected PeoplePAVCProperty Assessment and Valuation CommitteePBMPermanent Bench MarkPDCPolder Development CommitteePMUProject Management UnitPWDPublic Works Department (e.g. + 3 mPWD)RHDHVRoyal HaskoningDHV (The Engineer, DDCS&PMS Consultants)RAPResettlement Action PlanRoRRecord of RightsSIASocial Impact Assessment	NEPo	National Environmental Policy	
<ul> <li>PAP Project Affected People</li> <li>PAVC Property Assessment and Valuation Committee</li> <li>PBM Permanent Bench Mark</li> <li>PDC Polder Development Committee</li> <li>PMU Project Management Unit</li> <li>PWD Public Works Department (e.g. + 3 mPWD)</li> <li>RHDHV Royal HaskoningDHV (The Engineer, DDCS&amp;PMS Consultants)</li> <li>RAP Resettlement Action Plan</li> <li>RoR Record of Rights</li> <li>SIA Social Impact Assessment</li> </ul>	NGO	Non-Government Organization	
PAVCProperty Assessment and Valuation CommitteePBMPermanent Bench MarkPDCPolder Development CommitteePMUProject Management UnitPWDPublic Works Department (e.g. + 3 mPWD)RHDHVRoyal HaskoningDHV (The Engineer, DDCS&PMS Consultants)RAPResettlement Action PlanRoRRecord of RightsSIASocial Impact Assessment	NWMP	National Water Management Plan	
PBMPermanent Bench MarkPDCPolder Development CommitteePMUProject Management UnitPWDPublic Works Department (e.g. + 3 mPWD)RHDHVRoyal HaskoningDHV (The Engineer, DDCS&PMS Consultants)RAPResettlement Action PlanRoRRecord of RightsSIASocial Impact Assessment	PAP	Project Affected People	
PDCPolder Development CommitteePMUProject Management UnitPWDPublic Works Department (e.g. + 3 mPWD)RHDHVRoyal HaskoningDHV (The Engineer, DDCS&PMS Consultants)RAPResettlement Action PlanRoRRecord of RightsSIASocial Impact Assessment	PAVC	Property Assessment and Valuation Committee	
PMUProject Management UnitPWDPublic Works Department (e.g. + 3 mPWD)RHDHVRoyal HaskoningDHV (The Engineer, DDCS&PMS Consultants)RAPResettlement Action PlanRoRRecord of RightsSIASocial Impact Assessment	PBM		
PWDPublic Works Department (e.g. + 3 mPWD)RHDHVRoyal HaskoningDHV (The Engineer, DDCS&PMS Consultants)RAPResettlement Action PlanRoRRecord of RightsSIASocial Impact AssessmentCEIP-1	PDC	Polder Development Committee	
RHDHVRoyal HaskoningDHV (The Engineer, DDCS&PMS Consultants)RAPResettlement Action PlanRoRRecord of RightsSIASocial Impact AssessmentCEIP-1	PMU	-	
RHDHVRoyal HaskoningDHV (The Engineer, DDCS&PMS Consultants)RAPResettlement Action PlanRoRRecord of RightsSIASocial Impact AssessmentCEIP-1	PWD		
RAPResettlement Action PlanRoRRecord of RightsSIASocial Impact AssessmentCEIP-1	RHDHV		
RoRRecord of RightsSIASocial Impact AssessmentCEIP-1P			
SIA Social Impact Assessment CEIP-1 P			
CEIP-1 P	-	-	
			P

Progress Report No. 58 – February 2020

Page 2 of 123



SLR	Sea Level Rise
SMRPFW	Social Management and Resettlement Policy Framework
SRP	System Rehabilitation Project
SWZ	South Western Zone
SZ	Southern Zone
SoB	Survey of Bangladesh
TRM	Tidal River Management
ТВМ	Temporary Bench Mark
ToR	Terms of Reference
WARPO	Water Resources Planning Organization
WB	World Bank
WMA	Water Management Association
WMIP	Water Management Improvement Project
WSIP	Water Sector Improvement Project
WUA	Water Users Association

# **1. Executive Summary**

#### 1.1 General

The Monthly Progress Report (MPR) is over the month of **February**, **2020**. The Executive Summary Chapter will highlight the various developments and issues at stake in a qualitative manner whereas the remaining Chapters will provide more quantitative information and details on the activities and progress of the month of February, 2020.

The Executive Summary will also first focus on the implementation of the 2 (two) Construction Contracts for **Package W/01** and **Package W/02**. In this section, the Consultants activities are also addressed. Activities and issues of a more general nature will be addressed thereafter.

This Executive Summary includes an Action Log which will be updated where relevant.

#### **1.2 Implementation of works under Package-1 and Package-2**

In the current phase of the CEIP-1 Project, our focus is on the progress of the construction of civil works for Package W/01 and Package W/02. Other Consultant's tasks are summarised separately in this Chapter.

#### **1.2.1** Package W/01 implementation

The key issues for the month of February, 2020 regarding Package-1 are summarised below as follows:

- The physical progress up to February, 2020 is 84.04% against the revised target of 90.02% Progress. The current dry season in hand is very limited hence, the Engineer is pushing Contractor to speed up the activities in order to complete the Works by 30 June 2020 as per Contract and revised work program;
- 2. The Contractor was requested to submit the revised work program considering that the remaining whole works are to be completed within the approved revised time for Completion by June, 2020. Accordingly, the Contractor submitted the revised program and that has been reviewed by the Consultants and sent to PMU. As per revised program Consultants have determined that the actual progress is lagging by 5.98% than the revised target.
- 3. In May 2018, the Contractor submitted his official claim for Extension of Time based on which the Extension of time had been approved up to 30 June,2020 by Employer vide Memo No. CEIP-1/W-01/331 dated: 18-03-2019 with the condition that no further claim will be acceptable due to this Extension of Time.
- 4. Contractor has completed 38 nos. Drainage Sluices and 29 nos. Flushing Sluices up to February, 2020 and has been working together with the Engineer on the handing over procedures;
- 5. Following the Mission in October 2019 of the Environmental Team of the World Bank, followup has been given to areas of improvement and continued in the month of February 2020 also. Monitoring of EHS qualities was carried out in Nalian closure work site and requested the Contractor to improve EHS qualities at work site. The Contractor is involved in undertaking various steps required for improving the EHS issues through the training and motivation of Environment Specialists of the Project in the light as desired by the World Bank's Environmental Specialist during their field visits. Engineer is pushing the Contractor that resulted in improvements as observed in February, 2020.



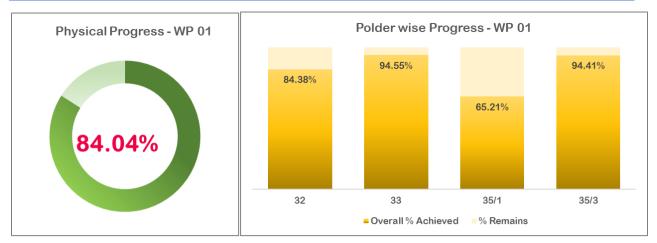


Figure 1-1: Polder Wise Progress of Package-1

- The Contractor has successfully completed the closing of Nalian Closure dam on 17<sup>th</sup> February 2020 and the final protection work of the closure is going on. The overall progress of Nalian Closure is satisfactory.;
- 7. The Project Director, CEIP-1 vide his e-mail dated 28 November 2019 instructed to submit Summary of Zero Cost Variation Proposal (up to Variation Order No.04) and accordingly the Summary of Zero Cost Variation Proposal (up to Variation Order No.04 of Contract CEIP-1/W-01) has been prepared and submitted to the PMU by the Engineer vide reference RDCOR\_BC5883-100\_L002391\_JHL\_MAR. The Project Director placed the Summary of the Zero Cost Variation along with the Variation Orders (Variation Order No.02 through Variation Order No.04) to the Board for approval by the Competent Authority. The Competent Authority has approved the Zero Cost Variation (up to Variation Order No.4) of this contract and that has been informed by the Project Director vide memo no. CEIP-1/W-01/1521 dated 26 December 2019 to the concerned personnel;
- 8. In the Contract, there was a Provision for repairing works of 30 nos. Flushing Sluices out of which 16 nos. have been dropped (for falling the structures outside the alignment of retired embankment or not repairable). Out of the remaining 14 nos. of repairing of Flushing Sluices 13 nos. have already been completed, 1 no ongoing. There was a provision for repairing works of 2 nos. Drainage Sluices which have already been completed.

#### **1.2.2** Package-2 implementation

The key issues for the month of February, 2020 regarding Package-2 are summarised below as follows:

- 1. The physical progress up to February, 2020 is 48.13% against the target of 48.13% as per Revised Work Program as submitted by the Contractor in February,2020.
- 2. The performance of the Contractor in the last dry season was not at all satisfactory. Considering the unsatisfactory performance of the Contractor meetings with higher Management of Contractor were held and an action plan was prepared, however, follow-up is as yet lacking; Engineer has been pushing the Contractor to accelerate the progress but the Contractor failed to improve their performance;
- 3. The Contractor is trying to increase the rate of progress but as the Zero Cost Variation up to Variation Order No.01 has not yet approved, they are not entitled to payment of some items of works which have exceeded the BOQ and for some new items of work. As such, they are facing some cash flow issues.

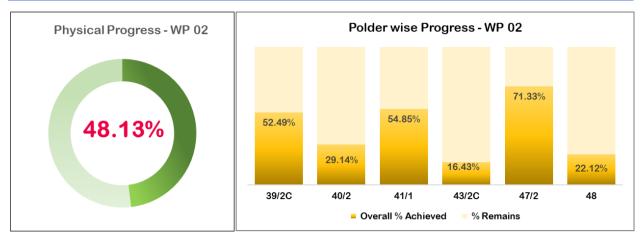


Figure 1-2: Polder wise Progress of Package-2

4. As per requirement of the World Bank Mission during 21 October to 25 October 2019 on environmental aspects of the CEIP-1 Project, the Contractor is undertaking various steps required for improving the EHS issues through the training and motivation of Environment Specialists of the Project in the light as desired by the World Bank's Environmental Specialist during their field visit.

The Engineer discussed with Contractor about the work program for the FY 2019-20. They were advised to prepare a revised work program in such a way that the lapses of the progress of last FY can be coped up in this current FY and can complete the works within the contract period. According to advice, a draft revised work program was submitted by the Contractor which has been reviewed by the Consultants and sent back to the Contractor to re-submit the same after incorporation of the observations of the Engineer. The Contractor has submitted the Final Revised Work Program with all other relevant documents at the last week of February 2020 keeping provision that all the works will be completed within the Contract period with the condition to provide all the lands without any hindrance within March 2020 and those have been submitted to PMU on 1<sup>st</sup> March 2020 after finally been reviewed by the Engineer. However, as per the revised work program there have been targeted to complete 48.13% of the Physical Work by February, 2020. Till then the Engineer is pushing the Contractor to speed up the progress of the Works more.

## **1.3 Other tasks of Consultants**

The key issues for the month of February 2020 regarding the other tasks of Consultants are summarised below:

- 1. The responses of the World Bank's latest comments on the EIA/EMP reports of Package-3 are in progress and expected to submit the corrected reports by early February 2020;
- 2. The RAP of Package-2 was prepared based on LAP and also approved by the World Bank. But due to updating of LAP the area of land has been increased based on which RAP has been updated. After review by the PMU, RAP was sent to the World Bank. The World Bank Provided some observations on the RAP and those were met and re-submitted to the World Bank. The World Bank has approved the RAP after receiving the satisfactory responses of the observations;
- 3. The Consultant supported the PMU with the missions and meetings of the World Bank delegations to the Project including site visits and various reports and recommendations.



#### Key challenges and risks and recommendations 1.4

#### **Key challenges and risks** 1.2.3

Key challenges and risks are listed below:

- 1. The weather conditions in February, 2020 were favourable for construction of civil works including the works of embankment re-sectioning;
- 2. Risks related to the site situations with respect to availability of lands in some cases remain almost same till February, 2020; all stakeholders, including the Client, Client's Local offices, DC's, Contractor and Consultants, are applying their utmost efforts to organise this in a practical and pragmatic manner. It is Consultant's view that progress is being made in the joint efforts in the interest of the CEIP-1 Project. This is an area which requires continued highest attention of all concerned;
- 3. The global Corona virus is hampering and limiting the travels of Staff of both the Contractors of Package-w/01 and W/02. Consultant is following the international developments closely and adhering to travel guidance of e.g. World Health Organisation and Bangladesh Authorities. It should be noticed if more restrictions will be imposed on travellers from China, this may have impact on the progress of the Works. Consultants has advised to all their Staffs how to deal with Corona virus and provided guidance and mouth caps. Non-essential travelling is being discouraged;

#### 1.2.4 Recommendations

CEIP-1

The following recommendations are made:

When there would be a land availability issue, joint efforts of Contractors, Engineer and Employer should be enhanced to solve issues at stake. It is recommended that the Employer plays a visible role here and increased efforts should continue; less reporting and more resolving on the spot;

In Table 1-1 below an Action Log is introduced to monitor actions required to be taken forward in the interest of the CEIP-1 Project. It will be updated monthly, and actions fulfilled will be deleted.

Action No.	Description of action	By when	By whom	Done by and can be deleted from this Action Log next month		Remarks	
				Date	Done		
Nov17- 001	PMU-World Bank Environmental actions agreed upon on 23 <sup>rd</sup> November 2017	Continuous	Consultants	Continuous	mostly	Improvement of Consultant's report has been done, Contractor achieved most of the requirements& EHS improvement is being continued	
Nov17- 003	Revised Work Plan Package 1 including methodology and resource planning.	30-11-17	Contractor	24 <sup>th</sup> October 2019	Done	The Contractor was advised to submit the revised Work Program considering that all the remaining works to be completed within the extended time June 2020. The Contractor accordingly submitted the revised work program and that was reviewed and approved by the Engineer and sent to PMU.	
Nov17- 006	Payment in connection to land availability and instructing DC's accordingly.	31-12- 2017	CEIP-1 PMU,		Partly	This is progressing but need more acceleration.	

Table 1-1: Action Log	Table	1-1:	Action	Log
-----------------------	-------	------	--------	-----



Action No.	Description of action	By when	By whom	Done by and deleted from th Log next m	is Action onth	Remarks
Dec17- 002	Agree with Contractor Package-1 on claim for extension and increase of cost.	09-04- 2018	Contractor and Engineer	20 <sup>th</sup> November,2018	Done	The extension of time up to June 2020 was recommended by the Consultants with judicious The Extension of Time has been approved up to 30 June 2020 by the Employer vide Memo No. CEIP-1/W-01/331 dated: 18-03-2019 with the condition that no claim will be acceptable due to this Extension of Time.
Jan18- 001	Advise Contractors to involve international experts in various fields.	28-02- 2018	Engineer		Partly	Contractor Package-1 has involved international experts; Contractor Package-2 is gradually involving more international experts.
Jan18- 002	Take measures to further increase the progress of works Package- 1	20-02- 2018	Contractor and Engineer	24 <sup>th</sup> October,2019	Done	The Contractor was advised to submit the revised work program considering that all the remaining works to be completed within the extended time of June 2020. Accordingly, the Contractor submitted the revised work program. The revised program has been reviewed by the Consultants and approved by the Engineer and sent to PMU.
Jan18- 003	Take measures to further increase progress of works Package- 2	20-02- 2018	Contractor and Engineer	1 <sup>st</sup> March,2020	Ongoing	The Contractor has failed to execute the work as per target in the FY 2018-19. Hence the Contractor was instructed to submit the revised work program so that the remaining work can be completed within the contract period. Accordingly, the Contractor submitted the revised work program and the revised work program has been reviewed by the Consultants and sent back to the Contractor to re-submit the same with the incorporation of the observations of the Engineer. The Contractor has submitted the Final Revised Work Program with all other relevant documents at the last week of February 2020 keeping provision that all the works will be completed within the contract period with the condition to provide all the lands without any hindrance within March 2020 and those have been submitted to PMU on 1 <sup>st</sup> March 2020 after finally reviewed by the Engineer.
Feb2018- 001	Follow-up Environmental Mission of World Bank, February, 2018	1-05-2018	Consultants		Ongoing	
Mar2018- 003	Prepare guiding document for accelerating work for Package-1 and Package-2 during monsoon	15-04- 2018	Engineer			This action was implemented during the regular review meetings on work progress and for preparing the updated work programs for the fiscal year 2019- 2020. The Contractors of both the packages have submitted the revised work program and those have been reviewed and sent to PMU.



#### 1.5 Contractual Tasks of DDCS&PMS Consultants

The specific objectives of the CEIP-1 Consultancy Services are described by the following tasks:

- Task A : Review and update the designs bidding documents and related environmental and social plans (EIAs, EMPs, and RAPs) already prepared;
- Task B : Prepare detailed designs for all remaining polders and works that would be included in the project, including the Engineering and Environment and Social studies (i.e. preparation of EIA, EMP and RAP for each remaining polders);
- Task C : Supervise construction of all works under the Project, and do the contract management as "The Engineer", according to FIDIC rules and regulations and the World Bank Guidelines and its standard bidding documents;
- Task D : Provide overall project management support to the BWDB and Project Management Unit (PMU).

The Construction Works will be executed by BWDB as **Employer** and the Consultant will function as the **Engineer** of the civil works contracts as per FIDIC. The Consultant will administer the civil works contracts and ensure that the project works are implemented in accordance with the provision of the contracts. The Consultant will be required to nominate an Engineer's representative for a group of Polders under each contract who will be a full-time resident in the area encompassing the designated Polders.





# 2. Summary of Key Achievements during the reporting month

## 2.1 Package-1

	Key Achievements during the month – Package-1					
Modelling	Not applicable					
Surveys and Design	Several designs prepared and implementation of some Emergency Works have been completed and protected the Polder area from saline water intrusion.					
Works	<ul> <li>Construction / Re-Sectioning of Embankment: 3.577 Km (Full) &amp; 5.961 Km (Part),</li> <li>Excavation / Re-Excavation of Drainage Channel: 0.00 Km</li> <li>Construction of Drainage Sluice: 01 no. Completed,</li> <li>Repair of Drainage Sluice: 2 nos. completed,</li> <li>Construction of Flushing Inlet: 1 no. Completed.</li> <li>Repair of Flushing Inlet: 1 no. in progress,</li> <li>Embankment Slope Protection Works: 1.14 Km,</li> <li>River Bank Protection Works: 0.00 Km</li> <li>Nalian Closure Dam: Overall Physical progress 51%.</li> </ul>					
Contractor Resources	Updated by Contractor Package-1 in terms of labour and equipment.					
RAP and status of resettlement Payment	<ul> <li>6,127 entities (residential HHs, commercial premises and common property structures) were identified during updating of Inventory of Losses (IoL) in March-December 2015 of whom 820 on private land (titled) and 4,633 on government land non-titled EPs (Squatters) and among 4,633 EPs, 448 tenants and 226 were wage labourers.</li> <li>The final numbers of entities as of February 2020 stands at 5,365 of whom 4,637 non-titled (Squatters), 448 tenants and 280 as wage labours.</li> <li>BDT 5,984.36 lac has been paid to the 4054 non-titled EPs (squatters) as compensation/resettlement benefit against their affected residential, fish gher, commercial, tress. Moreover, the compensation has been paid for Social Forestry (27 nos. for CPR) is BDT 16.12 lac and for removing 49 nos. electric poles an amount of BDT 13.70 lac. Total 6,014.19 lac has been compensated against Package-1 up to February 2020.</li> </ul>					
LAP	<ul> <li>132.29 Ha land was programmed for Land Acquisition (LA) in four polders.</li> <li>Possession received a total of 119.91 ha and total of 12.38 ha lands are yet to be received are pending for procession of 0.85 ha for Polder no. 32, 11.12 ha of Polder 35/1 against three mouzas: (Kumarkhali-1.62ha, Rayenda-2.57 ha &amp; Sharankhola Mouza-6.93 ha) and 0.68 ha land for Polder 35/3.</li> <li>DLAC has approved 11.12 ha of land for acquisition of Polder-35/1 (Kumarkhali, Rayenda &amp; Saronkhola mouza). U/S-4 has been served only for Saronkhola mouza (6.93 ha) as per LA Act. 2017. Issuance of notices U/S-4 of two mouzas (Kumarkhali &amp; Rayenda) is under process.</li> <li>DLAC has approved 0.68 ha land for acquisition under Polder 35/3 on 29 February 2020 for acquisition and Issuance of notices U/S-4 is under process.</li> </ul>					
L	AP					

CEIP-1 Progress Report No. 58 – February 2020 Page 10 of 123



No.	Item	Key Achievements during the month – Package-1
		• Social team is trying their best to be completed soon of reconnaissance field visit for pending 0.58 ha land for Polder-32 and keeping connection with the DC Office, Khulna.
		<ul> <li>As of February 2020, DC office Khulna &amp; Bagerhat has paid a total BDT 6745.93 lac against 2698 nos. of awardees among Titled EPs (811 nos. of Polder-32, 403 nos. of Polder-33, 965 nos. of Polder-35/1, 409 nos. of Polder-35/3 &amp; 110 nos. of Newly Land acquisition at Banishanta mouza at Polder-33). Total 110 nos. of titled EPs have been paid CUL in February 2020.</li> </ul>
7	Relocation	About 98.69% of paid EPs have already been relocated. 53.22% EPs have relocated on their own land; 12% on newly purchased land; 17.18% EP has replaced to their relatives or others' land; 12.44% have relocated temporarily at nearby area; about 1.31% of the paid EPs are yet to be relocated from the ROW. About 1.09% & 1.43% have relocated respectively in Market & Group Relocation.
8	Grievances	<ul> <li>167 complaints/grievances have received up to February 2020 by GRC.</li> <li>42 complaints/grievances have been resolved at the entry level, while</li> <li>114 cases have been resolved through investigations and formal hearing by GRC &amp; 11 newly lodged grievances have been trying to resolve in entry level by the GRC. All records of GRC preserved according to the guidelines of RAP policy.</li> </ul>
9	Environment	Monitoring of safeguards measures and compliances is ongoing and amongst others the World Bank environment, health and safeguard mission have visited the project area in October, 2019 and requested to adopt some new EHS compliances, which are being complied by the Contractors under supervision of the project Environmentalists. EHS monthly meetings are held to address the Contractors for compliance of new EHS issues in the light of the issues required by the WB Sr. Environmental Specialist and other EHS requirements according to EAP/C-ESMP.
10	Value of Physical Work Done	The total value of physical work done up to February, 2020 is BDT 5,865.56 million and during February, 2020 is BDT 130.67 million.
11	Finance	Total expenditure incurred up to IPC-21 is <b>BDT 5,296.30 million</b> including Adjustment for Changes in Legislation (VAT & IT) & Adjustment for Changes in Cost. An amount of <b>BDT 637.74 million</b> has been recovered from the advance payment of <b>BDT 660.89</b> <b>million.</b>
12	Contract Administration	The Summary of Zero Cost Variation (up to V.O.04) has been submitted to PMU by the Engineer vide reference.no: RDCOR_BC5883-100_L002391_JHL_MAR dated: 2 <sup>nd</sup> December,2019 as per request of the Project Director vide e-mail of 28 <sup>th</sup> ovember,2019. The Project Director placed the Summary of the Zero Cost Variation along with the Variation Orders (Variation Order No.02 through Variation Order No.04) to the Board for approval by the competent authority. The competent authority has approved the Zero Cost Variation (up to Variation Order No.4) of this contract and that has been informed by the Project Director vide memo no. CEIP-1/W-01/1521 dated:26-12-2019 to the concerned personnel.



## 2.2 Package-2

No.	Item	Key Achievements during the month – Package-2
1	Modelling	Not applicable.
2	Surveys and Design	The pre-sections surveys for the remaining sections of the Polders will be conducted during FY 2019-2020 depending on the availability of land and subsequently shop drawings will be prepared before execution of Physical works. Task force will be included in all survey works.
3	Works	<ul> <li>Construction / Re-sectioning of Embankment: 4.247 Km (F) &amp; 1.155 Km (Partially)</li> <li>Drainage Channel Excavation/Re-excavation: 0.311 km completed,</li> <li>Construction of Drainage Sluices: 35 nos. (Partially)</li> <li>Repair of Drainage Sluices: 2 nos. (Partially),</li> <li>Construction of Flushing Inlets: 21 nos. (Partially)</li> <li>Repair of Flushing Inlets: 0 no. full &amp; 8 nos. (Partially)</li> <li>River Bank Protections: 0.180 Km completed</li> <li>Embankment Slope Protection Work: 0.100 km completed,</li> </ul>
4	Contractor Resources	Contractor has received the full advance payment against the first instalment & had been spent the money to purchase machineries and equipment; Chinese engineers and supporting personnel have mobilized, and the same is true for the recruitment of local labour; The 2 <sup>nd</sup> instalment is using for procurement of construction materials and other field requirements.
5	RAP and status of resettlement Payment	<ul> <li>A total of 6,778 entities have been identified of whom 1,777 entities are titled and 4747 are non-titled on Government land (squatters) which may fluctuate, 135 units are identified as community properties and 119 as other institutions will be affected. A total of 814 tenants have been identified among them 751 are commercial and 63 are residential HHs. Moreover, 328 wage labours have also been identified as affected in commercial premises.</li> <li>The Project Director has approved 4,162 EPs for issuance of ID cards by concern Executive Engineer (Polder 40/2, 1319, Polder-41/1-722, Polder-43/2C-567, Polder- 47/2 -160 and Polder-48-1,394). A total of 2,742 EP ID cards have been issued by the concerned XEN which includes 1,002 nos. of Polder-48, 160 nos. of Polder-47/2, 438 nos. of Polder-43/2C, 406 nos. of Polder-41/1 and 736 nos. of Polder-40/2.</li> <li>BDT 3099.72 lac has been paid to the 2,836 non-titled (squatter) as compensation/resettlement benefits against affected residential and commercial structures.</li> </ul>
6	Preparation of LAP	<ul> <li>158.55 Ha land was programmed for Land Acquisition (LA) in six Polders of Package-2.</li> <li>The land acquisition proposal for six polders under Package -2 has been submitted to concern DC (Pirojpur, Jhalokhathi, Barguna and Patuakhali) for acquisition.</li> <li>139.50 Ha land has been approved by MoL for Polder 39/2C, 40/2, 41/1, 43/2c, 47/2 &amp; 48. BWDB has placed fund against CUL to DC, Barguna for Polder-40/2 and Polder-41/1, DC, Pirojpur &amp; Jhalakhathi for 39/2C, DC, Patuakhali for Polder-48.</li> </ul>

CEIP-1 Progress Report No. 58 - February 2020 Page 12 of 123



No.	Item	Key Achievements during the month – Package-2
		<ul> <li>Possession received a total of 70.40 ha land for Polder 39/2C- 49.53 ha, Polder 40/2- 11.68 ha, Polder 41/1- 8.29, &amp; Polder 48- 0.90 ha.</li> <li>For Polder-39/2C, Notices U/S-7 served for 21 mouzas under Pirojpur district. Dhawa mouza is waiting for serving Notice U/S-7.Notices U/S-7 served for 3 mouzas under Jhalokathi district and 2 mouzas (Chesrirampur &amp; Banai) are waiting for serving notice U/S-7. Fund placed against final estimate to DC Pirojpur for 105.91 ha and DC, Jhalokathi for 10.18 ha.</li> </ul>
		<ul> <li>Proposal of land acquisition of Polder-43/2C against 11 mouzas have been submitted to the DC, Patuakhali. DLAC has approved for nine mouzas of land, remaining two maouzs are under process for approval of DLAC. Proposal of 4 mouzas DC has been to MoL for final approval. MoL has approved one case; one is waiting for approval and two cases returned back to DC for omitting Khal/River category of land from the proposal. Issuances of notices U/S-4 for four mouzas are under process. The total area of Polder 43/2C becomes 17.96 ha.</li> <li>Payment of CUL has been recently started in Polder-39/2C, Polder-40/2, 41/1 &amp; 48 and paid BDT <b>1261.58</b> lac to <b>687</b> APs.</li> </ul>
7	Relocation	<ul> <li>46.05% EPs have relocated on their own land; 12.86% on newly purchased land; 13.07% EPs have relocated to relative's or others' land; 14.06% have relocated temporarily at nearby area; 7.27% of the paid EPs are yet be relocated from the ROW. 6.69% made group relocation.</li> </ul>
8	GRC & FGD	<ul> <li>A total number of 45 complaints/grievances have been received up to February 2020 by GRC. 28 of them have been resolved in the entry level by the field investigation and remaining 17 cases under process for investigation and formal hearing by GRC.</li> <li>Total of 1019 focus group meetings have been held with resolution. Some of the groups have been met twice or more.</li> </ul>
9	Environment	The Contractor is carrying out the EHS compliances, which is improving with time through monitoring and learning. They are improving the EHS compliance in the light of the latest field visit of the World Bank Senior Environmental Specialist. They are also involved in translation of approved EHS risk assessment and C-ESMP into Bangla and Chinese languages for easy understanding for implementation.
10	Value of Physical Work Done	The total value of physical work done up to February, 2020 is BDT 4,906.27 million and during February, 2020 is BDT 387.43 million.
11	Finance	Total expenditure incurred up to IPC-11 is <b>BDT 3,230.17 million</b> including Adjustment for Changes in Cost.
12	Contract Administration	The Variation Order No.1 has been submitted to PMU vide Consultant's reference RDCOR_BC5883-100_L002119_DJK_MAR dated:20 June 2019 due to incorporation of new sizes of CC Blocks for the Slope Protection Work as per approved revised design & drawing. The Variation Order No.02 was submitted to the PMU vide Consultant's reference RDCOR_BC5883-100_L002316_DJK_MAR dated:21 October 2019 due to incorporation of new block size 40cmx40cmx4ocm (f'c=15 Mpa) for hydraulic structures as per approved revised design & drawing. But the Variation Order No.01 & 02 have been returned back


CEIP-1 Progress Report No. 58 – February 2020 Royal HaskoningDHV Enhancing Society Together DevCon Leadeng Teday for Tomerrow

Page 13 of 123





No.	Item	Key Achievements during the month – Package-2
No.		Key Achievements during the month – Package-2 by the Project Director on 13 <sup>th</sup> November,2019 with the advice to combine both the proposed Variation Orders, together into one and may be numbered as Variation Order No.01.This action has been taken due to recently some changes in the revised approved design of Polder No.48. As per advice of the Project Director, the revised Variation Order No.01 has been prepared and submitted to PMU vide Engineer's reference no. RDCOR_BC5883-100_L002438_JHL_MAR dated:5 <sup>th</sup> January,2020. The Project Director also advised to submit a Zero Cost Variation (up to Variation Order No.01) and according to the advice Zero Cost Variation (up to Variation Order No.01) had been prepared and submitted to PMU vide Engineer's reference no. RDCOR_BC5883- 100_L002439_JHL_MAR dated 5 <sup>th</sup> January,2020.The Project Director subsequently sent the Variation Order No.01 to the World Bank for concurrence. The World Bank has reviewed the Variation Order and made some quires for omitting Bill No.12 (Construction of Road Pavement over Embankment and Road Crossing Embankment) and Bill No.13 (Construction of Flood Wall). The Engineer as well as the Project Director responded to these quires, however, the World Bank required more clarifications. Thereafter the Engineer was informed that in the Summary of the discussions of a briefing meeting on CEIP-1 regarding the Implementation Status and it was agreed upon to "Split variation proposal 01 of Works Package-2 excluding Road Pavement over Embankment and Road Crossing Embankment) and Bill No.13 (Construction of Flood Wall) as in the Contract and submitted to PMU vide Engineer's reference no. RDCOR_BC5883- 100_L002499_JHL_MAR dated:4 <sup>th</sup> March,2020.Draft Contract Supplement No.1 of Package-2 was prepared including VAT & IT adjustment for changes in legislation and submitted to PMU vide Engineer's reference no. RDCOR_BC5883-100_L002324_JHL_MAR dated:23 <sup>rd</sup> October,2019. That was sent to the Board by the PMU for approval after getting concurrence from the World Ba





### 2.3 Package-3

No.	Item	Key Achievements during the Month – Package-3
1	Mathematical Modelling	Mathematical modelling for design parameters of 7 Polders of Package- 3 were completed in the month of February 2018 and sent to the Superintending Engineer, Design Circle-5 for review.
2	Surveys and Design	The outcomes of the mathematical modelling are being used as input and boundary conditions for design of the structures under Package-3. The draft detailed design of all the infrastructures like Embankment, Drainage Channels, Drainage Regulators, Flushing Regulators, Slope Protection works, Bank Protections works and Repairing of Drainage Regulators etc were submitted to the concerned design office of BWDB within June, 2019. Among them the design of Embankment of 7 (Seven) Polders and design of 10 drainage Regulators have been approved by the Design Circle-5. The design of the remaining infrastructures is under process of approval by the concerned Design office.
3	Bid Documents	The Draft Bidding Documents has been prepared and submitted to PMU vide Consultant's reference: RDCOR-BE5883-100-L002255_MHR_MAR dated: 17 <sup>th</sup> October, 2019.
4	RAP	<ul> <li>Following the accomplishment of the map of alignment fixing by the Engineering Team of DDCS &amp; PMS Consultant, the LAP/RAP team has completed the Households (HHs) numbering and Inventory of Losses (IoL) survey in all 7 Polders under Package-3 of CEIP-1.</li> <li>A draft RAP has been prepared and submitted to World Bank. Now, preparation of the draft RAP following the WB comments and LA Act, 2017.</li> <li>A total of 20 Community/Stakeholder Consultation meeting were held at 15 different venues of the Polders. Draft RAP has been prepared.</li> </ul>
5	LAP	LAP/RAP team has submitted the draft LAP for all Polders to XEN, CEIP-1 Khulna and PD office for checking & verifying as per Terms of Reference (TOR) of Acquisition & Requisition of Immovable Property Act 2017. But as per latest decision, the LAP has to be revised based on the revised LAP to be prepared by providing crest width of embankment 6.00m instead of 4.50 m.
6	Environment	EIAs/EMPs of all the 7 Polders of Package-3 have been submitted in August 2019 along with the responses of the World Bank's comments. the World Bank provided some more comments on the EIA/EMP reports submitted by the PMU which is being addressed by the consultants. The PMU prepared the responses of WB comments on Polder 14/1 by first week of January, 2020 and submitted to International Panel of Expert (IPOE), Environment as desired by the World Bank for approval, which will be followed in the remaining 6 EIA reports subject to the WB approval.

## 2.4 DDCS&PMS Consultancy Services

No.	Item	Key Achievements upto this Month - Consultant
1	Construction Supervision Systems/Tools	Package-1 physical progress is 84.04% (4 Polders). Package-2 physical progress is 48.13% (6 Polders). Package-3 no contract, hence no site works (7 Polders).

CEIP-1 Progress Report No. 58 - February 2020 Royal HaskoningDHy Enhancing Society Together Leadeng Teday for Temerrew

# **3. Project Progress**

# 3.1 Task A: Review and updated the designs budding documents and related environmental and social plans (EIAs, EMPs and RAPs) already prepared,

#### 3.1.1 Review and update of Design of Package-1

The Detailed Design of Drainage Cum Flushing (D/S) Sluice, Flushing cum Drainage Sluice (F/S), Construction/Re-sectioning of Embankment, Excavation/Re-excavation of Drainage Channels, River Bank Protection, Slope Protection and Construction of Closure Dam were Completed and approved by the Competent Authority. The approved designs were reviewed and updated at the time of commencement of Implementation of the Civil Works.

#### 3.1.2 Bid Documents of Package-1

The Bid Documents covering all the activities mentioned above were completed and approved by the competent authority based on which the tender of Package-1 was floated and finalized and subsequently, the Contract was awarded to the lowest bidder. Detailed information below:

Date of Bidding	:	10 March, 2015
Notice of award	:	21 September, 2015
Signing of Contract	:	1 November, 2015
Commencement of Works	:	26 January,2016
Original Target for completion	:	25 January, 2019
Revised Target for completion	:	Polder-32 & 35/1: 30 June,2020 Polder-33: 31 <sup>st</sup> March, 2020 Polder-35/3: 30 June, 2019
Contract Value	:	BDT: 6,969,113,205.00
Contract Supplement No.01	:	BDT: 7,243,662,887.49

#### 3.1.3 RAP Implementation Package-1

#### 3.1.3.1 Implementation Activities

RAP Implementation for Polders-32, 33, 35/1 and 35/3 under Package-1 is going on. Individual entitlement has been calculated based on Inventory of Losses (IoL) survey and as per PAVC recommended rate of the structures and other assets. A total of **6,127** entities (residential HHs, commercial premises and common property structures) were identified during updating of Inventory of Losses (IoL) in March-October 2015 of whom 820 on private land (titled) and 4,633 on government land non-titled EPs (Squatters). Among 4,633 EPs, 448 tenants and 226 wage labourers were identified.

Due to the changes/adjustments of the alignment and Joint Verification Survey (JVS) conducted by respective DC offices, the total numbers of entities have been changed. As a result, some non-titled EPs became titled EPs on account of JVS by DC office and some EPs were added or deducted on account of changes/adjustments of the alignment of embankment, changing location of DS, VP Land and including dockyards labourers as non-titled EPs. The total of entities as of February 2020 stands at **5,365** of whom **4,637 non-titled (Squatters)**, **448 tenants** and **280** as **wage labourers**. 03 newly EPs have been added for VP land. Payment of compensation, grants and resettlement benefits for four Polders under Package-1 was started in June 2016. As of February 2020, a total of **BDT 5984.36 in Lac** has been paid to the **4,054** non-titled EPs (squatters), including 54 numbers wedge labours **27** nos. for social forestry and



**51** electric poles as compensation, grants and resettlement benefits against their affected residential, fish gher, commercial, tress and common structures of Package-1. The total payment of resettlement benefit is BDT **6014.19 lac**. The Polder-wise non-titled EPs and payment of compensation as resettlement benefit is reflected in **Table 3-1** below:

Polder	Non-titled (Squatters)	Paid Squatters	Tenants	Paid Tenant	Wage Labourers	Paid wage labor	Total entities	Total Paid EPs	Amount paid in BDT (Lac)
1	2	3	4	5	6	7	(2+4+6) =8	(3+5+7) =9	10
32	1260	1257	86	0	23	0	1,369	1,260	1,588.13
33	1470	1210	157	0	75	0	1,702	1,210	1,741.26
35/1	1624	1268	196	0	171	54	1,991	1,322	2,257.97
35/3	283	262	09	0	11	0	303	262	397.00
Total	4637	3997	448	0	280	54	5,365	4,054	5,984.36
	Paid for Social Forestry for 27 unit in 33 & 35/3							27	16.12
	Paid for Electric Pole for 48 Unit in 33, 35/1 & 35/3							51	13.71
	Grand Total=								6,014.19

Table 3-1: Updated numbers of Non-titled entities up to February, 2020

#### **3.1.3.2 Payment of Compensation under Law (CUL)**

The payment of compensation under Law (CUL) to the Titled EPs is going on by DC office both Khulna & Bagerhat. As of February 2020, DC office Khulna & Bagerhat has paid a total BDT **6,745.93** lac against **2,698 nos**. of awardees among Titled EPs (811 nos. of Polder-32, 403 nos. of Polder-33, 965 nos. of Polder-35/1, 409 nos. of Polder-35/3 & 110 nos. of Newly Land acquisition at Banishanta mouza at Polder-33). **110 nos. of EPs have been paid under the CUL has been made in February 2020.** As the continuous process BWDB and the social team is keeping contract with the concern DC office for expediting the CUL payment and holding meeting regularly. The progress of payment of compensation under law (CUL) is shown in Table 3-2:

Polder No.	Total Awardees	No of awardees applied to DC	Total estimated amount of CUL (BDT) Lac	No. of Paid awardees	Nos. of payment cheque distributed by DC	Total paid Amount in BDT Lac	Progress (%)
1	2	3	4	5	6	7	8
32	3,003	2,086	1,615.37	811	474	1,157.87	71.68

1,317

1,087

489

4,979

110

5,089

770.04

4,525.92

1,510.51

8,421.84

913.47

9,335.31

403

965

409

2,588

110

2,698

205

809

324

1812

67

1879

597.96

3,436.79

1,095.66

6,288.28

457.65

6,745.93

77.65

75.94

72.54

74.67

50.10

72.26

2,066

1,087

489

6,645

142

6,787

33

35/1

35/3

Total (Except Banishanta)=A

Newly Land acquisition at

Banishanta mouza at Polder 33 =B Grand Total(A+B)=

Table 3-2: Polder- wise payment made by DCs Khulna & Bagerhat till February, 2020



#### 3.1.3.3 Physical progress in Payment of compensation under law (CUL)

The payment has been made for **1,273** residential structures against target of **1,611**, paid for 79 nos. commercial structures out of 79 and paid for 1,285 nos. of land awardees out of 5.097. Payment made for total 110 nos, titled EPs during the month of February 2020. The Polder wise progress has stated in the following Table 3-3.

	No. o	f Titled EPs (A	;)	Polder Wise Payment Summary (Awardees)				
Polder No.	Residence	Commercial	Land	Total	Paid for residence	Paid for commercial structure	Paid for land	Total Paid
1	2	3	4	5	6	7	8	(6+7+8)=9
32	397	14	2,592	3,003	304	14	493	811
33	185	32	1,849	2,066	134	32	237	403
35/1	729	15	343	1,087	616	15	334	965
35/3	234	6	249	489	228	6	175	409
Total (Except Banishanta) =A	1,545	67	5,033	6,645	1282	67	1,239	2,588
Newly Land acquisition at Banishanta mouza at Polder 33 = B	66	12	64	142	52	12	46	110
Grand Total(A+B) =	1,611	79	5,097	6,787	1,334	79	1,285	2,698

Table 3-3: Substantial progress report in payment of compensation under law till February, 2020

#### 3.1.3.4 Relocation Status and Assessment of Relocation in Package-1

Following the payment of compensation against the First to Thirteen indents, the affected people started relocating their structures by their own choice. It was disseminated to the people that if the affected people show their willingness to group relocation, the project will provide necessary civic amenities like construct entrance way to the resident, sanitation, tube well etc. BWDB, DDCS&PMS Consultant have been encouraging the EPs for group relocation so that there will be little chance to come back on the embankment. But in most cases, the affected people prefer individual relocation. Self-relocation has been started but the pace is very slow. Hopefully it will drive very swiftly within few days. A good number (53 nos.) of EPs from the total 53 nos. have not been relocated yet in Polder 33 situated in Laodobe Bazar. Concerned PAVC is looking for a suitable place to improve the market relocation. Point to be mentioned here is that the construction work of the chainage is ongoing. The social team is trying to arrange group relocation.

Table 3-4: Update Relocation	Status as of February, 20	20
------------------------------	---------------------------	----

	Number of squatters relocated by Polders							
Status of relocation	Polder 32	Polder 33	Polder 35/1	Polder 35/3	Total	Progress (in %)		
Relocated on own land	672	722	629	133	2,156	53.22		
Relocated on purchased land	97	72	272	45	486	12.00		
Relocated on relative & other's land	245	173	213	65	696	17.18		
Relocated Temporarily at nearby area (Govt. Land)	208	190	104	2	504	12.44		
Total Relocated-A	1,222	1,157	1,218	245	3,842	94.84		
Not yet relocated	0	53	0	0	53	1.31		
Market Relocation	6	0	21	17	44	1.09		
Group Relocation	29	0	29	0	58	1.43		
Total Relocation-B	35	53	50	17	155	3.83		
Wage Labour Relocation*(Not Yet)	0	0	54	0	54	1.33		
Total Relocation-C	0	0	54	0	54	1.33		
Total Relocation target (A+B+C) =	1,257	1,210	1,322	262	4,051	100		

Devion

CEIP-1 Progress Report No. 58 – February 2020

Roval

HaskoningDHV

Page 18 of 123





#### 3.1.4 Status of Physical and Commercial Displacement/Relocation (Non-titled)

The status of Physical displacement and Economical displacement (Relocation) of Package-1 for four Polders are given as follows:

SI. No	Polder No.	Physical Displacement	Economical/Commercial Displacement	Status of changed occupations	Total Displacement
1	32	870	387	0	1,257
2	33	871	339	0	1,210
3	35/1	905	363	54	1,322
4	35/3	151	111	0	262
	Total=	2,797	1,200	54	4,051

Table 3-5: Physical and Economical displacement (non-titled) of Package-1

# 3.1.5 Relocation Status of Physical Displaced household (Non-titled) in Package-1

It is evident from the majority of the displaced people **56.70%** relocated to self-managed land. It is very important that **14.70%** people have been settled in purchased land and hope the group will be sustained. Group Relocation **3.18%** has been relocated.

	Number of squatters relocated by Polders							
Status of relocation	Polder 32	Polder 33	Polder 35/1	Polder 35/3	Total Physical Displacement	Progress (in %)		
Relocated on own land	467	540	481	98	1,586	56.70		
Relocated on purchased land	88	38	243	42	411	14.70		
Relocated on relative & other's land	175	136	152	10	473	16.91		
Relocated Temporarily at nearby area (Govt. Land)	111	126	0	1	238	8.51		
Not yet relocated	0	0	0	0	0	0.00		
Group Relocation	29	31	29	0	89	3.18		
Total =	870	871	905	151	2797	100		

 Table 3-6: Relocation Status of Residence (Physical Displacement) in Package-1

#### **3.1.6 Relocation Economically Displacement in Package-1**

The relocation status of Economical/Commercial displacement of 4 Polders under Package-1 is shown below:

Table 3-7. 9	Status Relocation	Status of	Economical	Displacement	(non_titled)
Table 5-7: 3	Status Reiocation	Status of	ECONOMICAL	Displacement	non-uueu)

	Number of squatters relocated by polders							
Status of relocation	Polder 32	Polder 33	Polder 35/1	Polder 35/3	Total Economically Displacement	Progress (in %)		
Relocated on own land	205	189	148	35	577	48.08		
Relocated on purchased land	9	9	29	3	50	4.17		
Relocated on relative & other's land	77	40	61	55	233	17.75		
Relocated Temporarily at nearby area (Govt. Land)	96	77	104	1	278	22.67		
Not yet relocated	0	24	0	0	24	4.17		
Market Relocation/Group Relocation	-	-	21	17	38	3.17		
Total =	387	339	363	111	1,200	100		



#### 3.1.7 Progress in relocation of the Titled Affected households in package-1

The relocation so far made for the titled affected households those of who were compensated under law are stated in the following table. The progress in relocation reveals that **1,334** residential have relocated out of **1,334** where progress for the month of February 2020 is **73** and **79** commercial structures relocated out of target **79**. The Polder wise progress has stated in the following Table-3-8.

Table 3-8: Polder wise Number of relocated of Titled EP (Residence and Commercial Awardees)
compensation under law

Number of relocated Residence and Commercial Titled EPs (Awardees) polders							
Polder No.	Residence Payment	Relocated	Commercial Payment	Relocated			
32	304	304	14	14			
33	134	134	32	32			
35/1	616	616	15	15			
35/3	228	228	6	6			
Total (Except Banishanta) = A	1,282	1,282	67	67			
Newly Land acquisition at Banishanta mouza at Polder 33 = B	52	52	12	12			
Grand Total (A+B) =	1,334	1,334	79	79			

This percentage of relocation is increasing gradually. The APs are interested for self-relocation individually. The LAP/RAP field staffs have been monitoring closely the relocation progress and recording status before and after relocation. Some practical examples of self-relocation is shown below:



Figure 3-1: HH 952 Before relocation of Polder-32



Figure 3-3: HH 510 Before relocation of Polder-33



HHs ID 952 Resident Structure After Relocation Polder No. 32



Figure 3-4: HH 510 After relocation of Polder-33



#### **Group Relocation**

One Group Relocation is taken place at Uttar Kamarkholain Polder-32. The relocation site is named as CEIP Village at Uttar Kamarkhola near BWDB office. LAP/RAP team is continuing effort for convincing and motivating APs for more group relocation in other places in four Polders under Package-1. Another group relocation made in Polder 33 named Chunkuri Dangapara CEIP-1 Village comprises a total 22 EPs made the Village example of which are shown below.



Figure 3-5: Group Relocation site: Meeting at CEIP Village, Uttar Kamarkhola under Polder-32



Figure 3-6: Group Relocation site: Nolian Dakkhin Para CEIP Village under Polder-32



Figure 3-7: Group Relocation site: Chunkuri (Dangapara) CEIP-1 Resettlement Village under Polder-33



Figure 3-8: Group Relocation site at Jhilbunia of Polder 35/1



Figure 3-9: Group Relocation site at Khontakata of Polder 35/1



#### **Business/Market Relocation of Package-1**

Some businessmen / shopkeepers have relocated their commercial structures by themselves. Some of them have already been selected the relocation spots/location and hope that they will shift soon. Two Bazars (Mollikerber Madrasha Bazar in Polder 35/3 & Terabeka Bazar in 35/1) have been identified for relocation and LAP/RAP team is continuing motivational effort in these areas. Progress made for June 2019 describes that another market relocation caused to happen at Joynagar Bangar at Polder 32 comprises 6 shopkeepers has made group market relocation.

Since most of the squatters are landless and some of them have arable land only which is not suitable for living. So, squatters are encouraged for purchasing of land with the compensation they are provided. It is also evident that the compensation for structure has been adequately assessed and affected people are apparently satisfied with the compensation amount they get.

Business owners are encouraged for relocating their business concerns in a cluster market at the locations nearby of the affected market. The following photographs shows the new market locations.



Figure 3-10: Relocation site at Mollikerber Madrasha Bazar in Polder-35/3





Figure 3-11: Market Relocation for Joynagar Bazar at Polder 32



Figure 3-12: Market Relocation for Anando Bazar, Razapur at Polder 35/1



#### 3.1.8 Grievance Redress Mechanism (GRM)

A total **15** Grievance Redress Committees (GRC) have been formed (**1 for each Union**) in four Polders under Package-1 with the representatives of BWDB, Union Parishad, Educational Institution, PAPs, Women representatives and LAP/RAP team. The organogram of GRC is given as follows:

Concern Executive Engineer, BWDB,	Convenor
UP Representative	Member
Representative of Educational Institution	Member
Representative of Women Local Group	Member
Representative of PAP Group	Member
Representative of IA/LAP-RAP Team	Member Secretary

Table 3-9: Organogram of	f GRC
--------------------------	-------

A total number of **167 complaints/grievances** have been received up to February 2020 by GRC in package-1. Among those, **42 cases** have been resolved at the entry level, **114 cases** have been resolved through investigation and formal hearing by GRC. It is to be mentioned here that a total of **11** newly lodged grievances have been trying to resolve in entry level by the GRC and necessary actions are continuing by the Member Secretary/ LAP/RAP team and the convener of the GRC.

SL No.	District	Polder No.	Total Complaints/cases	Resolved at entry level	Resolved by GRC	Newly lodged Grievances
1	Khulna	32	56	19	29	8
2	Khulna	33	15	8	6	1
3	Bagerhat	35/1	28	8	19	1
4	Bagerhat	35/3	68	7	60	1
		Total =	167	42	114	11

BWDB and RAP team maintain records in detail about the complaints, procedures and the resolutions adopted in a register including intake register, resolution register and closing register followed by the policy of the RAP. Information to be noted here that some EPs are lodging the court case will fully and LAP/RAP team have been working for resolving the cases i.e. collection of court case paper from the court, purchasing the advocates copy, answering the court hearing, cooperate the advocates by providing the required information etc. The LAP/RAP team is soliciting the cooperation and support from the concern office. Hence the team is trying to resolve the matter with the XEN.

#### **3.1.9 Consultation and Participation (Citizen Engagement)**

Consultation meetings are the best resolutions to bridge the gap between the APs and the primary stakeholders of the project (donors, acquiring and requiring bodies, implementing agencies etc.). Project beneficiaries and affected communities can participate directly in consultation meetings.

Regard to consultation meeting on social issues, consultation meetings as per need have been conducting by the DDCS&PMS Consultants along with the PMU experts. For example, similar consultations were organized in four Polders under Package-1 in October 2018 too which reported in this monthly progress report. The main objectives of those consultations were as follows:

- > Spot resolutions for removable of obstacles to start or run construction/civil works;
- To identify the challenges faced by the titled EPs to receive the compensation from the concerned DC offices against acquired properties;



- > To provide more clarification about the submission of necessary papers document required to submit the DC offices for receiving the compensation money;
- To find the solutions and provide proper guidelines and assistance for preparing the required documents;
- To help the Titled EPs and concerned DC offices to expedite the compensation procedures;  $\triangleright$
- To build awareness about Environment and Social Safeguard Issues of CEIP-1 project;
- To cooperate DC office and titled Eps;
- > For reducing the hassle and tiresome of the affected EPs for receiving the compensation, the concern DC office has brought to the village for giving compensation by the cooperation of BWDB, DDCS & PMS Consultant, LAP/RAP team. (Photo attached). It is also expedite the CUL Payment by hearing all grievance & complaint.



হস্তান্ধব

Figure 3-13: CUL Payment Photo of Khulna DC Office at Polder-32.

Figure 3-14: CUL Payment Photo of Khulna DC Office at Polder-32.



Figure 3-15: CUL Payment Photo of Khulna DC Figure 3-16: CUL Payment Photo of Office at Polder-33.

Khulna DC Office at Polder-33.

During the month, numerous informal consultation meetings were held among DDCS & PMS Consultants, LAP/RAP Team, BWDB local affected beneficiaries and local government representatives both in Package-1 and Package-2.

#### 3.1.10 Status of Land Acquisition of Package-1

The possession of land 119.91 ha has been received for Polder-32, 33, 35/1 and 35/3. An additional Land Acquisition Plan (LAP) was submitted to the DC, Khulna & Bagerhat under Polder-32 against one mouza (0.58 ha), Polder 35/1 against three mouza -11.12 ha (Kumarkhali-1.62 ha, Rayenda-2.57 ha & Sharankhola Mouza-6.93 ha) & Polder-35/3 against one mouza (0.68 ha) land. A total of 12.38 ha lands are pending for procession received of (0.85 ha) for Polder no. 32 which Waiting for reconnaissance field visit, (11.12 ha) for Polder no. 35/1 against three mouza for (Saronkhola-6.93 ha) notices U/S-4 has been served Sharankhola and Waiting for sending to MOL for final approval & remaining two mouzas (Rayenda-2.57 & Kumarkhali-1.62) which Waiting for issuance of notices U/S-4 & (0.68 ha) for Polder no. 35/3 which Waiting for issuance of notices U/S-4. Status of land acquisition for four Polders under Package-1 is shown in Table 3-11.



#### 3.1.11 Land Acquisition for Package-2

The land acquisition proposal for six polders under Package-2 has been submitted to concern DC (Perojpur, Jhalokathi, Barguna and Patuakhali) for acquisition. In the meantime, 139.50 ha land has been approved by MoL for polder 39/2C, 40/2, 41/1, 47/2 & 48. BWDB has placed fund against CUL to DC, Barguna for Polder-40/2 and Polder-41/1, DC, Pirojpur & Jhalakhathi for 39/2C, DC, Patuakhali for Polder-48. In Polder- 43/2C, total 11 mouza have been submitted to the DC office, Patuakhali. Among those notices U/S-4 have been issued against 5 (five) Mouza (Golkhali, Purbo golkhali, Kalirchar, Char horidevpur, Sohorirnirchar). 4 (Four) of those have been sent to the MoL for final approval. Remaining Land acquisition proposal for 6 (Six) mouzas have been returned to BWDB by DC for necessary correction, BWDB resubmitted the proposal for six mouzas to DC office, Patuakhali. For Polder-39/2C, Notices U/S-7 has been served for 21 mouzas (total 22 mouzas) under Pirojpur district and CUL payment is ongoing. Issuance of notices U/S-7 served for three mouzas, two under process in Jhalokathi district. The status of land acquisition for Package-2 is furnished in the following Table 3-12.

			Program	Proposal	Approve	ed (ha)	Possession	Pendin	g (ha)	Fund	Payment of	
SL No	Polder no.	District	for L.A. (ha)	submitted to DC (ha)	DLAC	MoL	received(h a/date)	DC	MoL	placed BDT in Lac	CUL by DC in BDT Lac	Remarks
1	32	Khulna	51.23	51.23	50.65	50.65	50.65 (26.09.17)	0.58	-	1615.37	1157.87 (71.68%)	Social team is trying their best to be completed soon of Reconnaissance field visit for pending 0.85 ha land for Polder 32 and keeping connection with the DC office. Khulna to expedite payment of CUL.
2	33	Khulna	10.94	10.94	10.94	10.94	10.94 (27.09.17)	-	-	770.04	597.96 (77.65%)	Persuasion is going on APs & Dc's office to expedite the CUL payment.
2	55	Kituma	3.34	3.34	3.34	3.34	3.34 (23/09/19)	-	-	913.47	457.65 (50.10%)	Persuasion is going on APs & Dc's office to expedite the CUL payment.
3	35/1	Bagerhat	41.29	41.29	41.29	30.17	30.17 (22.03.18)	11.12	-	4525.92	3,436.79 (75.94%)	Persuasion going on with APs to expedite the CUL payment. Necessary activities are going on for three mouzas by the DC office on the newly proposed lands (11.12 ha). Notices U/S-4 has been served Sharankhola mouza (6.93 ha) and Waiting for sending to MOL for final approval & remaining two mouzas (Rayenda-2.57 & Kumarkhali-1.62) which Waiting for issuance of notices U/S-4.
4	35/3	Bagerhat	25.49	25.49	25.49	24.81	24.81 (08.11.17)	0.68	-	1510.51	1,095.66 (72.54%)	Persuasion is going on APs & Dc's office to expedite the CUL payment. DLAC has approved on 30 February 2020 for acquisition and Issuance of notices U/S-4 is under process.
	Sub-Total =		132.29	132.29	131.71	119.91	119.91	12.38		9335.31	6745.93 (72.26%)	

Table 3-11: Status of land acquisition for four Polders under Package-1



			Program	Proposal	Approv	ved (ha)	Possession	Pending		Fund	Payment of CUL by	
SL No	Polder no.	District	for L.A. (ha)	submitted to DC (ha)	DLAC	MoL	received(h a)	DC	MoL	placed BDT in Lac	DC in BDT Lac	Remarks
1	2	3	4	5	6	7	8	9	10	11	12	13
1	39/2C	Perojpur& Jhalokathi	116.09	116.09	116.09	116.09	49.53	66.56		10052.33	372.72 (3.71%)	Approved by MoL on 06.12.2017. Issuance of Notice u/s-7 served and CUL Payment is ongoing (Pirojpur District. Fund placed to DC against CUL.
2	40/2	Barguna	12.45	12.45	12.45	11.68	11.68	0.77	-	879.92	551.77 (62.71%)	Approved by MoL on 13.03.2018 remain 0.77 ha pending for court case. Allland handed over by DC to BWDB except Court Case portion (0.77 ha). CUL payment is ongoing.
3	41/1	Barguna	8.41	8.41	8.29	8.29	8.29	0.12	-	444.52	274.53 (61.76%)	Approved by MoL on 13.03.2018, All land handed over by DC to BWDB.
4	43/2C	Patuakhali	17.96	17.96	13.74	0.06		13.88	4.08			DLAC completed 14.03.2018 & 10.09.18. Among total 11 mouzas, issuance of notices U/S-4 have been completed issued against 5 (five) Mouza. 4 (Four) of them sent to the MoLfor final approved and one is under process. Remaining 6 (Six) mouza have been returned for necessary correction and all of them resubmitted to DC office by BWDB.
5	47/2	Patuakhali	2.57	2.57	2.57	2.31		2.57	-			Approved by MoL on 05/04/2018. Notice U/S-6 is completed and Preparation of estimate is under process. All kinds of rate (PWD, DoF) have sent to the DC office. Resent submit 0.26(ha).
6	48	Patuakhali	1.07	1.07	1.07	1.07	0.90	0.17	-	341.54	62.56 (18.32%)	Approved by MoL on 9/7/18. 0.90 (ha) DC Payment is ongoing. Possession 0.90 (ha) Handed over by DC to BWDB. Approval DLAC 0.17 on 05/08/2019 (New proposal).
	Total= 158.55 158.55				154.21	139.50	70.40	84.07	4.08	11718.31	1261.58 (10.77%)	

Table 3-12: Status of land acquisition for Package-2



#### 3.1.12 Updating of RAP for Package-2

#### 3.1.13 Preparatory Activities

The RAP for Package-2 was prepared and cleared by WB in March 2017, later on updated to incorporating some changes of land acquisition and resettlement issues. This updated RAP-2 was cleared by World Bank in December, 2018. As per updated a total of 6,778 entities have been identified of whom 1,777 entities are titled and 4,747 are non-titled on Government land (squatters) which may fluctuate, 135 units are identified as community properties and 119 as other institutions will be affected. A total of 814 tenants have been identified among them 751 are commercial and 63 are residential HHs. Moreover, 328 wage labours have also been identified as affected in commercial premises. The Polder wise number of Entitled persons is shown Table 3-13 below:

	Land under	Nos	. of Squatters		Tena	Wage			
Polder No.	private ownership	Commercial	nercial Residential		Commercial	Residential	Total	labours (GoB) land	
1	2	3	4	5=(3+4)	6	7	8=(6+7)	9	
39/2C	1,489	37	15	52	21	06	27	11	
40/2	156	705	1040	1,745	381	17	398	95	
41/1	37	377	467	844	64	04	68	12	
43/2C	77	278	258	536	106	09	115	24	
47/2	17	70	131	201	08	00	08	01	
48	01	593	776	1369	171	27	198	185	
Total=	1,777	2060	2,687	4,747	751	63	814	328	

Table 3-13:	Polder-wise	numbers of	Entitled	Persons
10010 0 101	rolaci wise	numbers of	Entrea	1 01 30113

Source: Updated IoL (June 2016 – February, 2020)

#### 3.1.14 Implementation RAP for Package-2

Necessary papers and documents such as Bank Account deposit slip, photocopy of national ID cards etc. have been collected from the Non-Titled EPs. ID Cards are being prepared for non-tiled EPs (squatters, tenants, wage labourers). The tenants and wage labours are not included in the current EP list. The Polder-wise status of ID cards is shown in Table 3-14 below;

Table 3-14: Status of ID card preparation for Implementation in Package-2

Polder Nos.	Number of Non-Titled EPs.	Number of Photograph taken of the EPs.	Number of Accounts opened with Bank	Number of National ID cards procured	Number of EP ID Cards prepared	Nos. of ID card issued by XEN
39/2C	52	50	50	50	50	50
40/2	1,745	1,666	1,666	1,666	1,666	1,666
41/1	844	802	802	802	802	802
43/2C	536	567	567	567	567	567
47/2	201	160	160	160	160	160
48	1,369	1,369	1,369	1,369	1,369	1,369
Total=	4,747	4,614	4,614	4,614	4,614	4,614

Source: MIS and field-level information



## 3.1.15 Payment of Compensation / Resettlement Benefits for Package-2

Payment for Compensation and resettlement benefits for non-titled EPs (Squatters) has been started from October 2018. A total of 2,848 EPs have been prepared for payment of compensation/Resettlement benefits according to the policy of Resettlement Action Plan (RAP) and 2836 EPs have been paid amounting BDT 3099.72 lac. Out of 2848 Cheques, 09 numbers cancelled. Now number of payment Cheques 2,836 and 03 numbers are pending. The detail of the issue is shown in below:

SI No	Polder No.	Non-titled (Squatter)	Tenants	Wage labours	Total Paid Non- titled EPs	Paid Amount (BDT Lac)
1	39/2C	52	27	11	-	-
2	40/2	1,745	398	95	747	746.67
3	41/1	844	68	12	471	599.22
4	43/2C	536	115	24	458	536.58
5	47/2	201	08	01	160	155.87
6	48	1,369	198	185	1000	1,061.38
	Total =	4,747	814	328	2836	3,099.72

Table 3-15.	Daymont of	Resettlement	Ronofit to	causttor in	nackado-2
	rayment or	Resettiennent	Denenic to	Squatter III	package-z

## 3.1.16 Payment of Compensation under Law (CUL), Package-2

The payment of compensation has been started under Law (CUL) to the Titled EPs is going on by DC office both Braguna and Patuakhali Districts. As of February 2020, DC office Barguna and Patuakhali has paid a total BDT 1261.58 lac against 687 nos. of awardees among Titled EPs (19 nos. of Polder-39/2C, (400 nos. of Polder-40/2, 264 nos. of Polder-41/1 & 04 nos. of Polder-48). 08 nos. of EPs have been paid under the CUL in February 2020. As the continuous process, the social team is keeping connect with the concern DC Office for expediting the CUL payment and holding meeting regularly.

Table 3-16: Polder- wise payment made by DCs (Patuakhali & Barguna) till February, 2020.

	Payment made										
SL No.	Polder No.	District	Total No. of Awardees	No of awardees applied to DC to get CUL	Total estimated amount (BDT Lac)	No. of awardees paid	Cheque distribution	Amount in BDT Lac			
1	2	3	4	5	6	7	8	9			
1	39/2C	Pirojpur, Jhalokathi district	1,5890	4,508	10,052.33	19	8	372.72 (3.71%)			
2	40/2	Barguna	793	541	879.92	400	276	551.77 (62.71%)			
3	41/1	Barguna	548	362	444.52	264	155	274.53 (61.76%)			
4	43/2C	-	-	-	-	-	-	-			
5	47/2	-	-	-	-	-	-	-			
6	48	Patuakhali	26	12	341.54	04	04	62.56 (18.32%)			
Total=			1,7257	5,423	11,718.31	687	443	1,261.58 (10.77%)			

CEIP-1 Progress Report No. 58 – February 2020

Royal

laskoningDHV

Page 29 of 123





## 3.1.17 Relocation Status of Package-2 after compensation payment of First Indent

Following the payment of compensation against the 1<sup>st</sup> to 3<sup>rd</sup> indents the affected people started relocating their structures by their own choice. It was disseminated to the people that if the affected people show their willingness for group relocation, the project will provide some support through civic amenities like construct entrance way, sanitary latrines and tube well etc. BWDB concern and DDCS & PMS Consultants have been encouraging the AP for group relocation so that there will be little chance to come back on the embankment. But in most cases, the affected people have been showing different opinions for individual relocation instead of group relocation. *The progress has shown that a total 2392 have relocated till February 2020.* Cluster relocation made by 133 EPs comprises in the 5 different places (3 in Pochim Kuakata and 2 in Khajura) in Polder-48 and 4 different places of Polder-41/1.The status of relocation has given below in Table 3-17 after the first indent payment made:

	Number of squatters relocated by Polders								
Status of Relocation	Polder 40/2	Polder 41/1	Polder 43/2C	Polder 47/2	Polder 48	Total	%		
Relocated on own land	392	169	253	98	320	1232	44.44		
Relocated on purchased land	44	68	29	5	131	277	9.99		
Relocated on relative & other's land	124	59	92	3	120	398	14.36		
Relocated Temporarily at nearby area (Govt. Land)	84	88	56	49	208	485	17.50		
Total Relocated-A =	644	384	430	155	779	2392	86.29		
Not yet relocated	89	24	30	5	99	247	8.91		
Market Relocation	0	0	0	0	0	0	0.00		
Group Relocation	5	4	0	0	124	133	4.80		
Total Relocation-B =	94	28	30	5	223	380	13.71		
Total Relocation target (A+B) =	738	412	460	160	1002	2772	100		

\*It is noted that the percentage of the group relocation has been decreased (6.84%) due to increased number of payments.

#### Photos of Group relocation are presented below:



Figure 3-17: Two different Group relocation sites of Poschim Kuakata of Polder 48



Figure 3-18: Khajura village Group relocation of Polder-48

Figure 3-19: Another group of relocation of Pochim Kuakata of Polder 48



HHs ID 771 Resident Structure Before Relocation Figure 3-20: HH 771 before relocation in Polder-40/2



HHs ID 771 Resident Structure After Relocation Figure 3-21: HH 771 after relocation in Polder-40/2



HHs ID 416 Resident Structure Before Relocation Figure 3-22: HH 416 before relocation in Polder-41/1



HHs ID 416 Resident Structure After Relocation Figure 3-23: HH 416 after relocation in Polder-41/1



Figure 3-24: HH 480 Before relocation in Polder-43/2C



HHs ID 480 Resident Structure After Relocation Figure 3-25: HH 480 After relocation in Polder-43/2C



## 3.1.18 Physical and Economical Displacement/Relocation (Non-titled)

The status of Physical displacement and Economical displacement (Relocation) of Package-2 for four Polders are given as follows:

SI. No.	Polder No.	Physical Displacement	Economical Displacement	Total Displacement
1	40/2	611	127	738
2	41/1	281	131	412
3	43/2C	295	165	460
4	47/2	93	67	160
5	48	633	369	1002
	Total =	1,913	859	2,772

Table 3-18: Physical displacement and Economical displacement (non-titled) of Package-2

## 3.1.19Relocation of Physical Displaced household in Package-2

It is evident from the majority of the displaced people (46.05%) relocated to self-managed land. It is very important that 12.86% people have been settled in purchased land and hope the group will be sustained. Only 7.27% people yet to manage any place/land for making shelter/house.

	Number of squatters relocated by Polders							
Status of relocation	Polder 40/2	Polder 41/1	Polder 43/2C	Polder 47/2	Polder 48	Total Physical Displacement	%	
Relocated on own land	345	112	154	58	212	881	46.05	
Relocated on purchased land	40	57	29	3	117	246	12.86	
Relocated on relative & other's land	103	49	65	3	30	250	13.07	
Relocated Temporarily at nearby area (Govt. Land)	71	43	29	27	99	269	14.06	
Not yet relocated	47	16	18	2	56	139	7.27	
Group Relocation	5	4	0	0	119	128	6.69	
Total =	611	281	295	93	633	1913	100	

Table 3-19: Relocation Status of Residence (Physical Displacement) in Package-2

## 3.1.20 Relocation of Economically Displacement in Package-2

The relocation status of Economical/Commercial displacement of 5 Polders under Package-2 is shown below:

Table 3-20: Status	Relocation	Status (	of Economical	Displacement (	(non-titled)
	relocation	Status		Displacement	

	Number of squatters relocated by Polders							
Status of relocation	Polder 40/2	Polder 41/1	Polder 43/2C	Polder 47/2	Polder 48	Total Economical Displacement	%	
Relocated on own land	47	57	99	40	108	351	40.86	
Relocated on purchased land	4	11		2	14	31	3.61	
Relocated on relative & other's land	21	10	27	0	90	148	17.23	
Relocated Temporarily at nearby area (Govt. Land)	13	45	27	22	109	216	25.15	
Not yet relocated	42	8	12	3	43	108	12.57	
Group Relocation	0	0	0	0	5	5	0.58	
Total =	127	131	165	67	369	859	100	



Page 32 of 123



## 3.1.21 Grievance Redress Mechanism (GRM)

A total **21** Grievance Redress Committees (GRC) have been formed (1 for each Union) in six Polders under Package-2 with the representatives of BWDB, Union Parishad, Educational Institution, PAPs, Women representatives and LAP/RAP team. The organogram of GRC is given as follows Table 3-21:

Table 3-21:	Organogram	of GRC
-------------	------------	--------

Concern Executive Engineer, BWDB,	Convenor
UP Representative	Member
Representative of Educational Institution	Member
Representative of Women Local Group	Member
Representative of PAP Group	Member
Representative of IA/LAP-RAP Team	Member Secretary

A total number of 45 complaints/grievances have been received so far up to February, 2020 by GRC. 25 of them have been resolved at the entry and remaining 20 cases are pending for investigation and formal hearing by GRC. Table 3-22 shows the status of complaints/cases received & resolved by GRC.

SL No.	District	Polder no	Total Complaints/cases	Resolved at entry level	Resolved by GRC	Newly lodged Grievances
1	Barguna	40/2	12	02	0	0
2	Barguna	41/1	16	9	0	0
3	Patuakhali	43/2C	17	17	0	0
4	Kalapara	47/2	0	0	0	0
5	Kalapara	48	0	0	0	0
		Total =	45	28	0	0

Table 3-22: The status of complaints/cases received and resolved by GRC

BWDB and RAP team maintain records in detail about the complaints, procedures and the resolutions adopted in a register including intake register, resolution register and closing register followed by the policy of the RAP.

#### **3.1.22 Focus Group Discussion for Package-2**

Focus Groups (FG) formation was targeted based on the number of HHs in the respective Polders. According to the plan **227 numbers of focus group** were formed in 6 Polders under Package-2. A total of **1,036 focus group meetings** have been held with resolution. Some of the groups have been met twice or more. The table here below shows the status of formation and number of discussions or meetings held.

Polder No.	FGD Target	FGD Formation	FGD Meeting	During February, 2020	Total Achievement
1	2	3	4	5	4+5=6
39/2C	32	32	74	5	79
40/2	57	57	224	3	227
41/1	38	38	188	2	190
43/2C	31	31	199	3	202
47/2	09	09	74	2	76
48	60	60	260	2	262
Total =	227	227	1,019	17	1,036

Table 3-23: Status on FGDs as of February, 2020

CEIP-1 Progress Report No. 58 – February 2020

Roval

laskoningDHV

Page 33 of 123





## 3.1.23 Distribution of Information Brochure and GRM Leaflet of Package-2

Information booklet in Bangla is a useful tool to disseminate information among the PAPs to their convenience. All necessary information about land acquisition, necessary documents relevant to land ownership, compensation package, resettlement policy, entitlements and eligibility of entitlements, grievance redress mechanism, etc. have been explained in the information booklet. Distribution of GRM leaflets has since been started among all EPs and the concerned stakeholders.

#### 3.1.24 Database Preparation of Package-2

Computerized datasheet on household information and on the number of structures by category has been sent to Package-2 Polders for further checking and verification before generation of tables for updating of the RAP. Database is being updated based on the field level verification. PAVC will recommend unit rates of affected structures based on the recommended rates on individual entitlement of each squatter which will be inserted in the database.

#### 3.1.25 Preparation of EIA of Package-1

The EIA of 4 Polders under Package-1 were completed during the study period and duly been approved by the competent authorities including World Bank. The said EIA reports were updated based on final Land Acquisition Plan (LAP) which were also approved by the competent authorities including World Bank. The EMP of the EIA reports are being implemented in Package-1.

## **3.2 Task B: Prepare Design, Bid Documents, EIAs, RAP, etc. for Package- 2** Polders

#### 3.2.1 Data processing & reviewing the shop drawings

Immediately after the completion of each day's survey work, the raw data is submitted to the DRE. Then the raw data is processed to check the quality by using the field log sheet. The shop drawings of embankment and khals are also verified with the received raw data/field log sheet and reviewing the proposed alignment before giving final approval.

#### 3.2.2 Bid Documents of Package-2

The Bid Documents covering all the activities mentioned above were completed and approved by the competent authority based on which the tender of Package-2 was floated and finalized and subsequently, the contract was awarded to the lowest bidder. Detailed information below:

Date of Bidding	:	03 December, 2015,
Notice of award	:	15 December, 2016,
Signing of Contract	:	8 March, 2017,
Commencement of Work	:	12 August, 2017,
Original Target for completion	:	11 January, 2021
Contract Value	:	BDT: 10,899,564,634.65
Contract Supplement No.01 Value	:	BDT: 11,487,869,276.99

#### 3.2.3 Design status of Package-2

All the Detailed Designs of Package-2 were completed.

#### 3.2.4 Preparation of EIA of Package-2

The EIA of 6 Polders under Package-2 were completed during the study period and duly been approved by the competent authorities including World Bank. The said EIA reports were updated



based on final Land Acquisition Plan (LAP) which were also approved by the competent authorities including World Bank. The EMP of the EIA reports are under implementation in Package-2.

## 3.2.5 Environment-related Meeting

A meeting was organised on 11 February, 2020 in the office of PMU. The meeting was organised for finalization of 8th Bi-annual Environmental Monitoring Report. The meeting was participated by Mr. Amir Faisal, Senior Environmental Specialist, PMU, Mr. Jan Twarowski, Team Leader, 3rd Party M&E Consultants and Mr. Abu Bakr Siddique, Environmental Specialist, DDCS&PMSC. In the meeting various corrections of the draft 8th Bi-annual Environmental Monitoring Report for the period July-December, 2019 were made thoroughly along with its updating for finalization for submission to the level of satisfaction by all the participants.

## **3.2.6 Report on Construction of Hygienic Toilet Facilities**

Both the Contractors of CEIP-1 established a good number of hygienic toilet facilities in various work sites and camp sites for the requirement of improved Environment, Health and Safety (EHS). The issue was originated by the World Bank Senior Environmental Specialist (Mr. Josefo Tuyor) during his field visit from 15 to 17 October, 2019, who felt the necessity of establishing more hygienic toilet facilities based on number of workers. A report on the status of latest toilet facilities at different work sites have been shared with the World Bank during the month of February, 2020 and the World Bank received the report with appreciation and after review made some comments on the report. The response of the comments will be provided after field level observation of the toilet facilities by the Environmental Specialists related to the project.

## 3.2.7 Meeting with the incoming Project Director, CEIP-1

A meeting was organised on 24.02.2020 with the incoming Project Director, CEIP-1 in the PMU office, where PMU personnel (including Sr. Environmental Specialist), DDCS&PMS Consultants and Third-Party M&E Consultants were present. In the meeting various issues related to general and environmental aspects were discussed for Project Director's appraisal by the concerned personnel present in the meeting.

## 3.2.8 Comments on Bi-annual Environmental Monitoring Report

The World Bank has prepared some comments on the Bi-annual Environmental Monitoring Report for the period July-December, 2019. The responses of the comments are under preparation by the related Environmental Specialists of the Project.

## 3.2.9 Environmental Related information (Package-1)

The Contractor, Package-1 has forwarded some information related to environment for the month of February, 2020 as part of the regular exercise, as provided in Table as follows:

Locations	No. of total workers in 4 Polders in this month		No. of env. training and trainees in this month		No. of total accidents took	No. of env. grievance recorded	No. of problem faced for env.	Comments	
	Local workers	Expatriate workers	No. of trainin gs	No. of trainees		this month	compliance in this month		
Polder 32	108	11	07	119	01	00	00	Leg cutting, a small injury. Treated with first aid facilities and the worker got back to work.	
Polder 33	65	08	00	73	00	00	00		
Polder	210	19	09	229	01	00	00	Finger cutting &	

#### Table 3-24: Information relating to environment for the month of February, 2020



CEIP-1 Progress Report No. 58 – February 2020

Roval

laskoningDHV





Locations	4 Pold	al workers in ers in this ionth	traini trainee	of env. ng and es in this onth	No. of total accidents took	No. of env. grievance recorded	No. of problem faced for env.	Comments
	Local workers	Expatriate workers	No. of trainin gs	No. of trainees	place in this month	this month	compliance in this month	
35/1								small injury. Taking first aid treatment workers get back to work.
Polder 35/3	35	05	00	40	00	00	00	
Nalian Closure Dam.	1360	11	14	1371	00	00	00	See Note-1
Khulna	18	13	01	31	00	00	00	
Total:	1796	67	31	1863	02	00	00	

**Note-1:** This month total 1,360 workers worked in the Nalian Closure dam on closing day (17.02.20200). There were 160 workers who were working as regular worker in Closure dam and another 1,200 workers working only final closing day. During closing time no accident happened but when the workers were working under sunshine some people were feeling sick because of the high temperature. The contractor provided two drinkable saline per worker. Worker drank saline and some other medicine. After taking saline they take rest for some time and got back to work again.

## 3.2.10 Key EHS compliance (Package-1)

Various key EHS measures complied based on EHS risk management in the light of EAP (in Package-1) during the month of February, 2020 are presented in Table 3-25 below:

SI. no.	Polder/site	Specific individual area	EHS Risk issues	Measures taken to mitigate the risk issues	Remarks
1	35/1 Re-sectioning of Embankment	Starting and ending of working length	May occur accident, top soil disruption	<ul> <li>Demarcated all work sites clearly</li> <li>Installed cautionary/informative signals to indicate the entry and exits of vehicles and movement of construction equipment in the working area.</li> <li>Disposed of excess soil at site with no objection from local authority.</li> <li>Conducted regular toolbox talk before starting the work</li> <li>Informed the community before the start of work</li> <li>Provided PPE to the workers during conduct of work</li> <li>Erected the wire up to enough height before starting and ending of the work</li> <li>Checked the physical condition of excavator regularly</li> <li>Checked the physical condition of truck regularly</li> <li>Conducted training on driving safety at regular interval</li> <li>Borrow area of earth was fixed on</li> </ul>	

Table 3-25. Measures taken on	n EHS Risk Management and EAP for Package-01	
	I EIIS Nisk Hanagement and EAF for Fackage of	

CEIP-1 Progress Report No. 58 – February 2020

Roval

HaskoningDHV

Page 36 of 123



SI. no.	Polder/site	Specific individual area	EHS Risk issues	Measures taken to mitigate the risk issues	Remarks
				<ul> <li>agreement with land owners</li> <li>Documented all borrow agreements</li> <li>Complied barrow area excavation with safe distance from embankment as per technical specification.</li> </ul>	
2	32 Construction of Closure	Nalian Closure site	Occur accident, falling down into the river	<ul> <li>Provided EHS training to the workers</li> <li>Conducted tool box talking regularly</li> <li>All workers used life jackets during working in Barge</li> <li>All workers used masks, helmets, gloves, safety boots/gumboots etc.</li> <li>Provided first aid facilities for the workers</li> <li>Demarcated the whole working area of closure site</li> <li>Installed cautionary sign board and signage at different locations</li> <li>Checked the equipment and vehicles regularly</li> <li>Conducted training on driving safety and other EHS issues</li> <li>Provided safe drinking water and hygienic toilet facilities to workers</li> </ul>	
3	Polder 32,33 &35/3	Automatic CC manufacturi ng plants	Lockout- tagout (LOTO) of automatic plant	<ul> <li>Automated CC plant checked regularly</li> <li>Checked electric, switch, fuel and all types of connection lines</li> <li>Preserved the key with designated person</li> </ul>	No work during the month of February, 2020 in the automated CC manufacturing plants of these polders

## 3.2.11 Noise levels of work sites of Package-1

According to the Contractor, Package-1, the Tafalbari automatic CC block manufacturing plant (Polder 35/1) was in operation for certain period of the month of February, 2020 and recorded the noise level. The recorded noise levels are provided in the following table:

Table 3-26: Noise levels of Tafalbari automatic CC block manufacturing area (P-35/1)

Monitoring Location		Polder-35/1, Tafalbari CC Block Manufacturing Plant Coordinates: N 22 <sup>0</sup> 16'21.03" E 89 <sup>0</sup> 50'20.47"	
Monitoring Date & Time		12.02.2020 (Day time)	
Noise Meter Model		Digital Sound Level Meter AR824	
Noise source(s) during moni	toring	Fork Lift, Motor Vehicles. [Tafalbari Automatic CC Block Manufacturing Plant is off this month]	
Location category		Mixed area	
Measurement Result(s), dB	Plant operator Curing area (Start point) Curing area (End point) Stacking area House no. 01 Rod cleaning area Drilling area	113.5, 103.7, 109.2         93.6, 92.4, 86.8         82.5, 75.2, 82.4         81.6, 74.5, 78.3         63.5, 67.8, 66.5         64.7, 52.8, 58.3         77.2, 64.5, 54.5	
Daytime Standard of sound,	dB (ECR 1997)	50(residential area); 60(mixed area); 70(commercial area); 75(industrial area)	
Daytime Standard of sound,	dB (WHO, 1999)	55 (residential); 55 (institutional); 55 (educational); 70 (commercial area); 75 (industrial area)	

CEIP-1 Progress Report No. 58 – February 2020

Royal HaskoningDHV

Page 37 of 123





## 3.2.12 Environment-related information (Package-2)

The Contractor, Package-2 has forwarded some information related to environment for the month of February, 2020 as part of the regular monthly exercise, as provided in the following Table:

			-			-	
Locations		l Workers in this Month Expatriate workers	No. of environment al trainees in this month	No. of total accidents took place in this month	No. of total environment al grievance in this month	No. of problem faced for environmental compliance in this month	Comment
Polder 39/2C	435	17	80	2	0	0	One worker got leg injury and was sent to Bhandaria hospital for treatment immediately He got recovered within 2 days for which he was granted leave with pay along with the cost of treatment. Another worker had finger cut and treated with first aid medicine.
Polder 40/2	160	14	30	1	0	0	One worker got injured his finger sent him in clinic for treatment. He was granted 1 day leave and his cost of treatment was provided by the contractor.
Polder 41/1	175	18	50	1	0	0	One slight finger injury which was treated with first aid facilities. The worker was allowed some rest before resuming works.
Polder 43/2C	146	16	50	1	0	0	A worker got finger injury, and was sent to the clinic immediately. He got treated within 1 day and worked afterwards accordingly. He was allowed 1 day leave with pay.
Polder 47/2	23	3	20	0	0	0	Have no worker suffered injury this month.
Polder 48	110	17	40	2	0	0	Two workers got leg injury and were sent to clinic for treatment. They got cured within 1 day and resume working afterwards; they were allowed leave and the cost of treatment was borne by the Contractor

## Table 3-27: Information relating to Environment under Package-2 for February, 2020

## 3.2.13 Key EHS compliance (Package-2)

Various key EHS measures complied based on EHS risk management in the light of C-ESMP (in Package-2) during the month of February, 2020 are presented in table below:



SI. no.	Polder/site	Specific individual area	EHS Risk issues	Measures taken to mitigate the risk issues
1	39/2C Automatic CC Block Manufacturing yard	Automatic Machine plant	Producing high Noise	<ul> <li>Workers used ear plug &amp; ear muff</li> <li>Established close chamber for operator's room</li> <li>Introduced shifting duties for workers working in high noise area</li> <li>Monitored noise level regularly</li> <li>Conducted periodic hearing check for high noise exposed workers</li> <li>Cross checked by Environmental Specialist during EHS field visit</li> </ul>
			Emission of Dust	<ul> <li>Sprayed water at certain intervals in the plant area</li> <li>Workers used masks</li> <li>Wetted and cleaned the aggregates before use</li> <li>Covered/wetted the dusty part of the materials</li> </ul>
			Lockout- tagout (LOTO) of automatic CC plant	<ul> <li>Automated CC plant checked regularly</li> <li>Checked electric, switch, fuel and all types of connection lines</li> <li>Preserved the key with designated persons</li> </ul>
			Mixing area	Provided protective barrier around the hopper area
			Stockpile area	<ul> <li>Sprayed water at regular intervals</li> <li>Maintained safe height of the stockpile</li> <li>Provided coverage of stockpiled materials</li> <li>Checked the switch heard and wire system regularly.</li> </ul>
			Electric firing	<ul> <li>Checked the switch board and wire system regularly</li> <li>Provided fire extinguisher and sand at strategic locations</li> <li>Provided training of workers for extinguishing fire</li> </ul>
			Fuel Storage	<ul> <li>Established fuel storage shed</li> <li>Paved the fuel storage area</li> <li>Provided firefighting equipment and checked the expiration date of hydrants</li> <li>Avoided underground storage of fuel</li> <li>Provided eye protection glass and hand gloves</li> <li>Maintained minimum distance during fuelling and refuelling</li> <li>Made available fuel absorbent facility at site</li> </ul>
			Forklift	<ul> <li>Maintained Speed limit</li> <li>Prepared Safe operation manual</li> <li>Regular tool box talk conducted</li> <li>Provided separate lane for pedestrians and forklift</li> </ul>
			Waste storage and disposal	<ul> <li>Provided separate collection bins for different waste types</li> <li>Installed designated dumping area</li> <li>Installed decanting boxes</li> <li>Established facility for collection of industrial waste</li> <li>Ensured safe waste disposal</li> </ul>
2	39/2C, 41/1, 43/2C and 47/2 Bank Protection work (Barge)	Forklift	Occur accidents	<ul> <li>Speed limit maintained</li> <li>Safe operation manual prepared</li> <li>Regular tool box talk conducted</li> <li>Established separate lane for pedestrians and forklift</li> </ul>
		CC block stacking area	Collapse of stacked CC blocks	<ul><li>Stacking area is demarcated</li><li>Provided cautionary signboard</li></ul>
		Lining of CC block	Worker may fall into the river	<ul> <li>Provided life jacket to workers</li> <li>Provided a barrier at 0.5-1.0 m from the end of the barge</li> </ul>
		Loading of CC block	May imbalance the barge due to uneven	<ul> <li>Responsible person appointed to maintain balance during loading</li> <li>Workers have been trained to adopt safety measures accordingly.</li> </ul>

#### Table 3-28: Measures taken on EHS Risk Management and C-ESMP for Package-02

CEIP-1 Progress Report No. 58 – February 2020

> Royal HaskoningDHV

Page 39 of 123





SI. no.	Polder/site	Specific individual area	EHS Risk issues	Measures taken to mitigate the risk issues
			loading	
		Dumping of CC block	Falling of excavator due to improper operation	<ul> <li>Tool box talk conducted regularly</li> <li>Forklift safety procedures established</li> <li>Training of workers imparted</li> </ul>
3.	39/2C, 40/2, 43/2C and 48 Slope Protection work	River bank and CC block casting area	Accidents may occur, river water may be polluted	<ul> <li>Avoided spilling of earth material in surface water.</li> <li>Proper drainage provision has been kept to avoid formation of rain cuts due to surface run off.</li> <li>Turfing has been done to control soil erosion and river water pollution</li> </ul>
4.	40/2,41/1, 43/2C, 47/2 and 48 CC block manufacturing by mixture machine	CC block manufactur ing site by mixture machine	Accidents may occur, Emission of dust, high noise, out breaking of fire, injury to the worker etc.	, , , , , , , , , , , , , , , , , , , ,

## 3.2.14 Noise Measurement, Package-2

According to the Contractor, Package-2, the noise levels of the susceptive working locations all the work sites under the package-2 areas have been measured during the month of February, 2020 as per requirement of C-ESMP and EHS compliances. The recorded noise levels are provided in the following Tables:

Table 3-29: Noise Level of Automated CC Block Manufacturing Plants, Polder 39/2C in the month of February, 2020

Monitoring Location:		Polder 39/2C - Camp Area, CC Block, Manufacturing plant & River Side			
Monitoring Date		13-February-2020			
Noise Meter Model		Digital sound level meter AS804			
Major noise sources	during monitoring	CC block manufacturing plant, Generator.			
Location category		Mixed area			
Measurement	Operator of Automatic CC Block Machine (Down) Yard-1 (x-486822.98, y-501222.532) Yard-2 (x-486645.32, y-500866.968) Yard-3 (x-479145.64, y-497806.564)	76.4 77.2 76.8 No work this month No work this month			
results, dB	Operator of Automatic CC Block Machine (Up) Yard-1 (x-486822.98, y-501222.532) Yard-2 (x-486645.32, y-500866.968)	75.2 76.6 75.9 No work this month No work this month			

CEIP-1 Progress Report No. 58 - February 2020 Royal HaskoningDHV Page 40 of 123



	Yard-3 (x-479145.64, y-497806.564)						
	Area for Tray Replacement	69.8 70.4 70.1					
	x-486835.47, y-50222.124	85.3 86.4 85.85					
	Generator Room (Outside)	No work this month					
	Yard-1 (X:486814.56 Y:501221.421) Yard-2 (X:486659.23 Y:500870.523)	No work this month					
	Yard-3 (X:479160.18 Y:497811.852)	NO WORK this month					
	Generator Room (Inside)	85.3 86.4 85.85					
	Yard-1 (X: 486814.69 Y:501221.431)	No work this month					
	Yard-2 (X: 486654.22 Y:500870.548)	No work this month					
	Yard-3 (X: 479160.18 Y:497811.852)						
	CC Block Stack Area (80 M from Machine)	67.5 68.3 67.9					
	x-486734.18, y-501289.32	67.5 68.3 67.9					
	Workshop Area	69.4 70.4 69.9					
	x-486732.741, y-502101.72	09.4 70.4 09.9					
	Camp Area	58.2 59.4 58.8					
	x-486715.108, y-502101.107	30.2 33.1 30.0					
	Community (East)	59.4 60.2 59.8					
	x-486513.74, y-502104.15						
	Community (West)	58.5 59.4 58.95					
	x-486789.23, y-502103.163 River Side						
	x-486899.756, y-501973.934	59.4 60.3 59.85					
	_ X 100033.730, y 301373.3334	50(residential area); 60(mixed					
Daytime standard of s	sound, dB (ECR 1997)	area); 70(commercial area);					
		75(industrial area)					
		55 (residential); 55 (institutional);					
Daytime Standard of e	sound, dB (WHO, 1999)	55 (educational); 70 (commercial					
		area); 75 (industrial area)					

Table 3-30: Noise level of Polder-40/2

Monitoring Locat	ion	Polder 40/2, CC Block Manufacturing plant, camp						
Monitoring Date		29.2.2020 (Day time)						
Noise Meter Mod	el	Digital sound level meter AS804						
Major noise sour	ces during monitoring	CC block manufacturing plant, generator						
Location categor	у	Mixed area						
	CC block casting area (E497100.876 N434366.099 2.90)	61.61.62						
	curing area (start point) (E497106.635 N434368.626 2.78)	59,60,59						
	curing area (end point) (E497090.418 N434360.046 2.31)	63,63,62						
Measurement	stacking area (E497126.491 N434341.003 2.88)	61,60,61						
results, dB	Generator house (E497000.16 N434328.054 3.05)	78,77,79						
	Kitchen (E497101.516 N434323.099 2.64)	56,55,56						
	Camp room No.1(E497100.876 N434366.099 2.66)	54,54,55						
	Camp room No.2(E497121.312 N434331.878 2.65)	52,51,51						
	Worker rest house (E497090.418 N434360.046 2.31)	52,52,50						
Daytime standar	d of sound, dB (ECR 1997)	50(residential area); 60 (mixed area); 70(commercial area); 75 (industrial area)						
Daytime Standa	rd of sound, dB (WHO, 1999)	55 (residential); 55 (institutional); 55 (educational); 70 (commercial area); 75 (industrial area)						

Page 41 of 123





Month: February, 2020							
Monitoring Location		Polder 41/1 Coordinates: N447305.458 E521446.412					
Monitoring Date		29.2.2020(Day time)					
Noise Meter Model		Digital sound level meter AS804					
Major noise sources dur	ing monitoring	CC block preparing yard, Generator					
Location category		Mixed area					
	Generator room N447291.788 E521447.84	74.6 75.3 75					
	curing area (start point) N447318.086 E521433.608	68 69 67.5					
Management	curing area (end point) N447305.458 E521446.412	60 63 62					
Measurement results, dB	stacking area N447365.951 E521434.048	67.5 69 68.5					
	Kitchen N447392.819 E52141.700	53 56.5 54					
	House No.1 N447368.946 E521409.219	59.9 57 58.5					
	House No.2 N447389.027 E521416.627	50 51 50.5					
Daytime standard of sou	und, dB (ECR 1997)	50(residential area); 60(mixed area); 70(commercial area); 75(industrial area)					
Daytime Standard of so	und, dB (WHO, 1999)	55 (residential); 55 (institutional); 55 (educational); 70 (commercial area); 75 (industrial area)					

#### Table 3-31: Noise level of Polder-41/1

Table 3-32: Noise level of Polder-43/2C

Month: February, 202	0								
Monitoring Location		Polder 43/2C, construction camp							
		Coordinates: N454928.496 E540920.040							
Monitoring Date		27.02.2020(Day time)							
Noise Meter Model		Digital sound level meter AS804							
Major noise sources d	uring monitoring	labor working							
Location category		Mixed area							
Measurement results, dB	Camp area N454928.496 E540920.040	52.7,51.9,54.9							
Daytime standard of s	ound, dB (ECR 1997)	50(residential area);							
-		60(mixed area);							
		70(commercial area);							
		75(industrial area)							
Monitoring Location		Polder 43/2C, D/S 8 construction site							
		Coordinates: N454740.798 E540181.012							
Monitoring Date		23.02.2020(Day time)							
Noise Meter Model		Digital sound level meter AS804							
Major noise sources d	uring monitoring	D/S 8, Generator							
Location category		Mixed area							
Measurement	D/S 8 country side N454704.912	46.3 47.2 46.9							
results, dB	E540183.263								
	CC Block manufacture area	51.7 52.9 57.1							
	Mixer machine	69.2 72.1 71.9							
	Generator	71.3 74.1 71.9							
	D/S3 box area	62.8 63.2 64.9							
Daytime standard of s	ound, dB (ECR 1997)	50(residential area); 60(mixed area);							
		70(commercial area); 75(industrial area)							
Daytime Standard of s	sound, dB (WHO, 1999)	55 (residential); 55 (institutional);							
		55 (educational); 70 (commercial area);							
		75 (industrial area)							

Royal HaskoningDHV Enhancing Society Together Leading Teday for Tomerrow

Monitoring Locatio	n	Polder 47/2 Coordinates: N423238.5061 E518603.9325						
Monitoring Date		28.02.2020 (Day time)						
Noise Meter Model		Digital sound level meter AS804						
Major noise source	es during monitoring	Generator						
Location category		Industrial area						
Maaaa	Mechanical area N423140.8130 E518585.0610	65, 67, 69						
Measurement results, dB	CC Block casting yard N423082.1580 E518565.5899	70, 71, 72						
	Kitchen N423202.3607 E518670.3063	63, 64, 66						
	Outside of generator	80, 81, 82						
	Inside of generator	86, 87, 89						
Daytime standard	of sound, dB (ECR 1997)	50(residential area);60(mixed area); 70(commercial area); 75(industrial area)						
Daytime Standard	of sound, dB (WHO, 1999)	55 (residential); 55 (institutional); 55 (educational); 70 (commercial area); 75 (industrial area)						

#### Table 3-33: Noise level of Polder-47/2

Table 3-34:	Noise	level	of	Polder-48
-------------	-------	-------	----	-----------

NA 11 1 1 11								
Monitoring Location		Polder 48, CC block yard						
		Coordinates: N416325.431 E512365.154						
Monitoring Date:		28.02. 2020						
Noise Meter Model		Digital sound level meter AS804						
Major noise sources de	uring monitoring	Generator						
Location category		Mixed area						
<u> </u>	CC Mixer machine N416380.152 E512338.650	63,64,62						
	curing area (start point) N416365.201 E512314.320	61,60,61						
M	curing area (end point) N416412.693 E512374.993	60,60,59						
Measurement results, dB	stacking area N416410.630 E512390.085	58,59,59						
	Kitchen N416375.098 E512307.765	58,57,60						
	House No.1 N416359.302 E512310.137	53,50,51						
	House No.2 N416365.201 E512327.038	51,52,51						
Daytime standard of s	ound, dB (ECR 1997)	50 (residential area); 60(mixed area); 70 (commercial area); 75 (industrial area)						
Daytime Standard of s	sound, dB (WHO, 1999)	55 (residential); 55 (institutional); 55 (educational); 70 (commercial area); 75 (industrial area)						

## **3.2.15 Progress of Mechanical Work**

About mechanical aspects the following activities were conducted:

#### Package-1

The installation of gates and hoists in 29 sluices have been completed and installation of the remaining gates are in a boost stage of completion and will speed up the expenditures and consequently the disbursements in the coming months. Corrective action is executed on some of the sluices to install support brackets with replacement of shafts (incorrectly fabricated by contractor) and reduce the diameter of the swivel wheel. Revised design and drawings have been prepared for the drainage sluices of different Polders which has already been approved by the concerned Design Office of BWDB. Work order for Fabrication and Installation of Gates and Hoists, based on revised design, was issued to the contractor immediately after getting approval of the



revised design. After approval of the Variation order the contractor has made fabrication contract with local manufacturer. is under process. Fabrication work will start soon.

#### Package-2

Shop Drawings of gates and Hoists approved and sent to the contractor to start fabrication work in China. Pre-Fabrication material test was done at BUET and found in order. Gates and Hoists are being fabricated in China. Already 45 no. gates and hoists have arrived at site. Inspection and testing of these Gates have already been done. Contractor has been advised to install these Gates as early as possible. Already 10 no gates have been installed in the completed structures. For the remaining Gates the contractor is being persuaded. They promised to bring those Gates shortly.

# 3.3 Task B: Prepare Design, Bid Documents, EIAs, RAP, etc. for Package-03 Polders

#### 3.3.1 Design

The Design Parameters were obtained from IWM in the month of March, 2018 which were concurred by the Superintending Engineer, Design Circle-5 in the month of September, 2018. By this time, the Design of Embankments of 7 Polders and Drainage Cum Flushing Sluices have been prepared and submitted to the Design Circle-5 BWDB, Dhaka for approval. The design of Embankment of 7 Polders and design of 9 Drainage Sluices of different vents have been approved by the Design Circle-5 by this time and the design of more 44 Drainage Sluices of different vents have been completed and submitted to the Design Circle-5 for approval.

			Embankment (K	m)	Drain	age Channe	l (Km)		C	rainage S	luice (No.)		Flushing Sluice (No.)			
SI No.	Polder	at a constant	Achieve	ement	st	Achie	vement		et	Acl	nievement		¥	Achievement		
		Target	Design Prepared	Design Approved	Target	Design Prepared	Desigr Approve		Target	Desigr Prepare		gn ved	Target	Design Prepared	Design Approved	
1	14/1	31.25	31.25	31.25	13.23	13.23	0		4	4	0		1	1	0	
2	15	30.78	30.78	30.78	15.44	15.44	0		4	4	0		0	0	0	
3	16	44.75	44.75	44.75	47.90	47.90	0		17	17	3		0	0	0	
4	17/1	38.50	38.50	38.50	35.80	35.80	0		10	10	3		0	0	0	
5	17/2	11.00	11.00	11.00	12.40	12.40	0		3	3	2		0	0	0	
6	23	36.70	36.70	36.70	31.50	31.50	0		12	12	0		12	12	0	
7	34/3	17.00	17.00	17.00	11.10	11.10	0		3	3	1		6	6	0	
	Total	= 209.98	209.98	209.98	167.37	167.37	0		53	53	9		19	19	0	
		_		Embank	ment Slop	e Protecti	on				Gatest &	Hoists	S ***			
Rive	er Bank	Protection	Works (Km)		Works (K			Dra	ainag	e Sluice	(No.)	F	lust	ning Sluic	e (No.)	
	at a	Achie	vement	it.	Achi	evement				Achieve	nent	Target		Achiev	ement	
	larget	Design Prepared	Design Approved	Target	Design Prepared	Desig Approv	n F	l al yet		sign bared				Design repared	Design Approved	
0	.00	0.00	0	4.78	4.78	0		1		1	0	1		0	0	
1	.60	1.60	0	0.00	0.00	0		1		1	0	1		0	0	
0	.00	0	0	0.00	0	0		1		1	0	1		0	0	
0	.00	0	0	0.00	0	0		1		1	0	0		0	0	
0	.00	0	0	0.00	0	0		1		1	0	0		0	0	
	.00	0	0	0.00	0	0		1		1	0	1		0	0	
	.00	0	0	0.00	0	0		1		1	1 0		_	0	0	
1	.60	1.60	0.00	4.78	4.78	0.00	7.	00	7.	.00	0.00	5.00		0.00	0.00	

Dev Con Leading Teday for Tomorrow

Tahlo '	3-35.	Status	٥f	Design	for	Package-0	าร
Table .	J-JJ.	Status	υı	Design	101	rackaye-u	,,

CEIP-1 Progress Report No. 58 – February 2020

Roval

HaskoningDHV

Page 44 of 123





#### 3.3.2 Bidding Document of Package-3

Preparation of the Bidding Documents have been completed and submitted to PMU on 17 October, 2019.

## 3.3.3 Preparation of EIA of Package-3

EIA of 7 Polders of Package-3 have been drafted and submitted to the World Bank for their comments. At present the EIA report of Polder 14/1 has been reviewed in the light of the latest comments of World Bank and submitted to International Environmental Panel of Expert (IPOE) for review and approval.

In addition, a format has been developed for both Package-1 and Package-2 that included various recording of key information related to the engaged workers at different work sites, as per the requirements of the World Bank Senior Environmental Specialist. The format includes information like worker's address, supporting family members, history of different diseases he suffered/ is suffering, next of kin etc. for conduct of follow up activities as and when required.

## 3.3.4 RAP Preparation for Package-3

After the accomplishment of the map of alignment fixing by the concern of BWDB and Consultants, the LAP/RAP team has completed the Household (HH) numbering and IoL survey have done in all seven Polders (Polder-14/1, 15, 16, 17/1, 17/2, 23 and 34/3) under Package-3, CEIP-1. A total of 20 community consultation meetings were conducted in 15 different locations in all Polders of Package-3. Resettlement Action Plan (RAP) is already submitted by the LAP/RAP team to the concern authority for onward transmission to the competent authority.

## 3.3.5 LAP Preparation for Package-3

The Land Acquisition Plan (LAP) of Package-3 has been prepared on the basis of original design of embankment where the crest width of the embankment was 4.50 m which was submitted to the Project Director, PMU, CEIP-1, BWDB, Dhaka. The Project Director forwarded the proposal of LAP to the XEN, CEIP-1, Khulna to submit the same to the concerned DCs. Meanwhile, BWDB had decided to change the design of embankment providing the crest width 6.00m instead of 4.50 m. For this reason, the LAP must be revised and all other assessment has also to be updated. At the present context, the designs of embankment have been approved by the Design Circle-5, BWDB considering the crest width 6.00m and are being updated accordingly. The LAP/RAP team has collected records and information on previously acquired land for seven Polders (Polder-14/1, 15, 16, 17/1, 17/2, 23 and 34/3) from concerned O&M Divisions of BWDB and the concerned DC offices (Khulna, Satkhira and Bagerhat). Mouza Maps have also been collected from the office of Director, Land Records, Tejgaon, Dhaka and the DC office Khulna, Satkhira and Bagerhat. The works of Package-3 proposes to acquired 85.95 ha land for improvement of Seven Polders. The 3<sup>rd</sup> Package is likely to displace 4785 house hold (HH) and other units.

Leading Testay for Temerrow



Royal

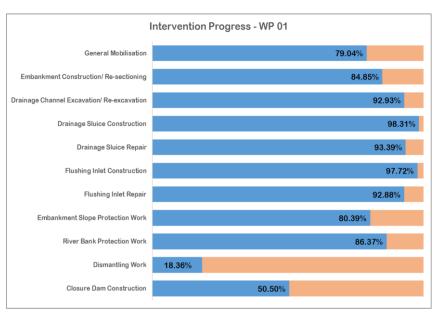
laskoningDHV

#### 3.4 Task C: Supervise Construction & Administer Contract of Package-1

#### 3.4.1 Introduction

The Progress report covers the events up to 29 February, 2020. The contact Package-1 was signed on 01-11-2015 for the execution of Rehabilitation/ Reconstruction and Upgrading of Polder-32; Polder-33; Polder 35/1 and 35/3 under Package-1. The date formal of commencement of work was on 26 January 2016.

The contractor submitted the administrative work and has affected necessary site visit to establish the dossier for 5% advance Payment and take possession for sites. Contractor



has received the full 10 % advance payment and spent to purchase machineries and equipment in

China; Chinese engineers and supporting personnel have mobilized

Figure 3-26: Item Wise Progress of Package-1

and the same is true for the recruitment of local labour; construction of facilities and buildings are mostly completed. Total expenditure incurred up to IPC-21 is BDT 5,318.10 million including adjustment for changes in legislation (VAT & IT) and adjustment for changes in cost. Construction of 38 nos. Drainage Sluices out of 38 nos. have been completed. Out of 30 nos.of Flushing sluice 29 Nos. have already been completed. The remaining F/S 21 has dropped as the existing condition of Flushing Sluices, FS-21of Polder-35/1 is in good condition and hence it is dropped for replacement. Total length of embankment in 4 Polders under Package-1 is 200.617 out of which 17.063 is paved road. The remaining 182.704 km embankment, 150.040 is completed and 28.548 km is partially completed which is expected to be fully completed within the target date of the contract. The original target for River bank protection works was 4.45 km but as per actual field requirement 200m bank protection works have been reduced in Polder-33 & Polder-35/1 resulting the revised target 4.25 km. The original target for Slope protection works was 19.966 Km but as per the field requirement in total 200m have been omitted in Polder-35/3 resulting the revised target 19.766 Km. Out of 19.766 km, 11. 356 km has completed. The remaining 8.41 km slope protection works are in different stages of progress and expected to be completed within the target date of the Contract period. It Manufacturing of C.C blocks are going on for the bank/slope protection work. The item wise physical progress of Package-1 is reflected in Figure 3-30.

stay for Tomorrow

Royal

laskoningDHV

Devion

## 3.4.2 Physical Progress (Mile Stone Matrix)

To and	Unit	Contract		e Program 19-2020		e upto June 19		upto January )20	Currer	nt Month		pto February 20		ve During 19-20
Item	Unit	Quantity	Full Part		Completed	Partially Completed	Completed	Partially Completed	Completed	Partially Completed	Completed	Partially Completed	Completed	Partially Completed
1	2	3	4	5	6	7	8	9	10=(12-8)	11=(13-9)	12=6+10)	13	14=(12-6)	15=13
Embankment Construction/Re-sectioning	Km	200.617	54.454	0	146.163	22.387	146.463	22.587	3.577	5.961	150.04	28.548	3.88	28.548
Embankment consulucion/ Re-sectioning	NII	200.017	54.454	U	72.86%	72.86%	79.77%	75.30%	-4.98%	2.45%	74.79%	77.75%	1.93%	4.89%
Drainage Channel Excavation/Re-excavation	Km	151.210	36.44	0	114.77	0.000	114.77	0.000	0.000	0.000	114.77	0	0.00	0.00
	NII	151.210	30.44	0	75.90%	0	75.90%	0	0.00%	0.00%	75.90%	0	0.00%	0.00%
During on Cluics Construction	Na	20	2	0	35	3	37	1	1	0	38	0	3	0
Drainage Sluice Construction	No.	38	3	0	92.11%	93.00%	99.96%	99.00%	0.04%	0.00%	100.00%	99.00%		
Dursiances Christe Donnin	Na	2	0	0	2	0	2	0	0	0	2	0	0	0
Drainage Sluice Repair	No.	2	0	0	100.00%		100.00%		0.00%		100.00%			
		29	2		28	1	28	1	1	0	29	0	1	0
Flushing Inlet Construction	No.	29	2	0	93.33%	82.15%	96.55%	99.95%	3.45%	0.05%	100.00%	100.00%		
Flucking Talet Densin		14	2		12	1	12	1	1	0	13	1	1	1
Flushing Inlet Repair	No.	14	2	0	85.71%	68.82%	85.71%	91.79%	7.14%	1.43%	92.86%	93.21%		
Eachard and Class - Dasha dian Marila	I/	10 700	4 (52)	_	9.188	0.000	10.216	-	1.140	-	11.356	-	2.17	0.00
Embankment Slope Protection Work	Km	19.766	4.652	0	46.02%		51.17%		6.29%		57.45%			
		4.05	0.40	_	4.050		4.150	-	0.000	-	4.150	-	0.10	0.00
River Bank Protection Work	Km	4.25	0.40	0	91.01%		95.40%		2.24%		97.65%			
Closure Dam Construction	No.	1	1	0		0%	100% of the foundation,	85% Closing of the Closure works		15% Closing of the Closure works	100% of the foundation,	100% Closing of the Closure works	10% of the foundation,	100% Closing of the Closure works

Table 3-36: Physical Works Status of Package-1 as on February, 2020



#### Table 3-37: Polder wise Physical Works status of Package-1 as on February, 2020

	DS FS Construction Summary																
Package #	Polder No	Number of DS	Dropped	Revised target of DS	100% Completed	Ongoing	Yet to Start	Overall Progress (%)	Sluice in operation.	Number of FS	Dropped	Revised target of FS	100% Completed	Ongoing	Yet to Start	Overall Progress (%)	Sluice in Operation
	32	8	0	8	8	0	0	100.00%	3	2	1	1	1	0	0	100.00%	0
	33	12	0	12	12	0	0	100.00%	0	12	6	6	6	0	0	100.00%	0
1	35/1	15	1	14	14	0	0	100.00%	0	16	4	12	12	0	0	100.00%	0
	35/3	4	0	4	4	0	0	100.00%	2	10	0	10	10	0	0	100.00%	10
	Total	39	1	38	38	0	0	100.00%	5	40	11	29	29	0	0	100.00%	10

	DS FS Repair Summary																
Package #	Polder No	Number of DS	Number of Dropped	Revised target of DS Repair	100% Completed	Ongoing	Yet to Start	Overall Progress (%)	Sluice in operation.	Number of FS	Number of Dropped	Revised target of FS Repair	100% Completed	Ongoing	Yet to Start	Overall Progress (%)	Sluice in operation.
	32	0	0	0	0	0	0	NA	0	19	13	6	6	0	0	100.00%	0
	33	0	0	0	0	0	0	NA	0	6	3	3	3	0	0	100.00%	0
1	35/1	2	0	2	2	0	0	100.00%	0	3	0	3	2	1	0	68.33%	0
	35/3	0	0	0	0	0	0	NA	0	2	0	2	2	0	0	100.00%	0
	Total	2	0	2	2	0	0	100.00%	0	30	16	14	13	1	0	93.21%	0

		Bank Pro	tection Worl	c Summary	Slope Pro	tection Wo	ork Summary	Drainage	Channel Ex	cavation Su	ummary	CC Block P	roduction	Status
Package No	Polder No	Target Length (Km)	Completed Length (Km)	% Completed	Target Length (Km)	Completed Length (Km)	% (ompleted	Number of Canals	Target Length (Km)	Completed Length (Km)	% Completed	Target Quantity	Production Quantity	% Completed
Package 1	32	2.000	2.000	100.00%	3.30	2.30	69.70%	7	17.50	13.45	76.86%	1,918,027	1,886,840	98.37%
Package 1	33	1.300	1.300	100.00%	4.02	3.72	92.53%	13	63.21	53.82	85.14%	1,619,763	1,155,600	71.34%
Package 1	35/1	0.800	0.700	87.50%	11.75	4.64	39.49%	18	70.50	47.50	67.38%	3,628,072	2,842,232	78.34%
Package 1	35/3	0.150	0.150	100.00%	0.70	0.70	100.00%	2	0.00	0.00		220,567	212,954	96.55%
	Package 1	4.250	4.150	97.65%	19.766	11.356	57.45%	40	151.21	114.77	75.90%	7,386,429	6,097,626	82.55%

		Embanl	kment Co	nstructior	n/ Resecti	oning Sur	nmary							Par	tly Comple	ted
Package No	Polder No	Target Length (Km)	Completed Length (Km)	% Completed	New Emb. Length (Km)	Completed New Emb. Length (Km)	% Completed	Resectionin g Length (Km)	Completed Resectioning Length (Km)		Retd. Emb. Length (Km)	Completed Retd. Emb. Length (Km)	% Completed	New Emb. Length (Km)	Resectioning Length (Km)	
Package 1	32	49.666	33.017	66.48%	0.00	0.00	NA	30.70	23.04	75.03%	18.96	9.98	52.63%	0.000	7.031	7.552
Package 1	33	49.154	41.691	84.82%	0.00	0.00	NA	44.33	38.86	87.68%	4.83	2.83	58.57%	0.000	0.000	2.000
Package 1	35/1	61.972	39.602	63.90%	0.00	0.00	NA	55.25	37.43	67.75%	6.72	2.17	32.31%	0.000	7.270	2.550
Package 1	35/3	39.825	35.730	89.72%	0.00	0.00	NA	28.90	25.38	87.82%	10.93	10.36	94.74%	0.000	1.570	0.575
	Package 1	200.617	150.040	74.79%	0.000	0.000	NA	159.174	124.704	78.34%	41.44	25.34	61.13%	0.000	15.871	12.677

CEIP-1

Progress Report No. 58 – February 2020



Page 48 of 123

#	Polder	Location	Status of Work	Length (Km)	Starting Chainage (Km)	End Chainage (Km)	Type of Work (New/ Retd./ Resectioning)	LA Problem	LA - Current Status	Required Earthwork Quantity (Cum)	Completed Earthwork Quantity (Cum)	Required Dressing & Turfing (Sqm)	Completed Dressing and turfing (Sqm)	Completed Earthwork %	Completed Dressing and turfing %	Progress as of February 2020		Partly Completed Length (km)	Remarks
Package	e 1																		
1	32	Nalian	Ongoing	0.483	0.000	0.483	Resectioning	N	NA	23,228	16,500	10,272	-	71.03%	0.00%	65.35%	0.000	0.483	Work in Progress
2	32	Nalian	Ongoing	1.393	0.483	1.876	Retired	N	NA	63,519	45,000	29,624	-	70.84%	0.00%	65.18%	0.500	0.893	Work in Progress
3	32	Gunari	Ongoing	0.624	1.876	2.500	Resectioning	N	NA	29,858	19,000	13,270	-	63.63%	0.00%	58.54%	0.250	0.374	Work in Progress
4	32	Gunari	Ongoing	2.690	2.500	5.190	Retired	N	NA	141,764	135,000	57,207	-	95.23%	0.00%	87.61%	2.400	0.290	Work in Progress
5	32	Gunari	Ongoing	0.480	5.190	5.670	Resectioning	N	NA	14,075	14,000	10,208	9,187	99.47%	90.00%	98.71%	0.480	0.000	Work in Progress
6	32	Gunari	Ongoing	0.280	5.670	5.950	Retired	N	NA	15,209	15,200	5,955	5,500	99.94%	92.36%	99.33%	0.280	0.000	Work in Progress
7	32	kalabogi	Ongoing	1.300	5.950	7.250	Resectioning	N	NA	47,121	47,120	27,647	25,000	100.00%	90.43%	99.23%	1.300	0.000	Work in Progress
8	32	kalabogi	Ongoing	1.800	7.250	9.050	Retired	N	NA	84,911	84,900	38,280	38,000	99.99%	99.27%	99.93%	1.800	0.000	Work in Progress
9	32	Vita Bhanga	Ongoing	1.167	9.050	10.217	Resectioning	N	NA	27,523	27,400	24,818	20,000	99.55%	80.59%	98.04%	1.167	0.000	Work in Progress
10	32	Vita Bhanga	Ongoing	0.333	10.217	10.550	Retired	N	NA	12,255	12,250	7,082	7,000	99.96%	98.84%	99.87%	0.333	0.000	Work in Progress
11	32	Vita Bhanga & Joynagar	Ongoing	1.789	10.550	12.339	Resectioning	N	NA	37,410	20,000	38,046	30,000	53.46%	78.85%	55.49%	1.400	0.389	Work in Progress
12	32	Joynagar	Yet to Start	0.429	12.339	12.768	Retired	N	NA	15,449	-	9,123	-	0.00%	0.00%	0.00%	0.000	0.000	Work not started.
13	32	Joynagar	Ongoing	0.760	12.768	13.528	Resectioning	N	NA	15,933	5,000	16,163	-	31.38%	0.00%	28.87%	0.000	0.760	Work in Progress
14	32	Jaliyakhali	Ongoing	0.772	13.528	14.300	Retired	N	NA	32,299	9,000	16,418	-	27.86%	0.00%	25.64%	0.000	0.772	Work in Progress
15	32	Jaliyakhali	Ongoing	1.415	14.300	15.715	Resectioning	N	NA	26,458	26,458	30,092	30,000	100.00%	99.69%	99.98%	1.415	0.000	Work completed.
16	32	Jaliyakhali	Ongoing	1.040	15.715	16.755	Retired	N	NA	45,253	32,000	22,117	-	70.71%	0.00%	65.06%	0.800	0.240	Work in Progress
17	32	Kamarkhola	Ongoing	1.603	16.755	18.358	Resectioning	N	NA	37,848	16,000	34,090	-	42.27%	0.00%	38.89%	0.600	1.003	Work in Progress
18	32	Kamarkhola	Ongoing	0.957	18.358	19.315	Retired	N	NA	37,999	29,000	20,352	15,000	76.32%	73.70%	76.11%	0.500	0.457	Work in Progress
19	32	Kamarkhola	Ongoing	0.959	19.315	20.274	Resectioning	N	NA	16,267	16,250	20,395	20,000	99.90%	98.06%	99.75%	0.959	0.000	Work in Progress
20	32	Kamarkhola	Ongoing	1.083	20.274	21.357	Retired	N	NA	40,650	37,000	23,032	-	91.02%	0.00%	83.74%	0.900	0.183	Work in Progress
21	32	Kamarkhola & Kalinagar	Ongoing	3.814	21.357	25.171	Resectioning	N	NA	49,814	45,000	81,111	70,000	90.34%	86.30%	90.01%	3.770	0.044	Work in Progress
22	32	Kalinagar	Ongoing	0.801	25.171	25.972	Retired	N	NA	26,259	26,250	17,035	15,000	99.97%	88.06%	99.01%	0.801	0.000	Work in Progress
23	32	Kalinagar & Sutarkhali	Ongoing	4.556	25.972	30.528	Resectioning	N	NA	68,868	54,000	96,891	80,000	78.41%	82.57%	78.74%	4.300	0.256	Work in Progress
24	32	Sutarkhali	Ongoing	0.144	30.528	30.672	Retired	N	NA	5,221	2,600	3,062	-	49.80%	0.00%	45.81%	0.000	0.144	Soil Pretaretion in Progress
25	32	Sutarkhali	Ongoing	0.577	30.672	31.249	Resectioning	N	NA	9,238	6,000	12,271	-	64.95%	0.00%	59.75%	0.000	0.577	Soil Pretaretion in Progress
26	32	Sutarkhali	Ongoing	0.621	31.249	31.870	Retired	N	NA	32,273	6,500	13,207	-	20.14%	0.00%	18.53%	0.000	0.621	Work in Progress
27	32	Sutarkhali	Ongoing	0.312	31.870	32.182	Resectioning	N	NA	11,679	1,000	6,635	-	8.56%	0.00%	7.88%	0.000	0.312	Work in Progress
28	32	Sutarkhali	Yet to Start	0.251	32.182	32.433	Retired	N	NA	9,696	-	5,338	-	0.00%	0.00%	0.00%	0.000	0.000	Work not yet started due to neglegency by contractor.
29	32	Sutarkhali	Ongoing	3.294	32.433	35.727	Resectioning	N	NA	65,968	52,000	70,052	60,000	78.83%	85.65%	79.37%	3.000	0.294	Work in Progress
30	32	Sutarkhali	Ongoing	0.838	35.727	36.565	Retired	N	NA	38,549	32,000	17,821	15,000	83.01%	84.17%	83.10%	0.700	0.138	Work in Progress
31	32	Sutarkhali	Ongoing	2.395	36.565	38.960	Resectioning	N	NA	56,875	55,000	50,934	-	96.70%	0.00%	88.97%	1.200	1.195	Work in Progress
32	32	kalabogi	Ongoing	2.950	38.960	41.910	Retired	N	NA	134,676	65,000	62,737	-	48.26%	0.00%	44.40%	0.000	2.200	Work in Progress
33	32	kalabogi	Ongoing	1.136	41.910	43.046	Resectioning	N	NA	42,409	22,000	24,159	-	51.88%	0.00%	47.73%	0.000	0.500	Work in Progress
34	32	kalabogi	Ongoing	0.346	43.046	43.392	Retired	N	NA	15,286	5,000	7,358	-	32.71%	0.00%	30.09%	0.000	0.346	Work in Progress
35	32	kalabogi	Ongoing	1.077	43.392	44.469	Resectioning	N	NA	52,885	52,885	22,904	-	100.00%	0.00%	92.00%	1.077	0.000	Soil Pretaretion in Progress
36 37	32	kalabogi	Ongoing	0.797	44.469	45.266	Retired	N	NA NA	47,680	8,000	16,950	-	16.78%	0.00%	15.44%	0.000	0.797	Work in Progress
37	32 32	kalabogi Nalian	Ongoing Ongoing	1.283 0.216	45.266 46.549	46.549 46.765	Resectioning Retired	N	NA NA	33,848 11,062	27,000	27,285	4,000	79.77%	87.08%	73.39% 98.87%	0.800	0.483	Work in Progress Work in Progress
39	32	Nalian	Ongoing	0.216	46.765	40.703	Resectioning	N	NA	9,915	9,900	6,763	4,000	99.85%	0.00%	98.87%	0.216	0.000	Work in Progress
40	32	Nalian	Ongoing	0.251	40.703	47.003	Retired	N	NA	15,967	15,900	5,338	5,000	99.58%	93.67%	99.11%	0.251	0.000	Work in Progress
41	32	Nalian	Ongoing	1.361	47.334	48.695	Resectioning	N	NA	49,268	39,000	28,944	-	79.16%	0.00%	72.83%	1.000	0.361	Work in Progress
42	32	Nalian	Ongoing	0.971	48.695	49.666	Retired	N	NA	65,931	52,000	20,650	-	78.87%	0.00%	72.56%	0.500	0.471	Work in Progress

#### Table 3-38: Detailed information of Construction Status of Embankment of Package-1

CEIP-1 Progress Report No. 58 – February 2020





#	Polder	Location	Status of Work	Length (Km)	Starting Chainage (Km)	End Chainage (Km)	Type of Work (New/ Retd./ Resectioning)	LA Problem	LA - Current Status	Required Earthwork Quantity (Cum)	Completed Earthwork Quantity (Cum)	Required Dressing & Turfing (Sqm)	Completed Dressing and turfing (Sqm)	Completed Earthwork %	Completed Dressing and turfing %	Progress as of February 2020	Completed Length (km)		Completed Length (km) based on %	Remarks
Package																				
43	33	Banishanta	Ongoing	0.474	0.000	0.474	Retired	Ŷ		24,964	11,500	9,084		46.07%	0.00%	42.38%	0.000	0.474	0.20	Work in progress
44	33	Banishanta	Ongoing	0.584	0.474	1.058	Resectioning	N	NA	11,192	11,192	11,192	-	100.00%	0.00%	92.00%	0.584	0.000		Work in progress
45	33	Purbo dangmari	Ongoing	0.492	1.058	1.550	Retired	N	NA	9,429	6,000	9,429	-	63.63%	0.00%	58.54%	0.000	0.492	0.29	Work in Progress
46	33	Dangmari	Ongoing	1.290	1.550	2.840	Resectioning	N	NA	24,723	24,723	24,723	24,723	100.00%	100.00%	100.00%	1.290	0.000	1.29	Work in progress
47	33	Dangmari	Ongoing	0.461	2.840	3.301	Retired	N	NA	8,835	8,835	8,835	8,835	100.00%	100.00%	100.00%	0.461	0.000	0.46	Work in progress
48	33	Dangmari to khajira	Ongoing	5.305	3.301	8.606	Resectioning	N	NA	101,669	101,669	101,669	101,669	100.00%	100.00%	100.00%	5.305	0.000	5.30	Work in progress
49	33	khajura	Completed	0.101	8.606	8.707	Retired	N	NA	1,936	1,936	1,936	1,936	100.00%	100.00%	100.00%	0.101	0.000	0.10	Work in progress
50	33	Khajura	Ongoing	0.283	8.707	8.990	Resectioning	N	NA	5,424	5,424	5,424	5,424	100.01%	100.01%	100.01%	0.283	0.000	0.28	Work in progress
51	33	Burir Dabor	Ongoing	0.175	8.990	9.165	Retired	N	NA	3,354	3,354	3,354	3,354	100.00%	100.00%	100.00%	0.175	0.000	0.18	Work in progress
52	33	Burir Dabor	Ongoing	1.865	9.165	11.030	Resectioning	N	NA	35,742	35,742	35,742	35,742	100.00%	100.00%	100.00%	1.865	0.000	1.86	Work in progress
53	33	Burir Dabor	Yet to Start	0.500	11.030	11.530	Resectioning	N	NA	-	-	-	-	0.00%	0.00%	0.00%	0.000	0.000	0.00	Pavement Road.
54	33	Burir Dabor to Bon lawdob	Ongoing	2.560	11.530	14.090	Resectioning	N	NA	49,062	49,062	49,062	50	100.00%	0.10%	92.01%	2.560	0.000	2.36	Work in progress
55	33	Bon lawdob to Gazirji	Ongoing	0.739	14.090	14.829	Retired	N	NA	14,163	14,163	14,163	14,163	100.00%	100.00%	100.00%	0.739	0.000	0.74	Work in progress
56	33	Gazirji to Ramnagar	Ongoing	2.293	14.829	17.122	Resectioning	N	NA	43,945	43,945	43,945	43,945	100.00%	100.00%	100.00%	2.293	0.000	2.29	Work in progress
57	33	Ramnagar	Ongoing	0.528	17.122	17.650	Retired	N	NA	10,119	10,119	10,119	10,119	100.00%	100.00%	100.00%	0.528	0.000	0.53	Work in progress
58	33	Ramnagar	Ongoing	1.650	17.650	19.300	Resectioning	N	NA	31,622	31,622	31,622	31,622	100.00%	100.00%	100.00%	1.650	0.000	1.65	Work in progress
59	33	Thakurbari to khagraghat	Yet to Start	2.600	19.300	21.900	Resectioning	N	NA	-	-	-		0.00%	0.00%	0.00%	0.000	0.000	0.00	Pavement Road.
60	33	Dacope to Tangrarchar	Ongoing	4.400	21.900	26.300	Resectioning	N	NA	84,325	84,325	84,325	84,325	100.00%	100.00%	100.00%	4.400	0.000	4.40	Work in progress
61	33	Shaheberabad(Dacope)	Ongoing	0.730	26.300	27.030	Retired	N	NA	32,663	18,900	13,990	-	57.86%	0.00%	53.23%	0.100	0.630	0.39	Work yet to be started.
62	33	Shaheberabad to Poddargonj	Ongoing	1.287	27.030	28.317	Resectioning	N	NA	24,665	24,665	24,665	24,665	100.00%	100.00%	100.00%	1.287	0.000	1.29	Work in progress
63	33	Poddargonj	Ongoing	0.224	28.317	28.541	Retired	N	NA	4,293	4,293	4,293	4,293	100.00%	100.00%	100.00%	0.224	0.000	0.22	Work in progress
64	33	Chunkuri	Ongoing	2.304	28.541	30.845	Resectioning	N	NA	44,156	44,156	44,156	44,156	100.00%	100.00%	100.00%	2.304	0.000	2.30	Work in progress
65	33	Chunkuri	Yet to Start	0.455	30.845	31.300	Resectioning	N	NA	-	-	-	-	0.00%	0.00%	0.00%	0.000	0.000	0.00	Energy Pack LPG Gass
66	33	Chunkuri	Ongoing	1.052	31.300	32.352	Resectioning	N	NA	20,161	20,161	20,161	20,161	100.00%	100.00%	100.00%	1.052	0.000	1.05	Work in progress
67	33	Chunkuri	Ongoing	7.440	32.352	39.792	Resectioning	N	NA	142,586	142,586	142,586	142,586	100.00%	100.00%	100.00%	7.440	0.000	7.44	Work in progress
68	33	Chunkuri to Kutakhali	Yet to Start	1.908	39.792	41.700	Resectioning	N	NA	-	-	-	-	0.00%	0.00%	0.00%	0.000	0.000	0.00	Pavement Road.
69	33	Kutakhali to Banishanta	Ongoing	6.550	41.700	48.250	Resectioning	N	NA	125,529	125,529	125,529	125,529	100.00%	100.00%	100.00%	6.550	0.000	6.55	Work in progress
70	33	Banishata to Banishanta Bazar.	Ongoing	0.904	48.250	49.154	Retired	N	NA	45,000	31,000	17,325	10,000	68.89%	57.72%	68.00%	0.500	0.404	0.61	Work in progress





#	Polder	Location	Status of Work	Length (Km)	Starting Chainage (Km)	End Chainage (Km)	Type of Work (New/ Retd./ Resectioning)	LA Problem	LA - Current Status	Required Earthwork Quantity (Cum)	Completed Earthwork Quantity (Cum)	Required Dressing & Turfing (Sqm)	Completed Dressing and turfing (Sqm)	Completed Earthwork %	Completed Dressing and turfing %	Progress as of February 2020	Completed Length (km)	Partly Completed Length (km)	Completed Length (km) based on %	Remarks
71	35/1	Fashiatola	Ongoing	0.750	0.000	0.750	Resectioning	N	NA	28,944	28,930	20,250	15,000	99.95%	74.07%	97.88%	0.750	0.000	0.73	Work in progress
72	35/1	Fashiatola	Ongoing	1.300	0.750	2.050	Resectioning	N	NA	51,044	51,044	35,100	10,000	100.00%	28.49%	94.28%	1.300	0.000	1.23	Work in progress
73	35/1	Fashiatola	Ongoing	0.600	2.050	2.650	Retired	N	NA	23,559	23,559	10,600	-	100.00%	0.00%	92.00%	0.600	0.000	0.55	Work in progress
74	35/1	East Amtoli	Ongoing	1.250	2.650	3.900	Retired	N	NA	49,081	35,000	21,750	-	71.31%	0.00%	65.61%	1.000	0.250	0.82	Work in progress
75	35/1	East Amtoli	Ongoing	0.300	3.900	4.200	Resectioning	N	NA	11,779	11,779	3,300	-	100.00%	0.00%	92.00%	0.000	0.300	0.28	Work not yet started.
76	35/1	Kumarkhali	Ongoing	0.700	4.200	4.900	Resectioning	N	NA	27,485	26,100	7,700	-	94.96%	0.00%	87.36%	0.500	0.200	0.61	Work in progress
77	35/1	Kumarkhali	Ongoing	0.250	4.900	5.150	Resectioning	N	NA	9,816	5,000	2,750	-	50.94%	0.00%	46.86%	0.000	0.250	0.12	Work will be started soon
78	35/1	Kumarkhali	Ongoing	1.100	5.150	6.250	Resectioning	N	NA	43,191	40,000	27,300	-	92.61%	0.00%	85.20%	0.800	0.300	0.94	Work in progress
79	35/1	Kumarkhali	Ongoing	0.750	6.250	7.000	Resectioning	N	NA	29,449	29,449	17,850	-	100.00%	0.00%	92.00%	0.750	0.000	0.69	Work in progress
80	35/1	Khontakata	Ongoing	3.000	7.000	10.000	Resectioning	N	NA	117,795	117,500	69,000	-	99.75%	0.00%	91.77%	3.000	0.000	2.75	Work in progress
81	35/1	Boraitola	Ongoing	2.300	10.000	12.300	Resectioning	N	NA	81,148	30,000	50,600	-	36.97%	0.00%	34.01%	0.000	2.300	0.78	Work will be started soon
82	35/1	Boraitola	Ongoing	1.700	12.300	14.000	Retired	N	NA	67,073	17,000	44,900	-	25.35%	0.00%	23.32%	0.000	1.700	0.40	Work will be started soon
83	35/1	Boraitola	Ongoing	1.005	14.000	15.005	Resectioning	N	NA	39,652	20,000	23,115	-	50.44%	0.00%	46.40%	0.000	1.005	0.47	Work will be started soon
84	35/1	Boraitola	Ongoing	0.925	15.005	15.930	Resectioning	N	NA	36,320	30,500	21,275	1,116	83.98%	5.25%	77.68%	0.500	0.425	0.72	Work in progress
85	35/1	Rajoir	Ongoing	2.990	15.930	18.920	Resectioning	N	NA	188,824	175,500	88,030	17,940	92.94%	20.38%	87.14%	2.700	0.290	2.61	Work in progress
86	35/1	Chal Rayenda	Ongoing	1.060	18.920	19.980	Resectioning	N	NA	41,621	41,621	32,860	15,900	100.00%	48.39%	95.87%	1.060	0.000	1.02	Work in progress
87	35/1	Chal Rayenda	Ongoing	0.020	19.980	20.000	Resectioning	N	NA	785	785	620	-	100.00%	0.00%	92.00%	0.020	0.000	0.02	Work in progress
88	35/1	Tafalbari	Ongoing	0.500	20.000	20.500	Retired	N	NA	19,632	18,669	20,500	-	95.09%	0.00%	87.49%	0.400	0.100	0.44	Work in progress
89	35/1	Tafalbari	Ongoing	0.500	20.500	21.000	Resectioning	N	NA	19,632	19,632	14,500	-	100.00%	0.00%	92.00%	0.500	0.000	0.46	Work in progress
90	35/1	Gabtola	Ongoing	2.500	21.000	23.500	Resectioning	N	NA	98,162	93,000	72,500	-	94.74%	0.00%	87.16%	2.300	0.200	2.18	Work in progress
91	35/1	Gabtola	Ongoing	2.500	23.500	26.000	Retired	N	NA	98,162	20,000	84,500	-	20.37%	0.00%	18.74%	0.000	0.500	0.47	Work in progress
92	35/1	Terabeka	Ongoing	2.000	26.000	28.000	Resectioning	N	NA	78,530	59,265	44,000	-	75.47%	0.00%	69.43%	0.000	2.000	1.39	Work in progress
93	35/1	Sharankhola	Ongoing	1.150	28.000	29.150	Resectioning	N	NA	45,155	45,155	25,300	18,000	100.00%	71.15%	97.69%	1.150	0.000	1.12	Work in progress
94	35/1	Sharankhola	Ongoing	1.450	29.150	30.600	Resectioning	N	NA	56,934	56,934	31,900	20,000	100.00%	62.70%	97.02%	1.450	0.000	1.41	Work in progress
95	35/1	Sharankhola	Ongoing	2.100	30.600	32.700	Resectioning	N	NA	29,900	29,900	46,200	30,000	100.00%	64.94%	97.19%	2.100	0.000	2.04	Work in progress
96	35/1	Sonatala	Ongoing	2.300	32.700	35.000	Resectioning	N	NA	90,309	90,309	50,600	35,000	100.00%	69.17%	97.53%	2.300	0.000	2.24	Work in progress
97	35/1	Sonatala	Ongoing	1.500	35.000	36.500	Resectioning	N	NA	25,500	25,500	33,000	20,000	100.00%	60.61%	96.85%	1.500	0.000	1.45	Work in progress
98	35/1	Sonatala	Ongoing	2.000	36.500	38.500	Resectioning	N	NA	41,742	41,742	44,000	30,000	100.00%	68.18%	97.45%	2.000	0.000	1.95	Work in progress
99	35/1	Rasulpur	Ongoing	0.850	38.500	39.350	Resectioning	N	NA	33,536	33,536	17,850	8,000	100.00%	44.82%	95.59%	0.850	0.000	0.81	Work in progress
100	35/1	Rasulpur	Ongoing	3.110	39.350	42.460	Resectioning	N	NA	79,630	79,630	68,420	27,368	100.00%	40.00%	95.20%	3.110	0.000	2.96	Work in progress
101	35/1	Rajaour	Ongoing	1.450	42.460	43.910	Resectioning	N	NA	56,934	56,900	31,900	12,760	99.94%	40.00%	95.15%	1.450	0.000	1.38	Work in progress
102	35/1	Rajaour	Ongoing	0.140	43.910	44.050	Resectioning	N	NA	5,497	5,497	3,080	2,000	100.00%	64.94%	97.19%	0.140	0.000	0.14	Work in progress
103	35/1	Rajaour	Ongoing	6.050	44.050	50.100	Resectioning	N	NA	220,870	220,500	133,100	70,000	99.83%	52.59%	96.05%	6.050	0.000	5.81	Work in progress
104	35/1	Dhansagor	Ongoing	1.150	50.100	51.250	Resectioning	N	NA	45,155	45,155	25,300	10,120	100.00%	40.00%	95.20%	1.150	0.000	1.09	Work in progress
105	35/1	Dhansagor	Yet to Start	9.650	51.250	60.900	Resectioning	N	NA	380,739	-	202,650	-	0.00%	0.00%	0.00%	0.000	0.000	0.00	Pavement Road.
106	35/1	Sannashi	Yet to Start	0.900	60.900	61.800	Resectioning	N	NA	35,509	-	19,800	-	0.00%	0.00%	0.00%	0.000	0.000	0.00	Pavement Road.
107	35/1	Sannashi	Ongoing	0.172	61.800	61.972	Retired	N	NA	8,476	8,476	4,128	-	100.00%	0.00%	92.00%	0.172	0.000	0.16	Work in progress



#	Polder	Location	Status of Work	Length (Km)	Starting Chainage (Km)	End Chainage (Km)	Type of Work (New/ Retd./ Resectioning)	LA Problem	LA - Current Status	Required Earthwork Quantity (Cum)	Completed Earthwork Quantity (Cum)	Required Dressing & Turfing (Sqm)	Completed Dressing and turfing (Sqm)	Completed Earthwork %	Completed Dressing and turfing %	Progress as of February 2020	Completed Length (km)	Partly Completed Length (km)	Completed Length (km) based on %	Remarks
108	35/3	Molliker ber	Ongoing	0.140	0.000	0.140	Resectioning	N	NA	4,724	4,000	3,046		84.67%	99.99%	85.90%	0.140	0.000	0.12	Work in Progress
109	35/3	Molliker ber	Ongoing	0.340	0.140	0.480	Retired	N	NA	15,311	14,500	7,398		94.70%	94.62%	94.70%	0.340	0.000	0.32	Work in Progress
110	35/3	Molliker ber	Ongoing	0.285	0.480	0.765	Resectioning	N	NA	7,534	7,534	6,202	6,200	100.00%	99.97%	100.00%	0.285	0.000	0.28	Work in Progress
111	35/3	Molliker ber	Completed	0.375	0.765	1.140	Retired	N	NA	16,049	16,049	8,160		100.00%	100.00%	100.00%	0.375	0.000	0.38	Work in Progress
112	35/3	Molliker ber	Ongoing	1.405	1.140	2.545	Resectioning	N	NA	53,284	51,600	30,573	,	96.84%	65.42%	94.33%	1.405	0.000	1.33	Work in Progress
113	35/3	Molliker ber	Ongoing	1.095	2.545	3.640	Retired	N	NA	51,415	50,200	23,827	22,000	97.64%	92.33%	97.21%	1.095	0.000	1.06	Work in Progress
114	35/3	Molliker ber	Ongoing	1.330	3.640	4.970	Resectioning	N	NA	39,093	38,300	28,941	27,000	97.97%	93.29%	97.60%	1.330	0.000	1.30	Work in Progress
115	35/3	Molliker ber	Ongoing	0.100	4.970	5.070	Retired	N	NA	4,433	4,400	2,176		99.26%	91.91%	98.67%	0.100	0.000		Work in Progress
116	35/3	Bashbaria	Ongoing	1.715	5.070	6.785	Resectioning	N	NA	49,997	49,000	37,318		98.01%	96.47%	97.88%	1.715	0.000	1.68	Work in Progress
117	35/3	Bashbaria	Ongoing	2.515	6.785	9.300	Retired	N	NA	122,038	120,000	54,726		98.33%	87.71%	97.48%	2.400	0.115	2.45	Work in Progress
118	35/3	Panchamala	Ongoing	0.320	9.300	9.620	Resectioning	N	NA	7,225	7,225	6,963	6,900	100.00%	99.09%	99.93%	0.320	0.000	0.32	Work in Progress
119	35/3	Panchamala	Ongoing	0.980	9.620	10.600	Retired	N	NA	49,393	47,900	21,325	20,000	96.98%	93.79%	96.72%	0.900	0.080	0.95	Work in Progress
120	35/3	Panchamala	Ongoing	1.900	10.600	12.500	Resectioning	N	NA	59,564	59,000	41,344	40,000	99.05%	96.75%	98.87%	1.900	0.000	1.88	Work in Progress
121	35/3	Radhaballov	Ongoing	1.365	12.500	13.865	Retired	N	NA	72,119	69,000	29,702	25,000	95.68%	84.17%	94.75%	1.200	0.165	1.29	Work in Progress
122	35/3	Radhaballov	Ongoing	0.105	13.865	13.970	Resectioning	N	NA	2,982	2,600	2,285	2,000	87.19%	87.54%	87.22%	0.105	0.000		Work in Progress
123	35/3	Radhaballov	Ongoing	0.165	13.970	14.135	Retired	N	NA	5,945	2,500	3,590		42.05%	50.13%	42.70%	0.000	0.165	0.07	Work in Progress
124	35/3	Radhaballov	Ongoing	1.165	14.135	15.300	Resectioning	N	NA	45,703	15,000	25,350		32.82%	3.94%	30.51%	0.365	0.800	0.36	Work in progress
125	35/3	Karapara	Ongoing	0.270	15.300	15.570	Retired	N	NA	17,381	10,000	5,875	2,550	57.53%	43.40%	56.40%	0.220	0.050	0.15	Obstruction by the local commissioner.
126	35/3	Karapara	Ongoing	3.770	15.570	19.340	Resectioning	N	NA	136,405	110,000	82,035	5,000	80.64%	6.09%	74.68%	3.000	0.770	2.82	Work in Progress
127	35/3	Dema	Ongoing	0.440	19.340	19.780	Retired	N	NA	10,560	9,800	9,574	8,050	92.80%	84.08%	92.11%	0.440	0.000	0.41	Work in Progress
128	35/3	Dema	Ongoing	9.320	19.780	29.100	Resectioning	N	NA	306,596	306,596	202,803	195,000	100.00%	96.15%	99.69%	9.320	0.000	9.29	Work in Progress
129	35/3	Khegraghat	Ongoing	1.160	29.100	30.260	Retired	N	NA	53,605	51,000	25,242	21,000	95.14%	83.20%	94.18%	1.160	0.000	1.09	Work in Progress
130	35/3	Dema	Ongoing	3.950	30.260	34.210	Resectioning	N	NA	110,694	109,600	87,040	80,000	99.01%	91.91%	98.44%	3.950	0.000	3.89	Work in Progress
131	35/3	Molliker ber	Yet to Start	1.950	34.210	36.160	Resectioning	N	NA	-	-	-	-	0.00%	0.00%	0.00%	0.000	0.000	0.00	Work not Required.
132	35/3	Molliker ber	Ongoing	1.220	36.160	37.380	Retired	N	NA	55,196	54,200	26,547	24,000	98.20%	90.41%	97.57%	1.220	0.000	1.19	Work in Progress
133	35/3	Molliker ber	Ongoing	0.020	37.380	37.400	Resectioning	N	NA	845	845	435	400	100.00%	91.91%	99.35%	0.020	0.000	0.02	Work in Progress
134	35/3	Molliker ber	Ongoing	0.430	37.400	37.830	Retired	N	NA	20,042	20,042	9,357	9,000	100.00%	96.19%	99.69%	0.430	0.000	0.43	Work in Progress
135	35/3	Molliker ber	Ongoing	0.735	37.830	38.565	Resectioning	N	NA	31,884	31,500	15,994	15,000	98.80%	93.79%	98.39%	0.735	0.000	0.72	Work in Progress
136	35/3	Molliker ber	Ongoing	0.475	38.565	39.040	Retired	N	NA	22,108	21,500	10,336	9,000	97.25%	87.07%	96.44%	0.475	0.000	0.46	Work not yet started due to
137	35/3	Molliker ber	Ongoing	0.785	39.040	39.825	Resectioning	N	NA	21,453	20,000	17,082	15,500	93.23%	90.74%	93.03%	0.785	0.000	0.73	Work in progress
Package	2																			
138	39/2C	Pirojpur & Jalukathi	Yet to Start	37.300	0.000	37.300	New	Ŷ	Taka Deposited to DC	1,211,825	-			0.00%	0.00%	0.00%	0.000	0.000	0.00	Land Problem
139	39/2C	Pirojpur & Jalukathi	Ongoing	1.700	37.300	39.000	New	N	Possession received	102,000	67,500			66.18%	0.00%	60.88%	0.700	1.000	1.04	Work in Progress
140	39/2C	Pirojpur & Jalukathi	Yet to Start	20.250	39.000	59.250	New	Y	Taka Deposited to DC	635,492				0.00%	0.00%	0.00%		0.000	0.00	Land Problem

Royal HaskoningDHV Enhancing Society Together Leading Teday for Tomorrow



#### Table 3-39: Detailed information of Construction Status of Drainage Channel of Package-1

#	Polder	Name of Khal	Status of Work	Length (Km)	Completed Length (km)	Required Quantity (Cum)	Achieved Quantity (Cum)	Status as of February, 2020	Remarks
Package 1									
1	32	Charar	Ongoing	1.500	1.300	26,784.00	23,212.80	86.67%	Work in Progress
2	32	Hatkhola	Completed	3.500	3.500	50,830.00	50,830.00	100.00%	Work completed.
3	32	Para	Ongoing	4.500	3.900	34,772.00	31,294.80	86.67%	Work completed.
4	32	Kayratoli	Completed	3.000	3.000	25,979.00	25,979.00	100.00%	Work completed.
5	32	Clozarer	Yet to Start	3.000	0.000	8,019.00	-	0.00%	Out of 3km, 2km is needed excavated. Work will be started very soon.
6	32	Jaliakhali	Ongoing	2.000	1.750	22,949.00	20,654.10	87.50%	Work in Progress
7	33	Bojan, DS 1	Completed	2.000	2.000	55,535.00	55,535.00	100.00%	Work completed.
8	33	Khejura, DS 2	Completed	5.500	5.500	13,220.00	13,220.00	100.00%	Work completed.
9	33	Borobage, DS 3	Completed	7.500	7.500	82,692.00	82,692.00	100.00%	Work completed.
10	33	Bolder, DS 4	Completed	1.000	1.000	18,618.00	18,618.00	100.00%	Work completed.
11	33	Chara, DS 5	Completed	10.000	10.000	60,075.00	60,075.00	100.00%	Work completed.
12	33	Dhopadi, DS 6	Completed	4.000	4.000	61,069.00	61,069.00	100.00%	Work completed.
13	33	Dacope, DS 7	Completed	4.000	4.000	115,278.00	115,278.00	100.00%	Work completed.
14	33	Bajua, DS 9	Ongoing	8.890	8.000	192,809.00	179,312.37	89.99%	Work in Progress
15	33	Pachin Baju, DS 10	Yet to Start	8.500	0.000	4,825.00	-	0.00%	Will be started soon.
16	33	Khuntakhali, DS 11	Completed	4.500	4.500	19,416.00	19,416.00	100.00%	Work completed.
17	33	Borobaker, DS 13	Completed	6.000	6.000	20,444.00	20,444.00	100.00%	Work completed.
18	33	Kata, FS 9	Completed	1.320	1.320	28,247.00	28,247.00	100.00%	Work completed.
19	35/1	Terabeka	Completed	2.500	2.500	18,304.00	18,304.00	100.00%	Photo & video before and after excavation yet to be received.
20	35/1	Rayenda	Ongoing	9.500	9.000	81,984.69	80,345.00	94.74%	Photo & video before and after excavation yet to be received, spoil management needs
21	35/1	Satgharer	Yet to Start	1.000	0.000		-	0.00%	Shop drawing yet to be receved.
22	35/1	Gabtota	Ongoing	2.000	1.900	10,575.00	10,257.75	95.00%	Photo & video before and after excavation yet to be received.
23	35/1	Tafalbari	Ongoing	6.000	5.700	45,093.00	43,740.21	95.00%	Photo & video before and after excavation yet to be received.
24	35/1	Sonatola	Ongoing	2.500	2.400	14,468.00	13,889.28	96.00%	Photo & video before and after excavation yet to be received.
25	35/1	Jheelbonia	Ongoing	6.000	5.100	38,856.00	33,027.60	85.00%	Photo & video before and after excavation yet to be received.
26	35/1	Thanar	Ongoing	3.500	3.300	70,562.00	66,529.89	94.29%	Photo & video before and after excavation yet to be received,spoil management needs
27	35/1	Khunta kata	Yet to Start	3.500	0.000		-	0.00%	Shop drawing yet to be receved.
28	35/1	Kumarkhali	Yet to Start	12.500	0.000		-	0.00%	Shop drawing yet to be receved.
29	35/1	Sannashir	Ongoing	1.500	1.400	11,824.83	11,036.51	93.33%	Photo & video before and after excavation yet to be received.
30	35/1	Andaria	Yet to Start	2.000	0.000	32,661.75	-	0.00%	Work yet to be started.
31	35/1	Kabirajer	Ongoing	3.500	3.300	38,743.00	37,580.71	94.29%	Photo & video before and after excavation yet to be received,spoil management needs
32	35/1	Rajapur	Ongoing	3.500	3.300	77,689.70	75,359.01	94.29%	Photo & video before and after excavation yet to be received,spoil management needs
33	35/1	Khajurbaria	Ongoing	5.500	5.300		-	96.36%	Photo & video before and after excavation yet to be received,spoil management needs
34	35/1	Rathiar	Ongoing	4.500	4.300	69,185.51	67,109.94	95.56%	Photo & video before and after excavation yet to be received,spoil management needs
35	35/1	Fajajipara	Yet to Start	1.000	0.000	7,695.00	-	0.00%	Work yet to be started.
36	35/3	Care Khal	Dropped	0.000	0.000	-	-	NA	Not required hence it is drop.
		Total		151.210	114.77	1,359,203.48	1,263,056.97	92.93%	



Table 3-40: Detailed information of Construction Status of Drainage Sluices of Package-1

#	Type of HS	Sluice Name	Polder	Dropped/ Not Dropped	LA Problem	LA - Current Status	Preparation cofferdam- excavation- dewatering	Foundation sand piling - Sheet Piles	<b>Structure -</b> Concreting Work	Installation CC block placing - Gate	Weighted % progress February 2020)	
Draiı	nage Sluic	e										
1	DS	DS-1	32	Completed	N	NA	100%	100%	100%	100%	100%	Sluice in operation.
2	DS	DS-2	32	Completed	N	NA	100%	100%	100%	100%	100%	Sluice in operation.
3	DS	DS-7	32	Completed	N	NA	100%	100%	100%	100%	100%	Gate Installed.
4	DS	DS-8	32	Completed	N	NA	100%	100%	100%	100%	100%	Gate and hoisting system not yet installed as per revised design drawing
5	DS	DS-9	32	Completed	N	NA	100%	100%	100%	100%	100%	Gate and hoisting system not yet installed as per revised design drawing
6	DS	DS-10	32	Completed	N	NA	100%	100%	100%	100%	100%	Gate and hoisting system not yet installed as per revised design drawing
7	DS	DS-11	32	Completed	N	NA	100%	100%	100%	100%	100%	Gate and hoisting system not yet installed as per revised design drawing
8	DS	DS-16	32	Completed	N	NA	100%	100%	100%	100%	100%	Sluice in operation.
9	DS	DS-1	33	Completed	N	NA	100%	100%	100%	100%	100%	Gate and hoisting system not yet installed as per revised design drawing
10	DS	DS-2	33	Completed	N	NA	100%	100%	100%	100%	100%	Gate and hoisting system not yet installed as per revised design drawing
11	DS	DS-3	33	Completed	N	NA	100%	100%	100%	100%	100%	Gate and hoisting system not yet installed as per revised design drawing
12	DS	DS-4	33	Completed	N	NA	100%	100%	100%	100%	100%	Gate and hoisting system not yet installed as per revised design drawing
13	DS	DS-6	33	Completed	N	NA	100%	100%	100%	100%	100%	Gate and hoisting system not yet installed as per revised design drawing
14	DS	DS-7	33	Completed	N	NA	100%	100%	100%	100%	100%	Gate and hoisting system not yet installed as per revised design drawing
15	DS	DS-8	33	Completed	N	NA	100%	100%	100%	100%	100%	Gate and hoisting system not yet installed as per revised design drawing
16	DS	DS-9	33	Completed	N	NA	100%	100%	100%	100%	100%	Gate and hoisting system not yet installed as per revised design drawing
17	DS	DS-10	33	Completed	N	NA	100%	100%	100%	100%	100.00%	Gate and hoisting system not yet installed as per revised design drawing
18	DS	DS-11	33	Completed	N	NA	100%	100%	100%	100%	100%	Gate and hoisting system not yet installed as per revised design drawing
19	DS	DS-12	33	Completed	N	NA	100%	100%	100%	100%	100%	Gate and hoisting system not yet installed as per revised design drawing
20	DS	DS-13	33	Completed	N	NA	100%	100%	100%	100%	100%	Gate and hoisting system not yet installed as per revised design drawing.
21	DS	DS-1	35/1	Completed	N	NA	100%	100%	100%	100%	100%	Gate and hoisting system not yet installed as per revised design drawing
22	DS	DS-2	35/1	Completed	N	NA	100%	100%	100%	100%	100%	Gate and hoisting system not yet installed as per revised design drawing
23	DS	DS-4	35/1	Completed	N	NA	100%	100%	100%	100%	100%	Gate and hoisting system not yet installed as per revised design drawing
24	DS	DS-5	35/1	Completed	N	NA	100%	100%	100%	100%	100%	Gate and hoisting system not yet installed as per revised design drawing
25	DS	DS-6	35/1	Completed	N	NA	100%	100%	100%	100%	100%	Gate and hoisting system not yet installed as per revised design drawing
26	DS	DS-7	35/1	Completed	N	NA	100%	100%	100%	100%	100%	Gate and hoisting system not yet installed as per revised design drawing
27	DS	DS-8	35/1	Completed	<u>N</u>	NA	100%	100%	100%	100%	100%	Gate and hoisting system not yet installed as per revised design drawing
28	DS	DS-11	35/1	Completed	N	NA	100%	100%	100%	100%	100%	Gate and hoisting system not yet installed as per revised design drawing
29	DS	DS-12	35/1	Completed	<u>N</u>	NA	100%	100%	100%	100%	100%	Gate and hoisting system not yet installed as per revised design drawing.
30	DS	DS-13	35/1	Completed	<u>N</u>	NA	100%	100%	100%	100%	100%	Gate and hoisting system not yet installed as per revised design drawing.
31	DS	DS-14	35/1	Completed	N	NA	100%	100%	100%	100%	100%	Gate and hoisting system not yet installed as per revised design drawing.
32	DS	DS-15	35/1	Completed	N	NA	100%	100%	100%	100%	100%	Gate and hoisting system not yet installed as per revised design drawing.
33	DS	DS-16	35/1	Completed	N	NA	100%	100%	100%	100%	100%	Gate and hoisting system not yet installed as per revised design drawing.
34	DS	DS-17	35/1	Completed	N	NA	100%	100%	100%	100%	100%	Gate and hoisting system not yet installed as per revised design drawing.
35	DS	DS-18	35/1	Dropped	N	NA					0%	DS-18, Suspended due to vulnerable situation of Baleshor River from November,
36	DS	DS-1	35/3	Completed	N	NA	100%	100%	100%	100%	100%	Gate and hoisting system not yet installed as per revised design drawing.
37	DS	DS-2	35/3	Completed	N	NA	100%	100%	100%	100%	100%	Sluice in operation.
38	DS	DS-3	35/3	Completed	N	NA	100%	100%	100%	100%	100%	Gate and hoisting system not yet installed as per revised design drawing.
39	DS	DS-4	35/3	Completed	N	NA	100%	100%	100%	100%	100%	Sluice in operation.

Page 54 of 123



#### Table 3-41: Detailed Information of Construction Status of Flushing Sluices of Package-1

#	Type of HS	Sluice Name	Polder	Dropped/ Not Dropped	LA Problem	LA - Current Status	Preparation cofferdam- excavation- dewatering	Foundation sand piling - Sheet Piles	<b>Structure -</b> Concreting Work	Installation CC block placing - Gate	Weighted % progress February 2020)	Remarks
Flus	hing Sluice											
1	FS	FS-3	32	Dropped	Y						0%	Dropped as local chairman does not allow to construct the FS-3 .
2	FS	D-10	32	Completed	N	NA	100%	100%	100%	100%	100%	Gate and hoisting system not yet installed as per revised design drawing.
3	FS	FS-1	33	Dropped	N	NA					0%	Dropped due to Court Case
4	FS	FS-3	33	Dropped	Y						0%	Dropped as adjacent DS-3 will serve the purpose
5	FS	FS-5	33	Completed	N	NA	100%	100%	100%	100%	100%	Gate and hoisting system not yet installed as per revised design drawing.
6	FS	FS-6	33	Completed	N	NA	100%	100%	100%	100%	100%	Gate and hoisting system not yet installed as per revised design drawing.
7	FS	FS-8	33	Completed	N	NA	100%	100%	100%	100%	100%	Gate and hoisting system not yet installed as per revised design drawing.
8	FS	FS-9	33	Completed	N	NA	100%	100%	100%	100%	100%	Gate and hoisting system not yet installed as per revised design drawing.
9	FS	FS-10	33	Dropped	Y						0%	Dropped due to Land Problem.
10	FS	FS-11	33	Completed	N	NA	100%	100%	100%	100%	100%	Gate and hoisting system not yet installed as per revised design drawing
11	FS	FS-14	33	Dropped	Y						0%	Dropped due to Land Problem for excavation of diversion channel
12	FS	FS-15	33	Dropped	N	NA					0%	Structure is good condition, converted to repair. Design data submitted for repair work.
13	FS	FS-17	33	Completed	N	NA	100%	100%	100%	100%	100%	Gate and hoisting system not yet installed as per revised design drawing
14	FS	FS-19	33	Dropped							0%	Dropped due to Land Problem .
15	FS	FS-1	35/1	Completed	N	NA	100%	100%	100%	100%	100%	Gate and hoisting system not yet installed as per revised design drawing
16	FS	FS-2	35/1	Completed	N	NA	100%	100%	100%	100%	100%	Gate and hoisting system not yet installed as per revised design drawing
17	FS	FS-4	35/1	Completed	N	NA	100%	100%	100%	100%	100%	Gate and hoisting system not yet installed as per revised design drawing
18	FS	FS-5	35/1	Completed	N	NA	100%	100%	100%	100%	100%	Gate and hoisting system not yet installed as per revised design drawing
19	FS	FS-6	35/1	Dropped	Y						0%	Dropped due to Land Problem for excavation of diversion channel
20	FS	FS-7	35/1	Completed	N	NA	100%	100%	100%	100%	100%	Gate and hoisting system not yet installed as per revised design drawing
21	FS	FS-12	35/1	Completed	N	NA	100%	100%	100%	100%	100%	Gate and hoisting system not yet installed as per revised design drawing
22	FS	FS-13	35/1	Completed	N	NA	100%	100%	100%	100%	100%	Gate and hoisting system not yet installed as per revised design drawing
23	FS	FS-14	35/1	Dropped	Y						0%	Dropped due to Land Problem for excavation of diversion channel
24	FS	FS-15	35/1	Dropped	Y						0%	Dropped due to Land Problem for excavation of diversion channel
25	FS	FS-16	35/1	Completed	N	NA	100%	100%	100%	100%	100%	Gate and hoisting system not yet installed as per revised design drawing.
26	FS	FS-17	35/1	Completed	N	NA	100%	100%	100%	100%	100%	Gate and hoisting system not yet installed as per revised design drawing.
27	FS	FS-18	35/1	Completed	<u>N</u>	NA	100%	100%	100%	100%	100%	Gate and hoisting system not yet installed as per revised design drawing.
28	FS	FS-19 FS-21	35/1 35/1	Completed Dropped	Y	NA	100%	100%	100%	100%	100% 0%	Gate and hoisting system not yet installed as per revised design drawing The local farmer and UP Member demanded new sluice by their letter dated 10.12.2018 to EE & DRE,CEIP-1.Land issues for diversion channel at R/S needs to be solved & decision of compenent authority needs for next step of construction of FS- 21.Instruction from Dhaka office that FS-21 needs to be constructed.BWDB land to be
20	FS	FS-22	35/1	Completed	N	NA	100%	100%	100%	100%	100%	identified by Resettlement team.
30	FS	FS-22 FS-23	35/1	Dropped	N Y		10076	100%	100%	100 %	0%	Gate and hoisting system not yet installed as per revised design drawing Dropped due to Land Problem for excavation of diversion channel
32	FS	FS-25 FS-1	35/3	Completed	T N	NA	100%	100%	100%	100%	100%	Sluice in operation.
32	FS	FS-1 FS-3	35/3	Completed	N N	NA	100%	100%	100%	100%	100%	Sluice in operation. Sluice in operation.
34	FS	FS-5 FS-4	35/3	Completed	N	NA	100 %	100%	100 %	100%	100%	Sluice in operation.
35	FS	FS-5	35/3	Completed	N	NA	100 %	100%	100%	100%	100%	Sluice in operation.
36	FS	FS-6	35/3	Completed	N	NA	100%	100%	100%	100%	100%	Sluice in operation.
37	FS	FS-8	35/3	Completed	N	NA	100%	100%	100%	100%	100%	Sluice in operation.
38	FS	FS-9	35/3	Completed	N	NA	100%	100%	100%	100%	100%	Sluice in operation.
39	FS	FS-10	35/3	Completed	N	NA	100 %	100%	100%	100%	100%	Sluice in operation.
40	FS	FS-13	35/3	Completed	N	NA	100%	100%	100%	100%	100%	Sluice in operation.
41	FS	FS-14	35/3	Completed	N	NA	100%	100%	100%	100%	100%	Sluice in operation.

CEIP-1

Progress Report No. 58 – February 2020



Page 55 of 123

## Table 3-42: Detailed Information of Repair of Drainage & Flushing Sluices of Package-1

#	Type of HS	Package	Sluice Name	Polder	Status (Dropped/ Not Dropped)	LA Problem	LA - Current Status	Preparation cofferdam- excavation- dewatering	Foundation sand piling - Sheet Piles	<b>Structure -</b> Concreting Work	Installation CC block placing - Gate	Weighted % progress February 2020)	
Drai	inage Slui	ce											
1	DS	1	DS-03	35/1	Completed	N	NA	100%	100%	100%	100%	100%	Gate to be Installed
2	DS	1	DS-10	35/1	Completed	Ν	NA	100%	100%	100%	100%	100%	Gat to be Installed
3	DS	2	DS-1	40/2	Yet to Start	Ν	NA					0.00%	Program for current year
4	DS	2	DS-4	40/2	Yet to Start	N	NA					0.00%	Program for current year
5	DS	2	DS-6	40/2	Ongoing	N	NA	100%	100%	85%		76.75%	Work in progress
6	DS	2	DS-3/1	48	Yet to Start	N	NA					0.00%	Program for current year
7	DS	2	DS-4	48	Yet to Start	Y						0.00%	Resettlement issue has not yet been resolved
8	DS	2	DS-5	48	Ongoing	Ν	NA	100%	100%	25%		43.75%	Work in progress
Flus	hing Sluic	e											
1	FS	1	FS-01	32	Completed	N	NA	100%	100%	100%	100%	100%	Sluice in oparetion
2	FS	1	FFDFB-01	32	Completed	N	NA	100%	100%	100%	100%	100%	work completed
3	FS	1	FFDFM-01	-	Completed	N	NA	100%	100%	100%	100%	100%	work completed
4	FS	1	FFDFR-01	32	Dropped	N 1		10.00/	40.00/	1000/	4000/	NA	No need to repair. (FFDFR-01)
5	FS	1	FM-08	32 32	Completed	N	NA	100%	100%	100%	100%	100%	work completed
6	FS FS	1	FS-04 FM-09	32	Dropped Completed	N	NA	100%	100%	100%	100%	NA 100%	Sluice not repairable.(FS-04) work completed
8	FS	1	FM-10	32	Completed	N	NA	100%	100%	100%	100%	100%	work completed
9	FS	1	FM-12	32	Dropped		11/4	10076	10070	10070	10070	NA	Sluice no need to repair.(FS-12)
10	FS	1	FM-01	32	Dropped							NA	Sluice no need to repair.(FS-01)
11	FS	1	FM-02	32	Dropped							NA	Sluice is now in no use.(FS-02)
12	FS	1	FM-07	32	Dropped							NA	No need repair, connected with the private pond.(FS-07)
13	FS	1	FM-11	32	Dropped							NA	No need repair, connected with the private pond.(FS-11)
14	FS	1	FO-02	32	Dropped							NA	Outside the rtd. Embankment (FO-02)
15	FS	1	FO-03	32	Dropped							NA	Sluice no need to repair.(FO-03)
16	FS	1	FO-04	32	Dropped							NA	Outside the rtd. Embankment (FO-04)
17	FS	1	FO-05	32	Dropped							NA	Outside the rtd. Embankment (FO-05)
18	FS	1	FO-06	32	Dropped							NA	Outside the rtd. Embankment (FO-06)
19	FS	1	FH-9	32	Dropped							NA	Engulf due of river erosion.(FH-09)
20	FS	1	FS-02	33	Dropped							NA	Private structure, repair not needed. (FH-02)
21	FS	1	FS-12	33	Dropped							NA	Private structure, repair not needed. (FH-02)
22	FS	1	FS-13	33	Completed	Ν	NA	100%	100%	100%	100%	100%	Structural work completed. Installation of get yet to be done.
23	FS	1	FS-15	33	Completed	Ν	NA	100%	100%	100%	100%	100%	Structural work completed. Installation of get yet to be done.
24	FS	1	FS-16	33	Completed	Ν	NA	100%	100%	100%	100%	100%	Structural work completed. Installation of get yet to be done.
25	FS	1	FS-18	33	Dropped							NA	Private structure, repair not needed. (FH-18)
26	FS	1	FS-03	35/1	Completed	Ν	NA	100%	100%	100%	100%	100%	Gate to be Installed
27	FS	1	FS-10	35/1	Completed	Ν	NA	100%	100%	100%	100%	100%	Gate to be Installed
28	FS	1	FS-20	35/1	Ongoing	Ν	NA	30%	10%			5%	Work in progress
29	FS	1	FS-02	35/3	Completed	N	NA	100%	100%	100%	100%	100%	work completed
30	FS	1	FS-07	35/3	Completed	Ν	NA	100%	100%	100%	100%	100%	work completed

CEIP-1 Progress Report No. 58 – February 2020



Page 56 of 123

Table 3-43.	Detailed	Information	of Slone	Protection	Works of Package-1
	Dettaneu	inormation	or Slope	TTOLCCLION	WOIKS OF FUCKUYE I

#	Polder #	Length (Km)	LA Problem	LA - Current Status	Status of Work	Starting Chainage (Km)	End Chainage (Km)	Mobilization	Production of CC Blocks	Placing of CC block	Other related work	Completed Length (km)	Status as of February, 2020	Remarks
Package <sup>·</sup>	1							3%	77%	7%	13%			
1	32	0.700	Ν	NA	Completed	4.80	5.50	100%	100%	100%	100%	0.700	100%	Work Completed.
2	32	0.600	Ν	NA	Completed	7.10	7.70	100%	100%	100%	100%	0.600	100%	Work Completed.
3	32	1.000	Ν	NA	Completed	9.00	10.00	100%	100%	100%	100%	1.000	100%	Rest will be completed after construction of D-10.
4	32	1.000	Ν	NA	Ongoing	15.00	16.00	50%	100%	0%	10%	0.000	79.80%	Retired embankment not yet completed. After completion of embankment work will be done.
5	33	0.100	Ν	NA	Completed	28.50	28.60	100%	100%	100%	100%	0.100	100%	Work Completed.
6	33	2.199	Ν	NA	Completed	41.74	43.93	100%	100%	100%	100%	2.199	100%	Work Completed.
7	33	0.042	Ν	NA	Completed	44.03	44.07	100%	100%	100%	100%	0.042	100%	Work Completed.
8	33	0.110	Ν	NA	Completed	45.00	45.11	100%	100%	100%	100%	0.110	100%	Work Completed.
9	33	0.165	Ν	NA	Completed	45.30	45.47	100%	100%	100%	100%	0.165	100%	Work Completed.
9	33	0.100	Ν	NA	Completed	45.47	45.57	100%	100%	100%	100%	0.100	100%	Work Completed.
9	33	1.000	Ν	NA	Completed	45.60	46.60	100%	100%	100%	100%	1.000	100%	Work Completed.
9	33	0.300	Ν	NA	Ongoing	47.87	48.17	10%	100%	0%	0%	0.000	77.30%	Work is in progress. Location siffted km 47.870 to km 48.170 from km 51.100 to km 51.400 vide TL memo no. L2479_JHL_MAR
10	35/1	1.000	N	NA	Ongoing	2.30	3.30	0%	75%	0%	0%	0.000	57.75%	Retired embankment partially done during 2016-2017. After completion Embankment, pittching work will be done.
11	35/1	1.500	Ν	NA	Ongoing	3.80	5.30	10%	75%	15%	20%	0.000	61.70%	Resectioning of embankment not yet completed.After completion Embankment, pittching work will be done.
12	35/1	0.750	Ν	NA	Ongoing	8.00	8.75	80%	100%	70%	70%	0.400	93.40%	Resectioning of embankment not yet completed.After completion of embankment work will be done.
13	35/1	0.500	Ν	NA	Ongoing	13.20	13.70	80%	100%	70%	70%	0.000	93.40%	Embankment not yet completed as per deign, as a result pittching work can not be started.
14	35/1	3.000	N	NA	Ongoing	14.00	17.00	80%	100%	80%	80%	1.740	95.40%	1.740 km length is completed in between km 14.00 to km 17.00. Rest of the work is in progress
15	35/1	5.000	Y		Ongoing	20.50	25.50	80%	95%	80%	80%	2.500	91.55%	2.500 km length is completed in between km 21.00 to km 23.200. Rest of work is in progress
16	35/3	0.700	Ν	NA	Completed	39.30	40.00	100%	100%	100%	100%	0.700	100.00%	200m work omitted as per letter no L501_PZ, dated 21 January, 2017. 700m Work completed.
	Total	19.766										11.356	92.12%	

Page 57 of 123



#	Polder Length (Km)		Status of Work	Starting Chainage (Km)	End Chainage (Km)	Mobilization	Production of CC Blocks	Placing of CC block	Other related work	Completed Length (km)	Status as of February, 2020	Remarks		
Package 1						3%	83%	6%	8%					
1	32	0.750	Ongoing	20.493	21.243	90%	100%	100%	100%	0.750	99.70%	Completed		
2	32	0.500	Completed	25.450	25.950	100%	100%	100%	100%	0.500	100.00%	Completed		
3	32	0.750	Ongoing	48.824	49.574	100%	100%	80%	80%	0.750	97.20%	Dumping work Completed. Pittcging of CC Blocks is in Progress.		
4	33	0.200	Completed	0.000	0.200	100%	100%	100%	100%	0.200	100.0%	Dumping work Completed.		
5	33	0.400	Completed	0.990	1.390	100%	100%	100%	100%	0.400	100.0%	Completed		
6	33	0.500	Completed	17.360	17.860	100%	100%	100%	100%	0.500	100.0%	Completed		
7	33	0.200	Completed	21.680	21.880	100%	100%	100%	100%	0.200	100.00%	100m omitted due to the construction (running) of LGED bridge.		
8	;35/1	0.300	Dropped	0.300	0.600	0%	0%	0%	0%	0.000	0.0%	Shifted 200m from total 300m to km 3.30 to km 3.60 which has now beco km 3.30 to km 3.80. no work is required to the receiving 100m. Design a Drawing is approved by Team Leader, CEIP-1.		
9	35/1	0.800	Ongoing	3.300	4.100	80%	88%	0%	80%	0.700	81.84%	700m dumping completed from km 3.3 to km 4.0. 100m work not yet started with pittcging work.		
10	35/3	0.15	Completed	36.220	36.370	100%	100%	100%	100%	0.150	100.0%	Completed		
	Total	4.250								4.150	87.87%			

## Table 3-44: Detailed Information of Bank Protection Works of Package-1

#### Table 3-45: Detailed Information of Construction of Closure Dam of Package-1

# Sluice Closure Polder	Foundation Construction of the Closure		Final protection of the Closure	<b>v</b>	LA Problem	LA - Current Status	Remarks	
Closure Dam Construction								
1 Nalian Closure 32	100.00%	100%	10%	51%	Ν	NA	Work in progress	



Page 58 of 123

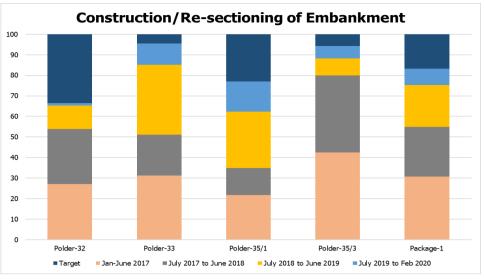


Figure 3-27: Construction/Re-sectioning of Embankment of Package-1

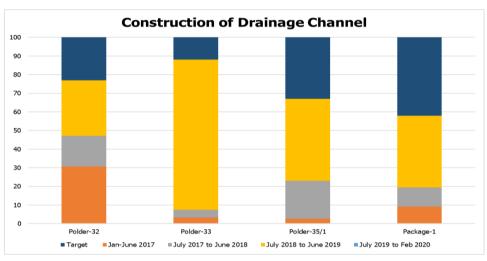


Figure 3-28: Drainage Channel of Package-1

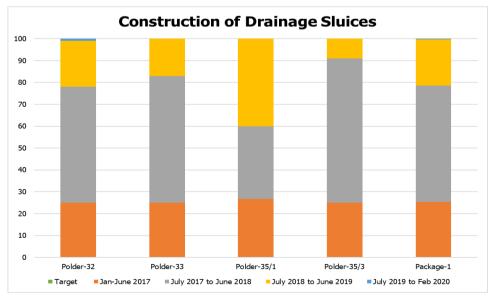


Figure 3-29: Construction of Drainage Sluices of Package-1



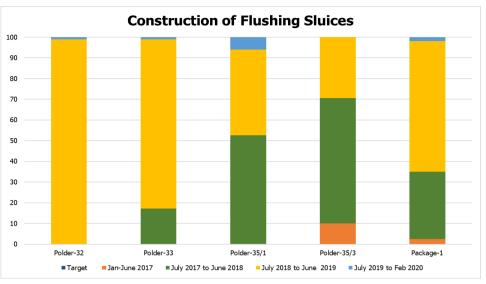


Figure 3-30: Construction of Flushing Sluice of Package-1

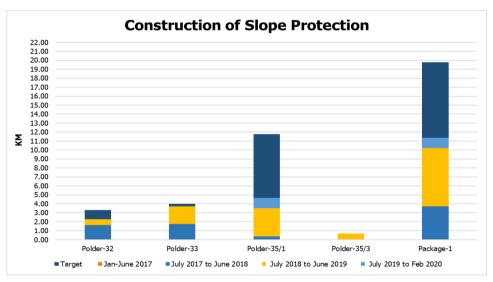


Figure 3-31: Construction of Slope Protection of Package-1

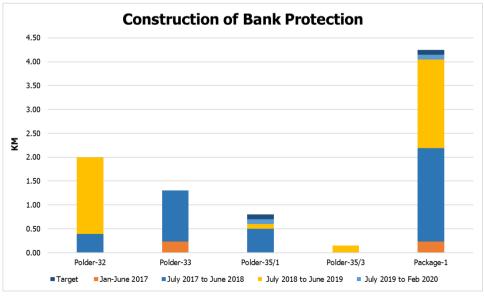
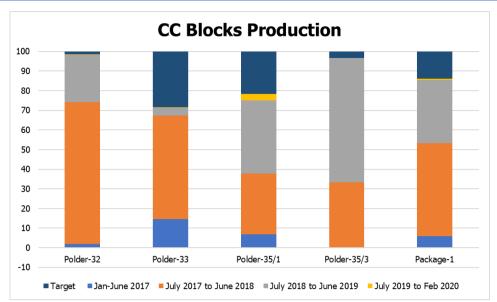


Figure 3-32: Construction of Bank Protection works of Package-1





C N	Polder	Quantity as per Zero Cost	Cumulativ e Total as	Cumulativ e Total as	Cumulative Total as of	Production during February 2020					Cumulative Total as of
S.N.	Number	Variation (Upto V.O No. 04)	of 31 Dec 2016	of 31 August 2017	31 January 2020	40x40x40 (No)	40x40x20 (No)	30x30x30 (No)	40x40x30 (No)	Total (No)	29 February 2020
1	32	1,918,026	21,223	304,899	1,886,840	0	0	0	0	0	1,886,840
2	33	1,619,763	59,088	377,958	1,155,600	0	0	0	0	0	1,155,600
2	35/1	3,628,073	37,398	372,432	2,775,431	66,801	0	0	0	66,801	2,842,232
3	35/3	220,567	60,620	369,555	212,954	0	0	0	0	0	212,954
	Total =	7,386,429	178,329	1,424,844	6,030,825	66,801	0	0	0	66,801	6,097,626

Figure 3-33: CC Blocks Production of Package-1

Table 3-46: CC Blocks Production as on February, 2020



Figure 3-34: Completed Embankment in Polder-32



Figure 3-35: Completed Slope Protection Works in Polder-32





Figure 3-36: Completed DS of Polder-32



Figure 3-38: DS-10 of Polder-33



Figure 3-37: DS-9 of Polder-33



Figure 3-39: Completed Slope Protection Works in Polder-32



Figure 3-40: Nalian Closure Dam of Polder-32



Figure 3-41: Nalian Closure Dam of Polder-32





Figure 3-42: DS-6 of Polder-35/1



Figure 3-44: FS-13 of Polder-35/1



Figure 3-43: Nalian Closure Dam of Polder-32



Figure 3-45: DS-1 of Polder-35/3



Figure 3-46: DS-3 of Polder-35/3



Figure 3-47: FS-2 of Polder-32

Total nos. of Flushing sluice to be repaired as per contract was 30 nos. out of which 16 nos. has been dropped and those are reflected in detailed in Table 3-47 and Table 3-48 below:



SI No.	Name of Polder	Total Nos. as per Contract	Current Status	Total Dropped	Remarks
01.	Polder-32	20 nos.	6Nos.	14Nos.	Mostly fallen outside of the retired embankment.
02.	Polder-33	5 Nos.	3Nos.	2Nos.	As it has been constructed by the local shrimp culture owners
03.	Polder-35/1	3 Nos.	3Nos.	0	Due to unrepairable
04.	Polder-35/3	2 Nos.	2 Nos.	0	Do
	Total =	30 Nos.	14 Nos.	16 Nos.	

 Table 3-47: Information of Repair of Flushing Sluices and Drainage Sluices

Remaining (30-16) = 14 nos. are in the program out of which 12 nos. have been completed and 1no.are in progress and remaining 1no.has not yet started for want of data which are supposed to be supplied by the contractor.

Total 2 nos. of Drainage Sluices under repair have in program and the work of which are completed.

Flushing Sluices	Reasons for dropping						
Polder 32							
FFDFR-01	Not repairable						
FS-04	Not repairable						
FM-01	Not repairable						
FM-02	Sluice is now in no use.						
FM-07	No need repair, connected with the private pond.						
FM-11	No need repair, connected with the private pond.						
FM-12	Sluice could not be identified.						
FO-02 Outside the Rtd. Embankment							
FO-03	Not repairable						
FO-04	Outside the Rtd. Embankment						
FO-05	Outside the Rtd. Embankment						
FO-06	Outside the Rtd. Embankment						
FH-09	Engulf due of river erosion.						
FH-18	Private structure						
Polder 33							
FS-02	Private structure, repair not needed.						
FS-18	Private structure, repair not needed.						

Table 3-48: List of Flushing Sluices Dropped from the repairing Program

## 3.4.3 Staffing

In Table 3-49 below man power deployment for Contract Package-1 is listed and sample check has been done by the Consultants.



SN	Description	Sub-	Total	Khulna		Polder 32		Polder 33		Polder 35/1		Polder 35/3	
		Ex.	Lo.	Ex.	Lo.	Ex.	Lo.	Ex.	Lo.	Ex.	Lo.	Ex.	Lo.
1	Management	4	0	1	0	1	0	1	0	1	0	1	0
2	Technical Staff	35	47	11	8	8	6	5	12	8	11	3	10
3	Operator/ Driver	4	124	0	2	0	40	0	22	4	30	0	30
4	Skilled Worker	3	74	0	3	1	19	0	16	2	22	0	14
5	Common Labor	1	290	0	4	0	36	1	150	0	80	0	20
6	Logistic	4	16	1	1	1	4	1	4	1	3	1	4
	Total	51	551	13	18	11	105	8	204	16	146	5	78

Table 3-49: List of Polder-wise Manpower Deployed to the Site of Package-1

Source by Contractor

# 3.4.4 Equipment Mobilization

The mobilisation of equipment for Package-1 is shown in the table below.

		Equipment required										Equipment already deployed												
Name of Polder	B.dozer/ S.F roller/ Compactor (150HP) (nos.)	Dum Truck and carry Scraper	Excavator	Concrete Mix Machine	Sand pile driving equipment	Sheet pile driving equipment	CC block manufacting machine	Batching plant	Positioning ship	Survey Vessel	Barge	Wheel Loader	B.dozer/ S.F roller/ Compactor (150HP) (nos.)	Dum Truck /Carry Scraper/ Tructor carrier	Excavator	Concrete Mix Machine/Trans it mixer	Sand pile driving equipment	Sheet pile driving equipment	CC block manufacting machine	Batching plant	Positioning ship	Survey Vessel	Barge	Wheel Loader
1	2	3	4	5	6	7	8	9	10	11	12	13	14	15	16	17	18	19	20	21	22	23	24	25
Polder- 32	6	23	13	6	4	1	2	2	1	1	6	3	1+2+0	15+5+38	9	6	4	1	2	0	1	1	2	3
Polder- 33	5	17	11	12	10	2	1	1	1	1	6	2	3+0+0	10+5+36	10	6	1	1	1	1	1	1	2	2
Polder- 35/3	5	16	9	7	5	1	1	1	1	1	4	6	6+2+0	12+5+22	11	7	6	1	1	1	1	1	2	6
Polder- 35/1	12	48	23	15	9	2	3	3	1	1	8	3	15+0+5	32+3+25	15	18	5	1	2	2	1	1	4	6
Total	28	104	56	40	28	6	7	7	4	4	24	14	25+4+5 =34	63+18+121 =202	45	37	16	4	6	4	4	4	10	17

Table 3-50: List of Equipment

# 3.4.5 Finances of Contractor Package-1

Contract modifications Variation Order No.2 for using CC blocks instead of hard rock has been agreed upon and materialised. But the approved Variation Order No. 2, 3 & 4 have not yet been received. Tentative Monthly Forecast of Payment for FY 2019-20 for Package-W/-01 is prepared and incorporated in the MPR of February, 2020 in Table 3-51.

Table 3-51: Tentative Monthly Forecast of Payment for FY 2019-2020 for Package-W/-01

IPC No.	Month of Submission	Forecast Value of IPC	Remark
IPC-22	Dec. 2019	118,071,705	No IPC is submitted in the month of December,2019
IPC-23	Jan. 2020	186,162,136	No IPC is submitted in the month of January, 2020
IPC-24	Feb. 2020	228,175,381	No IPC is submitted in the month of February, 2020
IPC-25	Mar. 2020	228,175,381	
IPC-26	Apr. 2020	218,034,253	
IPC-27	May. 2020	210,790,590	
IPC-28	Jun. 2020	505,492,543	
IPC-29	Jun. 2020	230,653,099	
	Total	1,925,555,088	



# 3.4.6 S-Curve of Package-1

		Year				2016	2016	2017	2017	2018	2018	2019	2019						20	20			
					- Schedu	led	1	6	1	6	1	6	1	6	10	11	12	1	2	3	4	5	6
Bill No.	Description	Value (Taka)	Weight	Previous	This Month	To Date																	100.00%
1	General	496,465,529	6.85%	5.95%	0.00%	5.95%									397.2	0.0	0.0	0.0	0.0	0.0	950.04%	98. 85%	<b>-</b> 99.3
2	Construction/Re-sectioning of Embankment	1,448,823,605	20.00%	17.85%	0.78%	18.63%									1185.7	0.0	23.9	47.8	<del>\$</del> 7:8 <sub>2%</sub>	47.8	47.8	47.8	0.0
3	Excavation/Re-excavation of Drainage Channel	144,057,665	1.99%	2.03%	0.00%	2.03%									118.0	0.0	0.0	86, 87% 5.2	5.2 84. 01%	5.2	5.2	5.2	0.0
4	Construction of Drainage Sluice	652,657,699	9.01%	9.72%	0.00%	9.73%								<b>7</b> 9: <u>84</u> 3	65297 38%	81. 15% 0.0	00-81 - 81, 51%	82. 03% 51% 0.0	0.0	0.0	0.0	0.0	0.0
5	Repairing of Drainage Sluice	8,401,731	0.12%	0.12%	0.00%	0.12%									8.4	0.0	0.0	0.0	0.0	0.0	0.0	0.0	0.0
6	Construction of Flushing Inlets	375,848,420	5.19%	5.44%	0.13%	5.57%							65. 17	73.429	73. 42% 375.8	73.42% 0.0	73.42% 0.0	73. 42% 0.0	0.0	0.0	0.0	0.0	0.0
7	Repairing of Flushing Inlets	82,361,662	1.14%	1.15%	0.01%	1.16%									82.4	0.0	0.0	0.0	0.0	0.0	0.0	0.0	0.0
8	Embankment Slope Protection Work	1,430,472,110	19.75%	16.76%	0.67%	17.43%						53. 19			563.0	123.9	123.9	123.9	123.9	123.9	123.9	123.9	0.0
9	River Bank Protection Work	1,617,950,044	22.34%	19.24%	0.39%	19.62%									1584.0	6.8	6.8	6.8	6.8	6.8	0.0	0.0	0.0
10	Dismantling Work	133,991,406	1.85%	0.37%	0.00%	0.37%						1	47.72	8	15.8	0.0	19.7	19.7	19.7	19.7	19.7	19.7	0.0
11	Construction of closure-dam	182,925,081	2.53%	1.37%	0.00%	1.37%						43, 59	ž		54.9	0.0	18.3	27.4	27.4	18.3	18.3	18.3	0.0
	Sub Total	6,573,954,952	90.75%	80.00%	1.98%	81.98%					30. 6				5037.9	130.7	192.6	230.9	230.9	221.7	215.0	215.0	99.3
1	Daywork (Provisional Sum)	23,712,392	0.33%	0.29%	0.00%	0.29%																	
2	Specified Provisional Sum	60,200,000	0.83%	0.86%	0.00%	0.86%				21. 5													
3	Provisional Sum for Physical and Price Contingencies	311,245,861	4.30%	0.89%	0.00%	0.89%																	
	Sub Total	395,158,253	5.46%	2.04%	0.00%	2.04%			11.4	5 4.4	16.1	0%											
	Miscellenous	274,549,682	3.79%	0.00%	0.00%	0.00%		0.0															
	Grand Total	7,243,662,887	100%	82.03%	1.979%	84.01%	0.0	03 2.4	4.02	2%					5760.2	117.9	186.1	228.3	228.3	218.2	210.7	210.7	83.3
Schedule	d Monthly Accomplishment						0.00%	6.87%	4.58%	10.14%	9.08%	22.52%	11.94%	15.21%	0.01%	1.63%	2.57%	3.15%	3.15%	3.01%	2.91%	2.91%	1.15%
Schedule	d Cumulative Accomplishment						0.00%	6.87%	11.45%	21.59%	30.67%	53.19%	65.13%	80.34%	80.35%	81.15%	83.72%	86.87%	90.02%	93.03%	95.94%	98.85%	100.00%
Actual M	onthly Accomplishment						0.00%	6.87%	4.58%	10.14%	9.08%	22.52%	11.94%	13.91%	1.30%	1.17%	0.00%	0.53%	1.98%				
Actual C	imulative Accomplishment						0.00%	6.87%	11.45%	21.59%	30.67%	53.19%	65.13%	79.04%	80.34%	81.51%	81.51%	82.03%	84.01%				<u> </u>
Slippage								0.00%	0.00%	0.00%	0.00%	0.00%	0.00%	-1.30%	-0.01%	0.36%	-2.21%	-4.83%	-6.01%				<u> </u>
IPC NO.												upto IPC-14	IPC-16	IPC-19 &20 &21									
Cumulati	Cumulative Amount of IPC in BDT					0	177948983	291557115	1042996392	11660 12 146	3157256554	3456421462	53 IS 80 779 9	53 28 20 779 9	53 18 10 779 9	53 IN 80 779 9	53 18 10 779 9	53 IS 10 779 9					
Current	Amount of IPC in BDT						0	177948983	113608132	751439277	123015754	1991244408	299164908	186 1686 337	0	0	0	0	0				
Cumulati	w IPC Percentage						0.00%	2.46%	4.02%	14.40%	16.10%	43.59%	47.72%	73.42%	73.42%	73.42%	73.42%	73.42%	73.42%				

Legend:

SCHEDULE

PAYMENT

Figure 3-48: Revised S-Curve of Package-1

ACTUAL



DHI

# 3.4.7 Emergency Works in Package-CEIP-1/W-01

The emergency works under this Package have taken up to close the breaching of existing embankment at some vulnerable locations. The main target of these emergency works was to stop the intrusion of saline water into the Polders to save the crops. In the Contract, there was a provision for an amount under Environmental Mitigation Works (Specified Provisional Sum). After exhaustion of the above-mentioned amount to meet up the cost of the rest emergency works, the expenditures are being meet up from the Physical & Price Contingencies. The status of expenditure up to February, 2020 are shown below:

Table 3-52: Summary of Emergency works under the head of "Environmental Mitigation Works"

SI.	Name of Polder	Total Length	Total Cost Estimate (BDT)
01	Polder-32	4.187	21,314,699
02	Polder-33	1.454	8,616,598
03	Polder-35/1	0.941	7,981,316
04	Polder-35/3	1.04	2,078,530
	Total =	7.622	39,991,142

Total available budget as per contract: BDT: 40,000,000.00

Table 3-53: Summary of Emergency works under the head of "Physical & Price Contingency"

SI. No.	Name of Polder	Total Length	Total Cost Estimate (BDT)
01	Polder-32	4.856	22,012,926
02	Polder-33	1.671	13,399,272
03	Polder-35/1	3.216	32,609,736
04	Polder-35/3	2.879	8,401,201
	Total =	12.622	76,423,135

Total available budget as per Zero Cost Variation (up to V.O.04): BDT: 259,934,799.64



Table 3-54: Details of Emergency	' Works under the head of	"Environmental Mitigation Works"

SL.No.	Polder No.	Chainage From	Chainage To	Length (Km)	Name of locations	Engineer Approved Date	Estimated Cost in BDT	Head of Expenditure	FY Year
1	Polder-32	2.883	3.144	0.261	Gunari of Sutharkhali	20-Mar-16	972,969.00	Environmental Mitigation Works	FY 2015-16
2	Polder-32	7.561	7.991	0.430	Kalibari	14-Mar-16	1,307,000.00	Environmental Mitigation Works	FY 2015-16
3	Polder-32	8.161	8.350	0.189	Kalibari	14-Mar-16	614,000.00	Environmental Mitigation Works	FY 2015-16
4	Polder-32	8.491	8.628	0.137	Kalibari	14-Mar-16	1,009,000.00	Environmental Mitigation Works	FY 2015-16
5	Polder-32	7.681	7.981	0.300	Sutarkhali	7-May-17	1,433,223.43	Environmental Mitigation Works	FY 2016-17
6	Polder-32	8.030	8.160	0.130	Sutarkhali	5-Jun-17	639,091.00	Environmental Mitigation Works	FY 2016-17
7	Polder-32	8.164	8.292	0.128	Sutarkhali	16-Apr-17	811,931.00	Environmental Mitigation Works	FY 2016-17
8	Polder-32	8.140	8.217	0.077	Kalibari	22-Jan-17	256,000.00	Environmental Mitigation Works	FY 2016-17
9	Polder-32	8.566	8.649	0.083	Sutarkhali	16-May-17	619,153.00	Environmental Mitigation Works	FY 2016-17
10	Polder-32	12.393	12.693	0.300	Jaynagar	23-Mar-16	1,027,000.00	Environmental Mitigation Works	FY 2015-16
11	Polder-32	18.575	18.690	0.115	Hatkhola	20-Apr-16	817,000.00	Environmental Mitigation Works	FY 2015-16
12	Polder-32	16.680	16.900	0.220	Jhaliakhali of Kamarkhola	23-Mar-16	608,000.00	Environmental Mitigation Works	FY 2015-16
13	Polder-32	18.840	19.960	1.120	Hatkhola	3-Mar-16	817,000.00	Environmental Mitigation Works	FY 2015-16
14	Polder-32	19.179	19.236	0.057	Kamarkhola	24-Apr-17	460,436.32	Environmental Mitigation Works	FY 2016-17
15	Polder-32	30.050	30.148	0.098	Sutarkhali	22-Jun-17	7,702,000.00	Environmental Mitigation Works	FY 2016-17

Royal HaskoningDHV Enhancing Society Together Leading Today for Tomerrow

CEIP-1 Progress Report No. 58 – February 2020 Page 68 of 123

SL.No.	Polder No.	Chainage From	Chainage To	Length (Km)	Name of locations	Engineer Approved Date	Estimated Cost in BDT	Head of Expenditure	FY Year
16	Polder-32	36.155	36.232	0.077	Sutarkhali	24-Apr-17	337,118.92	Environmental Mitigation Works	FY 2016-17
17	Polder-32	43.118	43.147	0.029	Sutarkhali	24-Apr-17	103,342.00	Environmental Mitigation Works	FY 2016-17
18	Polder-32	44.561	44.931	0.370	Sutarkhali	20-Mar-16	1,039,924.00	Environmental Mitigation Works	FY 2015-16
19	Polder-32	44.907	44.935	0.028	Sutarkhali	11-May-17	108,959.00	Environmental Mitigation Works	FY 2016-17
20	Polder-32	45.062	45.100	0.038	Shibsha River	27-Mar-17	631,551.00	Environmental Mitigation Works	FY 2016-17
21	Polder-33	0.130	0.280	0.150	Banisanta	2-Jun-16	386,000.00	Environmental Mitigation Works	FY 2015-16
22	Polder-33	0.600	1.300	0.700	Banisanta	2-Jun-16	1,159,000.00	Environmental Mitigation Works	FY 2015-16
23	Polder-33	1.190	1.432	0.242	Banisanta	25-Mar-16	456,000.00	Environmental Mitigation Works	FY 2015-16
24	Polder-33	17.447	17.547	0.100	Ramnagar	19-Jan-16	3,601,000.00	Environmental Mitigation Works	FY 2015-16
25	Polder-33	1.220	1.332	0.112	Baniashanta	25-May-17	663,558.00	Environmental Mitigation Works	FY 2016-17
26	Polder-33	48.800	48.875	0.075	Banisanta	15-Mar-17	1,175,520.00	Environmental Mitigation Works	FY 2016-17
27	Polder-33	48.800	48.875	0.075	Banisanta	15-Mar-16	1,175,520.00	Environmental Mitigation Works	FY 2016-17
28	Polder-35/1	2.100	2.466	0.366	Baleswar	8-May-17	609,128.55	Environmental Mitigation Works	FY 2016-17
29	Polder-35/1	20.082	20.163	0.081	Sarankhola	1-Apr-16	100,000.00	Environmental Mitigation Works	FY 2015-16
30	Polder-35/1	24.430	24.500	0.070	Sarankhola	23-Apr-17	1,793,272.30	Environmental Mitigation Works	FY 2016-17
31	Polder-35/1	24.703	24.864	0.161	Southkhali	21-Jun-17	2,080,957.39	Environmental Mitigation Works	FY 2016-17

Royal HaskoningDHV Enhancing Society Together Leadeng Today for Tomerrow

CEIP-1 Progress Report No. 58 – February 2020 Page 69 of 123

SL.No.	Polder No.	Chainage From	Chainage To	Length (Km)	Name of locations	Engineer Approved Date	Estimated Cost in BDT	Head of Expenditure	FY Year
32	Polder-35/1	24.673	24.864	0.191	Bogi	19-Jun-17	2,080,957.39	Environmental Mitigation Works	FY 2016-17
33	Polder-35/1	63.050	63.106	0.056	Morelgonj	1-Mar-16	1,317,000.00	Environmental Mitigation Works	FY 2015-16
34	Polder-35/1	63.112	63.128	0.016	Same as 63.050 to 63.106	1-Mar-16	0.00	Environmental Mitigation Works	FY 2015-16
35	Polder-35/3	3.394	3.494	0.100	MollikerBer	27-Apr-17	418,530.02	Environmental Mitigation Works	FY 2016-17
36	Polder-35/3	7.176	7.905	0.729	Panchamala of Dema	22-Mar-16	533,000.00	Environmental Mitigation Works	FY 2016-17
37	Polder-35/3	9.558	9.597	0.039	Panchamala of Dema	22-Mar-16	23,000.00	Environmental Mitigation Works	FY 2016-17
38	Polder-35/3	9.815	9.887	0.072	Panchamala of Dema	22-Mar-16	34,000.00	Environmental Mitigation Works	FY 2016-17
39	Polder-35/3	29.865	29.965	0.100	Radhaballab	27-Mar-16	1,070,000.00	Environmental Mitigation Works	FY 2015-16
Total				7.62			39,991,142		



SL.No.	Polder No.	Chainage From	Chainage To	Length (Km)	Name of locations	Engineer Approved Date	Estimated Cost in BDT	Head of Expenditure	FY Year
1.	Polder-32	2.805	2.850	0.045	Gunari of Sutharkhali	7-Jun-18	287,852.00	Physical & Price Contingency	FY 2017-18
2.	Polder-32	2.765	2.858	0.093	Gunari of Sutharkhali	1-Aug-18	474,946.00	Physical & Price Contingency	FY 2018-19
3.	Polder-32	3.093	3.633	0.540	Gunari of Sutharkhali	2-Aug-16	277,000.00	Physical & Price Contingency	FY 2016-17
4.	Polder-32	3.130	3.180	0.050	Gunari of Sutharkhali	11-Sep-17	317,883.95	Physical & Price Contingency	FY 2017-18
5.	Polder-32	3.103	3.241	0.138	Gunari of Sutharkhali	31-Oct-16	593,800.00	Physical & Price Contingency	FY 2016-17
6.	Polder-32	8.060	8.100	0.040	Kalibari	18-Nov-17	77,000.00	Physical & Price Contingency	FY 2018-19
7.	Polder-32	8.321	8.414	0.093	Kalibari	1-May-17	530,000.00	Physical & Price Contingency	FY 2017-18
8.	Polder-32	8.350	8.385	0.035	Kalibari	1-Dec-16	60,000.00	Physical & Price Contingency	FY 2016-17
9.	Polder-32	8.586	8.729	0.143	Kamarkhola	27-Aug-17	922,055.59	Physical & Price Contingency	FY 2017-18
10.	Polder-32	8.600	8.670	0.070	Kalibari	26-Jun-17	150,000.00	Physical & Price Contingency	FY 2017-18
11.	Polder-32	8.650	8.713	0.063	Kamarkhola	6-Jul-17	113,492.00	Physical & Price Contingency	FY 2017-18
12.	Polder-32	13.604	13.644	0.040	Sutarkhali	21-Aug-17	311,091.06	Physical & Price Contingency	FY 2017-18
13.	Polder-32	16.078	16.326	0.248	Jhaliakhali of Kamarkhola	25-Jul-17	1,181,802.00	Physical & Price Contingency	FY 2017-18
14.	Polder-32	16.030	16.300	0.270	Jhaliakhali of Kamarkhola	25-Mar-18	1,033,085.00	Physical & Price Contingency	FY 2017-18
15.	Polder-32	16.078	16.326	0.248	Jhaliakhali of Kamarkhola	28-Sep-17	1,154,217.71	Physical & Price Contingency	FY 2017-18

Royal HaskoningDHV Enhancing Society Together Leading Today for Tomerrow

Table 3-55. Detailed of Emergency	Works under the head of "Physical & Price Contingencies"
Tuble 5 551 Decaned of Emergency	works and child near of thysical at free containgencies

CEIP-1 Progress Report No. 58 – February 2020 Page 71 of 123

SL.No.	Polder No.	Chainage From	Chainage To	Length (Km)	Name of locations	Engineer Approved Date	Estimated Cost in BDT	Head of Expenditure	FY Year
16.	Polder-32	16.135	16.395	0.260	Jhaliakhali of Kamarkhola	5-Jun-18	1,712,969.00	Physical & Price Contingency	FY 2017-18
17.	Polder-32	16.240	16.300	0.060	Jhaliakhali of Kamarkhola	25-May-18	30,358.00	Physical & Price Contingency	FY 2017-18
18.	Polder-32	16.298	16.525	0.227	Jaliakhali	7-May-16	1,200,000.00	Physical & Price Contingency	FY 2017-18
19.	Polder-32	16.325	16.398	0.073	Jaliakhali	18-Oct-18	706,605.00	Physical & Price Contingency	FY 2018-19
20.	Polder-32	16.514	16.639	0.125	Same amount of Ch. 16.325 to Km 16.398	18-Oct-18	0.00	Physical & Price Contingency	FY 2018-19
21.	Polder-32	16.400	16.445	0.045	Jhaliakhali of Kamarkhola	1-Aug-18	258,751.00	Physical & Price Contingency	FY 2018-19
22.	Polder-32	16.504	16.592	0.088	Jhaliakhali of Kamarkhola	4-Jun-18	539,967.00	Physical & Price Contingency	FY 2017-18
23.	Polder-32	19.150	19.225	0.075	Kamarkhola	5-Apr-17	40,000.00	Physical & Price Contingency	FY 2017-18
24.	Polder-32	19.165	19.265	0.100	Kamarkhola	2-Aug-16	625,000.00	Physical & Price Contingency	FY 2017-18
25.	Polder-32	19.141	19.277	0.136	Kamarkhola	22-Aug-17	122,307.32	Physical & Price Contingency	FY 2017-18
26.	Polder-32	24.759	24.859	0.100	Sharankhola	14-Nov-16	1,859,614.00	Physical & Price Contingency	FY 2017-18
27.	Polder-32	25.659	25.719	0.060	Kamarkhola	17-Nov-16	415,302.00	Physical & Price Contingency	FY 2016-17
28.	Polder-32	30.568	30.618	0.050	Sutarkhali	18-Oct-18	90,967.00	Physical & Price Contingency	FY 2018-19
29.	Polder-32	30.905	31.070	0.165	Sutarkhali	1-Oct-19	1,153,060.25	Physical & Price Contingency	FY 2019-20
30.	Polder-32	31.345	31.387	0.042	Sutarkhali	27-Apr-17	84,867.18	Physical & Price Contingency	FY 2017-18
31.	Polder-32	36.179	36.268	0.089	Sutarkhali	22-Jun-17	164,657.00	Physical & Price Contingency	FY 2016-17

Royal HaskoningDHV Enhancing Society Together Leadeng Today for Tomerrow

CEIP-1

Progress Report No. 58 – February 2020

Page 72 of 123

SL.No.	Polder No.	Chainage From	Chainage To	Length (Km)	Name of locations	Engineer Approved Date	Estimated Cost in BDT	Head of Expenditure	FY Year
32.	Polder-32	36.317	36.365	0.048	Sutarkhali	1-Aug-18	307,884.00	Physical & Price Contingency	FY 2018-19
33.	Polder-32	36.225	36.341	0.116	Sutarkhali	11-Aug-18	150,000.00	Physical & Price Contingency	FY 2017-18
34.	Polder-32	41.570	41.620	0.050	Sutarkhali	22-May-18	468,884.00	Physical & Price Contingency	FY 2017-18
35.	Polder-32	43.115	43.155	0.040	Thursday Bazar, Sutarkhali	1-Aug-18	129,624.00	Physical & Price Contingency	FY 2018-19
36.	Polder-32	44.900	45.120	0.220	Sutarkhali	20-Aug-18	508,047.00	Physical & Price Contingency	FY 2018-19
37.	Polder-32	44.957	45.083	0.126	Kalabogi	1-May-16	926,000.00	Physical & Price Contingency	FY 2018-19
38.	Polder-32	44.575	44.826	0.251	Kalabogi	23-Jun-19	1,663,527.00	Physical & Price Contingency	FY 2018-19
39.	Polder-32	45.506	45.518	0.012	Kalabogi	10-May-17	32,000.00	Physical & Price Contingency	FY 2017-18
40.	Polder-32	45.549	45.731	0.182	Sutarkhali	12-Jul-17	1,338,310.00	Physical & Price Contingency	FY 2017-18
41.	Polder-33	1.086	1.127	0.041	Banishanta	19-Sep-17	432,185.30	Physical & Price Contingency	FY 2017-18
42.	Polder-33	1.155	1.184	0.029	Same as 1.086 to 1.127	19-Sep-17	0.00	Physical & Price Contingency	FY 2017-18
43.	Polder-33	0.005	0.060	0.055	Banishanta	1-Jun-17	344,069.00	Physical & Price Contingency	FY 2016-17
44.	Polder-33	1.070	1.116	0.046	Dhangmari	25-May-17	31,798.00	Physical & Price Contingency	FY 2017-18
45.	Polder-33	1.200	1.242	0.042	Baniashanta	20-Aug-18	294,835.00	Physical & Price Contingency	FY 2018-19
46.	Polder-33	0.235	0.280	0.045	Baniashanta	13-Aug-18	416,831.00	Physical & Price Contingency	FY 2018-19
47.	Polder-33	17.465	17.595	0.130	Ramnagar	1-Aug-16	865,000.00	Physical & Price Contingency	FY 2016-17

Royal HaskoningDHV Enhancing Society Together Leading Today for Tomerrow

CEIP-1 Progress Report No. 58 – February 2020 Page 73 of 123

SL.No.	Polder No.	Chainage From	Chainage To	Length (Km)	Name of locations	Engineer Approved Date	Estimated Cost in BDT	Head of Expenditure	FY Year
48.	Polder-33	21.730	21.800	0.070	Dacope	11-Aug-18	464,469.00	Physical & Price Contingency	FY 2018-19
49.	Polder-33	48.575	48.658	0.083	Banishanta	16-Aug-16	594,000.00	Physical & Price Contingency	FY 2017-18
50.	Polder-33	48.653	48.741	0.088	Banisanta	13-Aug-18	1,672,456.00	Physical & Price Contingency	FY 2018-19
51.	Polder-33	48.767	48.836	0.069	Same amount of Ch. 48.653 to 48.741	13-Aug-18	0.00	Physical & Price Contingency	FY 2018-19
52.	Polder-33	48.892	48.972	0.080	Banisanta	11-Sep-18	497,585.00	Physical & Price Contingency	FY 2018-19
53.	Polder-33	48.850	49.100	0.250	Banisanta	16-May-18	2,480,308.98	Physical & Price Contingency	FY 2017-18
54.	Polder-33	48.866	49.020	0.154	Banisanta	22-Jul-19	1,456,203.79	Physical & Price Contingency	FY 2019-20
55.	Polder-33	48.868	49.087	0.219	Banisanta	1-Aug-18	1,097,128.00	Physical & Price Contingency	FY 2018-19
56.	Polder-33	48.930	49.050	0.120	Banisanta	24-Aug-16	1,780,283.00	Physical & Price Contingency	FY 2016-17
57.	Polder-33	49.000	49.045	0.045	Banisanta	10-Oct-17	324,000.00	Physical & Price Contingency	FY 2018-19
58.	Polder-33	49.022	49.099	0.077	Banisanta	11-Oct-17	337,240.00	Physical & Price Contingency	FY 2018-19
59.	Polder-33	49.047	49.075	0.028	Banisanta	21-Sep-17	310,880.00	Physical & Price Contingency	FY 2018-19
60.	Polder-35/1	20.020	20.308	0.288	Sarankhola	1-Jul-16	2,800,000.00	Physical & Price Contingency	FY 2017-18
61.	Polder-35/1	23.812	24.014	0.202	Southkhali	24-Apr-18	394,032.65	Physical & Price Contingency	FY 2017-18
62.	Polder-35/1	23.750	23.910	0.160	Bagi	28-Jul-19	3,088,391.80	Physical & Price Contingency	FY 2019-20
63.	Polder-35/1	23.788	23.823	0.035	Southkhali	10-Jan-18	290,938.46	Physical & Price Contingency	FY 2018-19

Royal HaskoningDHV Enhancing Society Together Leadeng Today for Tomerrow

CEIP-1

Progress Report No. 58 – February 2020

Page 74 of 123

SL.No.	Polder No.	Chainage From	Chainage To	Length (Km)	Name of locations	Engineer Approved Date	Estimated Cost in BDT	Head of Expenditure	FY Year
64.	Polder-35/1	23.967	25.190	1.223	Southkhali	11-Jul-19	5,466,200.55	Physical & Price Contingency	FY 2019-20
65.	Polder-35/1	23.988	24.028	0.040	Sarankhola	24-May-18	355,507.00	Physical & Price Contingency	FY 2018-19
66.	Polder-35/1	23.988	24.028	0.040	Sarankhola	10-Jan-19	257,635.10	Physical & Price Contingency	FY 2018-19
67.	Polder-35/1	24.094	24.154	0.060	Sarankhola	10-Jan-19	535,364.22	Physical & Price Contingency	FY 2018-19
68.	Polder-35/1	24.252	24.329	0.077	Southkhali	29-Jul-18	1,961,705.54	Physical & Price Contingency	FY 2018-19
69.	Polder-35/1	24.273	24.340	0.067	Southkhali	27-Nov-17	1,370,419.82	Physical & Price Contingency	FY 2017-18
70.	Polder-35/1	24.400	24.457	0.057	Sarankhola	1-Aug-16	812,000.00	Physical & Price Contingency	FY 2016-17
71.	Polder-35/1	24.366	24.454	0.088	Bagi	30-Oct-17	1,372,087.83	Physical & Price Contingency	FY 2017-18
72.	Polder-35/1	24.475	24.537	0.062	Bagi	19-Sep-17	761,484.52	Physical & Price Contingency	FY 2016-17
73.	Polder-35/1	24.525	24.605	0.080	Bagi	9-May-18	1,539,821.57	Physical & Price Contingency	FY 2017-18
74.	Polder-35/1	24.594	24.666	0.072	Bagi	30-Oct-17	1,352,571.65	Physical & Price Contingency	FY 2017-18
75.	Polder-35/1	24.815	24.913	0.098	Sarankhola	12-Mar-19	2,355,290.74	Physical & Price Contingency	FY 2018-19
76.	Polder-35/1	24.528	24.598	0.070	Sarankhola	12-Mar-19	445,810.12	Physical & Price Contingency	FY 2018-19
77.	Polder-35/1	24.164	24.251	0.087	Sarankhola	16-May-18	1,847,015.74	Physical & Price Contingency	FY 2017-18
78.	Polder-35/1	23.788	23.833	0.045	Sarankhola		535,205.00	Physical & Price Contingency	FY 2018-19
79.	Polder-35/1	24.590	24.765	0.175	Southkhali	12-Sep-18	2,063,945.09	Physical & Price Contingency	FY 2018-19
80.	Polder-35/1	24.759	24.859	0.100	Southkhali	30-Nov-17	1,801,033.32	Physical & Price Contingency	FY 2017-18
81.	Polder-35/1	24.865	24.955	0.090	Southkhali	3-Dec-17	1,203,275.08	Physical & Price Contingency	FY 2017-18

Royal HaskoningDHV Enhancing Society Together Leadeng Today for Tomerrow

CEIP-1 Progress Report No. 58 – February 2020 Page 75 of 123

SL.No.	Polder No.	Chainage From	Chainage To	Length (Km)	Name of locations	Engineer Approved Date	Estimated Cost in BDT	Head of Expenditure	FY Year
82.	Polder-35/3	0.127	0.168	0.041	MollikerBer	27-Jul-16	550,000.00	Physical & Price Contingency	FY 2016-17
83.	Polder-35/3	0.130	0.170	0.040	MollikerBer	7-May-17	287,000.00	Physical & Price Contingency	FY 2017-18
84.	Polder-35/3	2.826	2.948	0.122	MollikerBer	27-Apr-17	408,850.00	Physical & Price Contingency	FY 2017-18
85.	Polder-35/3	5.500	5.570	0.070	Basbaria	25-Jul-17	20,270.00	Physical & Price Contingency	FY 2018-19
86.	Polder-35/3	7.000	7.007	0.007	Panchamala of Dema	5-Jul-17	14,000.00	Physical & Price Contingency	FY 2018-19
87.	Polder-35/3	9.867	9.917	0.050	MollikerBer	22-Mar-16	26,000.00	Physical & Price Contingency	FY 2016-17
88.	Polder-35/3	9.873	10.083	0.210	Panchamala of Dema	23-Jul-18	1,635,916.00	Physical & Price Contingency	FY 2018-19
89.	Polder-35/3	9.900	10.050	0.150	Dema	7-May-17	1,046,761.94	Physical & Price Contingency	FY 2016-17
90.	Polder-35/3	10.000	10.040	0.040	Panchamala of Dema	19-Jul-17	45,269.00	Physical & Price Contingency	FY 2017-18
91.	Polder-35/3	10.040	10.085	0.045	Panchamala of Dema	18-Jul-17	51,276.00	Physical & Price Contingency	FY 2017-18
92.	Polder-35/3	10.085	10.120	0.035	Panchamala of Dema	19-Aug-17	39,819.00	Physical & Price Contingency	FY 2018-19
93.	Polder-35/3	10.120	10.160	0.040	Panchamala of Dema	20-Aug-17	45,269.00	Physical & Price Contingency	FY 2018-19
94.	Polder-35/3	13.055	13.155	0.100	Radhabollov of Karapara	23-Jul-18	1,564,711.00	Physical & Price Contingency	FY 2018-19
95.	Polder-35/3	13.283	13.315	0.032	Same amount of ch. 13.055 to 13.155	23-Jul-18		Physical & Price Contingency	FY 2018-19
96.	Polder-35/3	13.345	13.400	0.055	Same amount of ch. 13.055 to 13.155	23-Jul-18		Physical & Price Contingency	FY 2018-19
97.	Polder-35/3	13.209	13.242	0.033	Radhaballab	8-Oct-16	445,000.00	Physical & Price Contingency	FY 2017-18
98.	Polder-35/3	13.343	13.366	0.023	Same as 13.209 to 13.242	8-Oct-16		Physical & Price Contingency	FY 2017-18
99.	Polder-35/3	13.483	13.510	0.027	Same as 13.209 to 13.242	8-Oct-16		Physical & Price Contingency	FY 2017-18

Royal HaskoningDHV Enhancing Society Together Leadeng Today for Tomerrow

CEIP-1

Progress Report No. 58 – February 2020

Page 76 of 123

SL.No.	Polder No.	Chainage From	Chainage To	Length (Km)	Name of locations	Engineer Approved Date	Estimated Cost in BDT	Head of Expenditure	FY Year
100.	Polder-35/3	13.110	13.148	0.038	Radhabollov	3-Jun-17	379,048.09	Physical & Price Contingency	FY 2016-17
101.	Polder-35/3	13.569	13.602	0.033	Same as 13.110 to 13.148	3-Jun-17	0.00	Physical & Price Contingency	FY 2016-17
102.	Polder-35/3	13.350	13.387	0.037	Bagerhat	18-Sep-17	268,708.79	Physical & Price Contingency	FY 2017-18
103.	Polder-35/3	13.067	13.187	0.120	Radhaballab	27-Mar-16	1,120,000.00	Physical & Price Contingency	FY 2015-16
104.	Polder-35/3	13.573	13.610	0.037	Radhaballab	27-Mar-16	123,000.00	Physical & Price Contingency	FY 2015-16
105.	Polder-35/3	29.600	29.700	0.100	Khagraghat	26-Aug-17	40,395.00	Physical & Price Contingency	FY 2018-19
106.	Polder-35/3	29.800	29.950	0.150	Same as Ch. 29.600 to 29.700	26-Aug-17		Physical & Price Contingency	FY 2018-19
107.	Polder-35/3	30.000	30.070	0.070	Rampal	12-Jun-17	17,000.00	Physical & Price Contingency	FY 2017-18
108.	Polder-35/3	36.625	36.665	0.040	Rampal	31-Aug-16		Physical & Price Contingency	FY 2016-17
109.	Polder-35/3	37.130	37.325	0.195	MollikerBer	19-Jul-17	30,064.00	Physical & Price Contingency	FY 2018-19
110.	Polder-35/3	37.500	37.550	0.050	Rampal	17-Jul-17	9,543.00	Physical & Price Contingency	FY 2017-18
111.	Polder-35/3	37.624	37.774	0.150	MollikerBer	17-Jul-17	34,000.00	Physical & Price Contingency	FY 2017-18
112.	Polder-35/3	38.585	38.904	0.319	MollikerBer	28-Aug-16	158,010.00	Physical & Price Contingency	FY 2016-17
113.	Polder-35/3	38.560	38.980	0.420	MollikerBer	20-Jul-17	41,290.00	Physical & Price Contingency	FY 2017-18
Total				12.62			76,423,135		Total

Royal HaskoningDHV Enhancing Society Together Leadeng Today for Tomerrow

# 3.5 Task C: Supervise Construction & Administer Contract of Package-2

# 3.5.1 Introduction

This monthly progress Report (MPR) covers all major site activities executed in each of the six Polders up to 29 February, 2020. The Contract was signed on 8<sup>th</sup> March 2017 for the execution of Rehabilitation/Reconstruction and upgrading of six (6) Polders in total, namely Polder 39/2C, 40/2, 41/1, 43/2C, 47/2 and Polder 48 under CEIP-1 (Contract No: CEIP-1/W-02)

The contractor completed administrative work site visits and dossier for the 5% advanced payment and took possession of sites and the employer has paid the 5% advanced payment to the contractor.

Upon receipt of the first instalment 5% Advanced Payment, the Contractor proceeded with the procurement of goods and services to create the team and physical facilities, equipment and/or tools and started work on site. The Contractor has also received 2<sup>nd</sup> instalment of Advance Payment and utilizing to execute the physical work of the Contract.

The revised framework there was provision for replacement of 51 nos. Flushing Inlets. Considering the actual requirement of the field 3 nos. Flushing Inlets (FS-21, FS-22 & FS-23) have been changed from replacing to repair. Hence, the numbers of replacing the Flushing Inlets stand to 48. The item wise physical progress is reflected in the Figure 3-48

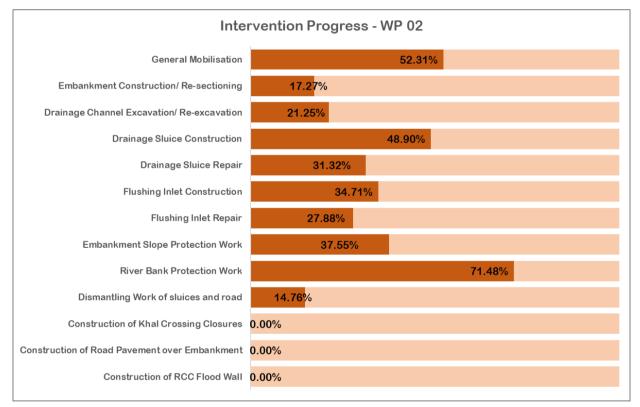


Figure 3-49: Item Wise Progress of Package-2



# 3.5.2 Physical Progress (Mile Stone Matrix)

Item	Unit	Contract		e Program 9-2020		e upto June )19		upto January )20	Curren	t Month		pto February 20	Cumilativ FY 20	e During 19-20
	onic	Quantity	Full	Part	Completed	Partially Completed	Completed	Partially Completed	Completed	Partially Completed	Completed	Partially Completed	Completed	Partially Completed
1	2	3	4	5	6	7	8	9	10=(12-8)	11=(13-9)	12=6+10)	13=(7+11)	14=(12-6)	15=(13-7)
Embankment Construction/Re-sectioning	Km	208.026	100.00	0	18.82	13.30	24.615	23.368	4.247	1.155	28.862	24.523	10.04	24.523
		200.020	100.00		9.03%	23.57%	11.93%	35.41%	1.94%	0.00%	13.87%	35.41%	4.85%	11.84%
Drainage Channel Excavation/Re-excavation	Km	154.558	100.00	0	19.07	0	19.070	0.000	0.311	0.000	19.381	0	0.31	0.00
Drainage Channer Excavation/Ne-excavation		134.330	100.00	0	12.33%	0	12.33%	0	0.21%	0.00%	12.54%	0	0.21%	0.00%
Prainage Sluice Construction	No.	50	23	0	0	19	0	32	0	3	0	35	0	35
	110.	50	23		0	0.09%	0.00%	74.00%	0.00%	0.00%	0.00%	74.00%	0.00%	73.91%
Drainage Sluice Repair	No.	6	3	0	0	1	0	2	0	0	0	2	0	2
	110.	0	5		0.00%	0.08%	0.00%	20.08%	0.00%	0.00%	0.00%	20.08%	0.00%	20.00%
Flushing Inlet Construction	No.	48	30	0	0	15	0	21	0	0	0	21	0	21
	110.	10	50		0%	47.31%	0.00%	65.21%	0.00%	0.00%	0.00%	65.21%	0.00%	17.90%
Flushing Inlet Repair	No.	32	8	0	0	2	1	6	0	2	1	8	1	8
	110.	52	0		0%	2.50%	3.13%	38.27%	0.00%	0.00%	3.13%	38.27%	3.13%	35.77%
Embankment Slope Protection Work	Km	9.476	5	0	0.15	0	0.25	-	0.100	-	0.350	-	0.200	0.00
		5.470	5	0	1.58%	0	2.64%	-	1.06%	-	3.69%	-	2.11%	
River Bank Protection Work	Km	4.920	3	0	1.90	0	3.350	-	0.180	-	3.530	-	1.630	0.00
		7.520			38.62%	0	68.09%	-	3.66%	-	71.75%	-	33.13%	
Construction of Road Pavement	Km	0.00	0	0	-	-	-	-		-	-	-		
Construction of RCC Flood Wall	Km	0.00	0	0	-	-	-	-	-	-	-	-		
Closure Dam Construction	No.	8	4	0	-	-	-	-	-	-	-	-		

DevCon Leading Today for Tomorrow

Table 3-56:	Physical Works	s Status of Package	-02 as on 29 Fel	oruary 2020
-------------	----------------	---------------------	------------------	-------------

# Table 3-57: Polder wise Physical Works status of Package-2 as on 29 February 2020

	DS FS Construction Summary																
Package #	Polder No	Number of DS	Dropped	Revised target of DS	100% Completed	Ongoing	Yet to Start	Overall Progress (%)	Sluice in operation.	Number of FS	Dropped	Revised target of FS	100% Completed	Ongoing	Yet to Start	Overall Progress (%)	Sluice in Operation
	39/2C	13	0	13	0	5	8	24.38%	0	21	0	21	0	0	21	0.00%	0
	40/2	9	0	9	0	5	4	44.88%	0	11	8	3	0	3	0	84.82%	0
	41/1	10	0	10	0	9	1	66.77%	0	16	5	11	0	8	3	57.75%	0
2	43/2C	8	0	8	0	6	2	36.38%	0	15	8	7	0	4	3	31.07%	0
	47/2	4	0	4	0	4	0	89.13%	0	5	2	3	0	3	0	87.50%	0
	48	6	0	6	0	6	0	73.88%	0	3	0	3	0	3	0	85.00%	0
	Total	50	0	50	0	35	15	49.59%	0	71	23	48	0	21	27	22.88%	0

								C	S FS Rej	oair Sur	nmary						
Package #	Polder No	Number of DS	Number of Dropped	Revised target of DS Repair	100% Completed	Ongoing	Yet to Start	Overall Progress (%)	Sluice in operation.	Number of FS	Number of Dropped	Revised target of FS Repair	100% Completed	Ongoing	Yet to Start	Overall Progress (%)	Sluice in operation.
	39/2C	0	0	0	0	0	0	NA	0	0	0	0	0	0	0	NA	0
	40/2	3	0	3	0	1	2	25.58%	0	11	0	11	0	3	8	21.68%	0
	41/1	0	0	0	0	0	0	NA	0	13	1	12	1	3	8	16.38%	0
2	43/2C	0	0	0	0	0	0	NA	0	7	0	7	0	0	7	0.00%	0
	47/2	0	0	0	0	0	0	NA	0	2	0	2	0	2	0	85.00%	0
	48	3	0	3	0	1	2	14.58%	0	0	0	0	0	0	0	NA	0
	Total	6	0	6	0	2	4	20.08%	0	33	1	32	1	8	23	18.91%	0

		Bank Pro	tection Worl	< Summary	Slope Pro	tection Wo	rk Summary	Drainage	Channel Exe	cavation Su	ummary	CC Block P	roduction	Status
Package No	Polder No	Target Length (Km)	Completed Length (Km)	% Completed	Target Length (Km)	Completed Length (Km)	% Completed	Number of Canals	Target Length (Km)	Completed Length (Km)	% Completed	Target Quantity	Production Quantity	% Completed
Package 2	39/2C	3.500	2.940	84.00%	4.000	0.00	0.00%	11	57.23	0.00	0.00%	5,985,778	4,410,068	73.68%
Package 2	40/2	0.000	0.000	NA	1.137	0.00	0.00%	11	4.23	1.83	43.25%	429,969	183,374	42.65%
Package 2	41/1	0.400	0.300	75.00%	0.000	0.00	NA	8	23.13	2.82	12.20%	577,846	270,986	46.90%
Package 2	43/2C	0.500	0.000	0.00%	0.261	0.00	0.00%	8	28.08	2.74	9.76%	435,342	54,635	12.55%
Package 2	47/2	0.520	0.290	55.77%	0.000	0.00	NA	4	9.17	9.17	100.00%	482,227	316,097	65.55%
Package 2	48	0.000	0.000	NA	4.078	0.35	8.58%	11	32.72	2.82	8.63%	539,493	226,412	41.97%
	Package 2	4.920	3.530	71.75%	9.476	0.350	3.69%	53	154.558	19.381	12.54%	8,450,654	5,461,572	64.63%

		Embanl	kment Co	nstructio	n/ Resecti	oning Sur	nmary							Par	tly Comple	ted
Package No	Polder No	Target Length (Km)	Completed Length (Km)		New Emb. Length (Km)	Completed New Emb. Length (Km)	% Completed	Resectionin g Length (Km)	Completed Resectioning Length (Km)	% Completed	Retd. Emb. Length (Km)	Completed Retd. Emb. Length (Km)	% Completed	New Emb. Length (Km)	Resectioning Length (Km)	
Package 2	39/2C	59.250	0.70	1.18%	59.25	0.70	1.18%	0.00	0.00	NA	0.00	0.00	NA	1.00	0.00	0.00
Package 2	40/2	34.200	4.15	12.13%	0.00	0.00	NA	34.20	4.15	12.13%	0.00	0.00	NA	0.00	7.04	0.00
Package 2	41/1	33.571	1.90	5.66%	0.00	0.00	NA	31.32	1.90	6.07%	2.25	0.00	0.00%	0.00	9.03	0.85
Package 2	43/2C	25.505	4.50	17.64%	0.00	0.00	NA	24.93	4.50	18.05%	0.58	0.00	0.00%	0.00	3.00	0.00
Package 2	47/2	17.567	16.54	94.13%	0.00	0.00	NA	16.54	16.54	100.00%	1.03	0.00	0.00%	0.00	0.00	0.00
Package 2	48	38.000	1.08	2.83%	0.00	0.00	NA	38.00	1.08	2.83%	0.00	0.00	NA	0.00	3.60	0.00
	Package 2	208.093	28.862	13.87%	59.250	0.700	1.18%	144.985	28.162	19.42%	3.86	0.00	0.00%	1.000	22.673	0.850

Royal HaskoningDHV Enhancing Society Together

# CEIP-1

Progress Report No. 58 – February 2020

Page 80 of 123

#	Polder	Location	Status of Work	Length (Km)	Starting Chainage (Km)	End Chainage (Km)	Type of Work (New/ Retd./ Resectioning)	LA Problem	LA - Current Status	Required Earthwork Quantity (Cum)	Completed Earthwork Quantity (Cum)	Required Dressing & Turfing (Sqm)	Completed Dressing and turfing (Sqm)	Completed Earthwork %	Completed Dressing and turfing %	Progress as of February 2020		Partly Completed Length (km)	
Packag	e 2																		
138	39/2C	Pirojpur & Jalukathi	Yet to Start	37.300	0.000	37.300	New	Y	Taka	1,211,825	-			0.00%	0.00%	0.00%	0.000	0.000	Land Problem
139	39/2C	Pirojpur & Jalukathi	Ongoing	1.700	37.300	39.000	New	N	Possession	102,000	67,500			66.18%	0.00%	60.88%	0.700	1.000	Work in Progress
140	39/2C	Pirojpur & Jalukathi	Yet to Start	20.250	39.000	59.250	New	Y	Taka	635,492				0.00%	0.00%	0.00%		0.000	Land Problem
141	39/2C	Pirojpur & Jalukathi	Yet to Start	0.000															
142	40/2	Pathargata Mouza	Yet to Start	1.240	0.000	1.240	Resectioning	Pourashava CC Road	NA					0.00%	0.00%	0.00%			Pourashava cc Road. Work is under suspension as per letter no CEIP- 1/52/225 Dated 20.02. 2019 issued by the Project Director.
143	40/2	Pathargata Mouza	Ongoing	1.760	1.240	3.000	Resectioning	Yes	Received	120,647	28,000			23.21%	0.00%	21.35%	0.000	1.240	Work in Progress
144	40/2	Gohorpur	Yet to Start	1.150	3.000	4.150	Resectioning	No	NA	57,701				0.00%	0.00%	0.00%			Program for next year.
145	40/2	Gohorpur	Ongoing	1.700	4.150	5.850	Resectioning	No	NA	19,892	19,892	31,830	23,281	100.00%	73.14%	97.85%	1.700	0.000	Work in Progress
146	40/2	Gohorpur	Yet to Start	0.100	5.850	5.950	Resectioning	No	NA	2,073				0.00%	0.00%	0.00%			Embankment work will be done with FS- 4/1 & near to completion.
147	40/2	Gohorpur	Ongoing	0.700	5.950	6.650	Resectioning	No	NA	16,002	16,002	13,106	10,175	100.00%	77.64%	98.21%	0.700	0.000	Work in Progress
148	40/2	Nijlathimara	Ongoing	0.850	6.650	7.500	Resectioning	No	NA	18,943	4,100		-	21.64%	0.00%	19.91%	0.000	0.850	Work in Progress
149	40/2	Nijlathimara	Yet to Start	1.500	7.500	9.000	Resectioning	No	NA	30,937				0.00%	0.00%	0.00%			Program for next year
150	40/2	Tangra Mouza	Ongoing	1.500	9.000	10.500	Resectioning	No	NA	45,975	22,480		-	48.90%	0.00%	44.98%	0.000	1.500	Work in Progress
151	40/2	Gapbharia	Yet to Start	1.500	10.500	12.000	Resectioning	No	NA	86,084				0.00%	0.00%	0.00%			Program for next year
152	40/2	Tapalbaria	Ongoing	0.850	12.000	12.850	Resectioning	No	NA	51,650	25,900		-	50.15%	0.00%	46.13%	0.000	0.850	Work in Progress
153	40/2	Tapalbaria	Ongoing	1.150	12.850	14.000	Resectioning	No	NA	109,488	65,000			59.37%	0.00%	54.62%	0.000	1.150	Work in Progress
154	40/2	Tapalbaria	Ongoing	1.000	14.000	15.000	Resectioning		nd placed to		12,000			14.24%	0.00%	13.10%	0.000	0.350	Work in Progress
155	40/2	Tapalbaria	Yet to Start	2.700	15.000	17.700	Resectioning	No	NA	250,790				0.00%	0.00%	0.00%			Program for next year
156 157	40/2	Char donai Mouza	Yet to Start Ongoing	0.750	17.700 18.450	18.450	Resectioning	No No	NA NA	53,664 86,578	50.000		-	0.00% 57.75%	0.00% 0.00%	0.00% 53.13%	0.300	0.700	Work started very soon
157	40/2 40/2	Char donai Mouza Char donai Mouza	Yet to Start	1.550	19.450	19.450 21.000	Resectioning Resectioning	Yes	Fund placed	124,382	50,000		-	0.00%	0.00%	0.00%	0.300	0.700	Work in Progress Program for next year
	40/2	Char donai Mouza	Yet to Start	0.550	21.000	21.550	Resectioning	No	to DC Possession received	41,131	8,500						0.000	0.400	Work in Progress
159	40/2	Char donai Mouza	Ongoing	1.450	21.550	23.000	Resectioning	No	NA	41,856	41,000		-	97.95%	0.00%	90.12%	1.450	0.000	Work in Progress
160	40/2	Hoglapasha	Yet to Start	4.520	23.000	27.520	Resectioning	LGED Road	NA					0.00%	0.00%	0.00%			LGED Paved Road. Work is under suspension as per letter no CEIP- 1/S2/225 Dated 20.02. 2019 issued by the Project Director.
161	40/2	Hatempur & Boraitola	Yet to Start	4.715	27.520	32.235	Resectioning	RHD Road	NA					0.00%	0.00%	0.00%			RHD Paved Road. Work is under suspension as per letter no CEIP- 1/S2/225 Dated 20.02, 2019 issued by the Project Director.
162	40/2	Hatempur & Boraitola	Yet to Start	1.765	32.235	34.000	Resectioning	Pourashava Carpeting Road	NA					0.00%	0.00%	0.00%			Pourashava Paved Road. Work is under suspension as per letter no CEIP- 1/52/225 Dated 20.02. 2019 issued by the Project Director.
163	40/2	Pathargata Mouza	Yet to Start	0.200	34.000	34.200	Resectioning	Pourashava cc Road	NA					0.00%	0.00%	0.00%			Pourashava cc Road. Work is under suspension as per letter no CEIP- 1/52/225 Dated 20.02. 2019 issued by the Project Director.

Royal HaskoningDHV Enhancing Society Together Leading Teday for Tomerrow

CEIP-1 Progress Report No. 58 – February 2020 Page 81 of 123

*	Polder	Location	Status of Work	Length (Km)	Starting Chainage (Km)	End Chainage (Km)	Type of Work (New/ Retd./ Resectioning)	LA Problem	LA - Current Status	Required Earthwork Quantity (Cum)	Completed Earthwork Quantity (Cum)	Required Dressing & Turfing (Sqm)	Completed Dressing and turfing (Sqm)	Completed Earthwork %	Completed Dressing and turfing %			Partly Completed Length (km)	Remarks
Packag	e 2										(22)								
164	41/1	Ayla Patakata UP	Ongoing	2.250	0.000	2.250	Resectioning	No	N/A	57,203	32,000			55.94%	0.00%	51.47%	1.250	1.000	Work in Progress
165	41/1	Burir Char UP	Yet to Start	0.750	2.250	3.000	Resectioning	RHD Road	NA					0.00%	0.00%	0.00%			RHD Carpeting Road. Work is under suspension as per letter no CEIP- 1/S2/225 Dated 20.02. 2019 issued by the Project Director.
166	41/1	Burir Char UP	Ongoing	2.250	3.000	5.250	Retired	No	N/A	197,000	36,000			18.27%	0.00%	16.81%	0.000	0.850	Program for next year. Shop drawing is under process
167	41/1	Burir Char UP	Ongoing	7.550	5.250	12.800	Resectioning	No	N/A	188,475	132,500			70.30%	0.00%	64.68%	0.00	7.730	Work in Progress
168	41/1	Burir Char UP	Ongoing	0.950	12.800	13.750	Resectioning	No	N/A	51,709	45,000			87.03%	0.00%	80.06%	0.65	0.300	Work in Progress
169	41/1	Burir Char UP	Yet to Start	0.250	13.750	14.000	Resectioning	No	N/A	15,663				0.00%	0.00%	0.00%			Program for next year.
170	41/1	Burir Char UP	Yet to Start	4.650	14.000	18.650	Resectioning	No	NA	78,864				0.00%	0.00%	0.00%			Program for next year.
171	41/1	Burir Char UP	Yet to Start	2.050	18.650	20.700	Resectioning	Pourashava Road	NA					0.00%	0.00%	0.00%			Pourashavah Carpeting Road. Work is under suspension as per letter no CEIP- 1/S2/225 Dated 20.02. 2019 issued by the Project Director.
172	41/1	Burir Char UP	Yet to Start	6.560	20.700	27.260	Resectioning	RHD Road	NA					0.00%	0.00%	0.00%			RHD Carpeting Road. Work is under suspension as per letter no CEIP- 1/S2/225 Dated 20.02. 2019 issued by the Project Director.
173	41/1	Burir Char UP	Yet to Start	6.000	27.260	33.260	Resectioning	No	N/A					0.00%	0.00%	0.00%			Program for next year. Shop drawing is under process
174	41/1	Burir Char UP	Yet to Start	0.311	33.260	33.571	Resectioning	No	N/A					0.00%	0.00%	0.00%			Program for next year. Shop drawing is under Prepation
175	43/2C	Suhari	Yet to Start	0.074	0.000	0.074	Resectioning	RHD Road	NA	2,832	0			0.00%	0.00%	0.00%			RHD Carpeting Road. Work is under suspension as per letter no CEIP- 1/S2/225 Dated 20.02. 2019 issued by the Project Director.
176	43/2C		Ongoing	0.851	0.074	0.925	Resectioning		linistry of Lan		7,000			16.66%	0.00%	15.33%	0.000	0.350	Work in Progress
177		Bauria	Ongoing	0.400	0.925	1.325	Resectioning		aiting for DLA		12,341			100.00%	0.00%	92.00%	0.400	0.000	Work in Progress
178 179	43/2C 43/2C	Gabua Boro Gabua	Ongoing Yet to Start	2.703 0.872	4.028	4.028	Resectioning	Yes LGED Road	aiting for DLA	74,670	16,000			21.43% 0.00%	0.00%	19.71% 0.00%	0.000	0.600	Work in Progress LGED Carpeting Road. Work is under suspension as per letter no CEIP- 1/S2/225 Dated 20.02. 2019 issued by the Project Director.
180	43/2C	Boro Gabua	Ongoing	0.950	4.900	5.850	Resectioning	Yes	aiting for DLA	22,817	21,000			92.04%	0.00%	84.67%	0.000	0.950	Work in Progress
181	43/2C	Boro Gabua	Yet to Start	1.650	5.850	7.500	Resectioning	LGED Road	NA					0.00%	0.00%	0.00%			LGED Carpeting Road. Work is under suspension as per letter no CEIP- 1/S2/225 Dated 20.02. 2019 issued by the Project Director.
182	43/2C	Goikhali	Ongoing	5.690	7.500	13.190	Resectioning	Yes	linistry of Lan	124,952	55,000			44.02%	0.00%	40.50%	3.100	0.700	Work in Progress
183	43/2C	East Golkhali	Yet to Start	0.148	13.190	13.338	Resectioning	Yes	ce Section-4 Se	rved				0.00%	0.00%	0.00%			Program for next year
184	43/2C	East Golkhali	Yet to Start	0.577	13.338	13.915	Retired	Yes	e Section-4 S	erved				0.00%	0.00%	0.00%			Program for next year
185	43/2C	East Golkhali & Badar pur	Yet to Start	3.855	13.915	17.770	Resectioning	Yes	ce Section-4 Se	rved				0.00%	0.00%	0.00%			Program for next year
186	43/2C	Kalirchar	Yet to Start	0.330	17.770	18.100	Resectioning	Yes	Ministry of Lanc	I				0.00%	0.00%	0.00%			Program for next year
187	43/2C	Suharinij Char	Yet to Start	2.600	18.100	20.700	Resectioning	Yes	sal under Prepa	ration				0.00%	0.00%	0.00%			Program for next year
188	43/2C	Suharinij Char	Ongoing	1.700	20.700	22.400	Resectioning	Yes	sal under Prepa	64,993	41,000			63.08%	0.00%	58.04%	1.000	0.400	Work in Progress
189	43/2C	Suharinij Char	Yet to Start	0.760	22.400	23.160	Resectioning	Yes	linistry of Lan	d				0.00%	0.00%	0.00%			Program for next year
190	43/2C	Suhari	Yet to Start	1.990	23.160	25.150	Resectioning	Yes	Vaiting for DLA	c				0.00%	0.00%	0.00%			Program for next year
191	43/2C	Suhari	Yet to Start	0.355	25.150	25.505	Resectioning	RHD Road	NA					0.00%	0.00%	0.00%			RHD Carpeting Road. Work is under suspension as per letter no CEIP- 1/S2/225 Dated 20.02. 2019 issued by the Project Director.

Royal HaskoningDHV Enhancing Society Together Leading Teday for Tomerrow

CEIP-1

Progress Report No. 58 – February 2020

Page 82 of 123

#	Polder	Location	Status of Work	Length (Km)	Starting Chainage (Km)	End Chainage (Km)	Type of Work (New/ Retd./ Resectioning)	LA Problem	LA - Current Status	Required Earthwork Quantity (Cum)	Completed Earthwork Quantity (Cum)		Completed Dressing and turfing (Sqm)		Completed Dressing and turfing %	Progress as of February 2020	Completed Length (km)	Partly Completed Length (km	
Package	2																		
192	47/2	Piarpur	Ongoing	2.100	0.000	2.100	Resectioning	No	NA	9,178	9,178	14,278	12,061	100.00%	84.47%	98.76%	2.10	0.000	Work completed
193	47/2	Piarpur	Yet to Start	0.513	2.100	2.613	Retired	Yes	e is under prep	22,731				0.00%	0.00%	0.00%	0.00	0.000	Program for next Year
194	47/2	Piarpur	Ongoing	3.558	2.613	6.171	Resectioning	No	NA	58,516	58,515	56,220	47,360	100.00%	84.24%	98.74%	3.56	0.000	Work completed
195	47/2	Kichikata	Yet to Start	0.518	6.171	6.689	Retired	Yes	e is under prep	26,664				0.00%	0.00%	0.00%	0.00	0.000	Program for next year
196	47/2	Kichikata	Ongoing	6.361	6.689	13.050	Resectioning	No	NA	48,369	48,369	84,575	71,489	100.00%	84.53%	98.76%	6.36	0.000	Work completed
197	47/2	Thankhola	Ongoing	4.517	13.050	17.567	Resectioning	No	NA	48,526	48,525	60,057	50,765	100.00%	84.53%	98.76%	4.52	0.000	Work completed
198	48	Khajura	Yet to Start	0.534	0.000	0.534	Resectioning	No	NA	3,950				0.00%	0.00%	0.00%			PrProgram for next year.
199	48	Tolatali, Chapali & Char Chapali	Yet to Start	15.600	0.534	16.134	Resectioning	LGED Road	NA					0.00%	0.00%	0.00%			LGED Carpeting Road. Work is under suspension as per letter no CEIP- 1/S2/225 Dated 20.02. 2019 issued by the Project Director.
200	48	Char Chapali	Ongoing	0.316	16.134	16.450	Resectioning	No	NA	5,513	5,513		-	100.00%	0.00%	92.00%	0.316	0.000	Work in Progress
201	48	Ashakhali	Ongoing	0.685	16.450	17.135	Resectioning	No	NA	115,564	92,000		-	79.61%	0.00%	73.24%	0.00	0.685	Work in Progress
	48	Ashakhali	Yet to Start	0.865	17.135	18.000	Resectioning	No	NA	120,046	91,907						0.00	0.865	Work in Progress
202	48	Ashakhali	Yet to Start	11.450	18.000	29.450	Resectioning	No	NA	1,223,421				0.00%	0.00%	0.00%			Program for next year
203	48	Kuakata Beach	Yet to Start	1.202	29.450	30.652	Resectioning	LGED Road	NA	51,458				0.00%	0.00%	0.00%			LGED Carpeting Road. Work is under suspension as per letter no CEIP- 1/S2/225 Dated 20.02. 2019 issued by the Project Director.
204	48	Kuakata Beach	Ongoing	0.148	30.652	30.800	Resectioning	No	NA	7,392	5,914			80.01%	0.00%	73.60%	0.00	0.148	Work in Progress
205	48	Kuakata Beach	Ongoing	1.215	30.800	32.015	Resectioning	No	NA	40,658	28,365			69.76%	0.00%	64.18%	0.41	0.805	Work in Progress
206	48		Ongoing	2.285	32.015	34.300	Resectioning	No	NA	110,109	30,000			27.25%	0.00%	25.07%	0.00	1.000	Work in Progress
207	48		Ongoing	0.250	34.300	34.550	Resectioning	No	NA	25,871	25,871	3,277	3,113	100.00%	95.00%	99.60%	0.25		Work in Progress
208	48		Ongoing	0.328	34.550	34.878	Resectioning	No	NA	23,428	11,714			50.00%	0.00%	46.00%	0.10	0.100	Work in Progress
209	48		Yet to Start	3.122	34.878	38.000	Resectioning	No	NA	234,775				0.00%	0.00%	0.00%			Program for next year

N.B: The progress of Construction / Re-Sectioning of Embankment in Package-2 is in a preliminary stage for Land Problem. Hence, the chainages of embankment so far started has been incorporated in the above table and the remaining chainage may be treated as untouched.

Leading Today for Tomorrow

Royal HaskoningDHV

# Table 3-59: Detailed Information of Construction of Drainage Channel for Package-2

							or Brain	2	5
#	Polder	Name of Khal	Status of Work	Length (Km)	Completed Length (km)	Required Quantity (Cum)	Achieved Quantity (Cum)	Status as of February, 2020	
Package 2									
1	39/2C	Chokeydev Khal	Yet to Start	5.500	0.000	28,453.29	-	0.00%	Proposed DS have still not completed for which the connecting diversion channel has not yet been taken up.
2	39/2C	Pona Khal	Yet to Start	20.000	0.000	102,282.25	-	0.00%	Do
3	39/2C	Bakshi Khal Br. 2	Yet to Start	3.000	0.000	15,519.98		0.00%	Do
4	39/2C	Dasher Khal	Yet to Start	3.750	0.000	19,399.97	-	0.00%	Do
5	39/2C	Juniher Khal	Yet to Start	3.000	0.000	15,519.98	-	0.00%	Do
6	39/2C	Teli Khali Khal	Yet to Start	4.500	0.000	23,279.97		0.00%	Do
7	39/2C	Chakluia Khal	Yet to Start	5.500	0.000	28,453.29		0.00%	Do
8	39/2C	Hetalia Khal	Yet to Start	3.500	0.000	18,106.64	-	0.00%	Do
9	39/2C	Nodmollar Khal	Yet to Start	4.000	0.000	20,693.30	-	0.00%	Do
10	39/2C	Dagrey Khal	Yet to Start	2.000	0.000	10,346.65	-	0.00%	Do
11	39/2C	Bauner Khal	Yet to Start	2.480	0.000	12,829.85	-	0.00%	Do
12	40/2	Mutainer Khal	Yet to Start	2.400	0.000	42,571.38	-	0.00%	Program for next year
13	40/2	Adhania Khal	Dropped	2.250	0.000	23,507.00	-	0.00%	The work is executed by the BWDB
14	40/2	Nijladiamar Khal	Dropped	3.000	0.000	43,613.08	-	0.00%	The work is executed by the BWDB
15	40/2	Ganpara Khal - 1	Dropped	5.000	0.000		-	0.00%	The work is executed by the BWDB
16	40/2	Keoratala Khal	Completed	1.829	1.829	36,574.00	35,558.00	100.00%	Completed
17	40/2	Charduani Khal	Dropped	4.000	0.000	73,031.75	-	0.00%	The work is executed by the BWDB
18	40/2	Hoglapasha Khal	Dropped	3.000	0.000	57,367.59	-	0.00%	The work is executed by the BWDB
19	40/2	Munshigonj Khal	Dropped	0.500	0.000	1,663.75	-	0.00%	The work is executed by the BWDB
20	40/2	Maser Khal	Dropped	2.500	0.000	37,548.50	-	0.00%	The work is executed by the BWDB
21	40/2	Kajibari Khal	Dropped	2.000	0.000	38,060.00	-	0.00%	The work is executed by the BWDB
22	40/2	Boroitola Khal	Dropped	3.500	0.000	73,238.00	-	0.00%	The work is executed by the BWDB
23	41/1	Lobongla Khal	Yet to Start	4.073	0.000	14,393.64	-	0.00%	Next year Program
24	41/1	Shonakhali Khal	Dropped	0.887	0.000	17,187.50	-	0.00%	The work is executed by the BWDB
25	41/1	Charakgasia Khal	Dropped	0.729	0.000	6,789.75	-	0.00%	The work is executed by the BWDB
26	41/1	Charnalar Khal	Ongoing	1.260	1.110	18,345.00	16,323.00	88.10%	Work in Progress
27	41/1	Burirchar Khal	Yet to Start	6.930	0.000	38,439.50	-	0.00%	Next year Program
28	41/1	Lobongla Khal Br. 1	Yet to Start	4.390	0.000	161,561.13	-	0.00%	Next year Program
29	41/1	Napit Khali Khal	Ongoing	1.813	1.713	23,564.00	21,848.00	94.48%	Work in Progress
30	41/1	Choto Lobongla Khal	Yet to Start	4.667	0.000	15,440.15	-	0.00%	Next year Program
31	43/2C	Chadkokai Khal	Yet to Start	2.540	0.000	52,809.00	-	0.00%	Proposed DS have still not completed for which the
32	43/2C	Jamaluddin Khal	Yet to Start	3.961	0.000	13,549.81		0.00%	connecting diversion channel has not yet been taken up Do
33	43/2C	Mushir Khal - 01	Yet to Start	6.793	0.000	29,157.81		0.00%	Do
34	43/2C	Mushir Khal	Yet to Start	2.448	0.000	1,029.10		0.00%	Do
35	43/2C	Pollar Khal	Ongoing	2.264	0.300	41,624.00	3,500.00	13.25%	Do
36	43/2C	Rishir Khal	Yet to Start	1.966	0.000	5,145.50	-	0.00%	Do
37	43/2C	Taltola Khal	Completed	2.440	2.440	35,930.84	35,715.00	100.00%	Completed
38	43/2C	Golkhali Khal	Yet to Start	5.669	0.000	20,736.35	-	0.00%	Next year program
39	47/2	Eidkhola Khal	Completed	0.676	0.676	8,019.00	8,019.00	100.00%	Completed
40	47/2	Kichikata Khal	Completed	1.700	1.700	13,607.00	13,607.00	100.00%	Completed
41	47/2	Dhankhola Khal	Completed	4.791	4.791	53,943.00	53,943.00	100.00%	Completed
42	47/2	Piarpur Khal	Completed	2.000	2.000	29,714.00	29,714.00	100.00%	Completed
43	48	Khanjurpara Khal	Yet to Start	7.465	0.000	95,332.88	-	0.00%	Land Problem
44	48	Matiranga Khal	Yet to Start	1.925	0.000	9,748.59	-	0.00%	Next year Program
45	48	Loxir Khal	Yet to Start	7.000	0.000	2,420.00	-	0.00%	Next year Program
46	48	Nayapara Khal - 1	Yet to Start	4.057	0.000	42,061.25	-	0.00%	Next year Program
47	48	Tolatali Khal	Yet to Start	5.723	0.000	54,469.25	-	0.00%	Next year Program
48	48	Charchapali Khal	Completed	2.472	2.472	26,483.00	26,483.00	100.00%	Completed
49	48	Kauarchar Khal	Yet to Start	1.000	0.000	7,818.25		0.00%	Next year Program
50	48	Kalaipara Khal	Completed	0.350	0.350	9,547.58	9,547.58	100.00%	Completed
51	48	Goramkhula Khal	Yet to Start	2.726	0.000	30,376.72	-	0.00%	Next year Program
52	48	Khalifar Khal	Dropped	1.866	0.000	6,924.50	-	0.00%	The work is executed by the BWDB
53	48	Maither Khal	Dropped	3.243	0.000	4,983.00	-	0.00%	The work is executed by the BWDB
		Total		187.033	19.381	1,229,296.900	254,257.58	12.54%	
		Revised Total		154.558					



# Table 3-60: Detailed Information of Construction Status of Drainage Sluice for Package-2

#	Type of HS	Sluice Name	Polder	Dropped/ Not Dropped	LA Problem	LA - Current Status	Preparation cofferdam- excavation- dewatering	Foundation sand piling - Sheet Piles	Structure - Concreting Work	Installation CC block placing - Gate	Weighted % progress February 2020)	Remarks
Draina	age Sluice											
1	DS	DS-1	39/2C	Yet to Start	Y	Taka Deposited to DC					0.00%	Due to land problem work not yet started
2	DS	DS-2	39/2C	Yet to Start	Y	do					0.00%	Due to land problem work not yet started
3	DS	DS-3	39/2C	Yet to Start	Y	do					0.00%	Due to land problem work not yet started
4	DS	DS-4	39/2C	Yet to Start	Y	do					0.00%	Due to land problem work not yet started
5	DS	DS-5	39/2C	Yet to Start	Y	do					0.00%	Due to land problem work not yet started
6	DS	DS-6	39/2C	Yet to Start	Y	do					0.00%	Due to land problem work not yet started
7	DS	DS-7	39/2C	Ongoing	N	NA	100%	100%	100%		85.00%	Work in progress
8	DS	DS-8	39/2C	Ongoing	Y	Taka Deposited to DC	80%				8.00%	Work in progress
9	DS	DS-9	39/2C	Yet to Start	Y	do					0.00%	Land problem issue has not yet been resolved
10	DS	DS-10	39/2C	Ongoing	Y	do	100%	100%	50%		57.50%	Work in progress
11	DS	DS-11	39/2C	Ongoing	Y	do	100%	100%	80%		74.00%	Work in progress
12	DS	DS-12	39/2C	Ongoing	N	NA	100%	100%	100%	50%	92.50%	Work in progress
13	DS	DS-13	39/2C	Yet to Start	Y	Taka Deposited to DC	40.00/	10000	40.00/	0.50/	0.00%	Land problem issue has not yet been resolved
14 15	DS	DS-2	40/2	Ongoing	N	NA	100%	100%	100%	25%	88.75%	Work in progress
15	DS	DS-3	40/2	Ongoing	N	NA	100%	100%	100%	40%	91.00%	Work in progress
16	DS	DS-5	40/2	Ongoing	N	NA	100%	100%	99%		84.45%	Work in progress
17	DS	DS-7	40/2	Yet to Start	Y Y	do	10.00/	1000/	700/		0.00%	Due to court case work not yet started
18	DS	DS-7A	40/2	Ongoing Yet to Start	Y Y	Court core	100%	100%	70%		68.50%	Work in progress Due to court case work not yet started
19 20	DS DS	DS-8 DS-9	40/2 40/2	Yet to Start	N N	Court case Court case					0.00% 0.00%	Due to court case work not yet started
20	DS	DS-9 DS-10	40/2 40/2	Ongoing	N	NA	100%	100%	75%		71.25%	Work in progress
21	DS	DS-10 DS-10A	40/2 40/2	Yet to Start	<u>ү</u>	Court case	100%	100 %	/ 370		0.00%	Due to court case work not yet started
23	DS	DS-10A	41/1	Ongoing	N	NA	100%	100%	100%		85.00%	Work in progress
24	DS	DS-2	41/1	Yet to Start	Y		10070	10070	10070		0.00%	Resettlement issue has not yet been resolved
25	DS	DS-3	41/1	Ongoing	Ŷ		90%				9.00%	Work in progress
26	DS	DS-4	41/1	Ongoing	Ŷ		100%	100%	99%		84.45%	Work in progress
27	DS	DS-5	41/1	Ongoing	N	NA	100%	100%	100%	45%	91.75%	Work in progress
28	DS	DS-6	41/1	Ongoing	N	NA	100%	100%	100%	1370	85.00%	Work in progress
29	DS	DS-7	41/1	Ongoing	N	NA	100%	100%	100%		85.00%	Work in progress
30	DS	DS-8	41/1	Ongoing	N	NA	100%	100%	100%		85.00%	Work in progress
31	DS	DS-9	41/1	Ongoing	N	NA	100%	100%	100%		85.00%	Work in progress
32	DS	DS-10	41/1	Ongoing	N	NA	100%	100%	50%		57.50%	Work in progress
33	DS	DS-1	43/2C	Ongoing	N	NA	50%				5.00%	Work in progress
34	DS	DS-2	43/2C	Yet to Start	Y	Ministry of Land					0.00%	Land problem issue has not yet been resolved
35	DS	DS-3	43/2C	Ongoing	N	NA	100%	100%	65%		65.75%	Work in progress
36	DS	DS-4	43/2C	Ongoing	N	NA	90%	15%			12.00%	Work in progress
37	DS	DS-5	43/2C	Ongoing	N	NA	100%	100%	55%		60.25%	Work in progress
38	DS	DS-6	43/2C	Yet to Start	Y	Ministry of Land					0.00%	Land & Resettlement issue has not yet been resolved
39	DS	DS-7	43/2C	Ongoing	N	NA	100%	100%	100%		85.00%	Work in progress
40	DS	DS-8	43/2C	Ongoing	N	NA	100%	100%	60%		63.00%	Program for next
41	DS	DS-1	47/2	Ongoing	N	NA	100%	100%	100%	50%	92.50%	Work in progress
42	DS	DS-2	47/2	Ongoing	N	NA	100%	100%	100%	50%	92.50%	Work in progress
43	DS	DS-3	47/2	Ongoing	N	NA	100%	100%	100%	10%	86.50%	Work in progress
44	DS	DS-4	47/2	Ongoing	N	NA	100%	100%	100%		85.00%	Work in progress
45	DS	DS-1	48	Ongoing	N	NA	100%	100%	100%	50%	92.50%	Work in progress
46	DS	DS-2/A	48	Ongoing	Y		100%	100%	65%		65.75%	Work in progress
47	DS	DS-3/2	48	Ongoing	N	NA	100%	100%	100%		85.00%	Work in progress
48	DS	DS-3/3	48	Ongoing	Y		100%	100%	75%		71.25%	Work in progress
49	DS	DS-3/4	48	Ongoing	N	NA NA	100%	100%	100%		85.00%	Work in progress
50	DS	DS-6	48	Ongoing	Y	Waiting for DLAC	100%	100%	25%		43.75%	Land problem issue has not yet been resolved

Royal HaskoningDHV

DevCon Leading Today for Tomorrow



# Table 3-61: Detailed Information of Construction Status of Flushing Sluice for Package-2

*	Type of HS	Sluice Name	Polder	Dropped/ Not Dropped	LA Problem	LA - Current Status	Preparation cofferdam- excavation- dewatering	Foundation sand piling - Sheet Piles	Structure - Concreting Work	Installation CC block placing - Gate	Weighted % progress February 2020)	Remarks
Flushi	ing Sluice											
1	FS	FS-1	39/2C	Yet to Start	Y	Taka Deposited to DC					0%	Land problem issue has not yet been resolved
2	FS	FS-2	39/2C	Yet to Start	Y	do					0%	Land problem issue has not yet been resolved
3	FS	FS-2/1	39/2C	Yet to Start	Y	do					0%	Land problem issue has not yet been resolved
4 5	FS FS	FS-3 FS-5	39/2C 39/2C	Yet to Start Yet to Start	Y Y	do					0%	Land problem issue has not yet been resolved
5	FS	FS-5 FS-6	39/2C 39/2C	Yet to Start Yet to Start	Y Y	do do					0% 0%	Land problem issue has not yet been resolved Land problem issue has not yet been resolved
7	FS	FS-6/1	39/2C	Yet to Start	Y	do					0%	Land problem issue has not yet been resolved
8	FS	FS-6/2	39/2C	Yet to Start	Ŷ	do					0%	Land problem issue has not yet been resolved
9	FS	FS-7	39/2C	Yet to Start	Y	do					0%	Land problem issue has not yet been resolved
10	FS	FS-8	39/2C	Yet to Start	Y	do					0%	Land problem issue has not yet been resolved
11	FS	FS-9	39/2C	Yet to Start	Y	do					0%	Land problem issue has not yet been resolved
12	FS	FS-10	39/2C	Yet to Start	Y	do					0%	Land problem issue has not yet been resolved
13	FS	FS-11	39/2C	Yet to Start	Y	do					0%	Land problem issue has not yet been resolved
14 15	FS FS	FS-12	39/2C 39/2C	Yet to Start Yet to Start	Y Y	do					0%	Land problem issue has not yet been resolved
15	FS	FS-13 FS-14	39/2C 39/2C	Yet to Start Yet to Start	ř Y	do do					0% 0%	Land problem issue has not yet been resolved Land problem issue has not yet been resolved
17	FS	FS-14 FS-14/1	39/2C	Yet to Start	Y	do					0%	Land problem issue has not yet been resolved
18	FS	FS-15	39/2C	Yet to Start	Ŷ	do					0%	Land problem issue has not yet been resolved
19	FS	FS-16	39/2C	Yet to Start	Ŷ	do					0%	Land problem issue has not yet been resolved
20	FS	FS-17	39/2C	Yet to Start	Y	do					0%	Land problem issue has not yet been resolved
21	FS	FS-17/1	39/2C	Yet to Start	Y	do					0%	Land problem issue has not yet been resolved
22	FS	FS-1	40/2	Dropped							0.00%	Recommended for repair instead of replacement.
23	FS	FS-3	40/2	Dropped							0.00%	Recommended for demolished
24	FS	FS-4	40/2	Dropped			1000/	10001	4000/		0.00%	Recommended for repair instead of replacement.
25	FS FS	FS-4/1 FS-9	40/2	Ongoing	N	NA	100%	100%	100%		85.00%	Work in progress
26 27	FS	FS-9 FS-10	40/2 40/2	Ongoing Ongoing	N N	NA NA	100% 100%	100%	100%		85.00% 84.45%	Work in progress Work in progress
28	FS	FS-13	40/2	Dropped	N	INA	10078	10078	5576		0.00%	Recommended for demolished
29	FS	Fs-14	40/2	Dropped							0.00%	Recommended for repair instead of replacement.
30	FS	FS-16	40/2	Dropped							0.00%	Recommended for repair instead of replacement.
												Recommended for dropped from program instead of
31	FS	FS-17	40/2	Dropped							0.00%	replacement due to land problem.
32	FS	FS-20	40/2	Dropped							0.00%	Recommended for repair instead of replacement.
33	FS	FS-1	41/1	Ongoing	N	NA	100%	100%	100%		85.00%	Work in progress
34	FS	FS-3	41/1	Ongoing	N	NA	100%	100%	100%		85.00%	Work in progress
35	FS	FS-5	41/1	Ongoing	N	NA	100%	100%	0500		30.00%	Work in progress
36 37	FS FS	FS-6 FS-7	41/1 41/1	Ongoing Yet to Start	Y Y		100%	100%	95%		82.25% 0.00%	Work in progress Land problem issue has not yet been resolved
38	FS	FS-8	41/1	Ongoing	1		100%	100%	100%	37%	90.55%	Work in progress
39	FS	FS-9	41/1	Ongoing			100%	100%	100%	50%	92.50%	Work in progress
40	FS	FS-12	41/1	Dropped			10070	10070	10070	50%	0.00%	DS-8 is to be construction instead of FS-12.
41	FS	FS-15	41/1	Ongoing			100%	100%	100%	25%	88.75%	Work in progress
42	FS	FS-16	41/1	Dropped							0.00%	Recommended for repair instead of replacement.
43	FS	FS-21	41/1	Dropped	Y						0%	Shifiting to repair of Flushing Sluice
44	FS	FS-22	41/1	Dropped	Y						0%	Shifiting to repair of Flushing Sluice
45	FS	FS-23	41/1	Dropped	Y						0%	Shifiting to repair of Flushing Sluice
46 47	FS FS	FS-24 FS-25	41/1 41/1	Yet to Start Yet to Start	Y Y						0.00%	Re-Settlement problem Re-Settlement problem
47	FS	FS-25 FS-28	41/1	Ongoing	Y		100%	100%	93%		81.15%	Work in progress
40	FS	FS-1	43/2C	Yet to Start			10078	10078	5576		0.00%	Program for next dry season
50	FS	FS-1A	43/2C	Ongoing	Y		10%				1.00%	Work started but stopped due to land problem
51	FS	FS-2	43/2C	Dropped	•						0.00%	Recommended for repair instead of replacement.
52	FS	FS-3										Recommended for demolish instead of replacement
52	L2	г.5-3	43/2C	Dropped							0.00%	as per local resident.
53	FS	FS-7	43/2C	Dropped							0.00%	Recommended for repair instead of replacement.
54	FS	FS-8	43/2C	Ongoing	Y	Notice Section-4	100%	100%	40%		52.00%	Land problem issue has not yet been resolved
						Served						
55 56	FS FS	FS-9 FS-10	43/2C	Dropped	Y	N/ / A	100%	100%	95%		0.00%	Recommended for repair instead of replacement.
30	F5	FS-10	43/2C	Ongoing	r	N/A Notice Section-4	100%	100%	95%		82.25%	Work in progress
57	FS	FS-12	43/2C	Yet to Start	Y	Served					0.00%	Program for next year
58	FS	FS-13 FS-14	43/2C	Yet to Start	N	NA					0.00%	Program for next year Recommanded for repair instead of replacement
59 60	FS FS	FS-14 FS-15	43/2C 43/2C	Dropped Dropped			1				0.00% 0.00%	Recommended for repair instead of replacement. Recommended for repair instead of replacement.
61	FS	FS-15 FS-16	43/2C 43/2C	Dropped							0.00%	Recommended for repair instead of replacement.
62	FS	FS-17	43/2C	Dropped			1				0.00%	DS-7 is to be construction instead of FS-17
63	FS	FS-18	43/2C	Ongoing	N	NA	100%	100%	95%		82.25%	Work in progress
64	FS	FS-1	47/2	Ongoing	N	NA	100%	100%	100%	50%	92.50%	Work in progress
65	FS	FS-2	47/2	Dropped							0.00%	Recommended for repair instead of replacement.
66	FS	FS-3	47/2	Dropped							0.00%	Recommended for demolish.
67	FS	FS-6	47/2	Ongoing	N	NA	100%	100%	100%		85.00%	Work in progress
68	FS	FS-7	47/2	Ongoing	N	NA	100%	100%	100%		85.00%	Work in progress
69	FS	FS-1	48	Ongoing	N	NA	100%	100%	100%		85.00%	Work in progress
70	FS	FS-3	48	Ongoing	N	NA	100%	100%	100%		85.00%	Work in progress
71	FS	FS-4	48	Ongoing	N	NA	100%	100%	100%	1	85.00%	Work in progress

Royal HaskoningDHV Enhancing Society Together



Page 86 of 123

# Table 3-62: Detailed Information of Repair of Drainage &Flushing Sluice for Package-2

#	Type of HS	Package	Sluice Name		Status (Dropped/ Not Dropped)	LA Problem	LA - Current Status	Preparation cofferdam- excavation- dewatering	Foundation sand piling - Sheet Piles	Structure - Concreting Work	Installation CC block placing - Gate	Weighted % progress February 2020)	
Drai	nage Sluid	e											
1	DS	2	DS-1	40/2	Yet to Start	Ν	NA					0.00%	Program for current year
2	DS	2	DS-4	40/2	Yet to Start	Ν	NA					0.00%	Program for current year
3	DS	2	DS-6	40/2	Ongoing	Ν	NA	100%	100%	85%		76.75%	Work in progress
4	DS	2	DS-3/1	48	Yet to Start	Ν	NA					0.00%	Program for current year
5	DS	2	DS-4	48	Yet to Start	Y						0.00%	Resettlement issue has not yet been resolved
6	DS	2	DS-5	48	Ongoing	Ν	NA	100%	100%	25%		43.75%	Work in progress
Flus	hing Sluic	e											
1	FS	2	FS-1	40/2	Yet to Start							0.00%	Next year Program
2	FS	2	FS-2	40/2	Ongoing	Ν	NA	100%	100%	85%		76.75%	Work in progress
3	FS	2	FS-4	40/2	Yet to Start							0.00%	Next year Program
4	FS	2	FS-6	40/2	Ongoing	Ν	NA	100%	100%	85%		76.75%	Work in progress
5	FS	2	FS-6/1	40/2	Yet to Start							0.00%	Next year Program
6	FS	2	FS-14	40/2	Yet to Start	Ν	NA					0.00%	Shop drawing is under process of approval
7	FS	2	FS-16	40/2	Yet to Start							0.00%	Next year Program
8	FS	2	FS-18	40/2	Yet to Start	N	NA					0.00%	Shop drawing is under process of approval
9	FS	2	FS-19	40/2	Ongoing	N	NA	100%	100%	100%		85.00%	Work in progress
10	FS	2	FS-20	40/2	Yet to Start							0.00%	Next year Program
11	FS	2	FS-22	40/2	Yet to Start							0.00%	Next year Program
12	FS	2	FS-2	41/1	Completed	N	NA	100%	100%	100%	100%	100.00%	Work in Progress
13	FS	2	FS-4	41/1	Yet to Start							0.00%	Next year Program
14	FS	2	FS-5	41/1	Dropped							0.00%	Dropped FS-5
15	FS	2	FS-11	41/1	Yet to Start							0.00%	Next year Program
16	FS	2	FS-13	41/1	Yet to Start			E 00/				0.00%	Next year Program
17	FS	2	FS-16	41/1	Ongoing	N	NIA	50%	10.00/	1000/		5.00%	Work in progress
18 19	FS FS	2	FS-18 FS-19	41/1 41/1	Ongoing Yet to Start	N	NA	100%	100%	100%		85.00%	Work in progress
20	FS	2	FS-19 FS-21	41/1	Yet to Start	IN	INA					0.00% 0.00%	Shop drawing is under process of approval Re-Settlement problem
20	FS	2	FS-21 FS-22	41/1	Ongoing			65%				6.50%	Work in progress
21	FS	2	FS-22 FS-23	41/1	Yet to Start			03%				0.00%	Re-Settlement problem
22	FS	2	FS-30	41/1	Yet to Start	N	NA					0.00%	Next year Program
23	FS	2	FS-29	41/1	Yet to Start	IN	INA					0.00%	Next year Program
25	FS	2	FS-2	43/2C	Yet to Start							0.00%	Next year Program
26	FS	2	FS-6	43/20	Yet to Start							0.00%	Next year Program
20	FS	2	FS-7	43/20	Yet to Start							0.00%	Next year Program
28	FS	2	FS-9	43/2C	Yet to Start							0.00%	Next year Program
29	FS	2	FS-14	43/2C	Yet to Start							0.00%	Next year Program
30	FS	2	FS-15	43/2C	Yet to Start							0.00%	Next year Program
31	FS	2	FS-16	43/2C	Yet to Start							0.00%	Next year Program
32	FS	2	FS-2	47/2	Ongoing			100%	100%	100%		85.00%	Work in progress
33	FS	2	FS-4	47/2	Ongoing			100%	100%	100%		85.00%	Work in progress

# Table 3-63: Detailed Information Slope Protection Work for Package-2

*	Polder # I	Length (Km)	LA Problem	LA - Current Status	Status of Work	Starting Chainage (Km)	End Chainage (Km)	Mobilization	Production of CC Blocks	Placing of CC block	Other related work	Completed Length (km)	Status as of February, 2020	Remarks
Package 3	2							3%	77%	9%	11%			
1	39/2C	4.000	Y	Taka Deposited to DC	Yet to Started	24.000	51.000					0.000	0.00%	Embankment Construction not done
2	40/2	0.400	Y	Possession received	Ongoing	1.240	1.640	20%	40%			0.000	31.40%	Embankment Construction not done
3	40/2	0.129	Y	Possession received	Yet to Started	12.871	13.000					0.000	0.00%	Embankment Construction not done
4	40/2	0.393	Y	Possession received	Ongoing	13.184	13.577	100%	100%			0.000	80.00%	Work in progress
5	40/2	0.215	Y	Possession	Yet to Started	13.745	13.960					0.000	0.00%	Embankment Construction not done
6	43/2C	0.078	Y	Proposal under Preparation	Yet to Started	19.885	19.963					0.000	0.00%	Embankment Construction not done
7	43/2C	0.090	Y	Proposal under Preparation	Yet to Started	19.680	19.770					0.000	0.00%	Embankment Construction not done
8	43/2C	0.093	Y	Proposal under Preparation	Yet to Started	19.460	19.553					0.000	0.00%	Embankment Construction not done
9	48	0.472	N	NA	Ongoing	30.800	31.272	100%	60%	10%	70%	0.100	57.80%	Work in progress
10	48	0.089	N	NA	Yet to Started	31.272	31.361					0.000	0.00%	Embankment Construction not done
11	48	0.727	N	NA	Yet to Started	31.361	32.088					0.000	0.00%	Embankment Construction not done
12	48	2.289	N	NA	Yet to Started	32.088	34.377					0.000	0.00%	Embankment Construction not done
13	48	0.501	N	NA	Ongoing	34.377	34.878	100%	100%	100%	80%	0.250	97.80%	Work in progress
	Total	9.476										0.350	20.54%	

CEIP-1

Progress Report No. 58 – February 2020

Royal HaskoningDHV

# Page 87 of 123



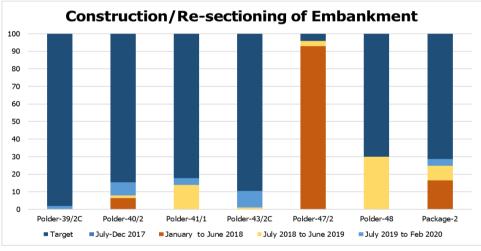


# Table 3-64: Detailed Information Bank Protection Work for Package-2

*	Polder	Length (Km)	Status of Work	Starting Chainage (Km)	End Chainage (Km)	Mobilization	Production of CC Blocks	Placing of Co block	C Other related work	Completed Length (km)	Status as of February, 2020	Remarks
Package 2						3%	85%	9%	3%			
1	39/2C	1.000	Ongoing	42.600	43.600	100%	100%	100%	50%	0.810	98.50%	Work in progress
2	39/2C	2.500	Ongoing	51.500	54.000	100%	100%	75%	50%	2.130	96.25%	Work in progress
3	41/1	0.300	Dropped	3.300	3.600					0.000	0.00%	Section is dropped by the Engineer vide memo no. L001994
4	41/1	0.175	Dropped	5.050	5.225					0.000	0.00%	Section is dropped by the Engineer vide memo no. L001994
5	41/1	0.400	Ongoing	13.250	13.650	100%	60%	40%	25%	0.300	58.35%	Work in progress
6	43/2C	0.500	Yet to Start	13.420	13.920					0.000	0.00%	Next year program
7	47/2	0.520	Ongoing	6.170	6.690	100%	60%	15%	25%	0.290	56.10%	Work in progress
	Total	4.920								3.530	71.75%	

## Table 3-65: Detailed Information Construction of Closure Dam for Package-2

			Foundation Construction of the Closure	Closing of the Closure	Final protection of the Closure	Weighted % progress (18 February 2020)	LA Problem	LA - Current Status	Remarks
Clo	sure Dam Const	ruction							
1	Pona upper kha	39/2C				0%	N	NA	Next year Program after completion of adjacent sluice
2	Pona lower khal	39/2C				0%	N	NA	Next year Program after completion of adjacent sluice
3	Junia khal	39/2C				0%	N	NA	Next year Program after completion of adjacent sluice
4	Telikhali Khal	39/2C				0%	N	NA	Next year Program after completion of adjacent sluice
5	Bamuner Khal	39/2C				0%	N	NA	Next year Program after completion of adjacent sluice
6	Darulhuda Khal	39/2C				0%	N	NA	Next year Program after completion of adjacent sluice
7	Hetalia Khal	39/2C				0%	N	NA	Next year Program after completion of adjacent sluice
8	Nadmula Khal	39/2C				0%	N	NA	Next year Program after completion of adjacent sluice





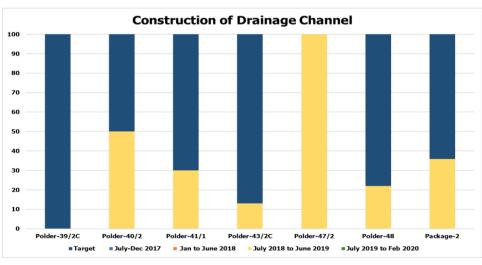
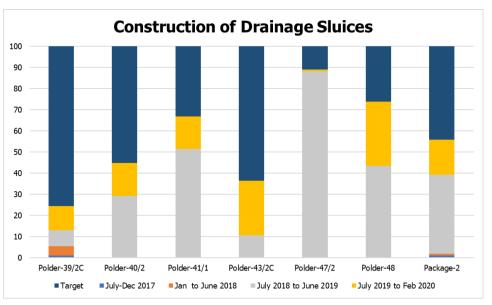


Figure 3-51: Construction of Drainage Channel of Package-2







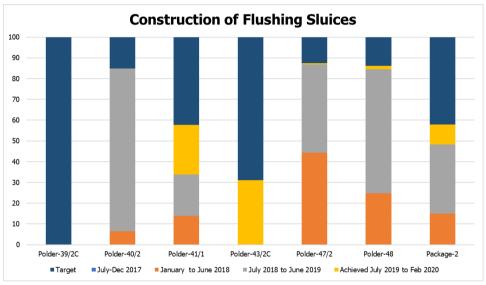


Figure 3-53: Construction of Flushing Sluice of Package-2

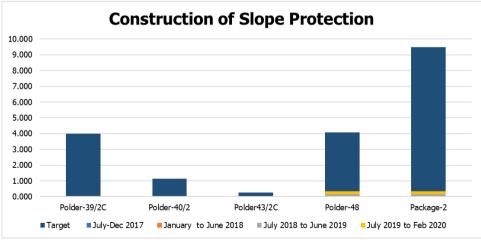
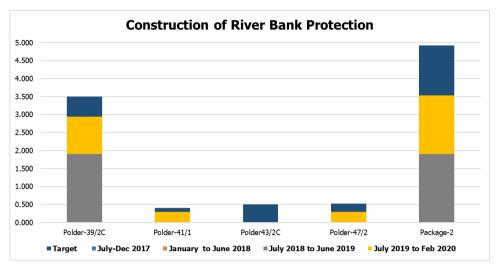


Figure 3-54: Construction of Slope Protection of Package-2





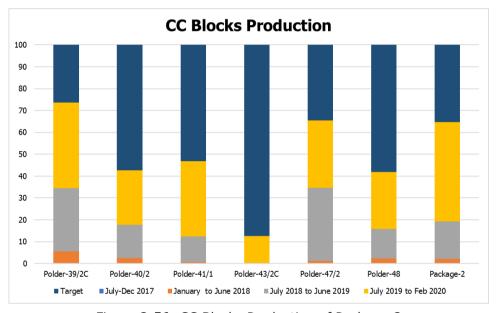


Figure 3-55: Construction of River Bank Protection of Package-2

Figure 3-56: CC Blocks Production of Package-2

	Polder	Quantity as per Zero Cost	Cumulative Total as of			Production	during Janu	ary 2020			Cumulative Total as of
S.N.	Number	Variation (Upto VO No. 01	31 January 2020	40x40x40 (No)	40x40x20 (No)	30x30x30 (No)	40x40x30 (No)	30x60x40 (No)	30x60x60 (No)	Total (No)	29 February 2020
1	39/2C	5,985,778	4,191,482	207,940	0	0	10646	0	0	218,586	4,410,068
2	40/2	429,969	180,910	2,464	0	0	0	0	0	2,464	183,374
3	41/1	577,846	270,986	0	0	0	0	0	0	0	270,986
4	43/2C	435,342	40,743	12,534	0	1,358	0	0	0	13,892	54,635
5	47/2	482,227	282,453	31,201	1,141	0	0	0	0	32,342	314,795
6	48	539,493	212,963	0	1,096	2,747	0	10672	236	14,751	227,714
	Total =	8,450,654	5,179,537	254,139	2,237	4,105	10,646	10,672	236	282,035	5,461,572

Table 3-66: CC Blocks Production as on February 2020

# **3.5.3 Advance Payments**

The Contractor has received 2<sup>nd</sup> instalment of 5% Advance Payment having Total expenditure incurred against advance payment is BDT: 1028.40 M.

The site works of Package-2 are going on with sufficient machineries and equipment.



The deployment list of contractor staff (Chinese People) is appended below in Table 3-67. The Contractor has established their site offices at Bhandaria, Kalapara, Barguna, Patharghata and their field head quarter at Patuakhali.

SN	Description	Total Nos.	Dhaka	Patuakhali	39/2C	40/2	41/1	43/2C	47/2	48
1	Management	7	2	3	2	0	0	0	0	0
2	Technical Staff	165	2	0	49	12	25	19	4	54
3	Admin/Support	39	1	0	15	3	10	2	2	6
4	Operator/Driver	257	2	2	84	42	28	47	9	43
5	Skilled Labor	368	0	1	76	29	116	84	34	28
6	Unskilled Labor	657	2	2	62	111	130	193	44	113
	Total=	1493	9	8	288	197	309	345	93	292

Table 3-67: Contractor Staffs available in Package-2

# 3.5.4 Equipment mobilization

Equipment including, machines, tools, barges, etc. have been purchased and deployed at site. Equipment including Excavators, Dump trucks, Rollers, Pay Loaders, Automated CC Block manufacturing plants and Tippers are at site.

The target of the 1<sup>st</sup> dry season is to manufacture CC block in connection with River Bank Protection work. Thus 5 nos. automated CC block manufacturing Machines are installed at the CC blocks manufacturing Yard in Polder-39/2C. Some CC block will also be manufactured manually, for which CC block manufacturing started in Polder-40/2, Polder-41/1, Polder-43/2C, Polder-47/2, & Polder-48. A length of 28.862 km full and 24.523 km Partially Embankment Re-sectioning work has been completed. Construction of 21nos. Flushing Sluices and 35nos. Drainage Sluices are in Progress.

	Description	39/2C	40/2	41/1	43/2 C	47/ 2	48	Total	Remarks
1	Bulldozer	0	1	1	1	2	2	7	
2	Excavator	5	9	10	2	3	7	36	
3	Loader	10	3	2	1	2	3	21	
4	Compaction Roller	1	1	1	-	-	1	4	
5	Water Tanker	1	1	1	-	1	1	5	
6	Fork Lift	61	-	2	-	1	2	66	
7	Dump Truck	16	14	11	3	8	26	78	
8	Pick Up	1	-	1	-	-	-	3	1nos. Patuakhali
9	Light Truck	2	-	1	-	1	-	4	
10	Flat Truck	3	2	3	-	1	2	11	
11	Crane Truck	1	-	-	-	-	-	1	
12	Lorry-Mounted Crane	-	-	1	-	1	1	3	
13	Diesel Tanker	1	-	1	-	1	1	4	
14	Hydraulic Breaking Hammer	1	-	1	-	1	-	3	
15	Belt Conveyor	6	-		-	1	1	8	
16	CC Block Manufacturing Machine	5	-		-	-	-	5	
17	Concrete Transportation Pump	1	2		-	-	1	4	
18	Concrete Mixing Plant	0	1	1	-	-	2	4	

Table 3-68: Mobilisation List of Equipment for Package-2

CEIP-1 Progress Report No. 58 – February 2020

HaskoningDHV

Page 91 of 123





		Polder:							
	Description	39/2C	40/2	41/1	43/2 C	47/ 2	48	Total	Remarks
19	Concrete Mixer	4	9	9	4	12	13	51	
20	Steel Bar Bending Machine	1	1	1	-	1	1	5	
21	Steel Bar Cutting Machine	1	1	1	-	1	1	5	
22	Boat	3	-	1	-	1	-	5	
23	Tugboat	3	-		-	-	-	3	
24	Barge	3	-		-	-	-	3	
25	Motorcycle	2	4	1	2	3	4	16	
26	Generator	13	9	11	3	5	9	50	
27	Air Compressor	5	1	1	1	2	2	12	
28	Level Machine	1	2	2	1	1	1	8	
29	GPS	3	3	1	2	1	2	12	
30	Total Station	1	0			-	-	1	
31	Deep Water Measuring Instrument	1	1	-	-	-	-	1	
32	Submersible Pump	19	16	32	6	25	9	107	
33	Slush Pump	24	3	6	-	17	11	61	
34	Fresh Water Pump	30	3	7	21	2	47	110	
35	Single-Cylinder Diesel Engine Pump	4	5	10	4	8	2	33	
36	Business Car	4	1	1	-	-	1	7	
	Total:	237	92	121	51	102	154	757	

# 3.5.5 Slow Progress During the Reporting Month (February 2020)

Contractors work flow slowed down in the month of February 2020 due to cash flow problems resulting in short supply of materials (mostly cement and stone). It was predicted that the situation would improve during the month of February 2020. But the situation continued throughout the reporting month resulting very poor progress of works. As the contractor's cash flow situation is partly recovered, it is expected that materials (cement and stones) supply would resume to start works of manufacturing of CC Blocks for bank protection and embankment slope protection works in the upcoming month of March 2020.

The issue of gate installation to the already completed sluices in different Polders created another setback in the work progress. The contractor committed to install gates to around 30 completed sluices by February 2020, but as the number of Gates and Hoists imported from China are not in sufficient number all the gates could not be installed. Contractor has been persuaded again to import all the remaining Gates and Hoists from China. Till now 10 numbers Gates and Hoists have been installed.





Figure 3-57: Dumping the CC Block at Km 51 in Polder 39-2C

Figure 3-58: Dumping CC Block for river bank protection work (KM51+041-53+418) in Polder 39-2C





Figure 3-59: Dumping work in Polder-41/1



Figure 3-60: Completed Section Drainage Channel for DS-07 in Polder 43/2C



Figure 3-61: Earth Work for Embankment KM1+000 to Km2+000 in Polder 43 /2C



Figure 3-62: Embankment work for K17 in Polder 48



Figure 3-63: Back fill& Repair of access road for DS-01 in Polder 47/2



Figure 3-64: Slope Protection work for K30 in Polder 48



Figure 3-65: Install of Waring Tape for FS-3 in Polder 48



Figure 3-66: Loading CC Block on the berge in Polder 39-2C







Figure 3-67: CC Block Manufacturing in Polder 48 at yard-3

Figure 3-68: Embankment work for Km 0-0+500 in Polder 43-2C

# **3.5.6** Plans for execution of works

Early in the work season of the current year 2020, the contractor was advised to proceed with the top priority works of the embankment slope Protection at the important tourist hot spot location of Kuakata sea beach in Polder 48. Around 1.500 Km of slope protection works have been targeted for completion in the current dry season. The other priority works are the bank protection works in the four Polders (39/2C, 41/1, 47/2 & 43/2C) during this dry session.

Embankment earthworks and re-excavation of drainage channels included in the current year program for the Six Polders are also planned for execution in this dry season. All drainage channels included for re-excavation in the current year program are planned for completion. Although land acquisition issue does not pose any problem, resettlement has been an issue impeding embankment earthworks construction in Polder 39/2C, 40/2 and 43/2C.

# Program for Month of March 2020

# Polder 39/2C:

# CC Block Manufacturing Yard1: (A) Nadmulla

No program

# CC Block Manufacturing Yard2: (A1) Charkhali

• To manufacture monthly scheduled of 20,000 Nos. blocks (40x40x30 cm)

## CC block manufacturing yard 3: (B) Talikhali

To manufactured monthly schedule of 20,000 nos. (40x40x40)

## **Other Construction Activities**

- Approach dyke, placing of blocks in filter bed & loose apron of DS-7&12 including gates installation & diversion channel and khal closures
- CC Blocks dumping of around 25,000 nos.
- Embankment construction work of about 1.700 km
- Continue construction works for DS-8, DS-10, & DS-12
- To start construction work for DS-13;

## Polder 40/2:

• Approach dyke, placing of blocks in filter bed & loose apron in FS-4/1, FS-9, FS-10,

Devion

ng Today for Tomerrow

- DS-2, DS-3, DS-4/5 including opening diversion channels
- Installation of gate in FS-4/1, FS-9, FS-10, DS-2, DS-3, DS-4/5
- To manufacture CC Block
- To progress with the ongoing work of DS-10 & DS-7A
- To progress the re-sectioning work of embankment

HaskoningDHV

CEIP-1 Progress Report No. 58 – February 2020 Page 94 of 123





- To progress the repairing work of Drainage & Flushing Sluices;
- Start the work of Drainage Sluice DS-8 & DS-9 (if resettlement payment made by February)

# Polder-41/1:

- To start manufacturing CC Blocks at Gulbunia & other sluices locations
- Approach dyke, placing of filter bed blocks & loose apron & installation of gates in DS-1, DS-5, DS-6, DS-7, DS-8, DS-9, FS-1, FS-3, FS-8, FS-9 & FS-15 including opening up diversion channel
- To progress with the works of DS-3, DS-4, DS-10, FS-6, FS-5 & FS-28
- To progress with the re-sectioning work of embankment
- To complete the repairing work of FS-18 & FS-22
- To start the repairing of Flushing Sluices FS-21 & 23

# Polder 43/2C

- Continue construction and re-sectioning work of embankment
- Make progress with the construction work of FS-1 (A), FS-10, FS-18 & FS-8
- Install gates in DS-7 and make progress for DS-1, DS-3, DS-4, DS-5 & DS-8
- Manufacture CC blocks for river bank protection work and Hydraulic structures
- Start repairing works of Flushing Sluices

# Polder-47/2

- Install gates in DS-1, DS-2, DS-3, DS-4, FS-1, FS-6 & FS-7
- Manufacture CC Block for river bank protection work
- Make progress with the dumping of the CC blocks
- Complete the repairing works of FS-2 & FS-4

# Polder-48:

- Start manufacturing CC Block immediately
- Make progress with the re-sectioning work of embankment
- Make substantial progress with the slope protection work of sea dyke at Kuakata Beach
- Install gates in DS-1, DS-3/2, DS-3/4, FS-1, FS-3 & FS-4
- Make progress with the work of DS-2A, DS-3/3 & DS-6
- Complete the repair work of Drainage Sluice DS-4 & DS-5

Other structures and embankment works are to be started very soon of 2019-2020. Site activities on all structures will through first, second and third dry season. The majority of the sites works are scheduled during these three main dry seasons.

# **3.5.7** Construction of Regional of Building at Patuakhali and others building at Kalapara and Pathorghata

**Regional Office Building at Patuakhali:** Contractor has prepared a detailed design of the Regional Office Building at Patuakhali which was submitted to Project Director, CEIP-1, PMU, and was approved. Approved detailed design was sent to the contractor to start the building at Patuakhali. The contractor started the work on 17 April 2019 and building work is in progress. The overall progress is about 60%.

**Vertical Extension of BWDB's Existing Office Building at Kalapara, Patuakhali:** The Building has been completed and handed over to the competent authority.

**Rest house Re-construction at Pathorghata:** Re-construction work of Rest house at Pathorghata has been dropped as per decision of the Employer and the saving money will be utilised to construct the Office Building cum Rest House at Vandaria. Preparation of Variation Order for construction of the Office Building cum Rest House at Vandaria is in process.

Laboratory Building at Patuakhali: The building has been completed and handed over.

# 3.5.8 Emergency works in different Polders

Emergency work in Polder-40/2 (km 12.92 to km 12.989, km 13.215to km 13.411 and km 13.992 to km 14.077: cost BDT 2.795 million): Earth work in connection with emergency Ring-dyke Construction in Polder-40/2 along the alignment of the damaged embankment is completed.

Placing of Geo-textile bags on the river side slope of Ring-dyke to protect the slope from wave action is completed.

**Emergency work in Polder-41/1: (km 5.139 to km 5.189:** Cost BDT 0.585 million) Dumping of earth filled Synthetic bag along the river side slope of the damaged embankment in Polder-41/1 has been completed.

**Emergency work in Polder-47/2: (km 6.168 to km 6.618):** Backing of the Embankment by earth filling is completed. Subsequent wave action needed additional temporary protection by sand filled Geo-bags and palasiding works, which has been completed.

# **Emergency work in Polder-48:**

- 1. (Km 31.060 to km 31.220; km 31.280 to km 31.408; km 34.305 to km 34.525): Sea dyke slope protection work by Geo-bag, Gunny bag, Bullah, Bamboo etc has been completed.
- 2. Emergency work from km 31.060 to km 31.220 and km 31.280 to km 31.408 has been completed.

## **Emergency work in Polder-39/2C:**

 Emergency temporary bank protection work from Km 54.512 to Km 54+600 and Km 54+608 to Km 54+678 in Polder-39/2C started on 10<sup>th</sup> September'2019 and the work has been completed.



Figure 3-69: Emergency Work of Polder-48



SI. No.	Name of Polder	Total Length	Total Cost Estimate (BDT)
01	Polder-39/2C	0.177	1,666,992
02	Polder-40/2	0.35	2,795,174
03	Polder-41/1	0.05	560,126
04	Polder-43/2C	0.00	0.00
05	Polder-47/2	0	6,872,990
06	Polder-48	0	0
	Total =	0.577	11,895,283

Table 3-69: Summary of Emergency works under the head of "Environmental Mitigation Works"

# Total available budget as per Contract is BDT: 12,000,000.00

Table 3-70: Summary of Emergency works under the head of "Physical & Price Contingency"

SI. No.	Name of Polder	Total Length	Total Cost Estimate (BDT)
01	Polder-39/2C	0.323	3,070,748
02	Polder-40/2	0	0
03	Polder-41/1	0	0
04	Polder-43/2C	0	0
05	Polder-47/2	0.156	1,058,491
06	Polder-48	0.508	12,359,617
	Total =	0.987	16,488,855.56

Total available budget as per Zero Cost Variation (up to V.O.01) under "Physical & Price Contingency" **is BDT: 500,000,000.00** 



SI. No.	Polder No.	Chai	nage	Length (Km)	Name of	Engineer Approved	Estimated Cost	Remarks	Year
51. NO.	Polder No.	From	То	Length (Km)	location	Date	in BDT	Remarks	теаг
1	Polder-39/2C	54.195	54.372	0.177	Nadmulla	16-May-18	1,666,992.00	Environmental Mitigation Work (Specified Provisional Sum)	FY 2017-18
2	Polder-40/2	12.920	12.989	0.069	Tafalbaria Pathorghata	14-Nov-17	2,795,174.46	Do	FY 2017-18
3	Polder-40/2	13.215	13.411	0.196	Amount 2795174.46	14-Nov-17		Do	FY 2017-18
4	Polder-40/2	13.992	14.077	0.085	Amount 2795174.46	14-Nov-17		Do	FY 2017-18
5	Polder-41/1	5.139	5.189	0.050	Burir Char Barguna	22-Aug-17	560,125.89	Do	FY 2017-18
6	Polder-47/2	6.168	6.618	0.450	Kalapara	2-Oct-17	1,454,046.70	Do	FY 2017-18
7	Polder-47/2	6.635	6.660	0.025	Kalapara		154,515.16	Do	FY 2017-18
8	Polder-47/2	6.453	6.478	0.025	Kalapara	15-Jul-18	168,575.92	Do	FY 2017-18
9	Polder-47/2	31.28	31.408	0.128			1,418,282.41	Do	FY 2017-18
10	Polder-47/2	34.305	34.525	0.220			3,677,570.07	Do	FY 2017-18
Total				1.425			11,895,282.61		

Table 3-71: Detailed of Emergency Works under the head of "Provisional Sum"

SI. No.	Polder No.	Chainage From	Chainage To	Length (Km)	Name of location	Engineer Approved Date	Estimated Cost in BDT	Remarks	Year
1	Polder-39/2C	0.275	0.440	0.165	Bhandaria, Bamuner Khal	24-Mar-18	1,677,973.00	Physical and Price Contingency	FY 2017-18
3	Polder-39/2C	54.512	54.600	0.088	Nadmulla	9-Sep-19	775,917.00	Physical and Price Contingency	FY 2019-20
4	Polder-39/2C	54.608	54.678	0.070	Nadmulla	9-Sep-19	616858.00	Physical and Price Contingency	FY 2019-20
2	Polder-47/2	6.300	6.375	0.075	Kalapara	01-Aug-18	555,379.53	Physical and Price Contingency	FY 2017-18
3	Polder-47/2	6.550	6.592	0.042	Kalapara	01-Aug-18	290,209.45	Physical and Price Contingency	FY 2017-18
4	Polder-47/2	6.670	6.692	0.022	Kalapara	01-Aug-18	109,704.67	Physical and Price Contingency	FY 2017-18
5	Polder-47/2	6.710	6.727	0.017	Kalapara	01-Aug-18	103,196.95	Physical and Price Contingency	FY 2017-18
6	Polder-48	31.060	31.220	0.160	Kuakata	08-Apr-19	2,414,561.67	Physical and Price Contingency	FY 2017-18
7	Polder-48	31.280	31.408	0.128	Kuakata	08-Jun-18	1,840,849.69 (Revised)	Physical and Price Contingency	FY 2018-19
8	Polder-48	34.305	34.525	0.220	Kuakata	08-Jun-18	8,104,205.60 (Revised)	Physical and Price Contingency	FY 2018-19
Total				0.987			16,488,855.56		

Table 3-72: Detailed of Emergency Works under the head of "Physical & Price Contingency"

# 3.5.9 Finance (Invoices) Contractor Package-2

**IPC-01** of Contractor package-2 concerned the first instalment of the 5% Advanced payment and was paid on 28 June 2017.

**IPC-02** concerned the second instalment of the 5% Advanced payment which was recommended by the Engineer and was paid by the Employer on June 2018

**IPC-3** was recommended by the Engineer and paid by the Employer on 20 June 2018

**IPC-4** was submitted to the Employer on 29<sup>th</sup> October 2018 by the Engineer with recommendation for payment and paid by the Employer on 19 December 2018

**IPC-5** was submitted to the Engineer on 27 December 2019 and it was sent by the Engineer to the Employer on10 January 2019 with recommendation for payment and paid by the Employer on 30 January 2019.

**IPC-6** was submitted to the Engineer on 28 February 2019 and the IPC was sent by the Engineer to the Employer on 14 March 2019 with recommendation for payment and paid by the Employer on 28 March 2019.

**IPC-7** has been submitted to the Engineer on 28 April 2019 and the IPC was sent by the Engineer to the Employer on 05 May 2019 with recommendation for payment and paid by the Employer on 22 May 2019.

**IPC-8** has been submitted to the Engineer on 25 June 2019 and the IPC was sent by the Engineer to the Employer on 27 June 2019 with recommendation for payment and paid by the Employer on 27 June 2019.

**IPC-9** has been submitted to the Engineer on 29 June 2019 and the IPC was sent by the Engineer to the Employer on 30 June 2019 with recommendation for payment and paid by the Employer on 30 June 2019.

**IPC-10** has been submitted to the Engineer on 22 October 2019 and the IPC was sent by the Engineer to the Employer on 05 November 2019 with recommendation for payment and paid by the Employer on 22 December 2019

**IPC-11** has been submitted to the Engineer on 04 February 2020 and the IPC was sent by the Engineer to the Employer on 06 February 2020 with recommendation for payment and paid by the Employer on 19 February 2020.

# 3.5.10 Contract Modifications

The block sizes 60cmx60cmx60cm & 60cmx60cmx40cm have been incorporated in the approved design for the slope protection work of Polder-48. But the provision of these sizes of blocks were not in the Contract BOQ. Hence the Contractor submitted a Variation Order for these new sizes of blocks and the Variation Order was reviewed by the Consultants and a Draft Variation Order was submitted to the PMU. The Project Director has given some observations on the Draft Variation Order. After consultation with the PMU the Variation Order No.1 has been finalized and submitted to PMU on 20 June 2019. The approved Variation Order No.01 has not yet been received. In the Contract there is no provision for block size 40cmx40cmx40cm for hydraulic structures (f'c=15 Mpa) but in the approved drawing provision is made for using block size 40cmx40cmx40cm for flexible and loose apron of hydraulic structures. Hence, the Variation Order No.02 has been prepared with provision of block size 40cmx40cmx40cm and submitted to PMU on 21 October 2019. The approved Variation Order No.02 has not yet been received. The Variation Order No.03 for construction of Rest House cum Office Building at Bhandaria was submitted to PMU on 24 October 2019 but that has been returned back with some observations. As per observations the Variation Order No.03 is being re-casted. The Variation Order No.01 & 02 have been returned back by the Project Director on 13<sup>th</sup> November, 2019 with the advice to combine both the proposed Variation Orders, together into one and may be numbered as Variation Order No.01. This action has been taken due to recently some changes in the revised approved design of Polder No.48 As per advice of the Project Director, the revised Variation Order No.01 has been prepared and submitted to PMU vide Engineer's reference no.RDCOR\_BC5883-100\_L002438\_JHL\_MAR



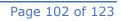
dated:5<sup>th</sup> January,2020.The Project Director also advised to submit a Zero Cost Variation (up to Variation Order No.01) and according to the advice Zero Cost Variation (up to Variation Order No.01) has been prepared and submitted to PMU vide Engineer's reference no.RDCOR\_BC5883-100 L002439 JHL MAR dated:5<sup>th</sup> January,2020.The Project Director subsequently sent the Variation Order No.01 to the World Bank for concurrence. The World Bank has reviewed the Variation Order and made some quires for omitting Bill No.12 (Construction of Road Pavement over Embankment and Road Crossing Embankment) and Bill No.13 (Construction of Flood Wall). The Engineer as well as the Project Director responded to these guires, however, the World Bank required more clarifications. Thereafter the Engineer was informed that in the Summary of the discussions of a briefing meeting on CEIP-1 regarding the Implementation Status and it was agreed upon to "Split variation proposal 01 of Works Package-2 excluding Road Pavement over Embankment and Road Crossing Embankment as well as RCC Flood Wall". Accordingly, the Variation Order No.01 has been revised by the Engineer keeping the provision of Bill No.12 (Construction of Road Pavement over Embankment and Road Crossing Embankment) and Bill No.13 (Construction of Flood Wall) as in the Contract and submitted to PMU vide Engineer's reference no. RDCOR\_BC5883-100\_L002499\_JHL\_MAR dated:4<sup>th</sup> March,2020. The revised work program was submitted by the Contractor in October 2018. The revised work program was reviewed by the Consultants and sent to PMU. The S-curve was prepared based on the revised program and the same has been incorporated in the Monthly Progress Report of February, 2020. The Contractor has submitted a draft revised work program and that has been reviewed by the Consultant and sent back to the Contractor with the advice to incorporate the suggestions of the Consultants and re-submit at the earliest.

The Contractor has submitted the Final Revised Work Program with all other relevant documents at the last week of February 2020 keeping provision that all the works will be completed within the contract period with the condition to provide all the lands without any hindrance within March 2020 and those have been submitted to PMU on 1<sup>st</sup> March 2020 after finally reviewed by the Engineer.

Year 2017 2018									18		2019								2020									2021								
					Scheo	duled	7	9	10	11	12	1	2	3	4	5	6	7	8	9	10	11	12	1	2	3	4	5	6	7	8	9	10	11	12	1
Bill No.	Description	Value (Taka)	Weight	Previous	This Mont	th To I	Date																													
1	General	114,147,100.00	1.12%	0.59%	0.00	ni (	1.59%	48.60	0.32		0.16	5.22	0.08		0.16		5.17									6.80	6.80	6.80	6.80				6.80	6.80	6.80	16.80
2	Construction/Re-sectioning of Embankment	1,757,533,176.00	17.26%	2.04%	0.94	56 2	2.98%	40.65			11.88	38.03	-8.28	9.80	5.44	3.03	14.48					2.75	63.31	26.79	95.72	181.74	181.74	181.74	181.74				181.74	181.74	191.74	181.74
3	Excavation/Re-excavation of Drainage Channel	191,966,386.45	1.89%	0.39%	0.01	% (	1.40%							6.12	5.83	8.86	19.42								0.56	18.90	18.90	18.90	18.90				18.90	848.99	18.90	18.90
4	Construction of Drainage Shrice	1,564,264,329.54	15.36%	6.67%	0.84	% 1	7.51%	25.59	0.31	0.46	40.88	121.49	78.84	71.58	70.06	55.04	31.86	0.69	1.95	0.31	6.45	17.49	98.32	58.39	85.18	99.92	99.92	99.92	99.92				99.92	99.92	99.92	99.92
5	Repairing of Drainage Sluice	18,234,536.00	0.18%	0.05%	0.01	% (	3.06%	0.34			0.01	0.20		0.33	0.14	0.15	0.10	0.07			0.08	0.09	2.43	0.69	1.09	1.57	1.57	1.57	1.57				75.985 1.57	1.57	1.57	1.57
6	Construction of Flashing Inlets	877,089,164.92	8.61%	2.83%	0.16	<b>%</b> 2	2.99%	93.22	0.28	0.48	4.30	12.28		12.05	49.91	12.86	19.21	0.33	1.08	0.17	0.39	11.97	37.61	32.21	16.09	71.58	71.58	71.58	67. 31971.58	68.44%	69. 33%		71.58	71.58	71.58	71.58
7	Repairing of Flushing Inlets	16,495,126.00	0.16%	0.04%	0.00	ni (	1.05%	0.34			0.02	0.17		0.30	0.55		0.11	0.07	0.03	0.08	0.08	0.30	1.43	0.46	0.66	1.49	1.49	2.498	1.49				1.49	1.49	1.49	1.49
8	Embankment Slope Protection Work	1,318,889,277.05	12.95%	4.48%	0.38	76 4	1.86%	96.62	15.52	17.91	19.26	130.40	-267.78	0.68	0.44	421.30	-183.80	16.93	100.00	71.95	44.57	76.07	-124.83	21.75	38.26	74.88	74.88	74.88	74.88	74.88	74.88	74.88	74.88	74.88	74.88	74.88
9	River Bank Protection Work	4,050,125,322.64	39.77%	26.93%	1.47	% 28	3.41%	333.48	123.42	163.57	160.76	204.08	365.53	77.52	189.09		471.23	168.21	18.58	64.96	212.88	136.68		55.02	8. 351 149.86	105.02	105.02	105.02	105.02	105.02	105.02	105.02	105.02	105.02	105.02	105.02
10	Dismantling Work of the Existing Sluices & Roads	57,489,951.02	0.56%	0.08%	0.00	% (	1.08%					0.19			0.00		8.30						42. 418	44. 338		6.13	6.13	6.13	6.13				6.13	6.13	6.13	6.13
11	Construction of Khal Crossing Closure	101,123,200.00	0.99%	0.00%	0.00	% (	1.00%														35. 58%	38.028	88, 023													
12	Construction of Road Pavement over Embankment and Road Crossing Embankment		0.00%	0.00%	0.00	ni (	1.00%										29, 54	31, 23%	32, 18%	33, 278					l											
13	Construction of RCC Flood Wall		0.00%	0.00%	0.00	% (	1.00%								23.	25. 9 13%	2	6 50%	26 508	26.50%	26 50%	26.50%	28.93%	28.93%	1. 58%											
	Sub Total	10,067,357,569.62	98.86%	44.11%	3.80%	5 47.	91%	638.85	139.84	182.43	237.26	512.06	168.39	20 178.38	61 <b>%</b> 321.63	501.24	386.08	186.31	121.63	137.46	264.46	245.37	78.27	195.33	387.43	568.02	568.02	568.02	568.02	179.90	179.90	179.90	568.02	568.02	568.02	568.02
1	Daywork (Provisional Sum)	51,240,887.20	0.50%	0.00%	0.00	56						1	58%			17.2	3 17.22									6.41	6.41	6.41	6.41				6.41	6.41	6.41	6.41
2	Specified Provisional Sum	64,364,491.00	0.63%	0.14%	0.00	% (	).14%	14.65	6.8	8.4	10. 28	671			48% 10.	101										6.21	6.21	6.21	6.21				6.21	6.21	6.21	6.21
3	Provisional Sum for Physical and Price Contingencies		0.00%	0.08%	0.00	% (	1.08%	5.74				9.21	15%	. 158	48% 10.	18%										10.00	18.00	15.00	10.00				29.00	10.00	4.00	1.00
	Sub Total	115,605,378.20	1.14%	0.22%	0.00	% (	0.22%	14:65	5 2.5	%_ <u>2</u> .5	9% -	9.21					-	-		-		-	-	-	-	22.62	30.62	27.62	22.62	-		-	41.62	22.62	16.62	13.62
	Grand Total	*****	100.00%	44.33%	3.80%	% 48.1	13%	653.51	139.84	182.43	237.26	521.27	168.39	178.38	321.63	501.24	386.08	186.31	121.63	137.46	264.46	245.37	78.27	195.33	387.43	590.63	598.63	595.63	590.63	179.90	179.90	179.90	609.63	590.63	584.63	581.63
Scheduled !	Monthly Accomplishment						0.00%	0.92%	1.15%	1.53%	2.22%	4.92%	1.72%	3.33%	3.02%	2.30%	3.61%	1.69%	0.95%	1.09%	2.31%	2.44%	4.39%	1.92%	4.02%	4.52%	4.25%	5.37%	4.82%	1.13%	0.89%	0.43%	6.22%	10.43%	9.77%	3.82%
Scheduled	Cumulative Accomplishment						0.00%	5.74%	6.89%	8.42%	10.64%	15.56%	17.28%	20.61%	23.63%	25.93%	29.54%	31.23%	32.18%	33.27%	35.58%	38.02%	42.41%	44.33%	48.35%	52.87%	57.12%	62.49%	67.31%	68.44%	69.33%	69.76%	75.98%	86.41%	96.18%	100.00%
Actual Mon	athly Accomplishment						0.00%		1.19%	1.56%	2.08%	4.95%	1.60%	3.49%	3.02%	2.30%	3.61%	1.69%	0.95%	1.09%	2.31%	2.44%	4.39%	1.92%	3.80%											
Actual Cun	nulative Accomplishment						0.00%	5.74%	6.93%	8.49%	10.57%	15.52%	17.12%	20.61%	23.63%	25.93%	29.54%	31.23%	32.18%	33.27%	35.58%	38.02%	42.41%	44.33%	48.13%											
Slippage								0.00%	0.04%	0.07%	-0.07%	-0.04%	-0.16%	0.00%	0.00%	0.00%	0.00%	0.00%	0.00%	0.00%	0.00%	0.00%	0.00%	0.00%	-0.22%											
IPC NO.								IPC No.3 (2018.06)			IPC No.4 (2018.12)	IPC No.5 (2019.01)		IPC No.6 (2019.03)		IPC No.7 (2019.05)		IPC No.8 & 9 (2019.06)					IPC No.10 (2019.11)		IPC No.11 (2020.02)											
Cumulative	Amount of IPC in BDT						-	*******	********	******	***	********	******	1,067,646,614.99	1,067,646,614.99	1,753,353,371.38	1,753,353,371.38	2,698,548,481.03	2,698,548,481.03	2,698,548,481.03	2,698,548,481.03	2,698,548,481.03	2,945,821,214.62	2,945,821,214.62	3,216,051,334.66											
Current Ar	mount of IPC in BDT							*******	-		********	*******	-	441,633,749.60		685,706,756.39	-	945,195,109.65	-	-	-	-	247,272,733.59	-	270,230,120.04											
Cumulative	IPC Percentage						0%	2.59%	2.59%	2.59%	5.08%	6.15%	6.15%	10.48%	10.48%	17.22%	17.22%	26.50%	26.50%	26.50%	26.50%	26.50%	28.93%	28.93%	31.58%											

Legend: SCHEDULE Actual Paymen

Figure 3-70: S-Curve for Package-2



## 3.5.11 Progress on Purchase of vehicles

### (A) Purchase of Vehicle (Pkg-2)

- a) Three number Cross Country Vehicle have been procured and delivered to the PD on 26 June 2018.
- b) Two number Pickups and five number Motor Cycles have been procured and delivered to the field office of the Consultants on 10 January 2019.

## 3.6 Task D: Project Management Support Services

## **3.6.1** Financial Projection

No data yet were established to show financial disbursements. The preparation of February need stakeholders' discussions/deliberations to determine the figures and numbers. Disbursements of funds for IPCs are well-known and the planned future disbursements depend on the work plan works scheduling. IPC is submitted when the monetary value of the works done over a new period reaches a threshold value (percentage of the contract value). In general, during a good construction season, each IPC amount of every month to be minimum US\$ 6.25 Million and US\$ 8.63 Million for Package-1 & Package-2 respectively considering extension of time up to June 2020 for Package-1 and completion time January 2021 of Package-2.

For Package-1 the S-curves is incorporated based on the approved revised work program of FY 2019-2020 & for Package-2 the S-Curve is also incorporated based on the revised work program of FY 2019-2020 and accordingly, the financial projection has been reflected in the MPR of February, 2020. The next IPCs are, however, expected by March, 2020 for both the packages.

## **3.6.2 Monthly Forecast of Payment of Package-W-2:**

IPC No.	Month of Submission	Forecast Value of IPC	Remark
IPC No.10	Oct. 2019	247,272,733.59	IPC No. 10 was submitted by the Contractor with the value of BDT: 247,272,733.59 which was reviewed by the Engineer and submitted to the Employer on 05 November, 2019 with recommendation for payment.
IPC No.11	Dec. 2019	276,500,000.00	IPC No. 11 was submitted by the Contractor with the value of BDT: 284,344,790.58 which was reviewed by the Engineer and submitted to the Employer on 06 February, 2020 with recommendation for payment.
IPC No.12	Jan. 2020	395,000,000.00	No IPC is submitted by the Contractor in the month of February,2020.
IPC No.13	Mar. 2020	474,000,000.00	
IPC No.14	Apr. 2020	1,264,000,000.00	
IPC No.15	May. 2020	553,000,000.00	
IPC No.16	June. 2020	632,000,000.00	
	Total	3,841,772,733.59	

Table 3-73: Tentative forecast of Payment for FY 2019-2020 of Package-2

## **3.6.3 Modification No. 3 of Consultancy Contract**

Modified Consultancy Contract No.2 has been approved and signed between the Employer and the Consultants. Some local personnel have already been deployed to the sites of Contract Package-2 and other personnel will be deployed as per requirement. The Project Director has informed vide Memo. No: CEIP-1/S2/1464 dated; 11<sup>th</sup> December, 2019 that Reallocation Proposal has been approved by the Director General, BWDB, Dhaka. The Project Director has also invited to sign the Modification Contract No.03 of DDCS & PMS Consultants. Accordingly, the Modification Contract No.03 of DDCS & PMS Consultants has been signed by the Project Director and the Consultants on 15<sup>th</sup> December, 2019.



#### 3.6.4 Support to PMU

The same support activities are being provided and enhanced as in the case of Package-1 PMS tasks.

## **3.7 Consultant Inputs**

## 3.7.1 Staffing and staff changes approved or in process during the month

Description of Staffs	Position	Original Staff	Current Staff	Remarks
	Team Leader	Jean Henry Laboyrie	Jean Henry Laboyrie	
	Design Engineer	Alec Sleigh	Arend jan van de kerk	
	River Training Engineer	Bert te Slaa	Bert te Slaa	
	Sociologist/Resettlement Specialist	Dr. Salim Zaman	Dr. Salim Zaman	
	Quantity Surveyor - 1	Barbara Hellet	Mr. Rainier Manansala Dela Cruz	
A. International	Construction Resident Engineer - 1	Trevor Morish Hale	Trevor Morish Hale	
Key Staff	Construction Resident Engineer - 2	Gerard Pichel	Mr. Richard David Mann	
-	Contract Management Specialist	Rob Brouwer	Rob Brouwer	
	Procurement Specialist	Barbara Hellet	Barbara Hellet	
	Environmental Specialist	Henk Blok	Henk Blok	
	Morphological Modeler	Henrik Rene Jensen	Henrik Rene Jensen	
	Environmental Specialist	Anders Malgrem Hansen	Anders Malgrem Hansen	
	Quantity Surveyor - 2	Andrew Cook	Andrew Cook	
	Sociologist/Resettlement Specialist	Roy Timmer	Dr. Salim Zaman	
. International	Geo-Technical Engineer	Joost van der Schrier	Joost van der Schrier	
Non-Key Staff	Estuary and River Morphology Modeler	Bo Brahtz Christensen	Bo Brahtz Christensen	
····· <b>,</b> · ····	River and Coastal Expert	Ranjit Galappatti	Ranjit Galappatti	
	Deputy Team Leader	Md. Habibur Rahman	Md. Habibur Rahman	
	Deputy Resident Engineer - 1	Mazibur Rahman Khan	Mr. A.K.M. Sayeed Uddin	
. National Key	Deputy Resident Engineer - 2	Md. Gulzer Hossain	Mr. Mohammad Ali	
Staff	Re-settlement Specialist/Sociologist	Kh. Khairul Matin	Md. Zainal Abedin	
	Design Engineer	Md. Anwar Hossain Bhuiyan	Md. Anwar Hossain Bhuiyan	
. National Non-	Geo-Technical Engineer	Md. Nurul Islam	Md. Nurul Islam	
Key Staff	Design Engineer	Mr. Mahbubur Rahman	Mr. Mahbubur Rahman	
Key stall	Environmentalist	Sheikh Muhammad Abdur Rashid	Sheikh Muhammad Abdur Rashid	
	Sociologist/Resettlement Specialist	Md. Ferdous Rahman	Md. Ferdous Rahman	
	Geographical Information System Expert	Md. Monirul Haque	Md. Monirul Haque	
	Procurement Specialist	Md. Humayun Kabir	Md. Aminur Rahman	
	Senior Estimator - 1	Md. Ansar Ali Mia		
			Md. Ansar Ali Mia	
	Senior Estimator - 2	Md. Nazrul Islam	Md. Nazrul Islam	
	Survey Engineer - 1	Pankaj Kumar Moitra	Pankaj Kumar Moitra	
	Survey Engineer - 2	Md. Amirul Islam	Md. Amirul Islam	
	Survey Engineer - 3	ABM Anwar Haidar	Abu Taiub Mia	
	Junior Design Engineer - 1	Ms. Selina Akhter	Ms. Selina Akhter	N1/A
	Junior Design Engineer - 2	Ms. Shaikh Naureen Laila	Ms. Selina Akhter	N/A
	Auto CAD Specialist - 1	Ms. Marjan Mallik	Md. Asadujjaman	
	Auto CAD Specialist - 2	Biprojit Paul	Ms. Nahid Farjana	
	River and Coastal Expert	Md.Zahirul Haque Khan	Md.Zahirul Haque Khan	
	Construction Supervision Engineer -1	Md. Mukhlesur Rahman	S.M. Saiful Islam	
	Construction Supervision Engineer - 2	Shyamal Kumar Dutta	Shyamal Kumar Dutta	N1/A
	Construction Supervision Engineer - 3	SK Golam Quader	Md. Mainul Islam	N/A
	Construction Supervision Engineer - 4	Abdul Jalil	AKM Mazibur Rahman	
	Quality Control Specialist - 1	Md. Abdur Razzaque Khan	Md. Delowar Hossain	
	Quality Control Specialist - 2	Md. Sekendar Ali	Md. Rafiqul Alam	
	Procurement / Contract Management Specialist	Md. Tafazzal Ali	Md. Aminur Rahman	
	Environmental Specialist	Dr. Quazi Alamgir Kabir	Abu Bakr Siddique	
	Resettlement Specialist/Sociologist	Md. Mustafizur Rahman	Md. Mustafizur Rahman	N/A
	Land Acquisition Officer	Benu Gopal Dey	Kh. Mahabub Alam	

Table 3-74: Overview of Staffing (including Proposed Replacements)



## Page 104 of 123





Description of Staffs	Position	Original Staff	Current Staff	Remarks		
	Geo-Technical and Foundation Specialist	Mizanur Rahman	Ashraf UI Abedin	N/A		
	Mechanical Engineer - 1	Monojit Kumar Bagchi	Monojit Kumar Bagchi	N/A		
	Mechanical Engineer - 2	Md. Rashidul Islam	Md. Rashidul Islam			
	Agronomist	Dr. Santosh Kumer Sarker	Dr. Santosh Kumer Sarker	N/A		
	Fisheries Expert	Md. Mokammel Hossain	Md. Mokammel Hossain	N/A		
	Senior Estimator - 2	Md. Nazrul Islam	Md. Nazrul Islam	N/A		
	Economist	Md. Aminul Islam	Md. Aminul Islam			
	Construction Supervision Engineer - 5	Md. Sadiqul Islam	Md. Sadiqul Islam			
	Construction Supervision Engineer - 6	Md. Ghiasuddin Ahmad	Md. Ghiasuddin Ahmad			
	Quality Control Specialist - 3	Md. Ali Jinnah	Md. Ali Jinnah			
	Quality Control Specialist - 4	Md. Harun Ur Rashid	Md. Harun Ur Rashid			
	Field Engineer	Md. Hasibur Rahman	Md. Hasibur Rahman			
	Field Engineer	Md. Lakidul Islam	Md. Lakidul Islam			
	Field Engineer	Md. Samsul Alam -1	Md. Samsul Alam -1			
	Field Engineer	Md. Jamal Uddin	Md. Jamal Uddin			
	Field Engineer	Md. Sazzad Hossain	Md. Sazzad Hossain			
	Field Engineer	Tajuddin Ahmed	Tajuddin Ahmed			
	Field Engineer	S.M. Noor-A-Alom	S.M. Noor-A-Alom			
	Field Engineer	Khandaker Shamim Ahmed	Khandaker Shamim Ahmed			
. Others Staffs	Field Engineer	Shakil Ahmed	Shakil Ahmed			
	Field Engineer	Md. Monirul Islam	Md. Monirul Islam			
	Field Engineer	Md. Shohel Rana	Md. Shohel Rana			
	Field Engineer	Md. Abdulla Al Mamun	Md. Abdulla Al Mamun			
	Field Engineer	Md. Mizanur Rahman	Md. Mizanur Rahman			
	Field Engineer	Joy Prokash Mondal	Joy Prokash Mondal			
-	Field Engineer	Md. Mahadi Hasan	Md. Mahadi Hasan			
	Field Engineer	Md. Rakibul Islam Nahid	Md. Rakibul Islam Nahid			
	Field Engineer	Md. Rakibul Islam	Md. Rakibul Islam			
	Field Engineer	Shahidul Islam-1	Shahidul Islam-1			
	Field Engineer	Md. Lutfor Rahman	Md. Lutfor Rahman			
	Field Engineer	Md. Sumon Mia	Md. Sumon Mia			
	Field Engineer	Sufia Parvin	Sufia Parvin			
	Field Engineer	Zulfiqure Azeez	Zulfiqure Azeez			
	Field Engineer	Shahidul Islam-2	Shahidul Islam-2			
	Field Engineer	Kamrul Hasan	Kamrul Hasan			
	Field Engineer	Goutom Kumar Bosu	Goutom Kumar Bosu			
	Field Engineer	Md. Sajib Ahmed	Md. Sajib Ahmed			
	-	-				
	Office Manager Office Manager (Khulna)	Md. Shahadat Hossain Jakir Hossen	Md. Shahadat Hossain Jakir Hossen			
	Office Manager (Patuakhali)	Mehede Hasan	Mehede Hasan			
	Accounts Officer	Menede Hasan Md. Fazlul Karim Khan	Menede Hasan Md. Fazlul Karim Khan			
	Accounts Officer	Md. Badarudduza	Md. Badarudduza			
	Office Secretary	Mahmuda Islam	Mahmuda Islam			
	Lab Technician	Md. Aminur Rahman	Md. Aminur Rahman			
	Lab Technician	Md. Kuddus Molla	Md. Kuddus Molla			
	Lab Technician	Lokshon Chandra Biswas	Md. Tuhin Miah			
	Computer Operator	Md. Abdulla Al Mamun	Md. Abdulla Al Mamun			
	Computer Operator	Md. Delowar Hossain	Md. Delowar Hossain			
	Computer Operator Computer Operator (Khulna)	Hosnewara Khatun	Hosnewara Khatun			
	Computer Operator (Khulha)	Md. Bellal Hossain	Md. Bellal Hossain			
	Computer Operator	Md. Jakaria Islam	Md. Jakaria Islam			
	Office Peon	Md. Jahangir Alam	Md. Jakana Islam Md. Jahangir Alam			
		-	-			
	Messenger Chowkidar (Khulpa)	Sheikh Rabiul Islam Ariful Islam	Sheikh Rabiul Islam Ariful Islam			
	Chowkidar (Khulna)					
	Office Peon (Khulna)	Md. Sojib Hossen	Md. Sojib Hossen			
	Office Peon (Patuakhali)	Md. Rownaqul Islam	Md. Rownaqul Islam			
	Office Peon (Patuakhali)	Md. Babul Akhther	Md. Babul Akhther			
	Cleaner	Md. Shohidul Islam	Md. Shohidul Islam			



## 3.7.2 Monthly Forecast of Payment for DDCS & PMS Consultants:

Invoice No.	Invoice Month	Submission Month	Projected Value of Invoice (BDT)/(EURO)	Actual Value of Invoice (BDT)/(EURO)	Remarks
Local Cur	rency				
LC-28	July-August 19	September 19	24,720,100.00	37,300,999.18	
LC-29	September- October 19	November 19	16,000,000.00	21,506,237.37	
LC-30	November-December 19	January 20	15,000,000.00	19,736,470.06	
LC-31	January - February 20	March 20	16,000,000.00		
LC-32	March-April 20	May 20	15,000,000.00		
LC-33	May-June 20	June 20	15,000,000.00		
		Total	101,720,100.00		
Foreign C	Currency				
FC-28	July-August 19	September 19	50,000.00	24,002.59	
FC-29	September- October 19	November 19	121,000.00	60,375.90	
FC-30	November-December 19	January 20	125,000.00	199,141.45	
FC-31	January - February 20	March 20	120,000.00		
FC-32	March-April 20	May 20	120,000.00		
FC-33	May-June 20	June 20	100,000.00		
	1	Total	636,000.00		

#### Table 3-75: Tentative forecast of payment for DDCS & PMS Consultants

## 3.7.3 Finance (Invoices) RHDHV/DDCS & PMS Consultants

Table 3-76: Overview of Consultants Invoices since Project Inception

SI No. of	Payment i	1 EURO		Pa	yment in BDT	
Invoices	Amount invoiced	Date submitted	Date paid	Amount invoiced	Date submitted	Date paid
Advance Payment	481,134.90	30-Dec-14	1-Apr- 15	59,249,809.60	30-Dec-14	1-Apr-15
Invoice No 1	50,908.14	25-May-15	11-Jun- 15	1,119,426.94	15-June-15	16-Jun-15
Invoice No 2	129,241.61	25-May-15	11-Jun- 15	5,952,195.13	17-June-15	16-Jun-15
Invoice No 3 (Part)	60,000.00	21-June-15	22-Jun- 15	7,967,524.20	30-Jun-15	30-Jun-15
Invoice No 3 (Part)	70,282.49	0.00	06-Oct- 15	33,150,070.88	30-Jun-15	27-Sep-15
Invoice No 4	206,972.03	27-Sep-15	02-Dec- 15	14,332,732.78	27-Sep-15	29-Nov-15
Invoice No 5	169,555.53	15-Nov-15	10-Dec- 15	25,991,948.77	30-Nov-15	10-Jan-16
Invoice No 6	74,062.24	17-Jan-16	04-Feb- 16	14,590,698.64	03-Jan-16	27-Jun-16
Invoice No 7	201,749.51	01-June-16	30-Jun- 16	15,016,503.44	19-June-16	30-Jun-16
Invoice No 8	140,967.65	01-June-16	30-Jun- 16	692,718.66	19-June-16	30-Jun-16
	0.00			36,351,389.86	19-June-16	10-Nov-16 (Partly Paid)
Invoice No 9	153,881.30	30-June-16	30-Jun-	19,138,626.07	27-Nov-16	02-Mar-17

CEIP-1 Progress Report No. 58 – February 2020 Page 106 of 123





<b></b>	Payment in	EURO		Pa	yment in BDT	
SI No. of Invoices	Amount invoiced	Date	Date	Amount	Date	Date paid
		submitted	paid	invoiced	submitted	Dute pain
Invoice No			16 09-Nov-			
10	243,824.28 <sup>1</sup>	23-Oct-16	16	15,095,311.81	27-Nov-16	02-Mar-17
Invoice No 11	224,255.11	06-Nov-16	1-Jun- 17	15,623,144.38	07-Dec-16	18-May-17
Invoice No 12	211,748.62	15-Jan-17	1-Jun- 17	51,335,041.98	15-Jan-17	18-May-17
Invoice No 13	149,954.66	10-Apr-17	1-Jun- 17	25,796,446.77	16- Mar-17	18-May-17
Invoice No 14	51,073.50	3-May-17	18-06- 17	9,847,754.23	1 Jun-17	29-Jun-17
Invoice No	359,744.20	16-Oct-17	10-Dec- 17	18,863,496.23	29-Jun-17	29-Jun-17 (Partly Payment)
15	0.00	16-Oct-17	10-Dec- 17	3,123,876.54	10-Dec-17	10-Dec-17 (Partly Payment)
Invoice No. 16	82,732.65	26-Oct-17	10-Dec- 17	28,318,643.89	10-Dec-17	29-Jan-18
Invoice No. 17	129,562.33	22-Nov-17	03-Dec- 17	1,597,5427.00	10-Dec-17	29-Jan-18
Invoice No. 18	216,541.94	25-Feb-18	30-Apr- 18	18284749.64	19-Apri-18	30-Apr-18
Invoice No. 19	126,541.94	15-Apr-18	30-Apr- 18	25067376.46	19-Apri-18	30-Apr-18
Invoice No. 20	90,204.56	4-Jun-18	9-Jun- 18	36,031,005.53	27-May-18	9-Jun-18
Invoice No. 21	85,705.24	21-June-18	30- June-18	18,677,806.77	30-June-18	30-June-18
Invoice No. 22	135,163.94	10-Sep-18	23-Dec- 18	20,437,707.45	10-Oct-18	09-Dec-18
Invoice No. 23	122,330.66	01-Jan-19	30-Mar- 19	127,219,58.17	20-Dec-18	20-Feb-19
Invoice No. 24	94,865.43	01-Jan-19	25-Mar- 19	12,123,246.79	11-Feb-19	25-Mar-19
Invoice No. 25	101,908.93	14-Mar-19	25-Mar- 19	28,104,552.17	21-May-19	30-May-19
Invoice No. 26	102,016.32	26-Jun-19	27-Jun- 19	14,008,004.31	27-Jun-19	27-Jun-19
Invoice No. 27	88,698.49	30-Jun-19	30-Jun- 19	14,240,648.43	30-Jun-19	30-Jun-19
Invoice No. 28	24,002.59	19-Dec-19	20-Jan- 20	37,413,649.93	19-Dec-19	20-Jan-20
Invoice No. 29	60,375.90	19-Dec-19	20-Jan- 20	21,506,237.37	19-Dec-19	20-Jan-20
Invoice No. 30	199,141.45	24-Feb-20		19,736,470.06	27-Feb-20	
Total Amount Invoiced =	2,656,568.46			683,291,519.88		

<sup>1</sup> Invoice no. 10 (Not full payment)

CEIP-1

Progress Report No. 58 – February 2020

Page 107 of 123



## Annex 1: Updated Physical Site Works: Package-1& 2

## Package-1

BoQ Item	Activitiy Name	Unit	Weightage	Weight (Partial)	Name of Work	Contract Quantity	Actual Quantity	Percentage Completed	Weighted Percentage	Achieved Weightage	Status as of February 2020	Cotract Value as per Variation No 3 (BDT)	Value of Work Executed (BDT)	Expenditure (BDT)	Projection (BDT
BoQ No. 1	General Mobilisation		7.52%					79.04%	5.95%	5.948%	79.04%	496,465,529.00	392,412,304.27	414,235,712	20,000,000
BoQ No. 2	Embankment Construction/ Re-sectioning	Cum	21.96%			5,877,718	4,987,522	84.85%	18.634%	18.634%	84.85%	1,448,823,605.00	1,229,395,335.18	1,049,717,774	496,262,140
BoO No. 3	Drainage Channel Excavation/ Re-excavation	Cum	2.18%			1,359,203.48	1,263,056.97	92.93%	2.03%	2.029%	92.93%	144,057,665.00	133,867,400.75	121,866,602	81,576,154
	Drainage Sluice Construction	No	9.89%			.,,	.,,			9.73%	98.31%	668,068,356.80	657,068,269.55	602,257,046.23	170,000,000
50Q NO. 4		140	3.0370	0.479	Casting Block size 40cm x 40cm x 20cm.	106,373	99,268	93.32%	0.43%	5.1570	50.5170	30,694,992.88	28,644,798.13	002,237,040.23	170,000,000
					Casting Block size 30cm x 30cm x 30cm.	90,898	54,158	59.58%	0.43%			22,142,752.80	13,192,860.30		
					Other Drainage Sluices Construction Works	615,230,611.12	615,230,611	100.00%	9.09%			615,230,611.12	615,230,611.12		
BoQ No. 5	Drainage Sluice Repair	No	0.13%	5.0570	outer brandge sidees consideration froms	010,200,011.12	010,200,011	100.0070	5.0570	0.12%	93.39%	8,401,731.00	7,845,971.78	6,785,260.70	8,229,140
554 110. 5			0.10%	0.02%	Casting Block size 40cm x 40cm x 20cm.	3.747	3.497	93.32%	0.02%	0.1270	55.5570	1,081,234.32	1.009.016.00	0	0,220,110
					Casting Block size 30cm x 30cm x 30cm.	4,911	2,926	59.58%	0.01%			1,196,319.00	712,778.11	0	
					Other Drainage Sluices Repair Works	6,124,178	6,124,178	100.00%	0.09%			6,124,177.68	6,124,177.68	73,582	
BoO No. 6	Flushing Inlet Construction	No	5.70%				0,1 = 1,1 = 0			5.57%	97.72%	378,908,707.59	370,338,264.85	273,797,839.35	196,668,139
				0.25%	Casting Block size 40cm x 40cm x 20cm.	56,323	52,561	93.32%	0.23%			16,252,564.00	15,167,014.92	12,708,752	
					Casting Block size 40cm x 40cm x 20cm.	76.019	45,293	59.58%	0.23%			18,518,228.00	11.033.334.34	6.959.652	
					Other Flushing Inlets Construction Works	344,137,916	344,137,916	100.00%	5.17%			344,137,915.59	344,137,915.59	129,300,470	
BoO No. 7	Flushing Inlet Repair	No	1.25%	5.11 %	outer hashing med considerant trails	511,151,510	511,157,510	100.0070	5.1770	1.16%	92.88%	82,361,662.08	76,494,619.08	15,191,778.33	17,724,174
boq 110. 7	nushing met repair	140	1.2570	0.000	Casting Black size 40 am v 40 am v 20 am	17.425	16.261	93.32%	0.07%	1.1070	52.0070	5,028,158.00	4,692,314.85	0	11,724,174
					Casting Block size 40cm x 40cm x 20cm. Casting Block size 30cm x 30cm x 30cm.	17,425 33,966	16,261 20,237	93.32% 59.58%	0.07%			8,274,117.00	4,692,314.85	0	
					Other Flushing Inlets Repair Works	69,059,386	66,872,506	96.83%	1.01%			69,059,387.08	66,872,507.53	3,450,899	
BoQ No. 8	Embankment Slope Protection Work	Km	21.68%	1.05%	other masning miets repair works	05,055,500	00,072,500	50.0570	1.0170	17.43%	80.39%	1,430,472,110.00	1,149,909,261.24	1,195,998,401.40	689,628,687
BOQ NO. 8	Embankment slope Protection work	KM	21.08%							17.43%	80.39%				689,628,687
					Casting Block size 40cm x 40cm x 40cm.	729,950	591,495	81.03%	4.92%			400,844,743.00	324,813,444.68	400,844,743	
					Casting Block size 40cm x 40cm x 20cm.	2,310,203	1,751,597	75.82%				634,312,437.71	480,935,959.13	312,732,484	
					Casting Block size 40cm x 40cm x 30cm. Other Embankment Slope Works	222,844 294,754,346.00	160,947 271,530,806.21	72.22% 92.12%	1.10%			100,560,583.44 294,754,345.85	72,629,051.35 271,530,806.07	39,944,633 28,079,771	
D-0 N- 0	River Bank Protection Work	Kan	22 720	4.47 20	Other Embankment slope works	254,754,540.00	271,330,000.21	52.1270	4.1270	19.62%	06.270/				513 300 600
BOQ NO. 9	River Bank Protection Work	Km	22.72%	44.400	Curling Dividual Advantation (Curling)	1.005.044	1.082.464	01.030/	9.01%	19.0276	86.37%	1,498,882,474.37	1,294,605,569.24 594.424.289.33	1,182,839,751.80	513,208,608
					Casting Block size 40cm x 40cm x 40cm.	1,335,844		81.03%	0.89%			733,565,236.88		0	
					Casting Block size 40cm x 40cm x 20cm. Casting Block size 30cm x 30cm x 30cm.	282,163 2,110,963	213,936	75.82% 94.72%	7.83%			77,473,494.91 545,430,610.37	58,740,436.68 516,635,710.15	303,987,979 445,965,689	
					Casting Block size 40cm x 40cm x 30cm.	4,800	3,467	72.22%	0.02%			2,166,048.00	1,564,410.29	0	
					Other Bank Protection Works	140,247,084.00	123,240,722.59	87.87%	1.87%			140,247,084.22	123,240,722.78	54,478,580	
BoO No. 10	Dismantling Work	Km	2.03%	2.1570		133,991,406	24,605,794.93	18.36%	0.37%	0.37%	18.36%	133,991,406.00	24,605,794.93	15,307,211.35	20,000,000
	-					133,551,400	24,003,754.53	10.30%	0.3776						
BoQ No. 11	Closure Dam Construction	Km	2.77%							1.40%	50.50%	182,925,081.00	92,377,165.50	0.00	182,925,081
				0.69%	Foundation Construction of the Closure	45,731,270	45,731,270.00	100.00%	0.69%			45,731,270.00	45,731,270.00		
				0.55%	Closing of the closure	36,585,016	36,585,016.00	100.00%	0.55%			36,585,016.00	36,585,016.00		
				1.52%	Final Protection Work of the Closure	100,608,795	10,060,879.50	10.00%	0.15%			100,608,795.00	10,060,879.50		
	Schedule of Day work		0.36%			23,712,392	18,993,034	80.10%	0.29%	0.29%	80.10%	23,712,392.00	18,993,033.50	2,593,033	1,000,000
	Environmental Mitigation Works		0.91%			60,200,000	56,491,360	93.84%	0.86%	0.86%	93.84%	60,200,000.00	56,491,359.67	55,791,359.67	1,050,000
	Emergency Works		0.89%			58,913,141	58,913,141	100.00%	0.893%	0.893%	100.00%	58,913,141	58,913,141.00	47,221,221.61	
	Physical and Price Contingencies		0.00%			241,086,859	304,075,783	126.13%	0.00%			241,086,859	304,075,783.40	312,704,653.23	1,050,000
	Temporary Savings		0.00%			111,842,485	-	0.00%	0.00%			111,842,485	0.00		
	Estimated Adjustment in VAT (BDT)											85,164,872			
	Estimated Adjustment in IT (BDT)											189,384,811			
	1		1	1	1	1	1								

Page 108 of 123



## Package-2

BoQ Item	Activitiy Name	Unit	Weightage	Weight (Partial)	Name of Work	Quantity as per VO No. 01	Actual Quantity of work executed	Percentage Completed	Weighted Percentage	Achieved Weightage	Status on February 2020	Value (BDT) as per VO No. 01	Cumulatative Value of Work Executed (BDT)	Cumulatative Expenditure (BDT)	Projection (BDT) during FY 2019- 20
BoQ No. 1	General Mobilisation		1.12%					52.31%	0.59%	0.59%	52.31%	114,147,100.00	59,711,566.90	58,643,596.00	12,442,500.00
BoQ No. 2	Embankment Construction/ Re-sectioning	Cum	17.25%			7,028,144	1,214,086	17.27%	2.98%	2.98%	17.27%	1,757,533,176.00	303,607,385.32	120,790,784.02	101,051,210.35
BoQ No. 3	Drainage Channel Excavation/ Re-excavation	Cum	1.88%			1,196,248.73	254,257.58	21.25%	0.40%	0.40%	21.25%	191,966,386.45	40,801,639.19	34,351,860.22	24,140,343.52
	Drainage Sluice Construction	No	15.35%							7.51%	48.90%	1,564,264,329.54	764,911,599.73	499,291,758.88	306,955,728.66
50Q 110. 4			15.55%	0.89%	Casting Block size 40cm x 40cm x 40cm.	90,872	41,314	45.46%	0.40%	1.5170	40.5070	90,450,353.92	41,122,328.58	433,231,730.00	500,555,720.00
				0.42%	Casting Block size 30cm x 30cm x 30cm.	177,079	58,816	33.21%	0.40%			43,030,197.00	14,292,211.00		
				14.04%	Other Drainage Sluices Construction Works	1,430,783,779	709,497,060	49.59%	6.96%			1,430,783,778.62	709,497,060.14		
			0.40%	14.04%	Other Dranage sidices construction works	1,430,765,779	709,497,080	49.39%	0.90%	0.000	21220/				40.050.404.00
BOQ NO. 5	Drainage Sluice Repair	No	0.18%							0.06%	31.32%	18,234,536.00	5,711,327.59	0.00	18,358,481.30
				0.03%	Casting Block size 40cm x 40cm x 20cm.	12,365	7,729	62.51%	0.02%			3,326,185.00	2,079,065.14		
				0.05%	Casting Block size 30cm x 30cm x 30cm.	20,000	6,643	33.21%	0.02%			4,860,000.00	1,614,218.63		
				0.10%	Other Drainage Sluices Repair Works	10,048,351	2,018,044	20.08%	0.02%			10,048,351.00	2,018,043.83		
BoQ No. 6	Flushing Inlet Construction	No	8.61%							2.99%	34.71%	877,089,164.92	304,454,921.60	156,812,181.69	151,872,431.19
				0.66%	Casting Block size 40cm x 40cm x 40cm.	67,196	30,550	45.46%	0.30%			66,884,210.56	30,408,222.46		
				0.28%	Casting Block size 30cm x 30cm x 30cm.	105,844	35,155	33.21%	0.09%			28,831,464.00	9,576,190.58		
				7.67%	Other Flushing Inlets Construction Works	781,373,490	264,470,509	33.85%	2.60%			781,373,490.36	264,470,508.57		
BoQ No. 7	Flushing Inlet Repair	No	0.16%							0.05%	27.88%	16,495,126.00	4,598,193.81	706,054.84	18,078,404.24
				0.02%	Casting Block size 40cm x 40cm x 20cm.	6,390	3,994	62.51%	0.01%			1,718,910.00	1,074,421.86		
				0.05%	Casting Block size 30cm x 30cm x 30cm.	21,000	6,975	33.21%	0.02%			5,103,000.00	1,694,929.56		
				0.09%	Other Flushing Inlets Repair Works	9,673,216	1,828,842	18.91%	0.02%			9,673,216.00	1,828,842.40		
BoO No. 8	Embankment Slope Protection Work	Km	12.94%							4.86%	37.55%	1,318,889,277.05	495,247,096.56	212,686,185.95	134,153,121.37
				3.52%	i) CC Block: 40cm x 40cm x 30cm.	862,037	284,009	32.95%	1.16%			358,607,392.00	118,147,566.73		
				1.75%	ii) CC Block: 40cm x 40cm x 40cm.	321,340	232,127	72.24%	1.10%			178,665,040.00	129,062,411.69		
				1.68%	iv) CC Block: 60cm x 60cm x 40cm.	85,910	27,846	32.41%	0.54%			171,283,062.50	55,517,962.50		
				3.03%	v) CC Block: 60cm x 60cm x 60cm.	101,059	42,708	42.26%	1.28%			309,207,190.53	130,672,386.36		
				2.95%	Other Embankment Slope Works	301,126,592.02	61,846,769.28	20.54%	0.61%			301,126,592.02	61,846,769.28		
BoO No. 9	River Bank Protection Work	Km	39.74%				- ,,			28.41%	71.48%	4,050,125,322.64	2,894,877,348.05	2,114,182,861.04	1.638.590.479.30
				34.94%	Casting Block size 40cm x 40cm x 40cm.	6,403,498	4,625,700	72.24%	25.24%			3,560,345,080.96	2,571,889,400.31	_,,	
				0.72%	Casting Block size 40cm x 40cm x 40cm.	176,064	58,006	32.95%	0.24%			73,242,624.00	24,130,673.27		
				4.09%	Other Bank Protection Works	416,537,617.67	298,857,274.47	71.75%	2.93%			416,537,617.67	298,857,274.47		
D-0 N- 10	Discontine Work of all income deal	Kar	0.569	4.0570	Other Bank Hoteetion Works	410,557,017.07	230,037,274.47	11.7570	2.5570	0.003200/	14 700/			7 257 555 47	0.00
BOQ NO. 10	Dismantling Work of sluices and road	Km	0.56%							0.08329%	14.76%	57,489,951.02	8,487,726.05	7,257,555.47	0.00
				0.369%	Dismantling Works of existing roads	37,628,302	4,515,396	12.00%	0.04%			37,628,301.90	4,515,396.23		
				0.195%	Dismantling Works of existing Sluices	19,861,649	3,972,330	20.00%	0.03898%			19,861,649.12	3,972,329.82		
BoQ No. 11	Construction of Khal Crossing Closures	Km	0.99%			8	-	0.00%	0.00%	0.00%	0.00%	101,123,200.00	0.00		0.00
BoQ No. 12	Construction of Road Pavement over Embankment	Km	0.00%			-	-	0.00%	0.00%	0.00%	0	0.00	0.00		0.00
BoQ No. 13	Construction of RCC Flood Wall	Km	0.00%			-	-	0.00%	0.00%	0.00%		0.00	0.00		0.00
	Schedule of Day work		0.50%			51,240,887	-	0.00%	0.00%	0.00%	0.00%	51,240,887.20	0.00		4,500,000.00
	Environmental Mitigation Works		0.63%			64,354,491	14,651,755	22.77%	0.14%	0.14%	22.77%	64,364,491.00	14,654,031.73	2,115,728.96	1,500,000.00
	Emergency Works (Charge to Physical		0.08%			9,212,768	9,212,768	100.00%	0.08%	0.08%	100.00%	9,212,767.58	9,212,767.58	23,327,438.12	
	Contingencies) Physical and Price Contigencies					490,787,232		0.00%	0.00%	0.00%		490,787,232.42	0.00	0.00	5,000,000.00
	Temporary Savings								0.0070	2		216,601,686.83			.,,
	Total		100.00%							48.13%	48.13%	10,899,564,634.65	4,906,275,604.13	3,230,166,005.19	2,416,642,699.9

Page 109 of 123



## **Annex 3: Labour Influx Report**

Initial information on labour influx risks, requirements and implication for work package W-01 under CEIP-1

	1. PROJECT DATA	
1.1	Name of Project	Coastal Embankment Improvement Project - Phase I (P128276)
1.2	Contract Package	Package-1
1.3	Date of Commencement	January 2016
1.4	Date of Completion	June 2020 (As per approved extension of time)
1.5	Location	Polder-32 and Polder-33 under Khulna district; & Polder-35/1; Polder-35/3 under Bagerhat District
1.6	Name and Contact Information (email/phone) of Contractor	CHWE, mainland China
1.7	Name and Contact Information (email/phone) of all sub- Contractors	Project Manager Mr. Yang Dong; No sub-contractors; about 170 Chinese labor and skilled workers influx; 01 Indian workers; local labor and foremen about 600 persons;
1.8	Type of Works (single site, linear, clustered and construction duration)	Civil engineering/hydraulic works: earthen embankment; water control sluices; river bank protection works; embankment slope protection works; closure dam; offices and site buildings; excavation of sedimented internal channels (khals); social re- afforestation; single and localized sites, stand-alone site for construction of one structure or one stretch of embankment etc.; These are the standard engineering interventions in a typical coastal polder in Bangladesh, since 'time immemorial'; no rocket science; a lot of manual labour work activities, for men and women both;

		2. INITIAL SCREENING LABOR INFLUX REQUIREMENTS AND IMPLICATIONS
2.1	Will the project potentially involve an influx of migrant workers? If yes, are there also foreign laborers mobilized onsite?	Yes, there are Migrant workers influx at Project area, relatively small numbers and scattered all over the many construction sites; foreign laborer's yes, only Chinese, around 200 persons including middle technicians and Master of Science level engineers; The mobilization of foreign worker started in November 2015 and on ward.
2.2	Is the influx of non-local workforce significant for the local community?	Not significant because there are many stand-alone construction sites and the number of Chinese/foreign workers per stand- alone site is about 3 to 5 Chinese men; this is not disruptive for the social cohesion of the local site; local stand-alone construction sites are mostly far away from community centers (rural setting, remote sites; sluices are not located inside a community); In the camp site, there have a separate place for their living, dining. Also, police from local Thana/authority provide the security for the safety of Chinese workers. There have two or three local translators; if any problem arises, they will arrange communication with local people. Even now there is no complain from local people, mentioned that in camp site also have a register to note down



		2. INITIAL SCREENING LABOR INFLUX REQUIREMENTS AND IMPLICATIONS
		to take proper action within appropriate time.
		At least certain percentage of local people would have been mobilized in civil work that would be beneficial for the local people.
2.3	What are the opportunities for local laborers?	Of course, there were opportunities for local worker in civil work. Local residents are poor people with virtually no mobility or transport facilities and are employed in agriculture, aquaculture and civil construction works such as road, buildings etc in 'urban' areas, mostly intermittent job contracts. There is some small business such as small shops, chicken and duck breeding/farm, aquaculture, and motorbike repair workshops etc. which do not employ many people; e.g. Polder-35/1 is located 100 km away from the city of Khulna, hence not much influx from Khulna to Polder-35/1; due to few numbers of small rudimentary road tracks, there is hardly any economic traffic to the 4 Polders; one needs to cross many rivers with (small) ferries; labour market is non-existent for local laborers; Recently for Polder-32, 294 local workers engaged for construction workers; P-33, 295 local workers; P-35/1, 591 local workers and P-35/3; 187 local workers. There are no women because, for heavy civil work women are not suitable.
		By negotiating Consultantsfixed the salary, so there is no unsatisfactory and no complain.
2.4	Frequency of outsider's visit	Chinese laborers are generally permanently stationed and working; they live together inside a fenced compound, with professional security guards; Non-local labours are regular, but they have the seasonal vacation during rainy season.
2.5	Environmental sensitivity of the project site	Refer to the four approved EIA Reports of the 4 Polders; in general, the close location of the border lines of the Sundarbans mangrove forest prompt the Chinese Contractor to take care/be alerted of the possible negative impacts on the water, noise, environment, biodiversity of the Sundarbans;
2.6	Community experience with similar projects?	Much community experience yes as all 139 coastal polders were built back in the 1970s and 1980s and had undergone many subsequent small and big interventions, emergency works, repair and recovery after huge flood disaster events etc; local laborers are fully familiar with similar types of civil engineering works; And also familiar with the similar movement of non-local labour because in coast region in different time different improvement work has done throughout the specific period.

	3. SOCIO-ECONOMIC CONSIDERATIONS						
3.1	How similar are local and migrant labour backgrounds? (cultural, religious	The background particularly cultural, religious and demographic point of view is dissimilar in many ways and similar in some ways. They have different language, ethnicity, belief system even political system but it does not create any problem to perform the job or pose any risk for the project. The migrant is few in number that does					
	and demographic considerations) There is no issue at all, because the non-local workers are busy in day time for work. Also, the work site is located place from their residence.						
		No negative impact on job market because this project makes the more opportunity of job for local people.					
		Group means not like two separate parts. Both local and non-local workers are working as a part of the project as like a team work.					
	Are there increased competitions for r accommodation, water, food, fuel) wit						
	Given local community characteristics adverse impacts anticipated?	any specific No adverse impact is anticipated at the moment;					





	4. LOCAL COMMUNITY (Please provide Polder wise description of Facilities)						
4.1	Size of Local Population	Bangladesh is highly densely populated country but the project area has lesser density. It is found from the RAP document that inside the Polder-32, 33, 35/1 and 35/3 the total population amounts to 38397, 62305, 99182 and 33075 respectively.					
4.2	Work in gage population and capacity (education, skills, experience)	The labour force (age between 15 and 59 year), the actual number of people available for work is 61%. The labour force includes both the employed and the unemployed. According to BBS, 30% of the people fall in the age group 1-15 year. The literacy rate in the project area roams around 58% whereas the national figure is 51.8%. The livelihood of 66.1% of people depends on agriculture activities;					
4.3	Working age population capacity	Education	Skill	Experience			
		No information is available	No information	No information			
4.4	Local capacity for infrastructure, services, utilities, health (please provide a short brief)	Inside the 4 Polders, both earthen and pucca roads are available and there are waterways also. There is academic institution, market, religious institution, local government offices, providing necessary public services to the local people. Motor bikes play important role to communicate in project areas. Auto rickshaw is main transportation vehicle; No there is no impact of these facility due to the inflow of chines people.					
4.5	Availability of accommodation, food, water (please provide a short brief)		accommodation, water and fooc available for rent and consumpt	l, protective sheds etc to their workers; ion			

	4. LOCAL COMMUNITY (Please provide Polder wise description of Facilities)					
4.6	4.6 Are there any security considerations? Not from the local governments; Contractor is now paying for the security force mainly in work site cum residential sites.					
4.7	4.7 Are there any marginalized, vulnerable, ethnic? Some marginalized and vulnerable people are in the project side like other places of the country					
	indigenous- communities? but there are no ethnic and indigenous groups.					
		5. MAINTENANCE OF OTHER LABOR RECORDS				
	Is a copy of photo ID of each labourer kept?       Yes. NID for local workers and visa copy for Chinese workers; no sub-contractors;         with the Contractor/ Sub-contractor?       Yes. NID for local workers and visa copy for Chinese workers; no sub-contractors;					
-	Is contact information of labour's next-of-kin kept for each labourer?	Yes. Family members are mostly close-by. Chinese contractor recruits mainly from the locality;				

#### 1. LABOR PROFILE (Please provide Polder wise information)

This data is to be collected for each Polder where civil works has commenced, and cover the regular labour, temporary labour, labour hired through sub-contractors or labour contractors / groups.

6.1	Number of laborers by sex	Male		Female		Total
		1875		6		1863
6.2	Number of laborers by skill	Skilled Semi-skilled		ed	Unskilled	Total
		393	1397		73	1863

CEIP-1 Progress Report No. 58 – February 2020 Page 112 of 123



6.3	Number of laborers by origin	Local (same or adjoining	0 Other distri	Other districts		er Country	Total
		district)					1863
		1611	185			67	
6.4	Number of laborers by age	18-25	5	25-5	50	Above 50	Total
		327		147	'8	58	1863
6.5	Source of labour	Contractor	Subcontractor	Indepe	ndent	Other	Total
		1863	0	0		0	1863

	7. FACILITIES (Please provide Polder wise description of Facilities)							
7.1	Details of labour camps	Number	Permanent/Temp.	Location	Distance from nearest			
					village/habitation			
		2	Permanent	Every CC block	Almost within 100m			
		4	Temporary	yard and every				
				work site				
7.2		Work site have temp	orary shelter but cc block	yard has pukka house				
	(temporary shelters / kuchha /pukka)							
	Is there any housing on public land like road sides, open fields and other spaces?	No. Only housing exi	st inside the constructiona	I premises.				
7.4	Is there any housing in rented accommodation in Yes, for the Chinese and Bangladeshi senior staff. Contractor rents the buildings themselves							
7.5	residential areas? If so, who is it rented by? 5 How many laborers have families on/near worksite? The migrant workers do not live with their family. Sometime their family member visits here for							
7.5		-		•	iny member visits here for			
7.6	Likelihood of family members accompanying(visiting)	very short time. The local worker mostly lives with their family nying(visiting) They hardly visit the project side. Laboure's have family homes close by; daily transport is done						
by motorbikes or by vehicles of Contractor.					by; daily transport is done			
7.7	Is drinking water available on site and at the camp site?		venicles of Contractor.					
		Yes						
	campsite?	105						
	Are First Aid facilities provided on site?	Yes						
		Yes						
7.11	Is there a tie-up with a hospital or dispensary near the	Yes						
	worksite / campsite							
7.12	Is there a facility for cooking / canteen facility for all labour?	Yes						
7.13	Are leisure activities / facilities available for all labour	Yes						
7.14	Is transport to and from the worksite provided to labour?	Yes, for migrant labourer but no provision for unskilled local labourer.						
		8. SUPERVISI	ON BY LABOR OFFICIALS					
8.1	Has the worksite / campsite been inspected by a	In 20-22 Novembe	r, 2017 and 04-06 Februa	ry, 2018 WB team visit	ed the work area of CEIP-1,			
	labour official?							
8.2 How many times has the worksite / campsite been in Six time			nmencement from WB. Fro	om the part of PMU and	BEDB, visited the woks site			
	spected by al abour official since commencement of	frequently, as per	the need basis.					

Royal HaskoningDHV Enhancing Society Together Leading Today for Tomerrow

CEIP-1 Progress Report No. 58 – February 2020 Page 113 of 123

	work?	
8.3	What documents were in spected by labour officials?	Accident /injury register, salary sheet/record
8.4	What documents were maintained and which ones were not?	Safety training record, accident register, safety guideline document, compliance register, GRM system notice. Nothing missing, if anything required please give us the valuables suggestion. Consultantswill ensure it in work site.
8.5	What directions were given by labour officials?	About personal health and safety
8.6	What are the directions? Mode of compliance with such	Action taken in field level as soon as possible
8.7	Are you facing any legal proceedings on labour? issues in Labour Court/ Other?	None;
	9. ACCIDENTS, EMERGENCI	ES AND INCIDENTS (Please provide Polder wise description of Facilities)
9.1	What is the nature of accidents / emergencies usually occurring at a worksite like yours?	No accident so far has been taken place
9.2	Is a functioning First Aid available at the campsite / worksite?	Yes
9.3	Is functioning fire-fighting equipment available at the campsite / worksite?	Yes
9.4	Which is the nearest doctor / clinic / dispensary?	Within some kilometers, alert by mobile hand phone of which the number is known to all Chinese people (Chinese medical doctor available); doctor covers the four Polders
9.5	Which is the nearest hospital?	The nearest hospital is situated at Upazila head quarter. But there some clinic or satellite clinic inside the polder. If any worker required critical services then he/she refer to Khulna or Dhaka. The contractor has own car for every camp site and CC block manufacturing site to transport the/she to Khulna or Dhaka.
9.6	Which is the nearest Police Station?	In any Polder, there is Police office close-by, within 10 km range.
		On the other hand, a team of 2-3 nos. police available in work camp site and cc block manufacturing site cum residential site. If required they will help us. But even no situations arise to do this.
9.7	Are details of nearest doctor / clinic / dispensary/hospital/Police station available and prominently displayed at worksite /campsite?	Yes
9.8	What is the system of informing next of kin?	For the migrant worker, there is focal person to deal with the issue. The contact numbers of all workers are well documented. For the local worker, the system is same. Bengali senior staff employed by the Chinese contractor.
9.9	What is your familiarity with accident reporting	Chinese Contractor holds regular drills on procedures and protocols to enact in case of

	9. ACCIDENTS, EMERGENCIES AND INCIDENTS (Please provide Polder wise description of Facilities)						
	procedures? accidents						
9.10	9.10 What is your familiarity with police reporting procedures? Consultantsare well familiar to local police reporting system and Consultantshave their contact number and						
	relation. So far, no such incident whereby Police is to be called upon. It is worthy to mention						
		that Contractor site camps are secured by police protection permanently.					
9.11	9.11 Is there any mechanism to address the work place Sexual Yes (sanctions are known to Chinese workers and their bosses). Mechanism is there. Consultantshave gender						
	Harassment of Women at the project sites? policy. There is complaint system to mitigate sexual harassment. Finally, legal step can						
		be applied where necessary;					

CEIP-1 Progress Report No. 58 – February 2020

Royal HaskoningDHV Enhancing Society Together Leading Today for Tomorrow Page 114 of 123

## Initial information on labour influx risks, requirements and implication for work package W-02 under CEIP-1

	1. PROJECT DATA						
1.1	Name of Project	Coastal Embankment Improvement Project - Phase I (CEIP-1)					
1.2	Contract Package	Package-2					
1.3	Date of Commencement	12 <sup>th</sup> July, 2017					
1.4	Date of Completion	11 <sup>th</sup> January, 2021					
1.5	Location	Polder-39/2C, Polder-40/2, Polder-41/1, Polder-43/2C, Polder-47/2 and Polder-48					
1.6	Name and Contact Information (email/phone) of Contractor	Chongqing International Construction Corporation cicobangladesh@gmail.com/+8801917264485					
1.7	Name and Contact Information (email/phone) of all sub- Contractors	None					
1.8	Type of Works (single site, linear, clustered and construction duration)	<ol> <li>Upgrading via new construction and re-sectioning of embankments with a length of about 208.71km;</li> <li>Excavation and re-excavation of drainage channels in the Polders with a total length of about 154.63 km;</li> <li>Construction of 50 drainage sluices;</li> <li>Repairing of 6 drainage sluices;</li> <li>Construction of 51 flushing sluices;</li> <li>Construction of embankment slope protection works with a total length of some 9.48km;</li> <li>Construction of river bank protection works with a total length of 5.395 km;</li> <li>Construction of 8 Khal Closing Closures with varying widths between 35m to 60m;</li> <li>Dismantling of 36 drainage sluices, 70 flushing sluices and road pavement for about 50 km;</li> <li>Construction of RCC Flood wall with a length of about 17km;</li> <li>Construction of Road Pavement with a length of about 51km.</li> </ol>					



		2. INITIAL SCREENING LABOR INFLUX REQUIREMENTS AND IMPLICATIONS
2.1	Will the project potentially involve an influx of migrant workers? If yes, are there also foreign laborers mobilized on site?	Yes, scattering all over the construction sites. There are no foreign labours mobilized onsite.
2.2	Is the influx of non-local workforce significant for the local community?	Yes, these benefits are typically related to economic opportunities through employment and/or training by the project, or through selling goods and services. Other benefits include the provision of local infrastructure (e.g., access roads, power or water connection) which is developed for the project and which serves the community beyond the project duration.
2.3	What are the opportunities for local laborers?	It will bring more employment opportunities to the local labours. It will improve the education status because of workers' training.
2.4	Frequency of outsider's visit	Normal
2.5	Environmental sensitivity of the project site	Fuel supply for cooking and heating, fuel storage area, by-pass road construction, sanitation, water supply and construction work.
2.6	Community experience with similar projects?	Embankment construction, Bridge construction and road pavement construction

	3	. SOCIO-ECONOMIC CONSIDERATIONS
3.1	How similar are local and migrant labour	The labour no matter where they from are Bangladesh citizen. They almost have the same
	backgrounds? (cultural, religious and demographic	cultural and religious background. The demographics are shifted just from one region to
	considerations)	another and there is no change on total demographics of Bangladesh.
3.2	Are there increased competitions for resources (e.g.	More water, electricity, medical services, transport, education and social services will be
	accommodation, water, food, fuel) with the local	required with the execution of works.
	community?	
3.3	Given local community characteristics any specific	It will bring more influx of additional population and increased pressure on accommodations
	adverse impacts anticipated?	and rents, increase in traffic and related accidents

	4. LOCAL COMMUNITY (Please provide Polder wise description of Facilities)						
4.1	Size of Local Population	Polder-39/2C: 84853, Polder-40/2: 41317, Polder 41/1: 41051, Polder-43/2C: 14851, Polder-47/2:					
		5411, Polder-48: 26260					
4.2	Working age population and capacity (education,	No information					
	skills, experience)						
4.3	Working age population capacity	Education	Skill	Experience			
		No information	No information	No information			

Page 116 of 123



4.4	Local capacity for infrastructure, services, utilities,	the health centre and hospital are available in local place.
	health (please provide a short brief)	
4.5	Availability of accommodation, food, water (please provide a short brief)	Accommodation, water and food is available to the local community.
4.6	Are there any security considerations?	Yes
4.7	Are there any marginalized, vulnerable, ethnic, indigenous- communities?	No

			5. MAINTENANCE OF OTHER LABOR RECORDS
5	5.1	Is a copy of photo ID of each labourer kept with	Yes, NID for local workers and visa copy for Chinese workers; no sub-contractors;
		the Contractor/ Sub-contractor?	
5	5.2	Is contact information of labour's next-of-kin	No
		kept for each labourer?	

#### 6. LABOR PROFILE (Please provide Polder wise information)

This data is to be collected for each Polder where civil works has commenced, and cover the regular labour, temporary labour, labour hired through sub-contractors or labour contractors / groups.

6.1	Number of laborer by sex		Male			Fema	Total	
			1,478			15	1,493	
6.2	Number of laborers by skill	Skilled		Semi-skill	led	L	Inskilled	Total
		450		323			720	1,493
6.3	Number of laborers by origin	Local (same o adjoining distri		Other distr	ricts Oti		er Country	<i>Total</i> 1,493
		1,310		183			0	
6.4	Number of laborers by age		18-25		25-50		Above 50	Total
			322		1,150		21	1,493
6.5	Source of labour	Contractor		Subcontractor	Independent		Other	Total
		1,493		0	0		0	1,493
	7. FACI	LITIES (Please pro	vide Po	older wise descri	ption of Fa	cilities)		
7.1	Details of labour camps	Number	Permanent/Temp.		Location		Distance from nearest village/habitation	
		6	Tem	porary	Near project s	the ite	Within 1 km	
7.2	Type of housing in labour camp on leased land (temporary shelters / kuchha /pukka)	Temporary shelt	er					

CEIP-1 Progress Report No. 58 – February 2020

Royal HaskoningDHV Enhancing Society Together Leading Teday for Tomerrow Page 117 of 123

7.3	Is there any housing on public land like roadsides,	Yes, there are housings on open field.
	open fields and other spaces?	
7.4	Is there any housing in rented accommodation in	Yes, it is rented by the Chinese Contractor as temporary shelter.
	residential areas? If so, who is it rented by?	, , , , , , , , , , , , , , , , , , , ,
7.5	How many laborers have families on/near	No information
7.5		
	worksite?	
7.6	Likelihood of family members accompanying	Not allowed
	(visiting)	
7.7	Is drinking water available on site and at the	Yes
	campsite?	
7.8	Are latrines and urinals provided on site and at	Yes
	the campsite?	
7.9	Are First Aid facilities provided on site?	Yes
7.10	Does a doctor visit the worksite / campsite	No, sometimes.
	regularly?	
7.11	Is there a tie-up with a hospital or dispensary	Yes
/.11		
	near the worksite / campsite	
7.12	Is there a facility for cooking / canteen facility for	No
	all labour?	
7.13	Are leisure activities / facilities available for all	Yes
	labour	
7.14	Is transport to and from the worksite provided to	Yes, for migrant labourer but no provision for unskilled local labourer.
	labour?	

		8.	SUPERVISION BY LABOR OFFICIALS
8.1	Has the worksite / campsite been inspected by a labour official?	No	
8.2	How many times has the worksite / campsite been inspected by a labour official since commencement of work?	None	
8.3	What documents were inspected by labour officials?	None	
8.4	What documents were maintained and which ones were not?	None	
8.5	What directions were given by labour officials?	None	

#### CEIP-1

Progress Report No. 58 – February 2020

Page 118 of 123



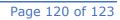
8.6	What is the mode of compliance with such	None
	directions?	
8.7	Are you facing any legal proceedings on labour	No
	issues in Labour Court/ Other?	

	9. ACCIDENTS, EMERGE	NCIES AND INCIDENTS (Please provide Polder wise description of Facilities)
9.1	What is the nature of accidents / emergencies	Drowning
	usually occurring at a worksite like yours?	
9.2	Is a functioning First Aid available at the	Yes
	campsite / worksite?	
9.3	Is functioning fire-fighting equipment available	Yes
	at the campsite / worksite?	
9.4	Which is the nearest doctor / clinic / dispensary?	Polder-39/2C: Digital X-ray Clinic, 5 minutes by car away from the campsite, 01717-997-914, Kamrunnasar.
		Polder-41/1: DR. Abudus salam M.B.B.S Ex-medical officer of Barguna general hospital, clinic- sharif x-ray clinic, Dispensary mouir medical hall.
		Polder-47/2: 1 km from our working site to the nearest dispensary
		Polder-48: 100 m from our temporary camps to the nearest dispensary but the doctor and
		clinic are 1 km away.
9.5	Which is the nearest hospital?	Polder-39/2C: Upazila Health Complex, 5 minutes by car away from the campsite, 01735-950-
		462, Fakrel Islam.
		Polder-41/1: Barguna sader hospital
		Polder-47/2: 10 km from our working site to the nearest hospital.
		Polder-48: the nearest hospital is 3 km towards the seaside.
9.6	Which is the nearest Police Station?	Polder-39/2C: Bandarie Police staion, 5 minutes by car away from the campsite, 01713-374-
		337, Kamruzzaman.
		Polder-41/1: Barguna sader police station.
		Polder-47/2: 8 km from our working site to the nearest police station.
		Polder-48: the nearest police station is 3 km approximately around the third bridge.
9.7	Are details of nearest doctor / clinic / dispensary	Polder-39/2C: Yes, such information shall be printed on paper and displayed at the site office.
	/ hospital / Police station available and	Polder-41/1: DR. Abudus salam M.B.B.S Ex-medical officer of Barguna general hospital, clinic-
	prominently displayed at worksite / campsite?	sharif x-ray clinic, Disppensary mouir medical hall, Barguna sader hospital, Barguna sader
		police station, above mentioned details information is true and they are able to respond within short period and mentioned location is your period to our worksite
		short period and mentioned location is very nearest to our worksite.

Royal HaskoningDHV Enhancing Society Together Leading Today for Tomorrow Page 119 of 123

		Polder-47/2: Yes. such information shall be printed on paper and displayed at the site office. Polder-48: Yes, such information shall be printed on paper and displayed at the site office.
9.8	What is the system of informing next of kin?	A phone number chat including all the Chinese people has been distributed to all working site/ campsite, anything happening at site will be reported immediately to the person who is in charge of corresponding issue.
9.9	What is your familiarity with accident reporting procedures?	For any accident happened at site, the foreman shall report to the site office and site manager immediately, and site office shall write on the accident log book for records. Then site office shall report to the corresponded local government office.
9.10	What is your familiarity with police reporting procedures?	So far, no such incident whereby Police is to be called upon. The Contractor camps are secured by police.
9.11	Is there any mechanism to address the work place Sexual Harassment of Women at the project sites?	No, because all male workers at the project sites and no female workers.





## **Annex 3: Key Performance Indicators and Targets per PAD/DPP**

## **Results Framework and Monitoring**

Project Development Objectives															
			Base line			С	umulativ	e Target	Values	Data Source/		Responsible for	Remarks		
Indicator Name	Core	Unit of Measure		YR1 14/1 5	YR2 15/1 6	YR3 16/ 17	YR4 17/18	YR5 18/19	YR6 19/20	YR7 20/21	End Target	Frequency	Meth.	Data Collection	
Gross area protected		1000 x ha	-	-	-	-	36.5	67.7	77.9	100.8	100.8	Annual	BWDB	M&E	
Achievement				-	-	-									
Direct project beneficiaries from increased resilience to climate change (number) of which female (percentage) %	x	1000 x person	0	0	0	0	230	480	530	760	760 (50%)	Annual	BWDB	M&E	
Achievement				0	0	0									
Increase cropping intensity		(%)	140	-	-	-	155	167	171	180	180	Annual	BWDB	M&E	
Achievement			1	-	-	-									
Contingent Emergency Appropriation		Triggered, if requested [Y/N]	NA	NA	NA	NA	NA	NA	NA	NA	NA	NA	BWDB	NA	
Achievement				NA	NA	NA									

Page 121 of 123



				Inte	ermedia	ate Re	sults Ind	icators							
Indicator Name		Unit of Measure	Base			с	umulativ	e Target	Values		Frequency	Data Source / Meth.	Responsible for Data Collection	Remarks	
	Core		line	YR1 14/1 5	YR2 15/1 6	YR3 16/ 17	YR4 17/18	YR5 18/19	YR6 19/20	YR7 20/21	End Target				
Length of upgraded embankment		km	0	-	20	121	309	452	551	623	623	Annual	BWDB	M&E	
Achievement		•		-	0.8	27.9	63.55	164.98	178.902						53.071 km are in progress
Drainage structures replaced and upgraded		No.	-	-	3	23	59	89	113	129	129	Annual	BWDB	M&E	
Achievement				-	0		20	34	38						35 nos. are in progress
Regulators upgraded		No.	-	-	4	28	73	106	123	134	134	Annual	BWDB	M&E	
Achievement		I	1	-	0	0									
Flushing inlets upgraded		No.	0	-	9	52	127	178	214	244	244	Annual	BWDB	M&E	
Achievement				-	0		15	23	29						21 nos. are in progress.
Length of Drainage Channels upgraded		Km	0	-	27	157	381	540	681	794	794	Annual	BWDB	M&E	
Achievement				-	0	11	28.80	134.84	134.15						
Area restored re/afforested	х	ha	-	-	-	_	-	100	200	300	300	Annual	BWDB	M&E	
Achievement				-	-	-									



Page 122 of 123

Indicator Name	Core	Unit of	Base				Cumulativ	e Target V	Values		Frequency	Data Source/ Meth.	Responsible for Data Collection	Remarks	
Indicator Name		Measure	line	YR1 14/15	YR2 15/16	YR3 16/1 7	YR4 17/18	YR5 18/19	YR6 19/20	YR7 20/21	End Target				
Water Management Organization (WMO)		No.	0	-	-	-	1	2	3	4	4	Annual	BWDB	M&E/NGO	
Achievement				-	-	-									
Improved coastal monitoring		Studies	Limited data					1		2	2	Annual	BWDB	M&E	
Achievement		-	-												
BWDB days of training provided	x	No.	0	20	40	60	80	100	120	140	160	Annual	BWDB		Project total needs to be 140 (or PY7 should be 160).
Achievement				33 (341)	33 (341)	33 (341									Reported duration in days (plus per-day)
Client days of training provided - Female	x	No.	0								60	Annual	BWDB		
Achievement				33 (66)	33 (66)	33 (66)									Reported duration in days (plus per-day)
Grievance Redress Committee (GRC)		No.	0		4		10 (36)	13	17			Annual	BWDB	M&E/NGO	GRC have been formed in all 10 Polders under Package 1& 2
Achievement					4 (15 GRC)	4 (15 GRC)	10 (36 GRC)	10 (36 GRC)	10 (36 GRC)						GRC formation undertaken for all polders of Package 01. Total 167 complaints / grievances have received by GRC upto February 2020. Out of 167 complaints /grievances 42 complaints have been resolved at the entry level and 114 cases have resolved through investigations and formal hearing by GRC) and the rest 11 cases have been trying to resolve in the entry level by the GRC. A total number of 45 grievances have been received at package-2 up to February 2020 by GRC. 28 cases of them have been resolved in the entry level by the field investigation and 17 cases are under process for investigation and formal hearing by GRC.