

Coastal Embankment Improvement Project, Phase-1 (CEIP-1)



Consultancy Services for Detailed Design, Construction Supervision and Project Management Support

> Progress Report No. 71 Month of March, 2021



Table of Contents

Tal	ole of Co	ntentsi		
Lis	t of Tabl	esiv		
Lis	t of Figu	resvi		
Abl	breviatio	ons and Acronyms1		
1.	Executive Summary			
	1.1 G	eneral4		
	1.2 Ir	nplementation of Works under Package W/01 and Package W/024		
	1.2.1	Package W/01 implementation4		
	1.2.2	Package W/02 implementation6		
	1.3 O	ther tasks of Consultants7		
	1.4 K	ey challenges and risks and recommendations7		
	1.4.1	Key challenges and risks7		
	1.4.2	Recommendations8		
	1.5 C	ontractual Tasks of DDCS & PMS Consultants8		
2.	Summa	ry of Key Achievements during the reporting month9		
	2.1 Package-19			
2.2 Package-2				
	2.3 Pa	ackage-312		
	2.4 D	DCS & PMS Consultancy Services13		
3.	Project	Progress14		
		ask A: Review and updated the designs bidding documents and related nvironmental and social plans (EIAs, EMPs and RAPs) already prepared,14		
	3.1.1	Review and update of Design of Package-114		
	3.1.2	RAP Implementation Package-114		
	3.1.3	Grievance Redress Mechanism (GRM) 15		
	3.1.4	Status of Land Acquisition of Package-116		
	3.1.5			
	01110	Land Acquisition for Package-2 17		
	3.1.6	Land Acquisition for Package-217Implementation of RAP for Package-218		
	3.1.6	Implementation of RAP for Package-218		
	3.1.6 3.1.7	Implementation of RAP for Package-218Implementation Activities18		
	3.1.6 3.1.7 3.1.8 3.1.9	Implementation of RAP for Package-218Implementation Activities18Payment of Compensation / Resettlement Benefits for Package-218		
	3.1.6 3.1.7 3.1.8 3.1.9 3.1.10	Implementation of RAP for Package-218Implementation Activities18Payment of Compensation / Resettlement Benefits for Package-218Payment of Compensation under Law (CUL), Package-218		

Page i of vi

3.2 Т 	ask B: Prepare Design, Bid Documents, EIAs, RAP, etc. for Package-2 Polders
3.2.1	Data processing and reviewing the shop drawings
3.2.2	Design status of Package-2
3.2.3	Preparation of EIA of Package-220
3.2.4	Preparation of Monthly Progress Report (MPR) of Environmental issues for the month of March, 2021
3.2.5	Review of EIA report, Package-320
3.2.6	Field visit
3.2.7	Holding of Monthly EHS Meeting21
3.2.8	Obtaining the renewal of ECC 21
3.2.9	Bi-annual Environmental Monitoring Report for the period of July-December 202021
3.2.1	0 Environment-related information, Package-1
3.2.1	1 Information of working areas, no. of workers involved (both local and expatriate) and steps taken by the Contractor, Package-1 on COVID-19 pandemic
3.2.1	2 Novel coronavirus response, Package-1
3.2.1	3 Noise measurement of Package-1 23
3.2.1	4 Information of working areas, no. of workers involved (both local and expatriate) and steps taken by the Contractor, Package-2 on COVID-19 pandemic
3.2.1	5 Environment-related information, Package-2
3.2.1	5 Noise Measurement, Package-225
3.2.1	7 Information on Grievance Collection Box (GCB)
3.2.1	8 Recording of Workers' History
3.2.1	9 Maintaining the COVID-19 EPP at work site
3.2.2	D Recording of Workers' History
3.2.2	1 Conservation of threatened species of Fish
3.2.2	2 EAP/C-ESMP Monitoring
3.2.2	3 Key EHS compliance Issues (Package-1)
3.2.2	4 Progress of Mechanical Works
3.3 T	ask B: Prepare Design, Bid Documents, EIAs, RAP, etc. for Package-3 Polders
3.3.1	Design
3.3.2	Bidding Document of Package-3
3.3.3	Preparation of EIA of Package-333
3.3.4	RAP Preparation of Package-3
3.3.5	LAP Preparation for Package-333
3.4 T	ask C: Supervise Construction & Administer Contract of Package-1
3.4.1	Introduction

Royal HaskoningDHV Enhancing Society Together Leading Teday for Tomerrow

CEIP-1 Progress Report No. 71 – March 2021 Page ii of vi

3.4.2	Handing Over of Completed Polders to Employer
3.4.3	Physical Progress (Mile Stone Matrix)
3.4.4	Staffing
3.4.5	Equipment Mobilization
3.4.6	Finances of Contractor Package-1 49
3.4.7	Emergency Works in Package-CEIP-1/W-0151
3.5 Ta	sk C: Supervise Construction & Administer Contract of Package-260
3.5.1	Introduction
3.5.2	Physical Progress (Mile Stone Matrix)61
3.5.3	Deployment List of Contractor Personnel
3.5.4	Equipment mobilization
3.5.5	Plans for execution of works please replace the above figure by a new good one either by D/S or F/S74
3.5.6	Construction of Regional Office Building at Patuakhali, Kalapara and Pathorghata, 75
3.5.7	Emergency works in different Polders76
3.5.8	Finance (Invoices) Contractor Package-279
3.5.9	Contract Modifications
3.5.10	Tentative Forecast of Payment of Package-W-2:
3.6 Ta	sk D: Project Management Support Services82
3.6.1	Financial Projection
3.6.2	Modification of Consultancy Contract
3.7 Co	nsultant Inputs82
3.7.1	Staffing and staff changes approved or in process during the month
3.7.2	Monthly Tentative Forecast of Payment for DDCS & PMS Consultants:
3.7.3	Finance (Invoices) RHDHV/DDCS & PMS Consultants
Annex 1: Up	dated Physical Site Works: Package-1& 287
Annex 3: La	bour Influx Report
Annex 3: Ke	ey Performance Indicators and Targets per PAD/DPP

List of Tables

Table 3-1: Updated numbers of Non-titled entities up to March, 2021	14
Table 3-2: Polder- wise payment of CUL made by DCs Khulna & Bagerhat till March, 2021	14
Table 3-3: Updated Relocation Status as of March, 2021	
Table 3-4: The status of complaints/cases received and resolved by GRC	15
Table 3-5: Status of land acquisition for four Polders under Package-1	16
Table 3-6: Status of land acquisition for Package-2	
Table 3-7: Payment of Resettlement Benefit to squatter in Package-2	18
Table 3-8: Polder- wise payment made by DCs (Pirojpur, Patuakhali & Barguna)	
Table 3-9: Status of relocation in Package-2	19
Table 3-10: The status of complaints/cases received and resolved by GRC	19
Table 3-11: Information for the month of March, 2021	
Table 3-12: Information on locations of various work sites, involved number of workers and saf	ety
issues followed in Package-1 areas	22
Table 3-13: Work site information of Package 2, CEIP-1 during the period from 1.3.2021	to
31.3.2021	
Table 3-14: Environmental-related Information, Package-2 for March, 2021	
Table 3-15: Noise Records of Polder 39/2C	
Table 3-16: Noise level of Polder 40/2	
Table 3-17: Noise level of Polder 41/1	
Table 3-18: Noise level of Polder 43/2C	
Table 3-19: Noise level of Polder 48	28
Table 3-20: Measures taken on EHS Risk Management and EAP for Package-1	29
Table 3-21: Measures taken on EHS Risk Management and C-ESMP for Package-2	
Table 3-22: Status of Design for Package-3	32
Table 3-23: Physical Works Status of Package-1 as on March, 2021	35
Table 3-24: Polder wise Physical Works status of Package-1 as on March, 2021	36
Table 3-25: Detailed information of Construction Status of Embankment of Package-1	37
Table 3-26: Detailed information of Construction Status of Drainage Channel of Package-1	39
Table 3-27: Detailed information of Construction Status of Drainage Sluices of Package-1	40
Table 3-28: Detailed Information of Construction Status of Flushing Sluices of Package-1	41
Table 3-29: Detailed Information of Repair of Drainage & Flushing Sluices of Package-1	42
Table 3-30: Detailed Information of Slope Protection Works of Package-1	43
Table 3-31: Detailed Information of Bank Protection Works of Package-1	44
Table 3-32: Detailed Information of Construction of Closure Dam of Package-1	44
Table 3-33: CC Blocks Production as on March, 2021	47
Table 3-34: Information regarding Repair of Flushing Sluices and Drainage Sluices	48
Table 3-35: List of Flushing Sluices Dropped from the repairing Program	
Table 3-36: List of Polder-wise Manpower Deployed to the Site of Package-1	
Table 3-37: List of Equipment	
Table 3-38: Revised Tentative forecast of Payment for FY 2020-21 of Package-1	
Table 3-39: Summary of Emergency works under the head of "Environmental Mitigation Works"	
Table 3-40: Summary of Emergency works under the head of "Physical & Price Contingency"	
Table 3-41: Details of Emergency Works under the head of "Environmental Mitigation Works"	
Table 3-42: Detailed of Emergency Works under the head of "Physical & Price Contingencies"	

Table 3-43: Physical Works Status of Package-02 as on March, 2021
Table 3-44: Polder wise Physical Works status of Package-2 as on March, 2021
Table 3-45: Chainage wise detailed Information of Construction of Embankment for Package-2. 63
Table 3-46: Channel Wise detailed Information for Construction of Drainage Channel for Package-
2 65
Table 3-47: Detailed Information of Construction Status of Drainage Sluice for Package-2
Table 3-48: Detailed Information of Construction Status of Flushing Sluice for Package-2 67
Table 3-49: Detailed Information of Repair of Drainage & Flushing Sluice for Package-2 68
Table 3-50: Detailed Information for Slope Protection Work for Package-2
Table 3-51: Detailed Information Bank Protection Work for Package-2
Table 3-52: Detailed Information Construction of Closure Dam for Package-2
Table 3-53: CC Blocks Production as on March, 2021 72
Table 3-54: Contractor Staffs available in Package-272
Table 3-55: Mobilisation List of Equipment for Package-2
Table 3-56: Summary of Emergency works under the head of "Environmental Mitigation Works"76
Table 3-57: Summary of Emergency works under the head of "Physical & Price Contingency" 76
Table 3-58: Detailed of Emergency Works under the head of "Provisional Sum"
Table 3-59: Detailed of Emergency Works under the head of "Physical & Price Contingency" 78
Table 3-60: Revised Tentative forecast of Payment for FY 2020-21 of Package-2
Table 3-61: Overview of Staffing (including Proposed Replacements) 82
Table 3-62: Revised Tentative forecast of payment for DDCS & PMS Consultants for FY 2020-2021
Table 3-63: Overview of Consultants Invoices since Project Inception 85

List of Figures

Figure 1-1: Polder Wise Progress of Package-1	5
Figure 1-2: Polder wise Progress of Package-2	6
Figure 3-1: Item Wise Progress of Package-1	34
Figure 3-2: Construction/Re-sectioning of Embankment of Package-1	ł5
Figure 3-3: Drainage Channel of Package-1	ł5
Figure 3-4: Construction of Drainage Sluices of Package-1	ł5
Figure 3-5: Construction of Flushing Sluice of Package-1	
Figure 3-6: Construction of Slope Protection of Package-1	ł6
Figure 3-7: Construction of Bank Protection works of Package-1	
Figure 3-8: CC Blocks Production of Package-1	ł7
Figure 3-9: Completed DS of Polder-32	ł7
Figure 3-10: Completed Slope Protection Works in Polder-32	
Figure 3-11: Nalian Closure Dam of Polder-32 (completed)	ł7
Figure 3-12: Nalian Closure Dam of Polder-32 (completed)	ł7
Figure 3-13: Nalian Closure Dam of Polder-32	18
Figure 3-14: Completed DS-10 of Polder-33	
Figure 3-15: DS-9 of Polder-33	
Figure 3-16: DS-6 of Polder-35/3 (Completed)	
Figure 3-17: Revised S-Curve of Package-1	50
Figure 3-18: Item Wise Progress of Package-2	50
Figure 3-19: Construction/Re-sectioning of Embankment of Package-2	59
Figure 3-20: Construction of Drainage Channel of Package-2	<i>'</i> 0
Figure 3-21: Construction of Drainage Sluice of Package-2	<i>'</i> 0
Figure 3-22: Construction of Flushing Sluice of Package-2	<i>'</i> 0
Figure 3-23: Construction of Slope Protection of Package-2	1
Figure 3-24: Construction of River Bank Protection of Package-2	1
Figure 3-25: CC Blocks Production of Package-2	1
Figure 3-26: Bank Protection with Pitching Works (Polder 39/2C)	13
Figure 3-27: Ongoing Slope Protection Works (Polder 40/2), Barguna	13
Figure 3-28: Ongoing DS-3 In Polder-43/2C	74
Figure 3-29: Embankment work for Km 14+000-Km 16+000 in Polder-40/2	74
Figure 3-30: Dumping the CC block work at km 53+390 to km 53+418 in Polder 39/2C	74
Figure 3-31: Dumping the CC block work at km6+150 to km 6+710 in Polder-47/2	74
Figure 3-32: S-Curve for Package-2	31

Abbreviations and Acronyms

CEIP-1	Page 1 of 10		
EMP	Environmental Management Plan		
EMA	External Monitoring Agency		
EIA	Environmental Impact Assessment		
EHS	Environmental Health and Safety		
EDP	Estuary Development Program		
ECRRP	Emergency Cyclone Recovery and Restoration Project		
EAP	Environmental Action Plan		
DPM	Design Planning & Management Consultants		
DoF	Department of Fisheries		
DoE	Department of Environment		
DLR	Director Land Records		
DHI	Danish Hydraulic Institute, Denmark		
DevCon	DevConsultants Ltd. Bangladesh Consultants		
DEM	Digital Elevation Model		
DDCS&PMS	Detailed Design Construction Supervision and Project Management Support (RHDHV)		
DC	Deputy Commissioner		
DAE	Department of Agriculture Extension		
CSPS	Cyclone Shelter Preparatory Study		
CZWMP	Coastal Zone Water Management Program		
CZPo	Coastal Zone Policy		
CZE	Coastal Zone Embankment		
CPP-II	Cyclone Protection Project - II		
CPP-I	Cyclone Protection Project - I		
CES	Coastal Embankment System		
CERP	Coastal Embankment Rehabilitation Project		
CEP	Coastal Embankment Project		
CEIP-1	Coastal Embankment Improvement Project – Phase 1		
CEGIS	Centre for Environmental and Geographic Information Services		
CDSP	Char Development and Settlement Project		
CDS	Coastal Development Strategy		
CDMP	Comprehensive Disaster Management Program		
CDP	Coastal Development Policy		
CCL	Cash Compensation under Law		
CC	Climate Change or Cement Concrete (no re-bar, e.g. CC blocks)		
BM	Bench Mark		
BWDB	Bangladesh Water Development Board		
BTM	Bangladesh Transverse Mercator		
BRRI	Bangladesh Rice Research Institute		
BoQ	Bill of Quantities		
BIWTA	Bangladesh Inland Water Transport Authority		
BBS	Bangladesh Bureau of Statistics		
BARI	Bangladesh Agriculture Research Institute		
BADC	Bangladesh Agriculture Development Corporation		
ARIPO	Acquisition and Requisition of Immovable Property Ordinance		

Progress Report No. 71 – March 2021

Page 1 of 101





EPG	Embankment Protection Group		
EPs	Entitled Persons		
ES	Embankment Settlers		
FAP-7	Flood Action Plan -7		
FCDI	Flood Control Drainage & Irrigation		
FGD	Focus Group Discussion		
FFG	Foreshore Forestry Group		
GoB	Government of Bangladesh		
GPP	Guidelines for People's Participation		
GPS	Global Positioning System		
GRM	Grievances Redress Mechanism		
GRRP	Gorai River Restoration Project		
IBRD	International Bank for Reconstruction & Development		
ICB	International Competitive Bidding		
ICZM	Integrated Coastal Zone Management		
ICZMP	Integrated Coastal Zone Management Plan		
ICZMP	Integrated Coastal Zone Management Program		
IDA	International Development Agency		
IESCs	Important Environmental and Social Components		
IoL	Inventory of Losses		
IPC	•		
IPSWAM	Interim Payment Certificate (invoice of Contractor)		
IWM	5 5 5		
IEE	Institute of Water Modelling Initial Environmental Examination		
KJDRP			
KAFCO	Khulna Jessore Drainage Rehabilitation Project		
LAP	Karnaphuli Fertilizer Company Limited		
	Land Acquisition Plan		
M&EC	Monitoring and Evaluation Consultants (Third Party Consultants)		
MES	Meghna Estuary Studies		
MOEF	Ministry of Environment and Forest		
MOFDF	Ministry of Food and Disaster Management		
MOWR	Ministry of Water Resources		
MSL	Mean Sea Level (expressed in + or – mPWD)		
NEPo	National Environmental Policy		
NGO	Non-Government Organization		
NWMP	National Water Management Plan		
PAP	Project Affected People		
PAVC	Property Assessment and Valuation Committee		
PBM	Permanent Bench Mark		
PDC	Polder Development Committee		
PMU	Project Management Unit		
PWD	Public Works Department (e.g. + 3 mPWD)		
RHDHV	Royal HaskoningDHV and Partners (The Engineer, DDCS & PMS Consultants)		
RAP	Resettlement Action Plan		
RF	Result Framework		
RoR	Record of Rights		
CEID-1	Page 2 of		

CEIP-1 Progress Report No. 71 – March 2021 Page 2 of 101



SIA	Social Impact Assessment
SLR	Sea Level Rise
SMRPFW	Social Management and Resettlement Policy Framework
SRP	System Rehabilitation Project
SWZ	South Western Zone
SZ	Southern Zone
SoB	Survey of Bangladesh
TRM	Tidal River Management
ТВМ	Temporary Bench Mark
ToR	Terms of Reference
WARPO	Water Resources Planning Organization
WB	World Bank
WMA	Water Management Association
WMIP	Water Management Improvement Project
WSIP	Water Sector Improvement Project
WUA	Water Users Association

1. Executive Summary

1.1 General

This Monthly Progress Report (MPR) is over the month of **March**, **2021**. The Executive Summary Chapter will highlight the various developments and issues at stake in a qualitative manner whereas the remaining Chapters will provide more quantitative information and details on the activities and progress of the month of March, 2021.

The Executive Summary will first focus on the implementation of the 2 (two) Construction Contracts for **Package W/01** and **Package W/02.** In this section, the Consultants activities are also addressed. Activities and issues of a more general nature will be addressed thereafter.

1.2 Implementation of Works under Package W/01 and Package W/02

In the current phases of the CEIP-1 Project, Consultant's focus is on the progress of the construction of Civil Works for Package W/01 and Package W/02. Other Consultant's tasks are summarised separately in this Chapter. Compared to previous months, some progress is achieved during March, 2021. Delays in previous months were due to the insufficient Contractor's Field staffs which was caused by visa applications which became stricter as imposed by the Bangladesh Embassy in Beijing and as such hampered the return of Chinese Staff to Bangladesh. In the month of March 2021, however, a major number of proposed Chinese Staff have returned to Bangladesh and a few number of staff is in the process to come. Also, the impact of the pandemic of Corona Virus was not positively contributing to the progress of the Works, rather the impact of the pandemic of Corona Virus has been aggravated from the last week of March 2021, however, business seems to come normal again.

1.2.1 Package W/01 implementation

The key issues for the month of March, 2021 regarding Package-1 are summarised below as follows:

- The physical progress up to March, 2021 is 91.60% against the revised target of 97.91%. The Revised Work Program has been finalized based on the extension of time of the Contract up to 30th June, 2021 by the Employer. They have started the works from mid-December, 2020 and pick up the works in a satisfactory scale in this month and on the other hand due to the pandemic of Corona Virus the progress of the Works is being affected. The overall progress up to March, 2021 is lagging by 6.31% in respect of the revised target;
- 2. In addition to the aforementioned issues, the Contract was initially extended up to 30th June, 2020 but due to, amongst, others land acquisition problem in few sections of the Contract area, mismanagement of the Contractor and the pandemic of Corona Virus the Contractor could not complete all the works within the extended time. The Contractor has submitted a Claim for Extension of Time with detailed report and supporting documents. After detailed assessment, the Employer has approved the Extension of Time for execution of the works of this Contract up to 30th June, 2021 vide Memo No. CEIP-1/W-01/534 dated: 30th June, 2020 with the condition that no claim will be acceptable due to this Extension of Time;
- 3. The Contractor has completed 38 nos. Drainage Sluices and 29 nos. Flushing Sluices up to March, 2021 and has been working together with the Engineer on the handing over procedures. As per assessment of the Engineer, the Works of Polder 33 and 35/3 have been substantially completed and accordingly, Taking-Over Certificates for Polder 33 and 35/3 have been issued as per GCC Sub-Clause 10.1 (a) and 11.1 and Taking-Over of Polder 32 is in process.



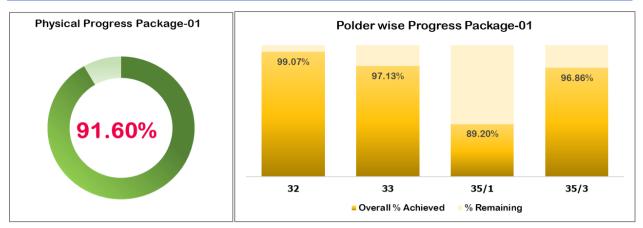


Figure 1-1: Polder Wise Progress of Package-1

- 4. As per requirement of the World Bank Mission during 16th August, 2020 to 20th August, 2020 on the environmental aspects of the CEIP-1 Project, the Contractor is undertaking various steps required for improving the EHS issues through the training and motivation of Environment Specialists of the Project in the light as desired by the World Bank's Environmental Specialist;
- 5. In the Contract, there was a provision for repairing works of 30 nos. Flushing Sluices out of which 16 nos. have been dropped (for falling the structures outside the alignment of retired embankment or not repairable). Out of the remaining 14 nos. of repairing of Flushing Sluices 14 nos. have already been completed. There was a provision for repairing works of 2 nos. Drainage Sluices which were already been completed;
- 6. The Engineer requested the Contractor to implement Additional Bank Protection works which are urgently needed to safeguard the embankments of Polder-32 against erosion. The Engineer has provided the terms and conditions as per Works Contract and accordingly the Contractor has submitted a draft Variation Proposal including Bill of Quantities. Contractor and Engineer had various meetings and negotiated a cost estimate and submitted to PMU vide letter no. RDCOR_BC5883-100_L02825_JHL_AAM dated 15th December, 2020 soliciting the permission to finalise a draft Variation Order based on the negotiated cost for the interest of the Project. Employer reviewed the cost estimate and provided some observations and requested for further negotiation based on the observations. As per advice of the Employer the Engineer further negotiated with the Contractor as per observations of the Employer and negotiated a cost estimate and submitted to the PMU vide letter no. RDCOR_BC5883-100_L02901_JHL_MAR dated 20th January, 2021 soliciting the permission to prepare a draft Variation Order based on the negotiated cost for the interest of the Project. Due to delay in the latter process the Engineer proposed a phased implementation of these works, considering first implementing so called Emergency "precautionary" works like dumping of geo-bags which will be thereafter integrated with the permanent works consisting of amongst others CC blocks. According to this proposal the Project Director CEIP-1 accompanying Team Leader and Deputy Team Leader of DDCS & PMS Consultants inspected the vulnerable locations of Polder 32 on 10th March, 2021 and after threadbare discussion in a meeting held on 10th March 2021 at Khulna, the Project Director, CEIP-1 gave the decision to take necessary measures to combat the ongoing erosion of the vulnerable locations immediately through Precautionary Emergency Works by dumping 250 kg Geobags as per design and drawings. It was also decided in the meeting that the existing working Contractor is to be engaged to execute this Precautionary Emergency River Bank Protection Works. Accordingly, the existing working Contractor has been instructed to do the bathymetric surveys of the identified vulnerable locations and provide the site plan & design data of each location. The supply of site plan and design data are in process.



7. The Consultant will prepare a risk assessment of possible delays which could occur and would require a possible extension beyond June 2021. The latter will be further assessed when actual progress made in the month of April 2021 is available.

1.2.2 Package W/02 implementation

The key issues for the month of March, 2021 regarding Package-2 are summarised below as follows:

- The physical progress up to March, 2021 is 60.50% against the updated revised target of 62.15%. The Updated Revised Work Program has been finalized based on the assurance of the Competent Authority that the completion date of this Contract will be extended up to 30th June, 2022 and submitted to the PMU vide Engineer's letter no. RDCOR_BC5883-100_L002900 _JHL_MAR dated: 20th January, 2021. The overall progress is lagging by 1.65% in respect of the updated revised target;
- 2. Due to amongst others land acquisition problems in some Polders and the pandemic of Corona Virus, it was not being possible by the Contractor to complete all the works of this Contract within the original Contract period. Based on this, the Contractor submitted a Claim for Extension of Time with a detailed report and supporting documents. It is noted that mis management by the Contractor also caused delays and hence land acquisition problems are not the only reason for the delays. The Claim for Extension of Time was evaluated by the Engineer and submitted the evaluation report to the PMU vide Engineer's letter no. RDCOR BC5883-100 L002759 JHL MAR dated: 25th October, 2020. The submitted evaluation report was reviewed by the PMU and provided some observations on the report. Accordingly, the report has been revised and submitted to the PMU vide Engineer's letter no. RDCOR BC5883-100 L002844 JHL MAR dated: 27th December, 2020.The Employer informed that the notice for formal Extension of Time could not be issued till the validity period of Performance Security is extended. Accordingly, the Contractor has been requested to extend the validity period of Performance Security up to 28th July, 2023. As per report of the Contractor this is under process.

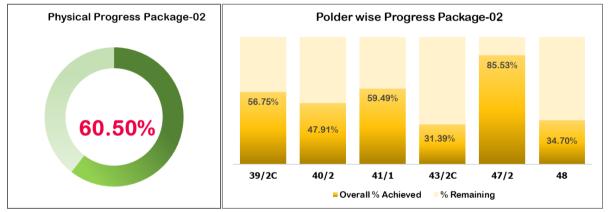


Figure 1-2: Polder wise Progress of Package-2

- 3. As per requirement of the World Bank Mission of 16th August, 2020 to 20th August, 2020 on the environmental aspects of the CEIP-1 Project, the Contractor is undertaking various steps required for improving the EHS issues through the training and motivation of Environment Specialists of the Project in the light as desired by the World Bank's Environmental Specialist;
- 4. The full working season is going on and most of the proposed Chinese Staffs of the Contractor has returned back to Bangladesh by this time but they could not yet pick up the works up to the satisfactory scale due to their poor planning and management and on the other hand due to the pandemic of Corona Virus the progress of works is affecting. The



Engineer and the Employer are providing all types of possible supports so that they can pick up the works up to the satisfactory scale. At the same time, the Engineer is advising the Contractor to revise the plan of activities so that they can cope up the lagging target of the progress and engage Bangladeshi Staffs where possible to cope up with the absence of Chinese Staff;

5. The Consultant prepared a risk assessment of possible delays which could occur and would require a possible extension beyond June 2022. The latter will be further assessed when actual progress made in the month of April 2021 is available.

1.3 Other tasks of Consultants

The key issues for the month of March, 2021 regarding the other tasks of Consultants are summarised below:

- As per latest development, the review of the Polder 14/1 has been carried out as per World Bank comments and has been submitted to PMU. Similarly, the EIA reports of the remaining 6 (six) Polders (Polder-15,16,17/1,17/2,23 and 34/3) have already been reviewed in accordance with the EIA reports of Polder-14/1 incorporating the comments of the World Bank and submitted to the PMU for onward transmission to the World Bank;
- 2. Activities also involved the development of a Web based system for tracking of land acquisition, GRM and various video call meetings were conducted to this end with World Bank and the Project Director; this task is nearly completed and awaiting the finalisation of the user acceptance test (UAT). To speed up this process, a dedicated server can be purchased or alternatively a cloud-based server can be utilised;
- 3. Consultants, in consultation with the Project Director have prepared a Variation Proposal and draft Amended Contract for the Consultancy Services. The latter allows for an extension until June 2022 and provides additional consultancy services to cope up with the extension of Works Contracts for Packages 1 and 2. The Amended Contract will increase the cost of original Consultancy Agreement: the latter has also been included in the said RDPP which has been recently approved. It also provides budget to develop and implement a pilot for an ICT (Information and Communications Technology) remote monitoring system. The approval of the Amended Contract is now in process. The Employer has approved the Extension of Time (EOT) for the Consultancy Services for "Detail Design, Construction Supervision and Project Management Support" Contract No. CEIP-1/B2, B3 & C1/S-2 up to June 30, 2022 with the condition that no claim will be acceptable due to this Extension of Time which is communicated to the Team Leader of the Consultants by the Project Director vide Memo No. CEIP-1/S-21/130 dated: 28th January, 2021. It is noted that Amended Contract should be signed soon because Consultants are now already partly pre-financing a significant amount of money for continuation of the Services since August 2020;
- 4. The Consultants supported the PMU with various reports and recommendations and attended various video call meetings with World Bank and other stakeholders as and whenever required.

1.4 Key challenges and risks and recommendations

1.4.1 Key challenges and risks

The key challenges and risks are listed below:

1. The weather conditions in March, 2021 were favourable for construction of Civil Works including the works of embankment re-sectioning but due to the poor planning and management of the Contractors the work could not be started in full swing;



- 2. Risks related to the site situations with respect to availability of lands in some cases remain almost same till March, 2021; all stakeholders, including the Client, Client's Local Offices, DC's, Contractor and Consultants, are applying their utmost efforts to organise this in a practical and pragmatic manner. It is Consultant's view that the progress is possible to be made only by the joint efforts of BWDB & Consultants in the interest of the CEIP-1 Project. This is an area which requires continued highest attention of all concerned;
- 3. The global Corona virus is hampering and limiting and, in some cases, stopped the movement of Staff of both the Contractors of Package-W/01 and W/02 and the Consultants. Consultants are following the international developments closely and adhering to travel guidance of e.g., World Health Organisation and Bangladesh Authorities. Restrictions have been imposed on travellers from outside Bangladesh and as a result this has impact on the progress of the Works.

1.4.2 Recommendations

The following recommendations are being furnished:

- When there would be a land availability issue, joint efforts of Contractors, Engineer and Employer should be enhanced to solve the issues at stake. It is highly appreciated that the Employer plays a vital role here and increased efforts should continue; rooms for improvement are less reporting and more resolving on the spot;
- In view of the delays, Engineer will continue pushing the Contractors and making them aware of their contractual obligations;
- Engineer has started to intensify the frequency of progress review meetings with the Contractors after the availability of the Polder Managers in place in the month of March, 2021. The Project Director is also participating in these meetings.

1.5 Contractual Tasks of DDCS & PMS Consultants

The specific objectives of the CEIP-1 Consultancy Services are described by the following tasks:

- Task A : Review and update the designs bidding documents and related environmental and social plans (EIAs, EMPs, and RAPs) already prepared;
- Task B : Prepare detailed designs for all remaining polders and works that would be included in the project, including the Engineering and Environment and Social studies (i.e. preparation of EIA, EMP and RAP for each remaining polders);
- Task C : Supervise construction of all works under the Project, and do the contract management as "The Engineer", according to FIDIC rules and regulations and the World Bank Guidelines and its standard bidding documents;
- Task D : Provide overall project management support to the BWDB and Project Management Unit (PMU).

The Construction Works will be executed by BWDB as Employer and the Consultant will function as the Engineer of the Civil Works contracts as per FIDIC. The Consultant will administer the Civil Works contracts and ensure that the project works are implemented in accordance with the provision of the Contracts. The Consultant nominated Engineer's representative for 4 and 6 Polders in Package-1& 2 respectively under each respective Works Contract.



2. Summary of Key Achievements during the reporting month

2.1 Package-1

No.	Item	Key Achievements during the month – Package-1
1	Works	 Construction / Re-Sectioning of Embankment: 0.130 Km (Full) & 1.456 Km (Part);
		Excavation / Re-Excavation of Drainage Channel: 0.00 Km;
		 Construction of Drainage Sluice: 38 nos. Completed;
		 Repair of Drainage Sluice: 2 nos. completed;
		 Construction of Flushing Inlet: 29 nos. Completed;
		Repair of Flushing Inlet: 14 nos. completed;
		Embankment Slope Protection Works: 0.00 Km;
		River Bank Protection Works: 0.00 Km;
		Nalian Closure Dam: Overall Physical progress 100%. Completed.
2	Contractor Resources	Updated by Contractor Package-1 in terms of labour and equipment.
3	RAP and status of resettlement Payment	 6127 entities (residential HHs, commercial premises and common property structures) were identified during updating of Inventory of Losses (IoL) in August-December 2015 of whom 820 on private land (titled) and 4633 on government land non-titled EPs (Squatters) and among 4633 EPs, 448 tenants and 226 were wage labourers.
		 The numbers of entities as of March, 2021 stands at 5373 of whom 4645 non-titled (Squatters), 448 tenants and 280 as wage labours. BDT 6,082.22lac has been paid to the 4328 non-titled EPs (squatters) including 174 numbers tenant and 137 numbers wage labours as compensation/resettlement benefit against their affected residential, fish gher, commercial, tress. Moreover, the compensation has been paid for Social Forestry (27 nos. for CPR) is BDT 16.12lac and for removing 67 nos. electric poles an amount of BDT 22.20 lac. Total 6,120.54lac has been compensated against Package-1 up to March, 2021.
4	Status of Land Acquisition	 132.47 ha land was programmed for acquisition (LA) in 4 Polders of Package-1. Land acquisition proposal (LAP) were submitted to DC, Khulna and Bagerhat accordingly. A total 5.72 ha land was omitted from proposal and possession in polder 32 (0.63 ha) and 35/3 (0.48 ha). Now, as per possession received and gazette notification a total land becomes 131.36 ha for acquisition.
		 131.36 ha of land for acquisition (Polder-32 = 50.60 ha, Polder-33 = 14.28ha, Polder-35/1 = 41.34ha & Polder-35/3 = 25.01 ha.).
		• A total 131.36 ha of land approved by MoL and DC U/S-6 (1).
		 Possession received a total 125.64 ha of land (Polder-32 = 50.02 ha, Polder-33 = 14.28ha, Polder-35/1 = 37.01ha & Polder-35/3 = 24.33 ha.)
		• A total of 5.72ha lands are yet to be received are pending for procession (0.58 ha for Polder no. 32, 4.46 ha of Polder 35/1 against three mouzas (Sharankhola Mouza-0.13ha, Rayenda-2.57 ha, Kumarkhali-1.76 ha.) and 0.68 ha land for Polder 35/3.
		Pending Status:
		Polder-32: Approval of DLAC, Issuance of Notices U/S-4, JVS, final approval U/S-1 are completed for 0.58 ha (Sreenagor Kalinagor mouza), now preparation of estimate is under

CEIP-1 Progress Report No. 71 – March 2021 Page 9 of 101



No.	Item	Key Achievements during the month – Package-1
		process.
		Polder-35/1: Approval of DLAC, Issuance of Notices U/S-4, JVS final approval U/S-6(1) and Issuance of Notices U/S-7 are completed for 4.33ha (Rayenda mouza-2.57, Kumarkhali mouza-1.76 ha). Fund placed 4.33 ha of land on 21 & 25 March, 2021, now issuance of notices U/S-8 are in process. Remaining 0.13 ha of land of Shoronkhola Mouza is approved by DLAC, issuance of notices U/S-4, Joint Verification Survey (JVS) has been completed. Finally approved by DC U/S-6 (1) on 02 February 2021, issuance of notice under section-7 (U/S- 7) has been served on 14 February 2021 and collection of sale figure for preparation of estimate is under process.
		Polder-35/3: Approval of DLAC, Issuance of Notices U/S-4, JVS, final approval U/S-6(1) and Issuance of Notices U/S-7 are completed for 0.68ha (Borobashbaria mouza-0.68). Fund placed on 21 March, 2021 to DC by BWDB. Now waiting for issuance of notices U/S-8.
		 As of March 2021, DC office Khulna & Bagerhat has paid a total BDT 7,598.61 lac against 3614 nos. of awardees among Titled EPs (1210 nos. of Polder-32, 554 nos. of Polder-33, 1403 nos. of Polder-35/1, 447 nos. of Polder-35/3). During March, 2021 CUL has been paid to 86 nos. EPS only.
5	Relocation	98.66% of paid EPs have already been relocated. 50.02% EPs have relocated on their own land; 10.61% on newly purchased land; 16.10% EP has replaced to their relatives or others' land; 11.69% have relocated temporarily at nearby area 1.02% and 2.03% have relocated respectively in Market & Group Relocation In addition wage labour 3.17% and tenant 4.02% are relocated. 1.34% of the paid EPs are yet to be relocated from the ROW.
6	Grievances	 177 complaints/grievances have received up to March, 2021 by GRC. 42 complaints/grievances have been resolved at the entry level; while 134 cases have been resolved through investigations and formal hearing by GRC, total 176 cases have been resolved and 1 no is under more investigation. All records of GRC preserved according to the guidelines of RAP policy.
7	Environment	The World Bank environment, health and safeguard mission visited the project area in August, 2020 and requested to adopt some new EHS compliances which are being complied by the Contractors under supervision of the project Environmentalists. EHS monthly meetings will be held to address the Contractors for compliance of new EHS issues in the light of the requirement of the World Bank Sr. Environmental Specialist and other EHS requirements according to EAP/C-ESMP. The Contractor is also complying some COVID-19 issues for safety of workers, which will be further improved according to the World Bank/ WHO/ GoB requirements.
8	Value of Physical Work Done	The total value of physical work done up to March, 2021 is BDT 6,366.12 million and during March, 2021 is BDT 17.59 million.
9	Finance	Total expenditure incurred up to IPC-23 is BDT 5,884.53 million including Adjustment for Changes in Legislation (VAT & IT) & Adjustment for Changes in Cost. An amount of BDT 660.89 million has been recovered from the advance payment of BDT 660.89 million .

Page 10 of 101



2.2 Package-2

No.	Item	Key Achievements during the month – Package-2
1	Surveys and Design	The pre-sections surveys for the remaining sections of the Polders are conducting during FY 2020-2021 subsequently shop drawings are being prepared before execution of Physical works.
2	Works	 Construction / Re-sectioning of Embankment: 8.920 Km (F) & 24.680 Km (Partially); Drainage Channel Excavation/Re-excavation: 15.970 km completed; Construction of Drainage Sluices: 2 no. completed & 39 nos. (Partially); Repair of Drainage Sluices: 2 nos. (Partially); Construction of Flushing Inlets: 1 no. (F) 23 nos. (Partially); Repair of Flushing Inlets: 1 no. (F) & 16 nos. (Partially); Embankment Slope Protection Work: 0.280 km completed. River Bank Protections: 0.120 Km completed; Construction of Closure Dam: 0.31% completed Foundation Construction of Closure.
3	RAP and status of resettlement Payment	 A total of 6778 entities have been identified of whom 1777 entities are titled and 4747 are non-titled on Government land (squatters) which fluctuate, 135 units are identified as community properties and 119 as other institutions will be affected. A total of 814 tenants have been identified among them 751 are commercial and 63 are residential HHs. Moreover, 328 wage labours have also been identified as affected in commercial premises; BDT 3,259.65 lac has been paid to 2918 non-titled (squatter)as compensation/resettlement benefits against affected residential and commercial structures. An amount of BDT 16.50 lac paid for shifting of electric poles from Polder no- 39/2C, 40/2 and 43/2C. The total 3,276.15 lac has been compensated up to March, 2021.
4	Preparation of LAP	 163.79ha. land was programmed for Land Acquisition (LA) in six Polders of Package-2. In polder 39.2C (Pirojpur District) 4.84 ha land is eroded due to river erosion, that area is omitted from the program. In February 2021 a new proposal of 8.26 ha of land has submitted to DC Pirojpur for acquisition. Now the program of land acquisition in Package-2 becomes 167.21 ha. The lands Acquisition Proposal (LAP) for six Polders under Package -2 were submitted to concern DC (Pirojpur, Jhalokathi, Barguna and Patuakhali) for acquisition. 134.60ha land has been approved by MoL for Polder 39/2C, 40/2, 41/1, 43/2c, 47/2 & 48 out of 167.21 ha. BWDB has placed fund against final estimated of CUL to DC, Barguna for Polder-40/2 and Polder-41/1, DC, Pirojpur & Jhalokathi for 39/2C, & DC, Patuakhali for Polder-43/2C (Part), 47/2 & 48. Fund placed against final estimate to DC Pirojpur for 105.91 ha of land and DC, Jhalokathi for 10.18 ha of land. Notices U/S-7 has been served for 27 mouzas in Polder-39/2C (Pirojpur district- 22mouzas and Jhalokathi District- 5 mouzas). Payment of CUL is going on. Possession received a total of 134.60 ha land (Polder 39/2C- 111.25 ha, in Polder 40/2- 11.68 ha, for Polder 41/1- 8.29 ha, Polder 47/2- 2.31 ha& Polder 48- 1.07 ha). DLAC approved 23.20 ha of land against 11 mouzas under polder no- 43/2C. Already placement of fund by BWDB to DC for one mouza



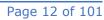
Page 11 of 101

No.	Item	Key Achievements during the month – Package-2
		 (0.06 ha). The issuances of notices U/S-4 and JVS are completed for 10 mouzas (area 23.14 ha) and submission to MoL for final approval. Payment of CUL is going on in Polder-39/2C, 40/2, 41/1, 47/2 & 48. As of March, 2021. DC office Pirojpur, Jhalokathi, Barguna and Patuakhali have paid a total BDT 2740.54 Lac to 1823 Awardees. During March, 2021 CUL has been paid to 223 APs.
5	Relocation	45.82% EPs have relocated on their own land; 09.25% on newly purchased land; 14.60% EPs have relocated to relative's or others' land; 18.47% have relocated temporarily at nearby area. 05.24% made group relocation. 06.61% of the paid EPs are yet to be relocated from the ROW.
6	Grievance Redress Management (GRM)	A total number of 51 complaints/grievances have been received up to March 2021 by GRC. 43 of them have been resolved in the entry level by the field investigation and remaining 08 cases under process for investigation and formal hearing by GRC.
7	Environment	The Contractor is carrying out the EHS compliances, which is improving with time through monitoring and learning. They are improving the EHS compliance in the light of the latest field visit of the World Bank Senior Environmental Specialist. They are also involved in translation of approved EHS risk assessment and C-ESMP into Bangla and Chinese languages for easy understanding for implementation. The Contractors also prepared Guidelines Tool to avoid/check infection from COVID-19 and other infectious diseases with reference to "COVID-19 OHS Protocols" provided by the World Bank. The report prepared by the Contractor, Package-1 has been approved by the World Bank. The contractor, Package-2 has prepared similar report which has been submitted to the World Bank for approval.
8	Value of Physical Work Done	
9	Finance	Total expenditure incurred up to IPC-15 is BDT 5,457.14 million including Adjustment for Changes in Legislation (VAT & IT) & Adjustment for Changes in Cost. An amount of BDT 306.71 million has been recovered against the advance payment of BDT 1,028.40 million .
10	Contract Administration	The Variation Order No. 3 for construction of Rest House cum Office Building at Bhandaria was submitted to the PMU after recasting the same as per observations of the PMU vide Engineer's letter RDCOR_BC5883-100_L002586_JHL_MAR dated: 28 th May, 2020 in the name of Variation Order No.02. The Engineer has not yet received any response in this respect from the employer.

2.3 Package-3

No.	Item		Yey Achievements during the Month – Package-3							
1	Surveys a Design	and	The detailed design of all the infrastructures like Embankment, Drainage Channels, Drainage Regulators, Flushing Regulators, Slope Protection works, Bank Protections works etc. were submitted to the concerned design office of BWDB within June, 2019. By this time the detailed Design of all the infrastructures had been approved by the concerned design Circle of BWDB. Among them the design of Embankment of 7 (Seven) Polders, Drainage Channel Excavation/ Re- excavation of 7 (Seven) Polders and design of 52 nos. Drainage Regulators & 19 nos. Flushing Regulator have been approved by the							

CEIP-1 Progress Report No. 71 – March 2021 Royal HaskoningDHV Enhancing Society Together Leading Today for Tomerrow



No.	Item	Key Achievements during the Month – Package-3
		BWDB Design Circle-5. The design of the remaining infrastructures is under process of approval by the concerned Design Office. The Mechanical Design for Flap Gates & Vertical lift gates for the D/S & F/S of Package-3 have already been approved by the Mechanical design Circle of BWDB.
2	Bid Documents	The Draft Bidding Documents was prepared based on preliminary design and submitted to PMU vide Consultant's reference: RDCOR- BE5883-100-L002255_MHR_MAR dated: 17 th October, 2019. As per Aide-Memoire of the WB Implementation Support Review Mission, the submitted Bid Documents are to be updated based on the approved design of the related works and to be submitted to the PMU by May , 2021. The preparation of Bidding Documents is in progress.
3	RAP	The original RAP was prepared based on original LAP. Later on the crest width of the embankment has been increased by BWDB from 4.50 to 6.00 m based on which the LAP is being updated. Hence, the original RAP has also to be updated based on updated LAP. Following the updated LAP, the LAP/RAP team has to revise the Households (HHs) numbering and Inventory of Losses (IoL) survey in all 7 Polders under Package-3 of CEIP-1.
4	LAP	The draft LAP was prepared for all Polders, but as per latest decision, the LAP has to be updated based on revised crest width of embankment 6.00m instead of 4.50 m. The process of updating of LAP is in progress.
5	Environment	EIA report of Polder-14/1 was reviewed by the World Bank Environmental Specialist during field visit of the World Bank Mission and had sent back for compliance. In the present context, the EIA report of Polder 14/1 has been finally reviewed that includes the response of World Bank's latest comments and submitted to PMU for submitting to the World Bank. In accordance with the reviewed EIA of Polder-14/1, the remaining EIAs of 6 Polders under Package-2 have been submitted to the PMU for onward transmission to the World Bank.

2.4 DDCS & PMS Consultancy Services

No.	Item	Key Achievements upto this Month – Consultant
1	1 Construction Supervision	Package-1 physical progress is 91.60% (4 Polders); Package-2 physical progress is 60.50% (6 Polders);
	Systems/Tools	Package-3 no works contract, hence no physical progress (7 Polders).



Project Progress 3.

3.1 Task A: Review and updated the designs bidding documents and related environmental and social plans (EIAs, EMPs and RAPs) already prepared,

3.1.1 **Review and update of Design of Package-1**

The approved designs were reviewed and updated at the time of commencement of Implementation of the Civil Works. At present the works are being going on accordingly.

RAP Implementation Package-1 3.1.2

3.1.2.1 Implementation Activities

RAP Implementation for Polders-32, 33, 35/1 and 35/3 under Package-1 is going on. Individual entitlement has been calculated based on Inventory of Losses (IoL) survey and as per PAVC recommended rate of the structures and other assets. A total of 6,127 entities (residential HHs, commercial premises and common property structures) were identified during updating of Inventory of Losses (IoL) in August-October 2015 of whom 820 on private land (titled) and 4633 on government land non-titled EPs (Squatters). Among 4633 EPs, 448 tenants and 226 wage labourers were identified.

The Polder-wise non-titled EPs and payment of compensation as resettlement benefit is reflected in Table 3-1 below.

	Non-title	ed EP's (Sq	uatters)		Non-titled Squatters				Total			Total	Amount
Polder	Reside nce (Squat ters)	Comm ercial (Squat ters)	Total (Squat ters)	Reside nce (Squat ters)	Comm ercial (Squat ters)	Total Paid (Squat ters)	Total Tena nts	Paid Ten ant	Wage Labou rers	Paid wage labor	Total Entities	Paid Entitie s	paid in BDT (Lac)
1	2	3	4= (2+3)	5	6	7= (5+6)	8	9	10	11	12= (4+8+10)	(7+9+1 1) =13	14
32	872	391	1,263	872	390	1,262	86	83	23	23	1,372	1,368	1,621.88
33	871	599	1,470	871	339	1,210	157	44	75	14	1,702	1,268	1,756.08
35/1	905	719	1,624	905	372	1,277	196	38	171	88	1,991	1,403	2,288.65
35/3	152	136	288	152	116	268	9	9	11	12	308	289	415.6115
Total	2,800	1,845	4,645	2,800	1,217	4,017	448	174	280	137	5,373	4,328	6,082.22
	Paid for Social Forestry for 27 unit in 33 & 35/3									27	16.12		
						Pa	aid for Ele	ctric Pole	e for 48 Un	it in 33, 3	5/1 & 35/3	67	22.20
					Grand To	tal=						4,422	6,120.54

Table 3-1: Updated numbers of Non-titled entities up to March, 2021

3.1.2.2 Payment of Compensation under Law (CUL)

The progress of payment of compensation under law (CUL) is shown in Table 3-2.

DerCon

Table 3-2: Polder- wise payment of CUL made by DCs Khulna & Bagerhat till March, 2021

Polde r No.	Total Awardees	No of awardee s applied to DC	Total estimated amount of CUL (BDT) Lac	No. of Paid awarde es	Nos. of payment cheque distributed by DC	Total paid Amount in BDT Lac	Progress (%)	Remarks
1	2	3	4	5	6	7	8	9
32	3003	2100	1,615.37	1210	526	1,182.55	73.21	
33	2208	1535	1,673.70	554	295	1,071.35	64.01	
35/1	1502	1450	5,354.81 + 1385.26* = 6740.07	1403	1106	4224.56	62.68	*Placement of fund for 4.33 ha in March,21, which is not

Page 14 of 101





CEIP-1 Progress Report No. 71 – March 2021

Roval

HaskoningDHV

Polde r No.	Total Awardees	No of awardee s applied to DC	Total estimated amount of CUL (BDT) Lac	No. of Paid awarde es	Nos. of payment cheque distributed by DC	Total paid Amount in BDT Lac	Progress (%)	Remarks
1	2	3	4	5	6	7	8	9
								yet started payment to APs.
35/3	565	501	(1,510.51 + 71.04)* = 1581.55	447	355	1,120.15	70.83	*Placement of fund for 0.68 ha in March,21, which is not yet started payment to APs.
Total	7278	5586	11610.69	3614	2282	7598.61	65.44	

3.1.2.3 Relocation Status and Assessment of Relocation in Package-1

The relocation status and assessment of relocation are reflected in Table 3-3:

	Ν	Number of squatters relocated by Polders							
Status of relocation	Polder 32	Polder 33	Polder 35/1	Polder 35/3	Total	Progress (in %)			
Relocated on own land	676	722	633	134	2165	50.02			
Relocated on purchased land	97	42	273	47	459	10.61			
Relocated on relative & other's land	245	173	214	65	697	16.10			
Relocated Temporarily at nearby area (Govt. Land)	208	190	105	3	506	11.69			
Group Relocation	29	30	29	0	88	2.03			
Market Relocation	6	0	21	17	44	1.02			
Wage Labour	23	14	88	12	137	3.17			
Tenant	83	44	38	9	174	4.02			
Total Relocated-A	1367	1215	1401	287	4270	98.66			
Not yet relocated	1	53	2	2	58	1.34			
Total Relocation-B	1	53	2	2	58	1.34			
Total Relocation target (A+B) =	1368	1268	1403	289	4328	100			

Table 3-3: Updated	Relocation Status	s as of March, 2021
--------------------	-------------------	---------------------

3.1.3 Grievance Redress Mechanism (GRM)

A total **15** Grievance Redress Committees (GRC) have been formed (**1 for each Union**) in four Polders under Package-1 with the representatives of BWDB, Union Parishad, Educational Institution, PAPs, Women representatives and LAP/RAP team.

The status of complaints/cases received and resolved by GRC are reflected in the table below:

Table 3-4: The statu	s of complaints/cases	received and resolved by GRC
----------------------	-----------------------	------------------------------

SL No.	District	Polder No.	Total Complaints/cases	Resolved at entry level	Resolved by GRC	Total	Newly lodged Grievances
1	Khulna	32	58	19	39	58	0
2	Khulna	33	17	8	9	17	0
3	Bagerhat	35/1	30	8	22	30	0
4	Bagerhat	35/3	72	7	64	71	1
		Total =	177	42	134	176	1



3.1.4 Status of Land Acquisition of Package-1

Status of land acquisition for four Polders under Package-1 is shown in Table 3-5.

Table 3-5: Status of land acquisition for four Polders under Package-1	
--	--

SL. No.	Polder	District	Program for L.A.	Proposal submitte d to DC	Approv	ed (ha)	Possession received	Peno (ha		Fund placed BDT in	Payment of CUL by DC	Remarks
			(ha)	(ha)	DLAC	MoL	(ha/date)	DC	MoL	Lac	in BDT Lac	
1	2	3	4	5	6	7	8	9	10	11	12	13
1	32	Khulna	50.60	50.60	50.60	50.60	50.02 (26.09.17)	0.58	-	1615.37	1182.55 73.21%	Land is omitted 0.63 ha. Now total area for acquisition becomes = 50.60 ha. Possession received 50.02 ha and remaining Waiting for preparation of estimate for 0.58 ha.
2	33	Khulna	14.28	14.28	14.28	14.28	10.94 (27.09.17) & 3.34 (23.09.19) = 14.28	-	-	1673.70	1071.35 64.01%	Persuasion is going on APs & DC's office to expedite the CUL payment.
3	35/1	Bagerhat	41.47	41.47	41.47	41.47	30.17 (22.03.18) & 6.84 (26.11.20) = 37.01	4.46	-	5354.81+ 1385.26* = 6740.07	4224.56 62.68%	Fund placed for 4.33 ha of land now issuance of notices U/S-8 are under process. Joint Verification Survey (JVS), final approval U/S-6 (1) and notices U/S-7 have been completed of newly submission of 0.13 ha of land, which is collection of sale figure for preparation of estimate is under process.
4	35/3	Bagerhat	25.01	25.01	25.01	25.01	24.33 (08.11.17)	0.68	-	1510.51 + 71.04* = 1581.55	1120.15 70.83%	Land is omitted 0.48 ha. Now program becomes 25.01 ha. Possession received 24.33 ha of land Fund placed for 0.68 ha of land, now waiting for notice U/S- 8. Persuasion is going on APs & DC's office to expedite the CUL payment.
	Sub-Total =		131.36	131.36	131.36	131.36	125.64	5.72		11610.69	7598.61 (65.44%)	

*The payment progress (%) is less than February, 2021 due to find placed in March, 2021 is BDT 1456.30 lac for Polder 35/1 & 35/3. Where no payment of CUL is yet started.

DevCon Leading Teday for Temerrow

Royal HaskoningDHV

3.1.5 Land Acquisition for Package-2

The status of land acquisition for Package-2 is furnished in the following Table 3-6.

Table 3-6: Status of land ac	auisition for	Package-2
------------------------------	---------------	-----------

			Progra		Approv			F	Pending (ha)		_	
SI. No	Polder no.	District	m for L.A. (ha)	Proposal submitted to DC (ha)	DLAC	MoL	Possessio n received (ha)	DC	MoL	Court Case portion	Fund placed BDT in Lac	Payment of CUL by DC in BDT Lac	Remarks
1	2	3	4	5	6	7	8	9	10	11	12	13	14
1	39/2C	Pirojpur	109.33	109.33	101.07	101.07	101.07 (19-12- 2019, 16- 03- 2020 & 26-12-20 to 31-12- 20)	8.26			9537.90	1105.73 (11.59%)	CUL Payment has been started in Pirojpur District but the payment is very slow. Persuasion is going on APs & DC's office to expedite the CUL payment. Newly proposal submitted for acquisition of 8.26 ha of land.
		Jhalokathi	10.18	10.18	10.18	10.18	10.18 (02-02- 21)				514.93	215.43 (41.84%)	CUL payment is going no.
2	40/2	Barguna	12.45	12.45	12.45	11.68	11.68 (31-7-19, 29-9-19 &30-11-19)			0.77 (court Case)	879.92	714.39 (81.88%)	Approved by MoL at 13.03.2018. All land handed over by DC to BWDB except Court Case portion (0.77 ha). CUL payment is ongoing.
З	41/1	Barguna	8.41	8.41	8.41	8.29	8.29 (16-1-19, 5-5-19 & 24-11-19)	0.12			444.52	363.28 (81.72%)	Total 8.29 ha approved by MoL on 13.03.2018 &possession handed over by DC to BWDB. Remaining 0.12ha submitted to DC office on 30.01.2020, Which is approved by DLAC, Now, issuance of notices U/S-4 is under process.
4	43/2C	Patuakhali	23.20	23.20	23.20	0.06		0.06	23.14		*8.97	-	DC has sent the proposal to MoL for final approval U/S-6 (1) for 23.14 ha of land of 10 mouzas. BWDB has placed fund to DC, Patuakhali for remaining 0.06 ha of land on 04-03-2021. Now, issuance of notices U/S-8 is in process. The payment of CUL has not yet started.
5	47/2	Patuakhali	2.57	2.57	2.57	2.57	2.31 (25-11-20)	0.26			407.17	239.39 (58.79%)	Total 2.31 ha land handed over by DC to BWDB on 25.11.2020. CUL payment is going on. Preparation of estimate for remaining 0.26 ha of land is under process.
6	48	Patuakhali	1.07	1.07	1.07	1.07	1.07 (28-12-19 & 25-11- 20)	-	-		515.16	102.32 (19.86%)	Total 1.07 ha approved by MoL on 09.07.2018 & 18.12.2019. All land handed over by DC to BWDB. CUL payment is ongoing.
		Total=	167.21	167.21	158.95	134.92	134.60	8.70	23.14	0.77	12308.57	2740.54 (22.27%)	

Dev Con Leading Today for Tomorrow (IDIII)

Royal HaskoningDHV Enhancing Society Together

CEIP-1 Progress Report No 71 – March 2021 Page 17 of 101

3.1.6 Implementation of RAP for Package-2

3.1.7 Implementation Activities

The RAP for Package-2 was prepared and cleared by the World Bank in March 2017, later on updated to incorporating some changes of land acquisition and resettlement issues. This updated RAP-2 was cleared by World Bank in December, 2018. As per updated a total of 6778 entities have been identified of whom 1777 entities are titled and 4747 are non-titled on Government land (squatters) which may fluctuate, 135 units are identified as community properties and 119 as other institutions will be affected. A total of 814 tenants have been identified among them 751 are commercial and 63 are residential HHs. Moreover, 328 wage labours have also been identified as affected in commercial premises.

3.1.8 Payment of Compensation / Resettlement Benefits for Package-2

Payment for Compensation and resettlement benefits for non-titled EPs (Squatters) has been started from October 2018. A total of 2918 EPs have been paid amounting BDT 3259.65 lac and shifting of electric poles16.50 lac total amounting of 3,276.15 lac. The detail of the payment of compensation is shown in Table 3-7:

	Non-title	ed EP's (Sq	uatters)		Non-titled (Squatters)		Total	Paid	Total	Paid			Amount
Polder	Reside nce (Squatt ers)	Comme rcial (Squatt ers)	Total (Squatt ers)	Reside nce (Squatt ers)	Comme rcial (Squatt ers)	Total Paid (Squatt ers)	Tena nts	Ten ant	Wage Labou rers	wage labor	Total Entities	Total Paid Entities	paid in BDT (Lac)
1	2	3	4=(2+3)	5	6	7=(5+6)	8	9	10	11	12=(4+8 +10)	(7+9+11) =13	14
39/2C	15	37	52	0	0	0	27	0	11	0	90	0	0
40/2	1040	705	1,745	653	171	824	398	0	95	0	2238	827	904.79
41/1	467	377	844	315	156	471	68	0	12	0	924	471	599.22
43/2C	323	249	572	293	165	458	115	0	24	0	711	458	536.58
47/2	95	70	165	93	67	160	8	0	1	0	174	160	155.87
48	776	593	1,369	631	371	1002	198	0	185	0	1752	1002	1,063.19
Total =	2716	2031	4747	1985	930	2915	814	0	328	0	5889	2918	3,259.65
Shifting of electric poles								16.50					
Total									3276.15				

Table 3-7: Payment of Resettlement	: Benefit to squatter ir	Package-2
------------------------------------	--------------------------	-----------

3.1.9 Payment of Compensation under Law (CUL), Package-2

Devion

The Polder wise payment of compensation Under Law (CUL) is furnished in Table 3-8 below:

Table 3-8: Polder- wise payment made by DCs (Pirojpur, Patuakhali & Barguna)

District	Polde r No.	Total Awardee s	No of awardee s applied to DC	Total estimate d amount of CUL (BDT) Lac	No. of Paid awardee s	Nos. of payment cheque distribute d by DC	Total paid Amount in BDT Lac	Progres s (%)
1	2	3	4	5	6	7	8	9
Pirojpur	39/2C	16730	4533	9537.9	498	218	1105.73	11.59%
Jhalokathi	39/2C	1154	355	514.93	345	220	215.43	41.84%
Barguna	40/2	798	757	879.92	565	357	714.39	81.19%
Barguna	41/1	546	504	444.52	383	189	363.28	81.72%
Patuakhal i	43/2C	0	0	8.97	0	0	0	0.00%

CEIP-1 Progress Report No. 71 – March 2021

Roval

HaskoningDHV

Page 18 of 101





District	Polde r No.	Total Awardee s	No of awardee s applied to DC	Total estimate d amount of CUL (BDT) Lac	No. of Paid awardee s	Nos. of payment cheque distribute d by DC	Total paid Amount in BDT Lac	Progres s (%)
1	2	3	4	5	6	7	8	9
Patuakhal i	47/2	114	72	407.17	27	27	239.39	58.79%
Patuakhal i	48	30	15	515.16	5	5	102.32	19.86%
	Total=	19372	6236	12308.57	1823	1016	2740.5 4	22.27%

3.1.10 Relocation Status of Package-2

The status of relocation has been given below in Table 3-9 after the first indent payment made.

		Numbe	er of squa	tters relo	cated by I	Polders	
Status of Relocation	Polder 40/2	Polder 41/1	Polder 43/2C	Polder 47/2	Polder 48	Total	%
Relocated on own land	454	204	259	98	322	1337	45.82
Relocated on purchased land	41	65	29	5	130	270	9.25
Relocated on relative & other's land	145	60	98	3	120	426	14.60
Relocated Temporarily at nearby area (Govt. Land)	124	101	57	49	208	539	18.47
Group Relocation	19	10	0	0	124	153	5.24
Market Relocation	0	0	0	0	0	0	0.00
Total Relocated-A =	783	440	443	155	904	2725	93.39
Not yet relocated	44	31	15	5	98	193	6.61
Total Relocation target (A+B) =	827	471	458	160	1002	2918	100

Table 3-9: Status of relocation in Package-2

3.1.11 Grievance Redress Mechanism (GRM)

A total **21** Grievance Redress Committees (GRC) have been formed (1 for each Union) in six Polders under Package-2 with the representatives of BWDB, Union Parishad, Educational Institution, PAPs, Women representatives and LAP/RAP team. The status of complaints/cases received & resolved by GRC are shown in Table 3-10.

SL No.	District	Polder no	Total Complaints/cases	Resolved at entry level	Not Resolved	Newly lodged Grievances
1	Barguna	40/2	18	10	08	0
2	Barguna	41/1	16	16	0	0
3	Patuakhali	43/2C	17	17	0	0
4	Kalapara	47/2	0	0	0	0
5	Kalapara	48	0	0	0	0
		Total =	51	43	08	0

Table 3-10: The status of complaints/cases received and resolved by GRC

3.1.12 Preparation of EIA of Package-1

The EIA of 4 Polders under Package-1 were completed during the study period and duly been approved by the competent authorities including World Bank.



3.2 Task B: Prepare Design, Bid Documents, EIAs, RAP, etc. for Package-2 Polders

3.2.1 Data processing and reviewing the shop drawings

Immediately after the completion of each day's survey work, the raw data is submitted to the DRE. Then the raw data is processed to check the quality by using the field log sheet. The shop drawings of embankment and khals are also verified with the received raw data/field log sheet and reviewing the proposed alignment before giving final approval.

3.2.2 Design status of Package-2

All the Detailed Designs of Package-2 were completed and duly been approved by the respective Design Circle of BWDB.

3.2.3 Preparation of EIA of Package-2

The EIA of 6 Polders under Package-2 were completed and duly been approved by the competent authorities including World Bank.

The period involves the starting of working season and thus the Contractors getting involved in carrying out new works along with continuation of the previously involved activities. The environmental activities related to Environment, Health and Safety (EHS) including COVID measures and others as carried out during the month of March, 2021 are as follows:

3.2.4 Preparation of Monthly Progress Report (MPR) of Environmental issues for the month of March, 2021

The period involves the working season and thus the Contractors are getting involved in carrying out various activities along with their continuation of the previously incomplete activities. The environmental activities related to Environment, Health and Safety (EHS) and others as carried out during the month of March, 2021 are as follows:

3.2.5 Review of EIA report, Package-3

Review of EIA reports of Polder 17/2, Polder 23 and Polder-34/3 of Package-3 has been carried by the PMU and these have been submitted to DDCS&PMS Consultants for taking the required steps for their finalization in order to submit to the World Bank

3.2.6 Field visit

The Environmental team of CEIP-1 visited the Package-1 and Package-2 areas for Monitoring the EHS qualities, monitoring of contractor's work on conservation and Stocking of Threatened Fish Species for Package-1 as members of the committee constituted by the Project Director, CEIP-1 and Holding EHS monthly meeting (in Package-2) along with other environmental issues of Package-1 and Package-2 areas during 19th March to 26th March, 2021. The Team comprised of the following member:

- 1. Mr. Amir Faisal, Sr. Environmental Specialist, PMU, CEIP-1, Dhaka
- 2. Mr. Abu Bakr Siddique, Environmental Specialist, DDCS&PMS Consultants
- 3. Dr. Md. Towhidul Islam, Environmental Specialist, PMU, CEIP-1, Dhaka
- 4. Mr. A.K.M Rezaul Haque Khan, Environmental Specialist, Third Party M&E Consultants

During field visit various environment-related activities were carried as pin-pointed below:

• Visited 4 locations of 4 Polders of Package-1, where fingerlings have been released for conservation of threatened fish species in the areas as a part of the work of the committee constituted by the PD.



- Visited camp sites of Polders 32 & 35/1 for checking the required EHS document including EPP and monitoring the environmental compliances by the Contractors
- Reviewed the Fishery report on Conservation and stocking of threatened fish species in Package-1 areas as submitted by the Contractor, which has to be re-submitted after required correction.
- Hold meeting with Contractor for scope for further improvement of threatened fishery species in the Packgae-1 areas
- Carried out EHS monthly progress report in Pckage-2 areas
- Visited Important work sites and camp sites of Polder 39/2C and Polder 40/2 for improvement of EHS qualities.

3.2.7 Holding of Monthly EHS Meeting

Monthly EHS meeting was held on 24.3.2021 in Package-2, which was presided by Executive Engineer, BWDB, Perojpur O&M Division, where the team of visiting Environmentalists of CEIP-1 and EHS Officer of the Contractor were present. In the meeting various EHS issues including COVID-19 compliance were discussed. It was decided that some required issues need to be complied by the Contractor within specified period as agreed by the Contractor' representative.

3.2.8 Obtaining the renewal of ECC

Renewal of the Environmental Clearance Certificate of CEIP-1 was approved by Department of Environment upto 21.11.2021 during early period of March, 2021.

3.2.9 Bi-annual Environmental Monitoring Report for the period of July-December 2020

Bi-annual environmental monitoring report for the period July-December, 2020 was prepared and submitted to World Bank for approval.

3.2.10 Environment-related information, Package-1

The Contractor, Package-1 has submitted some information related to environment for the month of March, 2021 as part of the regular exercise. The Contractor recruits no under-aged worker and workers' age is verified through cross checking their National ID Cards. The related information are provided in the following Table 3-11:

Locations	No. of total workers in 4 Polders in this month Local worker Expatriate workers		No. of Env. training and trainees in this month		No. of total accidents took place	No. of env. grievance recorded	No. of problem faced for env.	Comments
Loc			No. of trainin g	No. of trainee	in this month	this month	compliance in this month	
Polder 32	17	02	05	19	00	00	00	No accident took place
Polder 33	58	02	00	00	00	00	00	No accident took place
Polder 35/1	160	09	05	58	00	00	00	No accident took place
Polder 35/3	25	01	00	00	00	00	00	No accident took place
Khulna	11	09	00	00	00	00	00	No accident took place
Dhaka	02	01	00	00	00	00	00	No accident took place
Total	273	24	10	77	00	00	00	

Table 3-11:	Information	for the	month	of March, 2	2021
-------------	-------------	---------	-------	-------------	------



3.2.11 Information of working areas, no. of workers involved (both local and expatriate) and steps taken by the Contractor, Package-1 on COVID-19 pandemic

The Contractor of Package-1 has been involved in various construction /civil activities where a number of local and expatriate workers/ staffs are involved. The works were continued at various work sites during the month of March, 2021 in the Pandemic situation, which is aggravating fast. The Contractors took some emergency measures like provision of PPE, mask, hand gloves, hand sanitizer (containing 75% alcohol), checking of workers' temperature, disinfection of camp and work sites and imposition of some restrictions including social/personal distancing and preparation of isolation areas. Information on workers and work sites along with safety issues provided by the contractor during the reporting period are as follows Table 3-12:

Table 3-12: Information on locations of various work sites, involved number of workers and safety issues followed in Package-1 areas

SI. No.	Location, Polder No. Work site	Type of work	during 0 31.0	rkers involved 1.03.2021 to 03.2021	Expected date of work	Comments
	Work Site		Local	Expatriate	completion	
1	Dacope Polder-32	Office work	1	02	2021.03.05	Use mask, hand gloves and temperature screening
2	KM40+000- KM42+200 Polder-32	Embankmen t	08	00	2021.03.22	Use mask and temperature screening
3	KM47+500- KM48+100 Polder-32	Embankmen t	08	00	2021.03.28	Use mask and temperature screening
5	Closure Dam Polder-32	Embankmen t	00	00	2021.03.21	Use mask and temperature screening
7	KM0+000- 1+500 Polder-33	Back filling Embankmen t	35	02	2021.03.30	Use mask and temperature screening
8	KM48+152- 49+300 Polder-33	Back filing and slope cutting	15	00	2021.03.31	Use mask and temperature screening
9	KM47+870- 48+170 Polder-33	Slope protection	8	00	2021.03.21	Use mask and temperature screening
10	Reyanda Polder-35/1	Embankmen t earth filling	76	00	2021.02.30	Use mask and temperature screening
11	Tafalbari Polder-35/1	C.C Block carrying to other locations	45	00	2021.03.24	Use mask and temperature screening
12	Pollimongal Polder-35/1	Sluice work & embankmen t earth filling	28	00	2021.03.26	Use mask and temperature screening
13	Khuriakhali Polder-35/1	Embankmen t earth filling	7	00	2021.03.28	Use mask and temperature screening
14	Tafalbari Polder-35/1	Office work	04	09	2021.03.29	Use mask and temperature screening
15	Bhadhaghat Polder-35/3	Embankmen t earth filling	25	01	2021.03.29	Use mask and temperature screening
16	Khulna	Office work	11	9	2021.03.30	Use mask, hand gloves and temperature screening
17	Dhaka	Office work	02	01	2021.03.30	Use mask and temperature screening
	т	otal workers	273	24		

CEIP-1 Progress Report No. 71 – March 2021

Roval

HaskoningDHV

DerCon

Page 22 of 101





3.2.12 Novel coronavirus response, Package-1

Contractor, Package-1 has undertaken various measures to combat COVID-19 of their work force, which has also been carried out during the month of March, 2021 as has been described as follows:

- Temperature of all personnel taken every day and employ experienced personnel to take temperature and check, including office, camp, local construction, sluice and slope protection construction.
- All personnel shall wear masks during operation and shall be provided masks before going to work every day
- Keep hands clean with hand sanitizer and disinfectant to avoid spreading of the virus
- Thorough disinfection drive is conducted every Friday, including office areas, camps, prefabrication plants, construction vehicles and motor vehicles
- Provision of PPE like surgical masks, medical gloves, eye mask to supporting staff (such as gate guard, police)
- Provision of training and awareness on prevention and safety issues related to Corona virus infection during toolbox talking.
- Workers are not allowed any leave during work and leaving work site is forbidden strictly.

3.2.13 Noise measurement of Package-1

None of the automated CC block manufacturing plants of Package-1 was in operation during the month of March, 2021. Moreover, no generator was in operation during the whole month. So, noise level was not measured at work sites of Package-1

3.2.14 Information of working areas, no. of workers involved (both local and expatriate) and steps taken by the Contractor, Package-2 on COVID-19 pandemic

The Contractor of Package-2 has been involved in various construction /civil activities, where local and expatriate workers/ staffs are involved, although works have been affected due to COVID-19 situations. Most of the workers continued at various work sites during the month of March, 2021 in the prevailing COVID-19 pandemic situation as provided in the following Table 3-13:

SI. No.	Location, Polder No. Work site	Type of work	No of workers involved during 01.1.2021 to 31.1.2021		Expected date of work completion	Comments
			Local	Expatriate		
1	39/2C	 Embankment work at km 45+100-50+567 Excavation work for DS-6 Replacement of sand for DS-4 Formwork for Ds-4 	104	13	30 June 2021	Complied COVID- 19 issues
2	40/2	 Casting the concrete for FS- 4 Inlet -outlet Formwork for DS4-5 and DS-10 Embankment work for K1- K4 Embankment work for K10- K16 Formwork for DS-1 and DS- 9 	248	10	30 June 2021	Complied COVID- 19 issues
3	41/1	1. Casting the concrete for	230	8	30 June 2021	Complied COVID-

Devion

Table 3-13: Work site information of Package 2, CEIP-1 during the period from 1.3.2021 to

31.3.2021

CEIP-1 Progress Report No. 71 – March 2021

Roval

HaskoningDHV

Page 23 of 101





SI. No.	Location, Polder No. Work site	Type of work	No of workers involved during 01.1.2021 to 31.1.2021		Expected date of work completion	Comments
			Local	Expatriate		
		DS-3 2. CC Block Manufactured 3. Embankment work for K1+200-2+230 4. Embankment work for K4- K5 5. Replacement of sand for FS-25				19 issues
4	43/2C	 CC Block Manufactured work Embankment work at Km 1 Embankment work at Km3 Embankment work at K22+700-23+400 Casting the concrete for ds- 1 and ds-4 and fs-1a Sand pipe work for DS-2 	231	7	30 June 2021	Complied COVID- 19 issues
5	47/2	1. Dumping CC Block	29	0	30 June 2021	Complied COVID- 19 issues
6	48	 CC Block manufactured; Embankment work at km 34+230-36 Slope Protection work For KM 30+800-31+450 	194	9	30 June 2021	Complied COVID- 19 issues
7.	Dhaka office	Administration and Supervisory works	6	6		
8.	Patuakhali office	Administration and Supervisory works	6	6		
		Total workers	1048	59		

Note: During this period, contractor has always provided the COVID-19 protective tools to workers, such as Mask, Hand Sanitizer and the 75% of alcohol, most important is checking of workers` temperature everyday with Temperature measuring gun. And also, every Polders` camp has prepared the isolation area.

3.2.15 Environment-related information, Package-2

The Contractor, Package-2 has submitted some information related to environment for the month of March, 2021 as part of the regular exercise. The Contractor recruited no under-aged worker and workers' age is verified cross checking their National ID Cards. The related information are provided in Table as follows:

	No. of Total Workers in 6 Polders this Month			No. of total accidents	No. of total environment	No. of problem faced for	
Location	Local Workers	Expatriate workers	ntal trainees in this month	took place in this month	al grievance in this month	environment al compliance in this month	Comment
Polder 39/2C	104	13	80	0	0	0	Suffered no injury
Polder 40/2	248	10	200	1	0	0	One worker got leg injury in DS-8, provided first aid treatment then he was sent to clinic and recovered within 2 days

Table 3-14: Environmental-related Information, Package-2 for March, 2021



	No. of Total Workers in 6 Polders this Month		No. of environme	No. of total accidents	No. of total environment	No. of problem faced for	
Location	Local Workers	Expatriate workers	ntal trainees in this month	took place in this month	al grievance in this month	environment al compliance in this month	Comment
Polder 41/1	230	9	190	0	0	0	Suffered no injury
Polder 43/2C	231	6	185		0	0	Suffered no injury
Polder 47/2	29	0	20	0	0	0	Suffered no injury
Polder 48	194	9	165	1	0	0	One worker got arm injury, treated with first facilities, later he was sent to clinic and recovered within 1 day.
Dhaka office	6	6					Suffered no injury
Patuakhal i office	6	6					Suffered no injury
Total	1048	59	840				

3.2.16 Noise Measurement, Package-2

The automated CC manufacturing plants of Polder 39/2C are closed during the month of March, 2021 However, noise have been measured as caused by operation of generator mainly, used for various project related activities as operated in Polders 39/2C, 40/2, 41/1,43/2C and 48 during the month of March, 2021. The noise levels of different work sites of these Polders are provided in Tables 15 to 19 as follows:

Table 3-15:	Noise Records of Polder 39/20	2
-------------	-------------------------------	---

Monitoring Loc	ation:	Polder 39/2C - Camp Area, CC Block, Manufacturing plant
Monitoring Dat	e	31-March -2021
Noise Meter Mo	odel	Digital sound level meter AS804
Major noise so	urces during monitoring	Generator, CC block manufacturing plant site
Location catego	ory	Mixed area
	CC Block manufacture Mixer machine Yard-1 (x-486822.98, y- 501222 Generator Room (Outside)	53 52.3 54.5 70.1 69.8 71.8
Measurement results, dB	Yard-1 (X:486814.56 Y:501221.421)	
	Generator Room (Inside) Yard-1 (X: 486814.69 Y:501221.431)	76.5 76 75.6
	CC Block Stack Area (80 M from Machine)	50.3 52.1 51.1

Page 25 of 101





		70 (commercial area); 75 (industrial area)
Daytime stand	lard of sound, dB (WHO, 1999)	55 (residential); 55 (institutional); 55 (educational);
Daytime standard of sound, dB (ECR 1997)		(commercial area); 75 (industrial area)
Davtime stand		50(residential area); 60 (mixed area); 70
	River Side x-486899.756, y-501973.934	53.2 53.4 53.4
	X-486789.23, y-502103.163	51.3 52.1 52.1
	Community (West)	
	x-486513.74, y-502104.15	50 52 51.3
	Community (East)	
	x-486732.741, y-502101.72	
	Workshop Area	56.3 55.4 57
	x-486734.18, y-501289.32	

	Table 3-16: Noise level of	JI POIUEI 40/2	
Monitoring Locati	on	Polder 40/2, CC Block Manufacturing plant (by mixer machine	
Monitoring Date		31-March-2021(Day time)	
Noise Meter Mode	2	Digital sound level meter AS804	
Major noise sourc	ces during monitoring	CC block manufacturing plant, generator	
Location category	1	Mixed area	
	CC block casting area (E497100.876 N434366.099 2.90)	59.8 58.8 60	
	curing area (end point) (E497090.418 N434360.046 2.31)	53.4 55 54.5	
	stacking area (E497126.491 N434341.003 2.88)	50.3 52.2 53.2	
	Generator room in side	76.6 75.6 76.3	
Measurement results, dB	(E497000.16 N434328.054 3.05)		
results, ub	Generator room out side (E497000.25 N434328.054 3.05)	70.2 69.8 68.7	
	Kitchen (E497101.516 N434323.099 2.64)	57.6 58.6 58	
	Camp room No.1(E497100.876 N434366.099 2.66)	52.3 52.3 52	
	Worker rest house (E497090.418 N434360.046 2.31)	53.2 53.4 53.9	
Daytime standard	d of sound, dB (ECR 1997)	50(residential area);60(mixed area);70(commercial area); 75(industrial area)	
Daytime standard	l of sound, dB (WHO, 1999)	55 (residential); 55 (institutional); 55 (educational);	
		70 (commercial area); 75 (industrial area)	

Table 3-16: Noise level of Polder 40/2

Monitoring Location	Polder 41/1
	Coordinates: N447305.458 E521446.412
Monitoring Date	31-March-2021(Day time)
Noise Meter Model	Digital sound level meter AS804
Major noise sources during monitoring	CC block pre-casting yard, Generator
Location category	Industrial area

CEIP-1 Progress Report No. 71 – March 2021 Page 26 of 101





	Generator room inside	76.5 77.5 77
	N447291.788 E521447.84	
	Generator room out side	71.3 72.1 72
	N447291.788 E521450.00	
	curing area(start point) N447318.086 E521433.608	62 62.5 62
Measurement	curing area(end point) N447305.458 E521446.412	60 61.2 62.2
results, dB	stacking area N447365.951 E521434.048	59.8 61.2 60
	Kitchen N447392.819 E52141.700	56.6 56.3 57.5
	House No.1 N447368.946 E521409.219	55.3 52.4 52.6
	House No.2 N447389.027 E521416.627	54.3 52.1 52.1
Daytime standard of	sound, dB (ECR 1997)	50(residential area);60(mixed area);70(commercial area);75(industrial area)
Daytime standard of	sound, dB (WHO, 1999)	55 (residential); 55 (institutional); 55 (educational);
		70 (commercial area); 75 (industrial area)

Table 3-18: Noise level of Polder 43/2C

Monitoring Location	1	Polder 43/2C,construction camp Coordinates: N454928.496 E540920.040
Monitoring Date		31-March-2021 (Day time)
Noise Meter Model		Digital sound level meter AS804
Major noise sources	s during monitoring	labor working, Generator
Location category		Mixed area
	D/S 4 country side N454704.912 E540183.263	61.2 61.5 62
Measurement results, dB	D/S 4 receive side N414704.965 E380021.121	60.2 60.3 60.2
	CC Block manufacture area	70.2 69.8 69
	Mixer machine	71.2 72.3 72.3
	Generator room in side	73.2 72.2 73
	Generator room out side	68.9 69 69
	F/S1a receive side	60.5 62.3 61.3
	F/S1a country side N454704.912 E540183.263	62.3 62.3 62
	Generator room in side	72.3 73.6 73.5
	Generator room out side	69.6 70.3 70
Daytime standard o	f sound, dB (ECR 1997)	50(residential area) 60(mixed area);70(commercial area);75(industrial area)
Daytime standard o	of sound, dB (WHO, 1999)	 55 (residential); 55 (institutional); 55 (educational); 70 (commercial area); 75 (industrial area)

CEIP-1 Progress Report No. 71 – March 2021 Royal HaskoningDHV Page 27 of 101





	Table 3-19: Noise level			
Monitoring Location		Polder 48, CC block yard		
		Coordinates: N416325.431 E512365.154		
Monitoring Date:		31-March-2021		
Noise Meter Model		Digital sound level meter AS804		
Major noise sources dur	ring monitoring	Generator		
Location category		Industrial area		
	CC Mixer machine	70.3 71.2 70.3		
	N416380.152 E512338.650			
	curing area (start point)	63.5 63.6 64		
	N416365.201 E512314.320			
Measurement results, dB	curing area (end point)	64.3 64.3 63		
	N416412.693 E512374.993			
	stacking area N416410.630	60.2 61.3 61		
	E512390.085			
	Kitchen N416375.098	59.8 56.7 56		
	E512307.765			
	Generator room in side	75.5 74.8 74.2		
	Generator room out side	71.3 71.1 70		
	House No.1 N416359.302	51.3 52.3 51.6		
	E512310.137			
	House No.2 N416365.201	52.1 53.2 52.34		
	E512327.038			
Daytime standard of sound, dB (ECR 1997)		50(residential area); 60 (mixed area); 70		
		(commercial area);75 (industrial area)		
Daytime standard of so	und, dB (WHO, 1999)	55 residential); 55 (institutional); 55		
		(educational); 70 commercial area); 75		
		(industrial area)		

Table 3-19:	Noise leve	l of Polder 48

3.2.17 Information on Grievance Collection Box (GCB)

The Contractors, Package-1 and Package-2, CEIP-1 have established grievance collection boxes at various work site locations so that the workers can submit their written grievances in disguise, which will be taken care by the Contractors to redress the grievance and thus improve the working atmosphere for the workers. At present there are 6 GCBs in Package-1 and 12 GCBs in Package-2 at various work sites. For this purpose, the workers were made aware to submit their complains in the GCBs. But no grievance/complain has been yet to lodge at any work site, as reported by the Contractors.

During the latest visit of Environmental team of CEIP-1 in Package-1 and Package-2 areas, the Contractors have been instructed to place the Grievance collection boxes to less visible areas along with provision of lock and key along with proper preservation of the keys.

3.2.18 Recording of Workers' History

The Contractor, Package-2 is keeping/ maintaining various records of their workers specially information on their age, gender, medical history, contact details of next of kin to notify in case of accident and emergency. The recording is monitored by the Environmentalists of PMU, DDCS&PMS Consultants and Third-party M&E Consultants during their visits at field level.

3.2.19 Maintaining the COVID-19 EPP at work site

The Contractors of both Package-1 and Package-2 have started maintaining the Bangla and Chinese versions of the COVID-19 management, which have been prepared by the Contractors following OHS protocols of the World Bank and translated by them into Bangla and Chinese for compliance by the workers.



3.2.20 Recording of Workers' History

The Contractor, Package-2 is keeping/ maintaining various records of their workers specially information on their age, gender, medical history, contact details of next of kin to notify in case of accident and emergency. The recording is monitored by the Environmentalists of PMU, DDCS&PMS Consultants and Third-party M&E Consultants during their visits at field level.

3.2.21 Conservation of threatened species of Fish

The Contractor of Package-1 took initiatives for conservation of threatened fish species. As a part of this work the contractor have selected 4 numbers of pond/water bodies/barrow pits in 4 polders where released threatened fish fingerlings and delivered trainings to WMGs and local stakeholders/fish farmers. A total number of 20,000 threatened fish fingerlings have been released in 4 polders of Package-1 in selected pond/khal /borrowpit. The management required and nursing of these released fish fingerlings has been handed over to WMA of the locality. The Contractor has also been asked to re-submit the related report after proper review along with recruitment of a Fishery Consultant to provide the technical support as required. The threatened fish committee constituted by the PD monitored the work so far done by the contractor on threatened fish species and prepared a report with specific recommendations for further development.

3.2.22 EAP/C-ESMP Monitoring

Monitoring of key EHS risk management according to EAP/C-ESMP in Package-1 and Package-2 have been carried out during the Month of March, 2021 are as follows:

3.2.23 Key EHS compliance Issues (Package-1)

Various key EHS measures complied based on EHS risk management in the light of EAP (in Package-1) during the month of March, 2021 are presented in table below:

SI. no.	Polder/site	Specific individual area	EHS Risk issues	Measures taken to mitigate the risk issues	Remarks
1	Polder 32 & 35/1 Re-sectioning of Embankment	Starting and ending of working length	May occur accident, top soil disruption	 Demarcated all work sites clearly Installed cautionary/informative signals to indicate the entry and exits of vehicles and movement of construction equipment in the working area. Disposed of the excess soil at site with no objection from local authority. Conducted regular toolbox talk before starting the work Informed the community before the start of work Provided PPE to the workers during conduct of work Erected the wire up to enough height before starting and ending of the work Checked the physical condition of excavator regularly Checked the physical condition of compaction vehicle regularly Checked the physical condition of truck regularly Conducted training on driving safety at regular interval Borrow area of earth was fixed on agreement with land owners Documented all borrow agreements Complied barrow area excavation with safe distance from embankment as per technical specification. 	

Table 3-20: Measures taken on EHS Risk Management and EAP for Package-1



SI. no.	Polder/site	Specific individual area	EHS Risk issues	Measures taken to mitigate the risk issues	Remarks
2	Polder 32,35/1 & 35/3	Automatic CC manufacturin g plants	Lockout- tagout (LOTO) of automatic plant	The CC plants are closed kept encircled by security enclosure	No work during the month of March, 2021 in the automated CC manufacturi ng plants of these Polders
3	All work sites under Package- 1	Covid-19 crisis	Spreading infection of novel corona virus	 Strengthening the body resistance through providing enough potable and required medicine Checking the body temperature before entrance in the work sites Reduce the work load Make arrangement for hand washing/hand sanitizer Maintaining the required physical distance Provided additional PPE with regard to Covid-19 situation Enhancement of awareness training to the workers for checking contamination of COVID-19 	

20.1 Key EHS compliance (Package-2)

Various key EHS measures complied based on EHS risk management in the light of C-ESMP (in Package-2) during the month of March, 2021 are presented in the table below:

SI. no.	older/site	Specific individual area	EHS Risk issues	Measures taken to mitigate the risk issues	Remarks
1.	Polder 39/2C Construction of embankment	Starting and ending of working length	Lockout-tagout (LOTO) of automatic CC plant of Polder 39/2C May occur accident, top soil disruption	 The CC block manufacturing plants are closed and kept encircled by security enclosure Demarcated all work sites clearly Installed cautionary/informative signals to indicate the entry and exits of vehicles and movement of construction equipment in the working area. Disposed of the excess soil at site with no objection from local authority. Conducted regular toolbox talk before starting the work Informed the community before the start of work Provided PPE to the workers during conduct of work Erected the wire up to enough height before starting and ending of the work Checked the physical condition of compaction vehicle regularly Checked the physical condition of truck 	
				regularlyConducted training on driving safety at regular interval	

Table 3-21: Measures taken on EHS Risk Management and C-ESMP for Package-2

CEIP-1 Progress Report No. 71 – March 2021

> Royal HaskoningDHV

Page 30 of 101



SI. no.	older/site	Specific individual area	EHS Risk issues	Measures taken to mitigate the risk issues	Remarks
				 Borrow area of earth was fixed on agreement with land owners Documented all borrow agreements Complied barrow area excavation with safe distance from embankment as per technical specification. 	
			Stockpile area	 Sprayed water at regular intervals Maintained safe height of the stockpile Provided coverage of stockpiled materials Checked the switch board and wire system regularly Provided fire extinguisher and sand at 	
2.	40/2,41/1, 43/2C, 47/2 and 48 CC block manufacturing (by mixer		Fuel Storage	 strategic locations Established fuel storage shed Paved the fuel storage area Provided firefighting equipment and checked the expiration date of hydrants Avoided underground storage of fuel Maintained minimum distance during fueling and re-fueling Made available of fuel absorbent facility at cite 	
	machine) plant.		Forklift Waste storage	facility at site Maintained Speed limit Prepared Safe operation manual Provided separate lane for pedestrians and forklift Provided separate collection bins for different wards to prove	
			and disposal	 different waste types Installed designated dumping area Installed decanting boxes Established facility for collection of industrial waste Ensured safe waste disposal 	
3.	Polder 40/2, 41/1, 43/2C& 48 Re-sectioning of Embankment and slope protection works of Polders 40/2 and Polder 48	Starting and ending of working length	May occur accident, top soil disruption	 Installed cautionary/informative signals to indicate the entry and exits of vehicles and safe movement of construction equipment in the working area. Disposed of excess soil at site with no objection from local authority. Erected the wire up to enough height before starting and ending of the work Checked the physical condition of excavator regularly Checked the physical condition of compaction vehicle regularly Checked the physical condition of truck regularly Conducted training on driving safety at regular interval Borrow area of earth was fixed on agreement with land owners Documented all borrow agreements Complied barrow area excavation with safe distance from embankment as per technical specification. 	
4.	All Polders under Package- 2	Covid-19 crisis	Spreading of the germ of novel corona virus	 Checking of body temperature of workers by experienced personnel at all work sites before entrance. Reduce the work load Make arrangement for hand washing/hand sanitizer Maintaining the required distance to avoid infection Provided additional PPE regard to Covid-19 situation Improvement of workers' awareness on control of outbreak and spread of COVID-19 	



3.2.24 Progress of Mechanical Works

With regard to mechanical aspects the following activities were performed.

Package-1

The fabrication of all New Gates & Hoisting devices has been completed and already been carried to the site and installation of the devices is going on.

Package-2

Shop Drawings of Gates and Hoists approved and sent to the Contractor to start fabrication work in China. Pre-Fabrication material test was done at BUET and found in order. Gates and Hoists are being fabricated in China. Already 103 sets of gates and hoists have been arrived at site up to March, 2021. Inspection and testing of these Gates have already been done. Contractor has been advised to install these Gates as early as possible. In total 71 sets of gates have been installed in the completed structures out of which 55 sets in Drainage Sluices and 16 sets in Flushing Sluices. The Contractor has been advised to bring the remaining Gates and hoists at the earliest possible time to complete the Drainage and Flushing Sluices in all respect to make them functional.

Package-3

Remaining Design of Flushing cum Drainage Regulators for Package-3 has got approval from BWDB Design Office. With this all the mechanical Design works in connection with Package-3, CEIP-1 has been completed.

3.3 Task B: Prepare Design, Bid Documents, EIAs, RAP, etc. for Package-3 Polders

3.3.1 Design

The detailed information with regard to status of preparation and approval of the design of different items of works of Package-3 has been shown in the Table 3-22 below:

		I	Embankment (I	Km)	Drai	nage Chanr	nel (Km)		Drainage Slu	ice (No.)	F	lushing Slu	ice (No.)
SI		et	Achieve	ement	et	Achie	vement	et	Achiev	vement	et	Achiev	vement
No.	Polder	Target	Design Prepared	Design Approved	Target	Design Prepared	Design Approved	Target	Design Prepared	Design Approved	Targ	Design Prepared	Design Approved
1	14/1	31.25	31.25	31.25	13.23	13.23	13.23	4	4	4	1	1	1
2	15	30.78	30.78	30.78	15.44	15.44	15.44	4	4	4	0	0	0
3	16	44.75	44.75	44.75	47.90	47.90	47.90	17	17	16	0	0	0
4	17/1	38.50	38.50	38.50	35.80	35.80	35.80	10	10	10	0	0	0
5	17/2	11.00	11.00	11.00	12.40	12.40	12.40	3	3	3	0	0	0
6	23	36.70	36.70	36.70	31.50	31.50	31.50	12	12	12	12	12	12
7	34/3	17.00	17.00	17.00	11.10	11.10	11.10	3	3	3	6	6	6
	Total =	209.98	209.98	209.98	167.37	167.37	167.37	53	53	52	19	19	19

Table 3-22: Status of Design for Package-3

			Embank	ment Slope	Protection			Gates	& Hois	sts	
(Km)	ink Protectic	on works		Works (Km			rainage Slui	ice (No.)	F	lushing Slu	lice (No.)
ž	Achie	vement	*	Achie	vement	*	Achiev	vement	*	Achie	evement
Target	Design Prepared	Design Approved									
0.00	0.00	0	4.78	4.78	4.78			0		0	0
1.60			0.00	0.00	0			0		0	0
0.00	0	0	0.00	0	0			0		о	0
0.00	0	0	0.00	0	0			0		о	0
0.00	0	0	0.00	0	0			0		0	0
0.00	0	0	0.00	0	0			0		0	0
0.00	0	0	0.00	0	0			0		о	0
1.60	1.60	1.60	4.78	4.78	4.78	1	1	1	1	1	1

Devion

CEIP-1

Progress Report No. 71 – March 2021

Roval

HaskoningDHV

Page 32 of 101





3.3.2 Bidding Document of Package-3

Preparation of the Bidding Documents based on estimate prepared on the basis of draft design submitted to the concerned design office for approval had been completed and submitted to PMU on 17th October, 2019. As per Aide-Memoire of the WB Implementation Support Review Mission during 16th August, 2020 to 20th August, 2020, the submitted Bid Documents are to be updated based on the approved design of the related works and was schedule to submit to the PMU by March, 2021 but due to delay in the approval of design it could not be submitted within the schedule time. It is in the process of preparation and will be submitted at the earliest possible time.

3.3.3 Preparation of EIA of Package-3

Review of all the 7 EIA reports of Polder-3 (Polders 14/1, 15, 16, 17/1, 17/2, 23 and 34/3) have been reviewed along with responses of World Bank's latest comments made during the latest visit of the World Bank Mission. Draft Final EIA reports of 7 polders have been submitted to PMU for their observation and onward transmission to the World Bank.

3.3.4 RAP Preparation of Package-3

The design crest level has been increased from 4.50 m to 6.00 m with the instruction of BWDB and the design of embankment was approved accordingly. At present, the LAP is being updated in accordance with the approved design of embankment. However, the RAP submitted earlier has also to be updated based on updated LAP.

3.3.5 LAP Preparation for Package-3

BWDB had decided to change the design of embankment providing the crest width 6.00m instead of 4.50 m. At the present context, the designs of embankment have been approved by the Design Circle-5, BWDB considering the crest width 6.00 m. The Works of Package-3 proposes to acquire 85.95 ha land for improvement of Seven Polders. The 3rd Package is likely to displace 4,785 households (HH) and other units. But all these activities will require updated in accordance with the revised LAP.

3.4 Task C: Supervise Construction & Administer Contract of Package-1

3.4.1 Introduction

The Progress report covers the events up to 31st March, 2021. The Contract for Package-1 was signed on 1st November, 2015 for the execution of Rehabilitation/ Reconstruction and Upgrading of Polder-32; Polder-33; Polder 35/1 and 35/3 under Package-1. The date of formal commencement of work was on 26th January, 2016.

Construction of Civil Works for all the thirty eight (38) Drainage Sluices (DS) are now completed excluding installation of twelve (12) new hoisting devices as per revised design in Polder 35/1. Installation of these 12 devices are expected completion by 7th April 2021. Construction of one Drainage Sluice (DS) was suspended in Polder 35/1 due to vulnerable eroding situation of the Baleshwar River in November 2016.

3.4.2 Handing Over of Completed Polders to Employer

Of the Four (4) Polders under Phase-1 (CEIP-1), physical works under two Polders (33 & 35/3) are substantially completed. Contractor, CHWE (The First Engineering Bureau of Henan Water Conservancy) applied to the Engineer on 28th February 2021 for issuance of Taking over



certificates. Following the applications, field checks were made by the Office of the Construction Resident Engineer (CRE), CEIP-1, Contract Package-1, Khulna and listed out the Defects and Outstanding works for rectification and completion by the Contractor. Meanwhile post-work measurements are progress for these Polders.

The Engineer reviewed the Checklists of Defects and Outstanding Works and considered that the physical works in the two Polders (33 & 35/3) are substantially completed. Accordingly, the Engineer issued Taking over Certificates for Polder 33 & 35/3 on 28th March 2021.

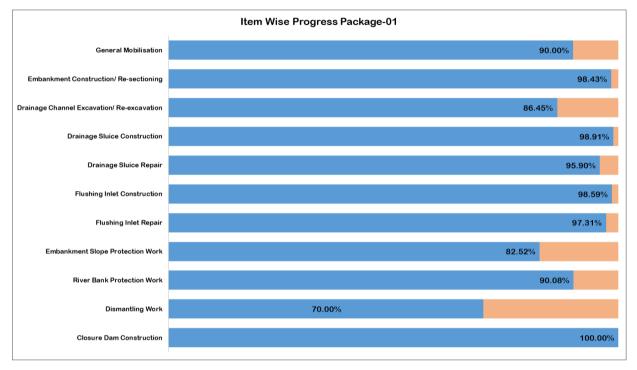


Figure 3-1: Item Wise Progress of Package-1



3.4.3 Physical Progress (Mile Stone Matrix)

Trans	11-24	RF	Revised		e Program 20-2021		e upto June)20	Cumulative Februar		Curre	nt Month		pto 31 March)21	Cumilativ FY 20	
Item	Unit	Target	Quantity	Full	Part	Completed	Partially Completed	Completed	Partially Completed	Completed	Partially Completed	Completed	Partially Completed	Completed	Partially Completed
1	2	3	4	5	6	7	8	9	10	11=(13-9)	12	13	14	15=(13-7)	16
General Mobilization	LS	-	-	-	0	90.0	00%	90.0	0%		0.000	90.0	00%	0.0	0%
Embankment Construction/Re-sectioning	Km	200.617	200.617	39.609	0	161.008	19.517	179.379	1.212	0.130	1.456	179.509	1.456	18.50	1.456
	NII	200.017	200.017	39.009	0	93.0	61%	98.4	2%	(0.01%	98.4	43%	4.8	2%
Drainage Channel Excavation/Re-excavation	Km	151.210	150.299	18.48	0	131.82	0.000	136.799	0.000	0.000	0.000	136.80	0	4.98	0.00
Drainage Channel Excavation/Re-excavation	Km	151.210	150.299	18.48	0	83.	12%	86.4	5%	(.00%	86.4	45%	3.3	4%
Duaina an Chuine Construction	Nia	38	20	0	0	38	0	38	0	0	0	38	0	0	0
Drainage Sluice Construction	No.	38	38	0	0	98.3	35%	98.9	1%	(.00%	98.9	91%	0.5	7%
		_	_	_	•	2	0	2	0	0	0	2	0	0	0
Drainage Sluice Repair	No.	2	2	0	0	95.9	90%	95.9	0%	(.00%	95.9	90%	0.0	0%
				_	•	29	0	29	0	0	0	29	0	0	0
Flushing Inlet Construction	No.	30	29	0	0	98.2	27%	98.5	9%	(.00%	98.5	59%	0.3	2%
						13	1	14	0	0	0	14	0	1	0
Flushing Inlet Repair	No.	14	14	1	0	96.3	33%	97.3	1%	(.00%	97.3	31%	0.9	8%
		10.055	10.700		•	14.166	-	18.116	-	0.000	-	18.116	-	3.95	0.00
Embankment Slope Protection Work	Km	19.966	19.766	5.600	0	82.3	34%	82.5	2%	(.00%	82.5	52%	0.1	9%
			4.95	0.100	•	4.150	-	4.25	-	0.000	-	4.250	-	0.10	0.00
River Bank Protection Work	Km	4.45	4.25	0.100	0	89.8	88%	90.0	8%	(.00%	90.0	08%	0.2	0%
Closure Dam Construction	No.	1	1	1	0	100% of the foundation & 100% Closing of the Closure works	90% Protection Work of the Closure	100% of the foundation & 100% Closing of the Closure works & 100% Protection Work of the Closure		0% of the foundation,	0% Closing of the Closure works & 1.10% Protection Work of the Closure	100% Closing		0% of the foundation, 0% Closing of the Closure works & 10% Protection Work of the Closure	

Table 3-23: Physical Works Status of Package-1 as on March, 2021



				Tubic	5 5 24.1	oluci M	ise i fiysi		is status	UTTUCK	uge i u	5 on Marc	.11, 2021				
				struction of	f Drainage	sluices				Progress	for Cons	truction of	Flushing Sl	uices			
Package No	Polder No	Number of DS	Dropped	Revised target of DS	100% Completed	Ongoing	Yet to Start	Overall Progress (%)	Sluice in operation.	Number of FS	Dropped	Revised target of FS	100% Completed	Ongoing	Yet to Start	Overall Progress (%)	Sluice in Operation
	32	8	0	8	8	0	0	100.00%	7	2	1	1	1	0	0	100.00%	1
	33	12	0	12	12	0	0	100.00%	11	12	6	6	6	0	0	100.00%	6
1	35/1	15	1	14	14	0	0	100.00%	7	16	4	12	12	0	0	100.00%	0
	35/3	4	0	4	4	0	0	100.00%	4	10	0	10	10	0	0	100.00%	10
	Total	39	1	38	38	0	0	98.91%	29	40	11	29	29	0	0	98.59%	17

Table 3-24: Polder wise Physical Works status of Package-1 as on March, 2021

		Progre	ess for R	epair of	Drainag	e Sluice	s			Progre	ss for Re	epair of F	lushing S	Sluices			
Package No	Polder No	Number of DS	Number of Dropped	Revised target of DS Repair	100% Completed	Ongoing	Yet to Start	Overall Progress (%)	Sluice in operation.	Number of FS	Number of Dropped	Revised target of FS Repair	100% Completed	Ongoing	Yet to Start	Overall Progress (%)	Sluice in operation.
	32	0	0	0	0	0	0	NA	0	19	13	6	6	0	0	100.00%	0
	33	0	0	0	0	0	0	NA	0	6	3	3	3	0	0	100.00%	0
1	35/1	2	0	2	2	0	0	95.90%	0	3	0	3	3	0	0	100.00%	0
	35/3	0	0	0	0	0	0	NA	0	2	0	2	2	0	0	100.00%	0
	Total	2	0	2	2	0	0	95.90%	0	30	16	14	14	0	0	97.31%	0

		Progre	ess for Bank P	rotection	Summany	of Slope Pro	tection Work	Progress	for Excavat	ion / Re-e	xcavation	Summ	ary of CC I	Block
			Work		Summary	or slope Fro			of Drainag	e Channel		Proc	duction Sta	tus
Package No	Polder No	Target Length (Km)	Completed Length (Km)	% Completed	Target Length (Km)	Completed Length (Km)	% (ompleted	Number of Canals	RF Target Length (Km)	Completed Length (Km)	% Completed	Target Quantity	Production Quantity	% Completed
Package 1	32	2.000	2.000	100.00%	3.30	3.300	100.00%	7	17.00	17.00	100.00%	1,918,027	1,886,840	98.37%
Package 1	33	1.300	1.300	100.00%	4.02	4.016	100.00%	13	62.83	62.83	100.00%	1,619,763	1,285,083	79.34%
Package 1	35/1	0.800	0.800	100.00%	11.75	10.100	85.96%	18	70.47	56.97	80.84%	3,628,072	2,919,991	80.48%
Package 1	35/3	0.150	0.150	100.00%	0.70	0.700	100.00%	2	0.00	0.00	NA	220,567	220,567	100.00%
	Package 1	4.250	4.250	90.08%	19.766	18.116	82.52%	40	150.299	136.799	86.45%	7,386,429	6,312,481	85.46%

		Progres	s of Const	ruction / F	le-section	ing of Em	ibankment							Par	tly Comple	ted
Package No	Polder No	Target Length (Km)	Completed Length (Km)	% Completed	New Emb. Length (Km)	Completed New Emb. Length (Km)	% Completed	Resectionin g Length (Km)	Completed Resectioning Length (Km)	% Completed	Retd. Emb. Length (Km)	Completed Retd. Emb. Length (Km)	% Completed	New Emb. Length (Km)	Resectioning Length (Km)	
Package 1	32	49.666	49.322	99.31%	0.00	0.00	NA	30.70	30.36	98.88%	18.96	18.96	100.01%	0.000	0.345	0.000
Package 1	33	49.154	43.500	88.50%	0.00	0.00	NA	44.33	38.77	87.47%	4.83	4.73	97.93%	0.000	0.000	0.474
Package 1	35/1	61.972	48.922	78.94%	0.00	0.00	NA	55.35	44.70	80.76%	6.62	4.22	63.76%	0.000	0.000	0.527
Package 1	35/3	39.825	37.765	94.83%	0.00	0.00	NA	28.90	26.95	93.25%	10.93	10.82	98.99%	0.000	0.000	0.110
	Package 1	200.617	179.509	98.43%	0.000	0.000	NA	159.274	140.775	88.39%	41.34	38.73	93.69%	0.000	0.345	1.111

CEIP-1 Progress Report No. 71 – March 2021 Page 36 of 101



•	Polder	Location	Status of Work	Length (Km)	Starting Chainage (Km)	End Chainage (Km)	Type of Work (New/ Retd./ Resectioning)	LA Problem	LA - Current Status	Required Earthwork Quantity (Cum)	Completed Earthwork Quantity (Cum)	Required Dressing & Turfing (Sqm)	Completed Dressing and turfing (Sqm)	Completed Earthwork %	Completed Dressing and turfing %	Progress as of Mar 2021	Completed Length (km)	Partly Completed Length (km)	Remarks
Packag																			
1		Nalian	Ongoing	0.483	0.000	0.483	Resectioning	N	NA	23,228	23,228	10,272	9,500	100.00%	92.49%	99.40%	0.483	0.000	Work in Progress
2	32 32	Nalian Gunari	Ongoing Ongoing	1.393	0.483	1.876	Retired Resectioning	N	NA	63,519 29,858	63,519 29,858	29,624 13,270	25,500 11,500	100.00%	86.08% 86.66%	98.89% 98.93%	1.393	0.000	Work in Progress Work in Progress
4	32	Gunari	Ongoing	2.690	2.500	5.190	Retired	N	NA	141 764	141 764	57.207	50,500	100.00%	88.28%	99.06%	2.690	0.000	Work in Progress
5	32	Gunari	Ongoing	0.480	5.190	5.670	Resectioning	N	NA	14.075	14.075	10.208	9,187	100.00%	90.00%	99.20%	0.480	0.000	Work in Progress
6	32	Gunari	Ongoing	0.280	5.670	5.950	Retired	N	NA	15,209	15,209	5,955	5,500	100.00%	92.36%	99.39%	0.280	0.000	Work in Progress
7	32	kalabogi	Ongoing	1.300	5.950	7.250	Resectioning	N	NA	47,121	47,120	27,647	25,000	100.00%	90.43%	99.23%	1.300	0.000	Work in Progress
8	32	kalabogi	Completed	1.800	7.250	9.050	Retired	N	NA	84,911	84,911	38,280	38,280	100.00%	100.00%	100.00%	1.800	0.000	Work is Completed
9	32	Vita Bhanga	Ongoing	1.167	9.050	10.217	Resectioning	N	NA	27,523	27,523	24,818	20,000	100.00%	80.59%	98.45%	1.167	0.000	Work in Progress
10	32	Vita Bhanga Vita Bhanga &	Ongoing	0.333	10.217	10.550	Retired	N	NA	12,255	12,250	7,082	7,000	99.96%	98.84%	99.87%	0.333	0.000	Work in Progress
11	32	Joynagar	Ongoing	1.789	10.550	12.339	Resectioning	N	NA	37,410	37,410	38,046	30,000	100.00%	78.85%	98.31%	1.789	0.000	Work in Progress
12	32	Joynagar	Ongoing	0.429	12.339	12.768	Retired	N	NA	15,449	15,449	9,123		100.00%	0.00%	92.00%	0.429	0.000	Work in Progress
13	32	Joynagar	Ongoing	0.760	12.768	13.528	Resectioning	N	NA	15,933	15,933	16,163	-	100.00%	0.00%	92.00%	0.760	0.000	Work in Progress
14	32	Jaliyakhali	Ongoing	0.772	13.528	14.300	Retired	N	NA	32,299	32,299	16,418	-	100.00%	0.00%	92.00%	0.772	0.000	Work in Progress
15 16	32 32	Jaliyakhali Jaliyakhali	Ongoing	1.415	14.300	15.715	Resectioning	N	NA	26,458	26,458	30,092	30,000	100.00%	99.69%	99.98% 92.00%	1.415	0.000	Work in Progress Work in Progress
17	32	Kamarkhola	Ongoing Ongoing	1.603	16.755	18.358	Resectioning	N	NA	37.848	45,255	34.090	-	79.26%	0.00%	72.92%	1.258	0.345	Work in Progress
18	32	Kamarkhola	Ongoing	0.957	18.358	19.315	Retired	N	NA	37,848	37,999	20,352	15,000	100.00%	73.70%	97.90%	0.957	0.000	Work in Progress
19	32	Kamarkhola	Completed	0.959	19.315	20.274	Resectioning	N	NA	16,267	16,267	20,395	20,395	100.00%	100.00%	100.00%	0.959	0.000	Work is Completed
20	32	Kamarkhola Kamarkhola &	Ongoing	1.083	20.274	21.357	Retired	N	NA	40,650	40,650	23,032		100.00%	0.00%	92.00%	1.083	0.000	Work in Progress
21	32	Kalipagar	Ongoing	3.814	21.357	25.171	Resectioning	N	NA	49,814	49,814	81,111	70,000	100.00%	86.30%	98.90%	3.814	0.000	Work in Progress
22	32	Kalinagar	Ongoing	0.801	25.171	25.972	Retired	N	NA	26,259	26,250	17,035	15,000	99.97%	88.06%	99.01%	0.801	0.000	Work in Progress
23	32	Kalinagar & Sutarkhali	Ongoing	4.556	25.972	30.528	Resectioning	N	NA	68,868	68,868	96,891	80,000	100.00%	82.57%	98.61%	4.556	0.000	Work in Progress
24 25	32	Sutarkhali Sutarkhali	Ongoing Ongoing	0.144	30.528	30.672 31.249	Retired	N	NA	5,221	5,221	3,062	-	100.00%	0.00%	92.00% 92.00%	0.144	0.000	Work in Progress Work in Progress
26	32	Sutarkhali	Ongoing	0.621	31.249	31.870	Retired	N	NA	32.273	32.273	13.207	-	100.00%	0.00%	92.00%	0.621	0.000	Work in Progress
27	32	Sutarkhali	Ongoing	0.312	31.870	32.182	Resectioning	N	NA	11,679	11,679	6,635	-	100.00%	0.00%	92.00%	0.312	0.000	Work in Progress
28	32	Sutarkhali	Ongoing	0.251	32.182	32.433	Retired	N	NA	9,696	9,696	5,338	-	100.00%	0.00%	92.00%	0.251	0.000	Work in Progress
29	32	Sutarkhali	Ongoing	3.294	32.433	35.727	Resectioning	N	NA	65,968	65,968	70,052	60,000	100.00%	85.65%	98.85%	3.294	0.000	Work in Progress
30 31	32	Sutarkhali Sutarkhali	Ongoing Ongoing	0.838	35.727 36.565	36.565 38.960	Retired Resectioning	N N	NA NA	38,549 56,875	38,549 56.875	17,821	15,000	100.00% 100.00%	84.17%	98.73% 92.00%	0.838	0.000	Work in Progress Work in Progress
32	32	kalabogi	Ongoing	2.950	38.960	41.910	Retired	N	NA	134,676	134,676	62,737	-	100.00%	0.00%	92.00%	2.950	0.000	Work in Progress
33	32	kalabogi	Ongoing	1.136	41.910	43.046	Resectioning	N	NA	42,409	42,409	24,159	-	100.00%	0.00%	92.00%	1.136	0.000	Work in Progress
34	32	kalabogi	Ongoing	0.346	43.046	43.392	Retired	N	NA	15,286	15,286	7,358	-	100.00%	0.00%	92.00%	0.346	0.000	Work in Progress
35	32	kalabogi	Ongoing	1.077	43.392	44.469	Resectioning	N	NA	52,885	52,885	22,904	-	100.00%	0.00%	92.00%	1.077	0.000	Work in Progress
36 37	32	kalabogi kalabogi	Ongoing Ongoing	0.797	44.469	45.266	Retired Resectioning	N	NA	47,680	47,680	16,950	-	100.00%	0.00%	92.00% 92.00%	0.798	0.000	Work in Progress
38	32	Nalian	Ongoing	0.216	46.549	46.765	Retired	N	NA	11,062	11,062	4,594	4,000	100.00%	87.08%	98.97%	0.216	0.000	Work in Progress Work in Progress
39	32	Nalian	Ongoing	0.318	46.765	47.083	Resectioning	N	NA	9,915	9,915	6,763	-	100.00%	0.00%	92.00%	0.318	0.000	Work in Progress
40	32	Nalian	Ongoing	0.251	47.083	47.334	Retired	N	NA	15,967	15,967	5,338	5,000	100.00%	93.67%	99.49%	0.251	0.000	Work in Progress
41 42	32 32	Nalian	Ongoing Ongoing	1.361	47.334	48.695	Resectioning	N	NA	49,268	49,268	28,944	- 10.000	100.00%	0.00%	92.00%	1.361	0.000	Work in Progress Work in Progress
43	33	Banishanta	Ongoing	0.474	0.000	0.474	Retired	Y	INA	24,964	24,964	9,084	4,000	100.00%	44.03%	95.52%	0.374	0.474	Work in Progress
44	33	Banishanta	Ongoing	0.584	0.474	1.058	Resectioning	N	NA	11,192	11,192	11,192	7,000	100.00%	62.54%	97.00%	0.584	0.000	Work in Progress
45	33	Purbo dangmari	Ongoing	0.492	1.058	1.550	Retired	N	NA	9,429	9,429	9,429	4,000	100.00%	42.42%	95.39%	0.492	0.000	Work in Progress
46 47	33	Dangmari Dangmari	Completed Completed	1.290	1.550	2.840	Resectioning Retired	N	NA	24,723	24,723	24,723	24,723 8,835	100.00%	100.00% 100.00%	100.00% 100.00%	1.290	0.000	Work is Completed Work is Completed
48	33	Dangmari to khajira	Completed	5.305	3.301	8.606	Resectioning	N	NA	101,669	101,669	101,669	101,669	100.00%	100.00%	100.00%	5.305	0.000	Work is Completed
49	33	khajura	Completed	0.101	8.606	8.707	Retired	N	NA	1,936	1,936	1,936	1,936	100.00%	100.00%	100.00%	0.101	0.000	Work is Completed
50	33 33	Khajura	Completed	0.283	8.707	8.990 9.165	Resectioning	N	NA NA	5,424	5,424	5,424	5,424	100.00%	100.00%	100.00% 100.00%	0.283	0.000	Work is Completed
51 52	33	Burir Dabor Burir Dabor	Completed Completed	0.175	9.165	9.165	Retired	N	NA	3,354 35,742	3,354 35,742	3,354 35,742	3,354 35,742	100.00%	100.00% 100.00%	100.00%	0.175	0.000	Work is Completed Work is Completed
53	33	Burir Dabor	Yet to Start		11.028	11.527	Resectioning	N	NA	-			-	0.00%	0.00%	0.00%	0.000	0.000	Pavement Road.
54	33	Burir Dabor to Bon	Ongoing	2.563	11.527	14.090	Resectioning	N	NA	49,062	49,062	49,062	30,000	100.00%	61.15%	96.89%	2.563	0.000	Work in Progress
55	33	Bon lawdob to Gazirji	Completed	0.739	14.090	14.829	Retired	N	NA	14,163	14,163	14,163	14,163	100.00%	100.00%	100.00%	0.739	0.000	Work is Completed
56	33	Gazirji to Ramnagar	Completed	2.293	14.829	17.122	Resectioning	N	NA	43,945	43,945	43,945	43,945	100.00%	100.00%	100.00%	2.293	0.000	Work is Completed
57 58	33	Ramnagar Ramnagar	Completed	0.528	17.122	17.650	Retired Resectioning	N	NA	10,119	10,119	10,119	10,119	100.00% 95.88%	100.00%	100.00% 96.21%	0.528	0.000	Work is Completed Work in Progress
58	33	Thakurbari to khaqraqhat	Yet to Start		19.232	21.852	Resectioning	N	NA	31,622	30,319	31,622	31,622	0.00%	0.00%	0.00%	0.000	0.000	Pavement Road.
60	33	Dacope to Tangrarchar	Completed	4.448	21.852	26.300	Resectioning	N	NA	84,325	84,325	84,325	84,325	100.00%	100.00%	100.00%	4.448	0.000	Work is Completed
61	33	Shaheberabad(Dacop e) Shaheberabad to	Ongoing	0.730	26.300	27.030	Retired	N	NA	32,663	32,663	13,990	2,000	100.00%	14.30%	93.14%	0.730	0.000	Work in Progress
62	33	Poddargonj	Completed	1.287	27.030	28.317	Resectioning	N	NA	24,665	24,665	24,665	24,665	100.00%	100.00%	100.00%	1.287	0.000	Work is Completed
63 64	33	Poddargonj	Completed	0.224	28.317 28.541	28.541 30.845	Retired	N	NA	4,293	4,293	4,293	4,293	100.00%	100.00% 100.00%	100.00%	0.224	0.000	Work is Completed
64	33	Chunkuri Chunkuri	Completed Yet to Start	2.304	28.541	30.845	Resectioning Resectioning	N	NA	44,156	44,156	44,156	44,156	0.00%	0.00%	100.00%	2.304	0.000	Work is Completed Energy Pack LPG Gass
66	33	Chunkuri	Completed	1.052	31.300	32.352	Resectioning	N	NA	20,161	20,161	20,161	20,161	100.00%	100.00%	100.00%	1.052	0.000	Work is Completed
67	33	Chunkuri	Completed	7.413	32.352	39.765	Resectioning	N	NA	142,586	142,586	142,586	142,586	100.00%	100.00%	100.00%	7.413	0.000	Work is Completed
68	33	Chunkuri to Kutakhali Kutakhali to	Yet to Start	1.980	39.765	41.745	Resectioning	N	NA	-	-	-	-	0.00%	0.00%	0.00%	0.000	0.000	Pavement Road.
69 70	33 33	Banishanta Banishata to Banishanta	Ongoing	6.505 0.904	41.745 48.250	48.250	Resectioning	N	NA	125,529 45.000	124,667	125,529	124,667	99.31%	99.31%	99.31% 100.00%	6.505	0.000	Work in Progress Work in Progress
	55	Bazar.	Grigong	0.004			110001000			+3,000	45,500	1,323	1,324	100.0078	0.000	100.0078	0.504	0.000	

Royal HaskoningDHV Enhancing Society Together Leading Teday for Tomerrow

Table 3-25: Detailed information of Construction Status of Embankment of Package-1

CEIP-1 Progress Report No. 71 – March 2021 Page 37 of 101

#	Polder	Location	Status of Work	Length (Km)	Starting Chainage (Km)	End Chainage (Km)	Type of Work (New/ Retd./ Resectioning)	LA Problem	LA - Current Status	Required Earthwork Quantity	Completed Earthwork Quantity	Required Dressing & Turfing (Sqm)	Completed Dressing and turfing (Sqm)	Completed Earthwork %	Completed Dressing and turfing %	Progress as of Mar 2021	Completed Length (km)	Partly Completed Length (km)	Remarks
71	35/1	Fashiatola	Completed	0.750	0.000	0.750	Resectioning	N	NA	(Cum) 28.944	(Cum) 28.944	20,250	20.250	100.00%	100.00%	100.00%	0.750	0.000	Work is Completed
72	35/1	Fashiatola	Completed	1.300	0.750	2.050	Resectioning	N	NA	51,044	51,044	35,100	35,100	100.00%	100.00%	100.00%	1.300	0.000	Work is Completed
73	35/1	Fashiatola	Ongoing	0.600	2.050	2.650	Retired	N	NA	23,559	23,559	10,600	-	100.00%	0.00%	92.00%	0.600	0.000	Work in Progress
74	35/1	East Amtoli	Ongoing	1.250	2.650	3.900	Retired	N	NA	49,081	49,081	21,750	-	100.00%	0.00%	92.00%	1.250	0.000	Work in Progress
75 76	35/1 35/1	East Amtoli Kumarkhali	Ongoing Ongoing	0.300	3.900 4.200	4.200	Resectioning Resectioning	N	NA	11,779 27,485	11,779 27,485	3,300	-	100.00% 100.00%	0.00%	92.00% 92.00%	0.300	0.000	Work in Progress Work in Progress
77	35/1	Kumarkhali	Ongoing	0.250	4.900	5.150	Resectioning	N	NA	9,816	9,816	2,750	-	100.00%	0.00%	92.00%	0.250	0.000	Work in Progress
78	35/1	Kumarkhali	Ongoing	1.100	5.150	6.250	Resectioning	N	NA	43,191	43,191	27,300	-	100.00%	0.00%	92.00%	1.100	0.000	Work in Progress
79	35/1	Kumarkhali	Ongoing	0.750	6.250	7.000	Resectioning	N	NA	29,449	29,449	17,850	-	100.00%	0.00%	92.00%	0.750	0.000	Work in Progress
80 81	35/1 35/1	Khontakata Boraitola	Ongoing Ongoing	3.000 2.300	7.000	10.000	Resectioning Resectioning	N	NA NA	117,795 81,148	117,795	69,000 50,600	-	100.00%	0.00%	92.00% 92.00%	3.000 2.300	0.000	Work in Progress
82	35/1	Boraitola	Ongoing	1.700	12.300	12.300	Retired	N	NA	67.073	67.073	44,900	-	100.00%	0.00%	92.00%	1.700	0.000	Work in Progress Work in Progress
83	35/1	Boraitola	Ongoing	1.005	14.000	15.005	Resectioning	N	NA	39,652	39,652	23,115	-	100.00%	0.00%	92.00%	1.005	0.000	Work in Progress
84	35/1	Boraitola	Ongoing	0.925	15.005	15.930	Resectioning	N	NA	36,320	36,320	21,275	1,116	100.00%	5.25%	92.42%	0.925	0.000	Work in Progress
85	35/1	Rajoir	Completed	2.990	15.930	18.920	Resectioning	N	NA	188,824	188,824	88,030	88,030	100.00%	100.00%	100.00%	2.990	0.000	Work is Completed
86 87	35/1 35/1	Chal Rayenda Chal Rayenda	Completed Ongoing	1.060	18.920 19.980	19.980 20.000	Resectioning Resectioning	N	NA NA	41,621	41,621 785	32,860	32,860	100.00% 100.00%	100.00%	100.00% 92.00%	1.060 0.020	0.000	Work is Completed Work in Progress
88	35/1	Tafalbari	Ongoing	0.500	20.000	20.500	Retired	N	NA	19,632	19,632	20,500	-	100.00%	0.00%	92.00%	0.500	0.000	Work in Progress
89	35/1	Tafalbari	Ongoing	0.500	20.500	21.000	Resectioning	N	NA	19,632	19,632	14,500	-	100.00%	0.00%	92.00%	0.500	0.000	Work in Progress
90	35/1	Gabtola	Ongoing	2.500	21.000	23.500	Resectioning	N	NA	98,162	98,162	72,500	-	100.00%	0.00%	92.00%	2.500	0.000	Work in Progress
91	35/1	Gabtola	Ongoing	2.500	23.500	26.000	Retired	N	NA	98,162	84,000	84,500	-	85.57%	0.00%	78.73%	0.000	0.527	Work in Progress
92 93	35/1 35/1	Terabeka Sharankhola	Ongoing Completed	2.000	26.000 28.000	28.000 29.150	Resectioning Resectioning	N	NA NA	78,530 45,155	78,530 45,155	44,000 25,300	- 25,300	100.00% 100.00%	100.00%	92.00% 100.00%	2.000 1.150	0.000	Work in Progress Work is Completed
94	35/1	Sharankhola	Completed	1.450	29.150	30.600	Resectioning	N	NA	56,934	56,934	31,900	31,900	100.00%	100.00%	100.00%	1.450	0.000	Work is Completed
95	35/1	Sharankhola	Completed	2.100	30.600	32.700	Resectioning	N	NA	29,900	29,900	46,200	46,200	100.00%	100.00%	100.00%	2.100	0.000	Work is Completed
96	35/1	Sonatala	Completed	2.300	32.700	35.000	Resectioning	N	NA	90,309	90,309	50,600	50,600	100.00%	100.00%	100.00%	2.300	0.000	Work is Completed
97	35/1	Sonatala	Completed	1.500	35.000	36.500	Resectioning	N	NA	25,500	25,500	33,000	33,000	100.00%	100.00%	100.00%	1.500	0.000	Work is Completed
98 99	35/1 35/1	Sonatala Rasulpur	Completed Completed	2.000	36.500 38.500	38.500 39.350	Resectioning Resectioning	N	NA	41,742 33,536	41,742 33,536	44,000	44,000	100.00% 100.00%	100.00% 100.00%	100.00% 100.00%	2.000 0.850	0.000	Work is Completed Work is Completed
100	35/1	Rasulpur	Completed	3.110	39.350	42.460	Resectioning	N	NA	79.630	79.630	68,420	68,420	100.00%	100.00%	100.00%	3.110	0.000	Work is Completed
101	35/1	Rajaour	Ongoing	1.450	42.460	43.910	Resectioning	N	NA	56,934	56,900	31,900	31,900	99.94%	100.00%	99.95%	1.450	0.000	Work in Progress
102	35/1	Rajaour	Completed	0.140	43.910	44.050	Resectioning	N	NA	5,497	5,497	3,080	3,080	100.00%	100.00%	100.00%	0.140	0.000	Work is Completed
103	35/1	Rajaour	Completed	6.050	44.050	50.100	Resectioning	N	NA	220,870	220,870	133,100	133,100	100.00%	100.00%	100.00%	6.050	0.000	Work is Completed
104 105	35/1 35/1	Dhansagor Dhansagor	Completed Yet to Start	1.150	50.100 51.250	51.250 60.900	Resectioning Resectioning	N	NA NA	45,155	45,155	25,300	25,300	100.00%	100.00%	100.00% 0.00%	1.150 0.000	0.000	Work is Completed Pavement Road
105	35/1	Sannashi	Yet to Start	1.000	60.900	61.900	Resectioning	N	NA	35,509	-	19,800	-	0.00%	0.00%	0.00%	0.000	0.000	Pavement Road.
107	35/1	Sannashi	Ongoing	0.072	61.900	61.972	Retired	N	NA	8,476	8,476	4,128	-	100.00%	0.00%	92.00%	0.172	0.000	Work in Progress
108	35/3	Molliker ber	Completed	0.140	0.000	0.140	Resectioning	N	NA	4,724	4,724	3,046	3,046	100.00%	100.00%	100.00%	0.140	0.000	Work is Completed
109 110	35/3	Molliker ber	Ongoing Completed	0.340	0.140	0.480	Retired	N	NA	15,311	7.534	7,398	7,000	100.00%	94.62% 100.00%	99.57%	0.340	0.000	Work in Progress
110	35/3 35/3	Molliker ber Molliker ber	Completed	0.285	0.480	0.765	Resectioning Retired	N	NA	7,534	16.049	6,202	8,160	100.00%	100.00%	100.00% 100.00%	0.285	0.000	Work is Completed Work is Completed
112	35/3	Molliker ber	Ongoing	1.405	1.140	2.545	Resectioning	N	NA	53,284	53,284	30,573	20,000	100.00%	65.42%	97.23%	1.405	0.000	Work in Progress
113	35/3	Molliker ber	Ongoing	1.095	2.545	3.640	Retired	N	NA	51,415	51,414	23,827	22,000	100.00%	92.33%	99.38%	1.095	0.000	Work in Progress
114	35/3	Molliker ber	Ongoing	1.330	3.640	4.970	Resectioning	N	NA	39,093	39,093	28,941	27,000	100.00%	93.29%	99.46%	1.330	0.000	Work in Progress
115	35/3	Molliker ber	Ongoing	0.100	4.970	5.070	Retired	N	NA	4,433	4,433	2,176	2,000	100.00%	91.91%	99.35%	0.100	0.000	Work in Progress
116 117	35/3 35/3	Bashbaria Bashbaria	Ongoing Ongoing	1.715	5.070 6.785	6.785 9.300	Resectioning Retired	N	NA NA	49,997 122,038	49,997	37,318 54,726	36,000 48,000	100.00% 98.33%	96.47% 87.71%	99.72% 97.48%	1.715 2.405	0.000	Work in Progress Work in Progress
118	35/3	Panchamala	Ongoing	0.320	9.300	9.620	Resectioning	N	NA	7,225	7,225	6,963	6,900	100.00%	99.09%	99.93%	0.320	0.000	Work in Progress
119	35/3	Panchamala	Ongoing	0.980	9.620	10.600	Retired	N	NA	49,393	49,393	21,325	20,000	100.00%	93.79%	99.50%	0.980	0.000	Work in Progress
120	35/3	Panchamala	Ongoing	1.900	10.600	12.500	Resectioning	N	NA	59,564	59,564	41,344	40,000	100.00%	96.75%	99.74%	1.900	0.000	Work in Progress
121	35/3	Radhaballov	Ongoing	1.365	12.500	13.865	Retired	N	NA	72,119	72,119	29,702	25,000	100.00%	84.17%	98.73%	1.365	0.000	Work in Progress
122 123	35/3 35/3	Radhaballov Radhaballov	Ongoing Ongoing	0.105	13.865 13.970	13.970 14.135	Resectioning Retired	N	NA NA	2,982 5,945	2,982 5,945	2,285 3,590	2,000	100.00% 100.00%	87.54% 50.13%	99.00% 96.01%	0.105	0.000	Work in Progress Work in Progress
12.3	35/3	Radhaballov	Ongoing	1.165	14.135	15.300	Resectioning	N	NA	45,703	45,703	25,350	1,000	100.00%	3.94%	92.32%	1.165	0.000	Work in Progress
125	35/3	Karapara	Ongoing	0.270	15.300	15.570	Retired	N	NA	17,381	17,381	5,875	2,550	100.00%	43.40%	95.47%	0.270	0.000	Work in Progress
126	35/3	Karapara	Ongoing	3.770	15.570	19.340	Resectioning	N	NA	136,405	136,404	82,035	5,000	100.00%	6.09%	92.49%	3.770	0.000	Work in Progress
127 128	35/3	Dema	Ongoing	0.440	19.340 19.780	19.780 29.100	Retired	N	NA NA	10,560 306,596	10,560	9,574 202.803	8,050	100.00%	84.08% 96.15%	98.73% 99.69%	0.440	0.000	Work in Progress
128	35/3 35/3	Khegraghat	Ongoing Ongoing	9.320 1.160	19.780 29.100	30.260	Resectioning Retired	N	NA NA	306,596 53,605	306,596	202,803	21,000	100.00%	96.15% 83.20%	99.69% 98.66%	9.320 1.160	0.000	Work in Progress Work in Progress
130	35/3	Dema	Ongoing	3.950	30.260	34.210	Resectioning	N	NA	110,694	109,600	87,040	80,000	99.01%	91.91%	98.44%	3.950	0.000	Work in Progress
131	35/3	Molliker ber	Yet to Start	1.950	34.210	36.160	Resectioning	N	NA	-	-	-	-	0.00%	0.00%	0.00%	0.000	0.000	Work not Required.
132	35/3	Molliker ber	Ongoing	1.220	36.160	37.380	Retired	N	NA	55,196	55,196	26,547	24,000	100.00%	90.41%	99.23%	1.220	0.000	Work in Progress
133	35/3	Molliker ber	Ongoing	0.020	37.380	37.400	Resectioning	N	NA	845	845	435	400	100.00%	91.91%	99.35%	0.020	0.000	Work in Progress
134 135	35/3	Molliker ber Molliker ber	Ongoing Ongoing	0.430	37.400 37.830	37.830 38.565	Retired	N	NA	20,042	20,042	9,357	9,000	100.00%	96.19% 93.79%	99.69% 99.50%	0.430	0.000	Work in Progress
135	35/3	Molliker ber	Ongoing	0.735	37.830	38.565	Retired	N	NA	22.108	22,108	10,336	9,000	100.00%	93.79% 87.07%	99.50% 98.97%	0.735	0.000	Work in Progress Work in Progress
137	35/3	Molliker ber	Ongoing	0.785	39.040	39.825	Resectioning	N	NA	21,453	21,453	17,082	15,500	100.00%	90.74%	99.26%	0.785	0.000	Work in Progress

CEIP-1 Progress Report No. 71 – March 2021

Page 38 of 101



Table 3-26: Detailed information of Construction Status of Drainage Channel of Package-1

#	Polder	Name of Khal	Status of Work	Length (Km)	Completed Length (km)	Required Quantity (Cum)	Achieved Quantity (Cum)	Status as of March 2021	Remarks
Package	e 1								
1	32	Charar (DS-1)	Completed	1.470	1.470	20,240.00	20,240.00	100.00%	Work completed.
2	32	Hatkhola (DS-2)	Completed	3.321	3.321	44,046.00	44,046.00	100.00%	Work completed.
3	32	Para (DS-3)	Completed	4.313	4.313	30,711.00	30,711.00	100.00%	Work completed.
4	32	Kayratoli (DS-7)	Completed	3.116	3.116	25,240.00	25,240.00	100.00%	Work completed.
5	32	Clozarer (DS-8)	Completed	1.783	1.783	22,915.00	22,915.00	100.00%	Work completed.
6	32	Jaliakhali (DS-16)	Completed	3.000	3.000	8,019.15	8,019.15	100.00%	Work completed.
12	33	Bojan, DS 1	Completed	2.156	2.156	53,571.00	53,571.00	100.00%	Work completed.
9	33	Khejura, DS 2	Completed	5.500	5.500	39,452.00	39,452.00	100.00%	Work completed.
13	33	Borobage, DS 3	Completed	7.500	7.500	28,241.00	28,241.00	100.00%	Work completed.
14	33	Bolder, DS 4	Completed	0.975	0.975	18,618.00	18,618.00	100.00%	Work completed.
8	33	Chara, DS 5	Completed	10.000	10.000	89,475.00	89,475.00	100.00%	Work completed.
15	33	Dhopadi, DS 6	Completed	4.073	4.073	61,069.00	61,069.00	100.00%	Work completed.
16	33	Dacope, DS 7	Completed	3.950	3.950	115,279.00	115,279.00	100.00%	Work completed.
7	33	Bajua, DS 9	Completed	8.890	8.890	51,558.00	51,558.00	100.00%	Work completed.
11	33	Pachin Baju, DS 10	Completed	8.500	8.500	630.00	630.00	100.00%	Work completed.
10	33	Khuntakhali, DS 11	Completed	4.350	4.350	43,945.00	43,945.00	100.00%	Work completed.
17	33	Borobaker, DS 13	Completed	5.616	5.616	34,205.00	34,205.00	100.00%	Work completed.
18	33	Kata, FS 9	Completed	1.320	1.320	31,744.00	31,744.00	100.00%	Work completed.
19	35/1	Terabeka,DS-08(Khal-01)	Completed	2.505	2.505	18,304.00	18,304.00	100.00%	Work Completed
20	35/1	Rayenda,DS-04(Khal-20)	Completed	9.500	9.500	81,985.00	81,985.00	100.00%	Work Completed
21	35/1	Satgharer, DS-18(Khal-02)	Yet to Start	1.000	0.000	9,365.00	-	0.00%	Not yet started
22	35/1	Gabtota,DS-07(Khal-04)	Completed	2.000	2.000	10,575.00	10,575.00	100.00%	Work Completed
23	35/1	Tafalbari(Khal-06),DS-06	Completed	6.197	6.197	44,382.00	44,383.00	100.00%	Work Completed
24	35/1	Sonatola(Khal-11),DS-10	Completed	2.500	2.500	14,468.00	14,468.00	100.00%	Work Completed
25	35/1	Jheelbonia(Khal-19),DS-05	Completed	5.730	5.730	38,856.00	38,856.00	100.00%	Work Completed
26	35/1	Thanar(Khal-42),DS-11	Completed	3.511	3.511	70,562.00	70,562.00	100.00%	Work Completed
27	35/1	Khunta kata(Khal-61),DS-03	Completed	3.500	3.500	454.50	455.00	100.00%	Work Completed
28	35/1	Kumarkhali(Khal-64),DS-02	Yet to Start	12.500	0.000	196,165.00	-	0.00%	Not yet started
29	35/1	Sannashir(Khal-73),DS-01	Completed	1.500	1.500	11,825.00	11,825.00	100.00%	Work Completed
30	35/1	Andaria(Khal-75),DS-15	Completed	2.075	2.075	32,662.00	32,662.00	100.00%	Work Completed
31	35/1	Kabirajer(Khal-79),DS-13	Completed			Work Completed			
32	35/1	Rajapur(Khal-81),DS-12	Completed	3.730	3.730	77,690.00 77,690.00 100.00% Work Comp		Work Completed	
33	35/1	Khajurbaria(Khal-90),DS-17	Completed	5.500	5.500	75,241.00	75,241.00	100.00%	Work Completed
34	35/1	Rathiar(Khal-84),DS-16	Completed	4.625	4.625	69,186.00	69,186.00	100.00%	Work Completed
35	35/1	Fajajipara(Khal-76),DS-14	Completed	0.942	0.942	7,695.00	7,695.00	100.00%	Work Completed
36	35/3	Care Khal	Dropped	0.000	0.000	-	-	NA	Not required hence it is drop.
		Total		150.299	136.799	1,517,116.65	1,311,588.15		

Dev Con Leading Teday for Tomorrow



Page 39 of 101

Table 3-27: Detailed information of Construction Status of Drainage Sluices of Package-1

#	Polder	Sluice Name	Dropped/ Not Dropped	LA Problem	LA - Current Status	Preparation cofferdam- excavation- dewatering	Foundation sand piling - Sheet Piles	Structure - Concreting Work	Installation CC block placing - Gate	Weighted % progress Mar 2021)	Remarks	
Drair	nage Sluid	ce										
1	32	DS-1	Completed	N	NA	100%	100%	100%	100%	100%	Sluice in operation.	
2	32	DS-2	Completed	N	NA	100%	100%	100%	100%	100%	Sluice in operation.	
3	32	DS-7	Completed	N	NA	100%	100%	100%	100%	100%	Gate Installed.	
4	32	DS-8	Completed	N	NA	100%	100%	100%	100%	100%	Sluice in operation.	
5	32	DS-9	Completed	N	NA	100%	100%	100%	100%	100%	Sluice in operation.	
6	32	DS-10	Completed	N	NA	100%	100%	100%	100%	100%	Sluice in operation.	
7	32	DS-11	Completed	N	NA	100%	100%	100%	100%	100%	Sluice in operation.	
8	32	DS-16	Completed	N	NA	100%	100%	100%	100%	100%	Sluice in operation.	
9	33	DS-1	Completed	N	NA	100%	100%	100%	100%	100%	Sluice in operation.	
10	33	DS-2	Completed	N	NA	100%	100%	100%	100%	100%	Sluice in operation.	
11	33	DS-3	Completed	N	NA	100%	100%	100%	100%	100%	Sluice in operation.	
12	33	DS-4	Completed	N	NA	100%	100%	100%	100%	100%	Sluice in operation.	
13	33	DS-6	Completed	N	NA	100%	100%	100%	100%	100%	Sluice in operation.	
14	33	DS-7	Completed	N	NA	100%	100%	100%	100%	100%	Sluice in operation.	
15	33	DS-8	Completed	N	NA	100%	100%	100%	100%	100%	Sluice in operation.	
16	33	DS-9	Completed	N	NA	100%	100%	100%	100%	100%	Sluice in operation.	
17	33	DS-10	Completed	N	NA	100%	100%	100%	100%	100%	Gate and hoisting system not yet installed as per revised design	
18	33	DS-11	Completed	N	NA	100%	100%	100%	100%	100%	Sluice in operation.	
19	33	DS-12	Completed	N	NA	100%	100%	100%	100%	100%	Sluice in operation.	
20	33	DS-13	Completed	N	NA	100%	100%	100%	100%	100%	Sluice in operation.	
21	35/1	DS-1	Completed	<u>N</u>	NA	100%	100%	100%	100%	100%	Gate and hoisting system not yet installed as per revised design	
22	35/1	DS-2	Completed	<u>N</u>	NA	100%	100%	100%	100%	100%	Sluice in operation.	
23	35/1	DS-4	Completed	<u>N</u>	NA	100%	100%	100%	100%	100%	Sluice in operation.	
24	35/1	DS-5	Completed	N	NA	100%	100%	100%	100%	100%	Sluice in operation.	
25	35/1	DS-6	Completed	N	NA	100%	100%	100%	100%	100%	Sluice in operation.	
26	35/1	DS-7	Completed	N	NA	100%	100%	100%	100%	100%	Gate and hoisting system not yet installed as per revised design	
27	35/1	DS-8	Completed	N	NA	100%	100%	100%	100%	100%	Sluice in operation.	
28	35/1	DS-11	Completed	<u>N</u>	NA	100%	100%	100%	100%	100%	Gate and hoisting system not yet installed as per revised design	
29	35/1	DS-12	Completed	N	NA	100%	100%	100%	100%	100%	Sluice in operation.	
30	35/1	DS-13	Completed	N	NA	100%	100%	100%	100%	100%	Sluice in operation.	
31	35/1	DS-14	Completed	N	NA	100%	100%	100%	100%	100%	Gate and hoisting system not yet installed as per revised design	
32	35/1	DS-15	Completed	N	NA	100%	100%	100%	100%	100%	Gate and hoisting system not yet installed as per revised design	
33	35/1	DS-16	Completed	N	NA	100%	100%	100%	100%	100%	Gate and hoisting system not yet installed as per revised design	
34	35/1	DS-17	Completed	N	NA	100%	100%	100%	100%	100%	Gate and hoisting system not yet installed as per revised design	
35	35/1	DS-18	Dropped	N	NA					0%	DS-18, Suspended due to vulnerable situation of Baleshor River from	
36	35/3	DS-1	Completed	N	NA	100%	100%	100%	100%	100%	Sluice in operation.	
37	35/3	DS-2	Completed	<u>N</u>	NA	100%	100%	100%	100%	100%	Sluice in operation.	
38	35/3	DS-3	Completed	N	NA	100%	100%	100%	100%	100%	Sluice in operation.	
39	35/3	DS-4	Completed	N	NA	100%	100%	100%	100%	100%	Sluice in operation.	

CEIP-1 Progress Report No. 71 – March 2021



Page 40 of 101

Table 3-28: Detailed Information of Construction Status of Flushing Sluices of Package-1

#	Polder	Sluice Name	Dropped/ Not Dropped	LA Problem	LA - Current Status	Preparation cofferdam- excavation- dewatering	Foundation sand piling - Sheet Piles	Structure - Concreting Work	Installation CC block placing - Gate	Weighted % progress Mar 2021)	Remarks		
Flush	ing Sluice	9											
1	32	FS-3	Dropped	Y						0%	Dropped as local chairman does not allow to construct the FS-3 .		
2	32	D-10	Completed	N	NA	100%	100%	100%	100%	100%	Sluice in operation.		
3	33	FS-1	Dropped	N	NA					0%	Dropped due to Court Case		
4	33	FS-3	Dropped	Y						0%	Dropped as adjacent DS-3 will serve the purpose		
5	33	FS-5	Completed	N	NA	100%	100%	100%	100%	100%	Sluice in operation.		
6	33	FS-6	Completed	N	NA	100%	100%	100%	100%	100%	Sluice in operation.		
7	33	FS-8	Completed	N	NA	100%	100%	100%	100%	100%	Sluice in operation.		
8	33	FS-9	Completed	N	NA	100%	100%	100%	100%	100%	Sluice in operation.		
9	33	FS-10	Dropped	Y						0%	Dropped due to Land Problem.		
10	33	FS-11	Completed	N	NA	100%	100%	100%	100%	100%	Sluice in operation.		
11	33	FS-14	Dropped	Y						0%	Dropped due to Land Problem for excavation of diversion channel		
12	33	FS-15	Dropped	N	NA					0%	Structure is good condition, converted to repair. Design data submitted		
											for repair work.		
13	33	FS-17	Completed	N	NA	100%	100%	100%	100%	100%	Sluice in operation.		
14	33	FS-19	Dropped						(0%	Dropped due to Land Problem .		
15	35/1	FS-1	Completed	N	NA	100%	100%	100%	100%	100%	Gate and hoisting system not yet installed		
16	35/1	FS-2	Completed	N	NA	100%	100%	100%	100%	100%	Gate and hoisting system not yet installed		
17	35/1	FS-4	Completed	N	NA	100%	100%	100%	100%	100%	Gate and hoisting system not yet installed		
18	35/1	FS-5	Completed	N	NA	100%	100%	100%	100%	100%	Gate and hoisting system not yet installed		
19	35/1	FS-6	Dropped	Y		4000/	4000/	40.00/	40.00/	0%	Dropped due to Land Problem for excavation of diversion channel		
20	35/1	FS-7	Completed	N	NA	100%	100%	100%	100%	100%	Gate and hoisting system not yet installed		
21	35/1	FS-12	Completed	N	NA	100%	100%	100%	100%	100%	Gate and hoisting system not yet installed		
22	35/1	FS-13	Completed	N	NA	100%	100%	100%	100%	100%	Gate and hoisting system not yet installed		
23	35/1	FS-14	Dropped	Y						0%	Dropped due to Land Problem for excavation of diversion channel		
24	35/1	FS-15	Dropped	Y	NIA	10.00/	10.00/	10.09/	10.00/	0%	Dropped due to Land Problem for excavation of diversion channel		
25 26	35/1	FS-16 FS-17	Completed Completed	N N	NA NA	100% 100%	100% 100%	100% 100%	100% 100%	100% 100%	Gate and hoisting system not yet installed		
20	35/1 35/1	FS-17 FS-18	Completed	N	NA	100%	100%	100%	100%	100%	Gate and hoisting system not yet installed		
27	35/1	FS-10 FS-19	Completed	N	NA	100%	100%	100%	100%	100%	Gate and hoisting system not yet installed Gate and hoisting system not yet installed		
29	35/1	FS-21	Dropped	Ŷ		10070	10070	10070	10010	0%	The local farmer and UP Member demanded new sluice by their letter dated 10.12.2018 to EE & DRE,CEIP-1.Land issues for diversion channel at R/S needs to be solved & decision of compenent authority needs for next step of construction of FS-21.Instruction from Dhaka office that FS-21 needs to be constructed.BWDB land to be identified by Resettlement team.		
30	35/1	FS-22	Completed	N	NA	100%	100%	100%	100%	100%	Gate and hoisting system not yet installed.		
31	35/1	FS-23	Dropped	Y						0%	Dropped due to Land Problem for excavation of diversion channel		
32	35/3	FS-1	Completed	N	NA	100%	100%	100%	100%	100%	Sluice in operation.		
33	35/3	FS-3	Completed	N	NA	100%	100%	100%	100%	100%	Sluice in operation.		
34	35/3	FS-4	Completed	N	NA	100%	100%	100%	100%	100%	Sluice in operation.		
35	35/3	FS-5	Completed	N	NA	100%	100%	100%	100%	100%	Sluice in operation.		
36	35/3	FS-6	Completed	N	NA	100%	100%	100%	100%	100%	Sluice in operation.		
37	35/3	FS-8	Completed	N	NA	100%	100%	100%	100%	100%	Sluice in operation.		
38	35/3	FS-9	Completed	N	NA	100%	100%	100%	100%	100%	Sluice in operation.		
39	35/3	FS-10	Completed	N	NA	100%	100%	100%	100%	100%	Sluice in operation.		
40	35/3	FS-13	Completed	N	NA	100%	100%	100%	100%	100%	Sluice in operation.		
41	35/3	FS-14	Completed	N	NA	100%	100%	100%	100%	100%	Sluice in operation.		

DevCon Leading Teday for Tomerrow

Royal HaskoningDHV

Table 3-29: Detailed Information of Repair of Drainage & Flushing Sluices of Package-1

#	Type of HS	Package	Polder	Sluice Name	Status (Dropped/ Not Dropped)	LA Problem	LA - Current Status	Preparation cofferdam- excavation- dewatering	Foundation sand piling - Sheet Piles	Structure - Concreting Work	Installation CC block placing - Gate	Weighted % progress Mar 2021)	Remarks
Drai	nage Slui	ice						<u>_</u>					
1 2	DS DS	1 1	35/1 35/1	DS-03 DS-10	Completed Completed	N N	NA NA	100% 100%	100% 100%	100% 100%	100% 100%	100% 100%	work completed work completed
Flus	hing Slui	ce										_	
1	FS	1	32	FS-01	Completed	Ν	NA	100%	100%	100%	100%	100%	Sluice in oparetion
2	FS	1	32	FFDFB-01	Completed	Ν	NA	100%	100%	100%	100%	100%	work completed
3	FS	1	32	FFDFM-01	Completed	Ν	NA	100%	100%	100%	100%	100%	work completed
4	FS	1	32	FFDFR-01	Dropped							NA	No need to repair. (FFDFR-01)
5	FS	1	32	FM-08	Completed	Ν	NA	100%	100%	100%	100%	100%	work completed
6	FS	1	32	FS-04	Dropped							NA	Sluice not repairable.(FS-04)
7	FS	1	32	FM-09	Completed	Ν	NA	100%	100%	100%	100%	100%	work completed
8	FS	1	32	FM-10	Completed	Ν	NA	100%	100%	100%	100%	100%	work in progress.
9	FS	1	32	FM-12	Dropped							NA	No need to repair
10	FS	1	32	FM-01	Dropped							NA	No need to repair
11	FS	1	32	FM-02	Dropped							NA	Sluice is not used any more.
12	FS	1	32	FM-07	Dropped							NA	No to need repair, connected with private pond
13	FS	1	32	FM-11	Dropped							NA	No to need repair, connected with private pond
14	FS	1	32	FO-02	Dropped							NA	Abandoned as outside the retired embankment
15	FS	1	32	FO-03	Dropped							NA	No repair needed
16	FS	1	32	FO-04	Dropped							NA	Abandoned as outside the retired embankment
17	FS	1	32	FO-05	Dropped							NA	Abandoned as outside the retired embankment
18	FS	1	32	FO-06	Dropped							NA	Abandoned as outside the retired embankment
19	FS	1	32	FH-9	Dropped							NA	Engulfed by river erosion
20	FS	1	33	FS-02	Dropped							NA	Private structure, no repair needed
21	FS	1	33	FS-12	Dropped							NA	Private structure, no repair needed
22	FS	1	33	FS-13	Completed	Ν	NA	100%	100%	100%	100%	100%	work completed
23	FS	1	33	FS-15	Completed	Ν	NA	100%	100%	100%	100%	100%	work completed
24	FS	1	33	FS-16	Completed	Ν	NA	100%	100%	100%	100%	100%	work completed
25	FS	1	33	FS-18	Dropped							NA	Private structure, no repair needed
26	FS	1	35/1	FS-03	Completed	Ν	NA	100%	100%	100%	100%	100%	work completed
27	FS	1	35/1	FS-10	Completed	Ν	NA	100%	100%	100%	100%	100%	work completed
28	FS	1	35/1	FS-20	Completed	Ν	NA	100%	100%	100%	100%	100%	work completed
29	FS	1	35/3	FS-02	Completed	Ν	NA	100%	100%	100%	100%	100%	work completed
30	FS	1	35/3	FS-07	Completed	N	NA	100%	100%	100%	100%	100%	work completed



Table 3-30: Detailed Information of Slope Protection Works of Package-1

											5 -			
#	Polder #	Length (Km)	LA Problem	LA - Current Status	Status of Work	Starting Chainage (Km)	End Chainage (Km)	Mobilization	Production of CC Blocks	Placing of CC block	Other related work	Completed Length (km)	Status as of March 2021	Remarks
ackage 1								3%	77%	7%	13%			
1	32	0.700	Ν	NA	Completed	4.80	5.50	100%	100%	100%	100%	0.700	100%	Work is Completed
2	32	0.600	N	NA	Completed	7.10	7.70	100%	100%	100%	100%	0.600	100%	Work is Completed
3	32	1.000	N	NA	Completed	9.00	10.00	100%	100%	100%	100%	1.000	100%	Work is Completed
4	32	1.000	N	NA	Completed	15.00	16.00	100%	100%	100%	100%	1.000	100%	Work is Completed
5	33	0.100	N	NA	Completed	28.50	28.60	100%	100%	100%	100%	0.100	100%	Work is Completed
6	33	2.199	N	NA	Completed	41.74	43.93	100%	100%	100%	100%	2.199	100%	Work is Completed
7	33	0.042	Ν	NA	Completed	44.03	44.07	100%	100%	100%	100%	0.042	100%	Work is Completed
8	33	0.110	N	NA	Completed	45.00	45.11	100%	100%	100%	100%	0.110	100%	Work is Completed
9	33	0.165	Ν	NA	Completed	45.30	45.47	100%	100%	100%	100%	0.165	100%	Work is Completed
9	33	0.100	N	NA	Completed	45.47	45.57	100%	100%	100%	100%	0.100	100%	Work is Completed
9	33	1.000	Ν	NA	Completed	45.60	46.60	100%	100%	100%	100%	1.000	100%	Work is Completed
9	33	0.300	Ν	NA	Completed	47.87	48.17	100%	100%	100%	100%	0.300	100%	Work is Completed
10	35/1	1.000	Ν	NA	Completed	2.30	3.30	100%	100%	100%	100%	1.000	100%	Work Completed.
11	35/1	1.500	N	NA	Ongoing	3.80	5.30	70%	75%	75%	70%	1.000	74.20%	Work in Progress
12	35/1	0.750	N	NA	Completed	8.00	8.75	100%	100%	100%	100%	0.750	100.00%	Work is Completed
13	35/1	0.500	N	NA	Ongoing	13.20	13.70	80%	100%	70%	70%	0.350	93.40%	Work in Progress
14	35/1	3.000	N	NA	Ongoing	14.00	17.00	100%	100%	85%	90%	2.500	97.65%	Work in Progress
15	35/1	5.000	Y		Ongoing	20.50	25.50	100%	100%	90%	90%	4.500	98.00%	Work in Progress
16	35/3	0.700	N	NA	Completed	39.30	40.00	100%	100%	100%	100%	0.700	100.00%	Work is Completed
	Total	19.766										18.116		



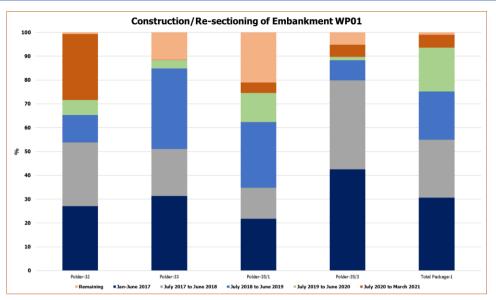
#	Polder	Length (Km)	Status of Work	Starting Chainage (Km)	End Chainage (Km)	Mobilization	Production of CC Blocks	Placing of CC block	Other related work	Completed Length (km)		Remarks
Package 1						3%	83%	6%	8%			
1	32	0.750	Completed	20.493	21.243	100%	100%	100%	100%	0.750	100.00%	Completed
2	32	0.500	Completed	25.450	25.950	100%	100%	100%	100%	0.500	100.00%	Completed
3	32	0.750	Completed	48.824	49.574	100%	100%	100%	100%	0.750	100.00%	Completed
4	33	0.200	Completed	0.000	0.200	100%	100%	100%	100%	0.200	100.00%	Completed
5	33	0.400	Completed	0.990	1.390	100%	100%	100%	100%	0.400	100.00%	Completed
6	33	0.500	Completed	17.360	17.860	100%	100%	100%	100%	0.500	100.00%	Completed
7	33	0.200	Completed	21.680	21.880	100%	100%	100%	100%	0.200	100.00%	Completed
8	;35/1	0.300	Dropped	0.300	0.600	0%	0%	0%	0%	0.000	0.0%	Shifted 200m from total 300m to km 3.30 to km 3.60 which has now become km 3.30 to km 3.80. no work is required to the receiving 100m. Design and Drawing is approved by Team Leader,CEIP-1.
9	35/1	0.800	Completed	3.300	4.100	100%	100%	100%	100%	0.800	100.00%	Completed
10	35/3	0.15	Completed	36.220	36.370	100%	100%	100%	100%	0.150	100.00%	Completed
	Total	4.250								4.250		

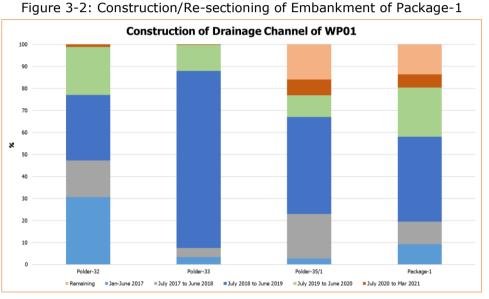
Table 3-31: Detailed Information of Bank Protection Works of Package-1

Table 3-32: Detailed Information of Construction of Closure Dam of Package-1

#	Sluice Closure Po	older	Foundation Construction of the Closure	Closing of the Closure	Protection of the Closure	Weighted % progress (31 March, 2021)	m	LA - Current Status	Remarks
Clo	osure Dam Construc	ction							
1	Nalian Closure	32	100.00%	100%	100%	100.00%	Ν	NA	Work completed.









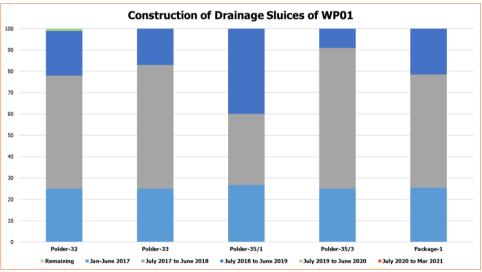
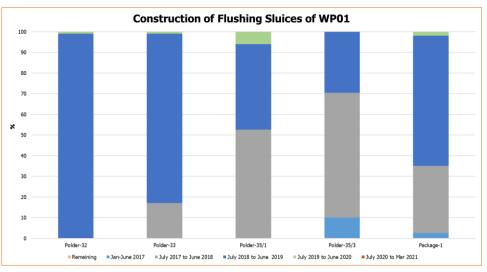


Figure 3-4: Construction of Drainage Sluices of Package-1







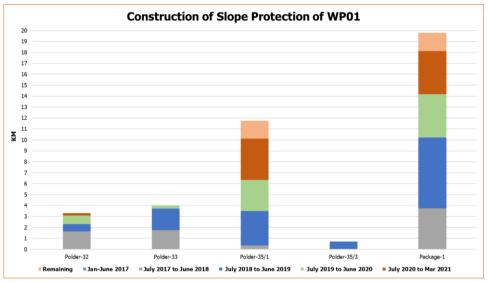


Figure 3-6: Construction of Slope Protection of Package-1

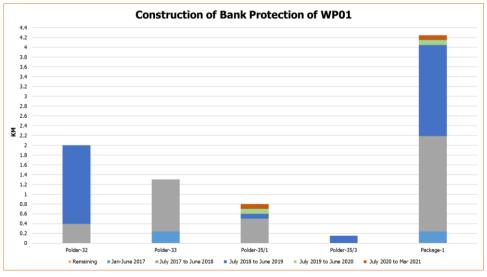


Figure 3-7: Construction of Bank Protection works of Package-1



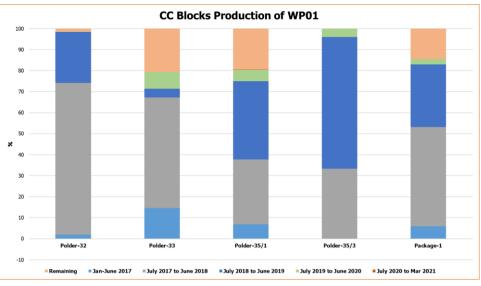


Figure 3-8: CC Blocks Production of Package-1

	Polder	Quantity as per Zero Cost	Cumulative Total		Production	n during Ma	rch 2021	ch 2021					
S.N.	Number	Variation (Upto V.O No. 04)	as of 28 Feb, 2021	40x40x40 (No)	40x40x20 (No)	30x30x30 (No)	40x40x30 (No)	Total (No)	Total as of 31 Mar, 2021				
1	32	1,918,027	1,886,840	0	0	0	0	0	1,886,840				
2	33	1,619,763	1,285,083	0	0	0	0	0	1,285,083				
2	35/1	3,628,072	2,919,991	0	0	0	0	0	2,919,991				
3	35/3	220,567	220,567	0	0	0	0	0	220,567				
	Total =	7,386,429	6,312,481	0	0	0	0	0	6,312,481				



Figure 3-9: Completed DS of Polder-32



Figure 3-10: Completed Slope Protection Works in Polder-32



Figure 3-11: Nalian Closure Dam of Polder-32 (completed)



Figure 3-12: Nalian Closure Dam of Polder-32 (completed)





Figure 3-13: Nalian Closure Dam of Polder-32



Figure 3-14: Completed DS-10 of Polder-33



Figure 3-15: DS-9 of Polder-33



Figure 3-16: DS-6 of Polder-35/3 (Completed)

Total nos. of Flushing sluice to be repaired as per contract was 30 nos. out of which 16 nos. has been dropped and those are reflected in detailed in Table 3-34 and Table 3-35 below.

SI No.	Name of Polder	Total Nos. as per Contract	Current Status	Total Dropped	Remarks
01.	Polder-32	20 nos.	6 Nos.	14 Nos.	Mostly fallen outside of the retired embankment.
02.	Polder-33	5 Nos.	3 Nos.	2 Nos.	As those were constructed by the local shrimp culture owners
03.	Polder-35/1	3 Nos.	3 Nos.	0	
04.	Polder-35/3	2 Nos.	2 Nos.	0	
	Total =	30 Nos.	14 Nos.	16 Nos.	

Table 3-34: Information regarding Repair of Flushing Sluices and Drainage Sluices

Remaining (30-16) = 14 nos. of Flushing Sluices under repair were in the program, the works of which have already been completed. Total 2 nos. of Drainage Sluices under repair were in program, the work of which have already been completed.

Table 3-35: List of Flushing Sluices Dropped from the repairing Program

Flushing Sluices	Reasons for dropping
Polder 32	
FFDFR-01	Not repairable
FS-04	Not repairable
FM-01	Not repairable
FM-02	Sluice is now in no use.
FM-07	No need to repair, connected with the private pond.
FM-11	No need to repair, connected with the private pond.
FM-12	Sluice could not be identified.

for Tomorrow

CEIP-1 Progress Report No. 71 – March 2021 Royal HaskoningDHV DevCon Page 48 of 101





Flushing Sluices	Reasons for dropping				
FO-02	Outside the Rtd. Embankment				
FO-03 Not repairable					
FO-04	Outside the Rtd. Embankment				
FO-05	Outside the Rtd. Embankment				
FO-06	Outside the Rtd. Embankment				
FH-09	Engulfed into the river due to river erosion.				
FH-18	Private structure				
Polder 33					
FS-02	Private structure, repair not needed.				
FS-18 Private structure, repair not needed.					

3.4.4 Staffing

In Table 3-36 below man power deployment for Contract Package-1 is listed and sample check has been done by the Consultants.

SI. No.	Description	Sub-	Total	Khu	ılna	Pold	er 32	Pold	er 33	Polder	35/1	Polde	r 35/3
31. NO.	Description	Ex.	Lo.	Ex.	Lo.	Ex.	Lo.	Ex.	Lo.	Ex.	Lo.	Ex.	Lo.
1	Management	4	0	1	0	1	0	1	0	1	0	1	0
2	Technical Staff	60	54	7	8	1	6	1	10	4	20	0	10
3	Operator/Driver	67	64	0	4	0	10	0	10	3	30	0	10
4	Skilled Worker	107	106	2	0	0	1	0	30	1	70	0	5
5	Common Labor	43	43	0	0	0	0	0	8	0	35	0	0
6	Logistic	6	6	0	1	0	0	0	0	0	5	0	0
	Total	287	273	10	13	2	17	2	58	9	160	1	25

Table 3-36: List of Polder-wise Manpower Deployed to the Site of Package-1

Source by Contractor

Total

3.4.5 Equipment Mobilization

56 40 28

The mobilisation of equipment for Package-1 is shown in the table below.

4

	T				Equi	ipment re	quired									Ec	wipment	already d	enloved			
Name of Polder	B.dozer/ S.F roller/ Compactor (150HP) (nos.)	Dum Truck and carry Scraper	Excavator	Concrete Mix Machine	Sand pile driving equipment	Sheet pile driving equipment	CC block manufacting machine	Batching plant	Positioning ship	Survey Vessel	Barge	Wheel Loader	B.dozer/ S.F roller/ Compactor (150HP) (nos.)	Dum Truck (Carry Scraper/ Tructor carrier	Excavator	Concrete Mix Machine/Trans it mixer	Sand pile driving equipment	Sheet pile driving equipment	CC block manufacting machine	Batching plant	Positioning ship	Survey Vessel
1	2	3	4	5	6	7	8	9	10	11	12	13	14	15	16	17	18	19	20	21	22	23
Polder- 32	6	23	13	6	4	1	2	2	1	1	6	3	1+2+0	15+5+38	9	6	4	1	2	0	1	1
Polder- 33	5	17	11	12	10	2	1	1	1	1	6	2	3+0+0	10+5+36	10	6	1	1	1	1	1	1
Polder- 35/	3 5	16	9	7	5	1	1	1	1	1	4	6	6+2+0	12+5+22	11	7	6	1	1	1	1	1
Polder- 35/	1 12	48	23	15	9	2	3	3	1	1	8	3	15+0+5	32+3+25	15	18	5	1	2	2	1	1

Table 3-37: List of Equipment

3.4.6 Finances of Contractor Package-1

Revised Tentative Forecast of Payment for FY 2020-21 for Package-W/-01 is reflected in Table 3-39.

Table 3-38: Revised Tentative forecast of Payment for FY 2020-21 of Package-1

4 24 14 25+4+5 =34 63+18+121 45 =202 45

37

IPC No.	Month of Submission	Forecast Value of IPC in BDT	Remark
IPC No.24	March ,2021	176,467,433.00	IPC No. 24 has been submitted by the Contractor with a value of BDT 176,467,433.23, which is under review by the Consultants.
IPC No.25	April,2021	250,000,000.00	
IPC No.26	May,,2021	300,000,000.00	
IPC No. 27	June,2021	360,000.000.00	
	Total=	1,086,467,433.00	

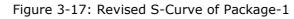


					Year		2016	2016	2017	2017	2018	2018	2019	2019	2020	2020		2020				20	21		
					- Schedu	aled	1	6	1	6	1	6	1	6	1	6	10	11	12	1	2	3	4	5	6
Bill No.	Description	Value (Taka)	Weight	Previous	This Month	To Date																			
1	General	496,465,529	6.85%	6.77%	0.00%	6.77%											397.5	0.0	0.0	0.0	0.0 96. 50%	9 , 9 , 91%	0.0 31%	100.00%	100. 00%
2	Construction/Re-sectioning of Embankment	1,448,823,605	20.00%	21.61%	0.00%	21.61%											1364.4	0.0	9,4 94%	95.10% 18.8 91.08%	18.8 91, 33%	18.8 91.60%	18.8	0.0	0.0
3	Excavation/Re-excavation of Drainage Channel	144,057,665	1.99%	1.89%	0.00%	1.89%										89.84%	90.00%	00%	0.0	0.0	0.0	0.0	0.0	0.0	0.0
4	Construction of Drainage Sluice	652,657,699	9.01%	9.78%	0.00%	9.78%								78.94%	82, 035		652.7	0.0	0.0	0.0	0.0	0.0 83	26% 0.0	0.0	0.0
5	Repairing of Drainage Sluice	8,401,731	0.12%	0.12%	0.00%	0.12%								L 79	04%	. 34% - 60	8.4	0.0	0.0	0.0	0.0	0.0	0.0	0.0	0.0
6	Construction of Flushing Inlets	375,848,420	5.19%	5.62%	0.00%	5.62%								73.	42% 73.	42%	375.8	0.0	0.0	0.0	0.0	0.0	0.0	0.0	0.0
7	Repairing of Flushing Inlets	82,361,662	1.14%	1.21%	0.00%	1.21%							65. 176 65. 1	sx/			82.4	0.0	0.0	0.0	0.0	0.0	0.0	0.0	0.0
8	Embankment Slope Protection Work	1,430,472,110	19.75%	17.89%	0.00%	17.89%								/			847.0	97.2	97.2	97.2	97.2	97.2	97.2	0.0	0.0
9	River Bank Protection Work	1,617,950,044	22.34%	20.46%	0.00%	20.46%						53. 194 - 53	19%				1491.7	42.1	48.4	42.1	0.0	0.0	0.0	0.0	0.0
10	Dismantling Work	133,991,406	1.85%	1.16%	0.26%	1.42%							47.	72%			117.9	0.0	8.0	8.0	0.0	0.0	0.0	0.0	0.0
11	Construction of closure-dam	182,925,081	2.53%	2.77%	0.00%	2.77%						43.	59%				182.9	0.0	0.0	0.0	0.0	0.0	0.0	0.0	0.0
	Sub Total	6,573,954,952	90.75%	89.30%	0.27%	89.56%											5664.9	139.3	163.1	166.1	116.0	116.0	116.0	69.0	0.0
1	Daywork (Provisional Sum)	23,712,392	0.33%	0.29%	0.00%	0.29%					30.6%														
2	Specified Provisional Sum	60,200,000	0.83%	0.86%	0.00%	0.86%						/													
3	Provisional Sum for Physical and Price Contingencies	311,245,861	4.30%	0.89%	0.00%	0.89%				21. 599	59%														
	Sub Total	395,158,253	5.46%	2.04%	0.00%	2.04%			11.45	14.	40% 16.	10%													
	Miscellenous	274,549,682	3.79%	0.00%	0.00%	0.00%		6. 87%	11.4	2															
	Grand Total	7,243,662,887.49	100%	91.33%	0.27%	91.60%	0. 005	C 6. 8	7% 4. 0 5%	2%							6451.0	127.4	153.5	156.9	101.7	101.7	101.7	49.90	0.00
Schedule	d Monthly Accomplishment						0.00%	6.87%	4.58%	10.14%	9.08%	22.52%	11.94%	13.91%	2.99%	7.81%	0.00%	1.76%	2.12%	2.17%	1.40%	1.40%	1.40%	0.69%	0.00%
Schedule	d Cumulative Accomplishment						0.00%	6.87%	11.45%	21.59%	30.67%	53.19%	65.13%	79.04%	82.03%	89.84%	90.00%	90.82%	92.94%	95.10%	96.50%	97.91%	99.31%	100.00%	100.00%
Actual M	onthly Accomplishment						0.00%	6.87%	4.58%	10.14%	9.08%	22.52%	11.94%	13.91%	1.30%	9.50%	0.00%	0.02%	0.07%	0.99%	0.25%	0.27%			
Actual Co	umulative Accomplishment						0.00%	6.87%	11.45%	21.59%	30.67%	53.19%	65.13%	79.04%	80.34%	89.84%	90.00%	90.02%	90.10%	91.08%	91.33%	91.60%			
Slippage								0.00%	0.00%	0.00%	0.00%	0.00%	0.00%	0.00%	-1.69%	0.00%	0.00%	-0.79%	-2.84%	-4.02%	-5.17%	-6.31%			
IPC NO.												upto IPC-14	IPC-16	IPC-19 &20 &21	IPC-19 &20 &21	IPC-22°IPC-23						IPC-24			
Cumulati	we Amount of IPC in BDT						0	177,948,983	291,557,115	1,042,996,392	1,166,012,146	3,157,256,554	3,456,421,462	5,318,107,799	5,318,107,799	5,854,712,598	5,854,712,598	5,854,712,598	5,854,712,598	5,854,712,598	5,854,712,598	6,031,180,031			
Current	Amount of IPC in BDT						0	177,948,983	113,608,132	751,439,277	123,015,754	1,991,244,408	299,164,908	1,861,686,337	0	536,604,799	0	0	0	0	0	176,467,433			
Cumulati	we IPC Percentage						0.00%	2.46%	4.02%	14.40%	16.10%	43.59%	47.72%	73.42%	73.42%	80.83%	80.83%	80.83%	80.83%	80.83%	80.83%	83.26%			

Legend:

SCHEDULE

ACTUAL



PAYMENT



3.4.7 Emergency Works in Package-CEIP-1/W-01

The emergency works under this Package have taken up to close the breaching of existing embankment at some vulnerable locations. The main target of these emergency works was to stop the intrusion of saline water into the Polders to save the crops. In the Contract, there was a provision for an amount under Environmental Mitigation Works (Specified Provisional Sum). After exhaustion of the above-mentioned amount to meet up the cost of the rest emergency works, the expenditures are being meet up from the Physical & Price Contingencies. The status of expenditure up to March, 2021 are shown below.

Table 3-39: Summary of Emergency works under the head of "Environmental Mitigation Works"

SI.	Name of Polder	Total Length	Total Cost Estimate (BDT)
01	Polder-32	4.187	21,314,699
02	Polder-33	1.454	8,616,598
03	Polder-35/1	0.941	7,981,316
04	Polder-35/3	1.04	2,078,530
	Total =	7.622	39,991,142

✤ Total available budget as per contract: BDT: 40,000,000

Table 3-40: Summary of Emergency works under the head of "Physical & Price Contingency"

SI. No.	Name of Polder	Total Length	Total Cost Estimate (BDT)
01	Polder-32	5.723	33,140,046
02	Polder-33	1.671	13,399,272
03	Polder-35/1	3.216	32,609,736
04	Polder-35/3	2.919	8,887,288
	Total =	13.529	88,036,342

Total available budget for Physical & Price Contingency as per contract is BDT: 300,000,000



Table 3-41: Details of Emergency Works under the head of "Environmental Mitigation Works"

SI. No.	Polder No.	Chainage From	Chainage To	Length (Km)	Name of locations	Engineer Approved Date	Estimated Cost in BDT	Head of Expenditure	FY Year
1.	Polder-32	18.840	19.960	1.120	Hatkhola	3-Mar-16	817,000.00	Environmental Mitigation Works	FY 2015-16
2.	Polder-32	7.561	7.991	0.430	Kalibari	14-Mar-16	1,307,000.00	Environmental Mitigation Works	FY 2015-16
3.	Polder-32	8.161	8.350	0.189	Kalibari	14-Mar-16	614,000.00	Environmental Mitigation Works	FY 2015-16
4.	Polder-32	8.491	8.628	0.137	Kalibari	14-Mar-16	1,009,000.00	Environmental Mitigation Works	FY 2015-16
5.	Polder-32	2.883	3.144	0.261	Gunari of Sutharkhali	20-Mar-16	972,969.00	Environmental Mitigation Works	FY 2015-16
6.	Polder-32	44.561	44.931	0.370	Sutarkhali	20-Mar-16	1,039,924.00	Environmental Mitigation Works	FY 2015-16
7.	Polder-32	12.393	12.693	0.300	Jaynagar	23-Mar-16	1,027,000.00	Environmental Mitigation Works	FY 2015-16
8.	Polder-32	16.680	16.900	0.220	Jhaliakhali of Kamarkhola	23-Mar-16	608,000.00	Environmental Mitigation Works	FY 2015-16
9.	Polder-32	18.575	18.690	0.115	Hatkhola	20-Apr-16	817,000.00	Environmental Mitigation Works	FY 2015-16
10.	Polder-32	8.140	8.217	0.077	Kalibari	22-Jan-17	256,000.00	Environmental Mitigation Works	FY 2016-17
11.	Polder-32	45.062	45.100	0.038	Shibsha River	27-Mar-17	631,551.00	Environmental Mitigation Works	FY 2016-17
12.	Polder-32	8.164	8.292	0.128	Sutarkhali	16-Apr-17	811,931.00	Environmental Mitigation Works	FY 2016-17
13.	Polder-32	19.179	19.236	0.057	Kamarkhola	24-Apr-17	460,436.32	Environmental Mitigation Works	FY 2016-17
14.	Polder-32	36.155	36.232	0.077	Sutarkhali	24-Apr-17	337,118.92	Environmental Mitigation Works	FY 2016-17
15.	Polder-32	43.118	43.147	0.029	Sutarkhali	24-Apr-17	103,342.00	Environmental Mitigation Works	FY 2016-17
16.	Polder-32	7.681	7.981	0.300	Sutarkhali	7-May-17	1,433,223.43	Environmental Mitigation Works	FY 2016-17

CEIP-1

Progress Report No. 71 – March 2021

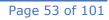


Page 52 of 101

SI. No.	Polder No.	Chainage From	Chainage To	Length (Km)	Name of locations	Engineer Approved Date	Estimated Cost in BDT	Head of Expenditure	FY Year
17.	Polder-32	44.907	44.935	0.028	Sutarkhali	11-May-17	108,959.00	Environmental Mitigation Works	FY 2016-17
18.	Polder-32	8.566	8.649	0.083	Sutarkhali	16-May-17	619,153.00	Environmental Mitigation Works	FY 2016-17
19.	Polder-32	8.030	8.160	0.130	Sutarkhali	5-Jun-17	639,091.00	Environmental Mitigation Works	FY 2016-17
20.	Polder-32	30.050	30.148	0.098	Sutarkhali	22-Jun-17	7,702,000.00	Environmental Mitigation Works	FY 2016-17
21.	Polder-33	17.447	17.547	0.100	Ramnagar	19-Jan-16	3,601,000.00	Environmental Mitigation Works	FY 2015-16
22.	Polder-33	48.800	48.875	0.075	Banisanta	15-Mar-16	1,175,520.00	Environmental Mitigation Works	FY 2016-17
23.	Polder-33	1.190	1.432	0.242	Banisanta	25-Mar-16	456,000.00	Environmental Mitigation Works	FY 2015-16
24.	Polder-33	0.130	0.280	0.150	Banisanta	2-Jun-16	386,000.00	Environmental Mitigation Works	FY 2015-16
25.	Polder-33	0.600	1.300	0.700	Banisanta	2-Jun-16	1,159,000.00	Environmental Mitigation Works	FY 2015-16
26.	Polder-33	48.800	48.875	0.075	Banisanta	15-Mar-17	1,175,520.00	Environmental Mitigation Works	FY 2016-17
27.	Polder-33	1.220	1.332	0.112	Baniashanta	25-May-17	663,558.00	Environmental Mitigation Works	FY 2016-17
28.	Polder- 35/1	63.050	63.106	0.056	Morelgonj	1-Mar-16	1,317,000.00	Environmental Mitigation Works	FY 2015-16
29.	Polder- 35/1	63.112	63.128	0.016	Same as 63.050 to 63.106	1-Mar-16	0.00	Environmental Mitigation Works	FY 2015-16
30.	Polder- 35/1	20.082	20.163	0.081	Sarankhola	1-Apr-16	100,000.00	Environmental Mitigation Works	FY 2015-16
31.	Polder- 35/1	24.430	24.500	0.070	Sarankhola	23-Apr-17	1,793,272.30	Environmental Mitigation Works	FY 2016-17
32.	Polder- 35/1	2.100	2.466	0.366	Baleswar	8-May-17	609,128.55	Environmental Mitigation Works	FY 2016-17

CEIP-1 Progress Report No. 71 – March 2021

Royal HaskoningDHV Enhancing Society Together



SI. No.	Polder No.	Chainage From	Chainage To	Length (Km)	Name of locations	Engineer Approved Date	Estimated Cost in BDT	Head of Expenditure	FY Year
33.	Polder- 35/1	24.673	24.864	0.191	Bogi	19-Jun-17	2,080,957.39	Environmental Mitigation Works	FY 2016-17
34.	Polder- 35/1	24.703	24.864	0.161	Southkhali	21-Jun-17	2,080,957.39	Environmental Mitigation Works	FY 2016-17
35.	Polder- 35/3	7.176	7.905	0.729	Panchamala of Dema	22-Mar-16	533,000.00	Environmental Mitigation Works	FY 2016-17
36.	Polder- 35/3	9.558	9.597	0.039	Panchamala of Dema	22-Mar-16	23,000.00	Environmental Mitigation Works	FY 2016-17
37.	Polder- 35/3	9.815	9.887	0.072	Panchamala of Dema	22-Mar-16	34,000.00	Environmental Mitigation Works	FY 2016-17
38.	Polder- 35/3	29.865	29.965	0.100	Radhaballab	27-Mar-16	1,070,000.00	Environmental Mitigation Works	FY 2015-16
39.	Polder- 35/3	3.394	3.494	0.100	MollikerBer	27-Apr-17	418,530.02	Environmental Mitigation Works	FY 2016-17
Total				7.662			39,991,142		



SI.No.	Polder No.	Chainage From	Chainage To	Length (Km)	Name of locations	Engineer Approved Date	Estimated Cost in BDT	Head of Expenditure	FY Year
1.	Polder-32	2.805	2.850	0.045	Gunari of Sutharkhali	7-Jun-18	287,852.00	Physical & Price Contingency	FY 2017-18
2.	Polder-32	2.765	2.858	0.093	Gunari of Sutharkhali	1-Aug-18	474,946.00	Physical & Price Contingency	FY 2018-19
3.	Polder-32	3.093	3.633	0.540	Gunari of Sutharkhali	2-Aug-16	277,000.00	Physical & Price Contingency	FY 2016-17
4.	Polder-32	3.130	3.180	0.050	Gunari of Sutharkhali	11-Sep-17	317,883.95	Physical & Price Contingency	FY 2017-18
5.	Polder-32	3.103	3.241	0.138	Gunari of Sutharkhali	31-Oct-16	593,800.00	Physical & Price Contingency	FY 2016-17
6.	Polder-32	8.060	8.100	0.040	Kalibari	18-Nov-17	77,000.00	Physical & Price Contingency	FY 2018-19
7.	Polder-32	8.321	8.414	0.093	Kalibari	1-May-17	530,000.00	Physical & Price Contingency	FY 2017-18
8.	Polder-32	8.350	8.385	0.035	Kalibari	1-Dec-16	60,000.00	Physical & Price Contingency	FY 2016-17
9.	Polder-32	8.586	8.729	0.143	Kamarkhola	27-Aug-17	922,055.59	Physical & Price Contingency	FY 2017-18
10.	Polder-32	8.600	8.670	0.070	Kalibari	26-Jun-17	150,000.00	Physical & Price Contingency	FY 2017-18
11.	Polder-32	8.650	8.713	0.063	Kamarkhola	6-Jul-17	113,492.00	Physical & Price Contingency	FY 2017-18
12.	Polder-32	13.604	13.644	0.040	Sutarkhali	21-Aug-17	311,091.06	Physical & Price Contingency	FY 2017-18
13.	Polder-32	16.078	16.326	0.248	Jhaliakhali of Kamarkhola	25-Jul-17	1,181,802.00	Physical & Price Contingency	FY 2017-18
14.	Polder-32	16.030	16.300	0.270	Jhaliakhali of Kamarkhola	25-Mar-18	1,033,085.00	Physical & Price Contingency	FY 2017-18
15.	Polder-32	16.078	16.326	0.248	Jhaliakhali of Kamarkhola	28-Sep-17	1,154,217.71	Physical & Price Contingency	FY 2017-18
16.	Polder-32	16.135	16.395	0.260	Jhaliakhali of Kamarkhola	5-Jun-18	1,712,969.00	Physical & Price Contingency	FY 2017-18
17.	Polder-32	16.240	16.300	0.060	Jhaliakhali of Kamarkhola	25-May-18	30,358.00	Physical & Price Contingency	FY 2017-18
18.	Polder-32	16.298	16.525	0.227	Jaliakhali	7-May-16	1,200,000.00	Physical & Price Contingency	FY 2017-18
19.	Polder-32	16.325	16.398	0.073	Jaliakhali	18-Oct-18	706,605.00	Physical & Price Contingency	FY 2018-19
20.	Polder-32	16.514	16.639	0.125	Same amount of Ch. 16.325 to Km 16.398	18-Oct-18	0.00	Physical & Price Contingency	FY 2018-19
21.	Polder-32	16.400	16.445	0.045	Jhaliakhali of Kamarkhola	1-Aug-18	258,751.00	Physical & Price Contingency	FY 2018-19
22.	Polder-32	16.504	16.592	0.088	Jhaliakhali of Kamarkhola	4-Jun-18	539,967.00	Physical & Price Contingency	FY 2017-18

Table 3-42: Detailed of Emergency Works under the head of "Physical & Price Contingencies"

CEIP-1 Progress Report No. 71 – March 2021

Royal HaskoningDHV Enhancing Society Together Leading Today for Tomorrow Page 55 of 101

SI.No.	Polder No.	Chainage From	Chainage To	Length (Km)	Name of locations	Engineer Approved Date	Estimated Cost in BDT	Head of Expenditure	FY Year
23.	Polder-32	18.787	19.117	0.330	Hatkhola	3-May-20	1,928,199.75	Physical & Price Contingency	FY 2019-20
24.	Polder-32	19.150	19.225	0.075	Kamarkhola	5-Apr-17	40,000.00	Physical & Price Contingency	FY 2017-18
25.	Polder-32	19.165	19.265	0.100	Kamarkhola	2-Aug-16	625,000.00	Physical & Price Contingency	FY 2017-18
26.	Polder-32	19.141	19.277	0.136	Kamarkhola	22-Aug-17	122,307.32	Physical & Price Contingency	FY 2017-18
27.	Polder-32	24.759	24.859	0.100	Sharankhola	14-Nov-16	1,859,614.00	Physical & Price Contingency	FY 2017-18
28.	Polder-32	25.659	25.719	0.060	Kamarkhola	17-Nov-16	415,302.00	Physical & Price Contingency	FY 2016-17
29.	Polder-32	30.568	30.618	0.050	Sutarkhali	18-Oct-18	90,967.00	Physical & Price Contingency	FY 2018-19
30.	Polder-32	30.890	31.082	0.192	Sutarkhali	7-May-20	1,132,902.26	Physical & Price Contingency	FY 2019-20
31.	Polder-32	30.905	31.070	0.165	Sutarkhali	1-Oct-19	1,153,060.25	Physical & Price Contingency	FY 2019-20
32.	Polder-32	31.345	31.387	0.042	Sutarkhali	27-Apr-17	84,867.18	Physical & Price Contingency	FY 2017-18
33.	Polder-32	36.179	36.268	0.089	Sutarkhali	22-Jun-17	164,657.00	Physical & Price Contingency	FY 2016-17
34.	Polder-32	36.317	36.365	0.048	Sutarkhali	1-Aug-18	307,884.00	Physical & Price Contingency	FY 2018-19
35.	Polder-32	36.225	36.341	0.116	Sutarkhali	11-Aug-18	150,000.00	Physical & Price Contingency	FY 2017-18
36.	Polder-32	41.570	41.620	0.050	Sutarkhali	22-May-18	468,884.00	Physical & Price Contingency	FY 2017-18
37.	Polder-32	43.005	43.110	0.105	Thursday Bazar, Sutarkhali	9-Mar-21	6,202,295.02	Physical & Price Contingency	FY 2020-21
38.	Polder-32	43.115	43.155	0.040	Thursday Bazar, Sutarkhali	1-Aug-18	129,624.00	Physical & Price Contingency	FY 2018-19
39.	Polder-32	44.900	45.120	0.220	Sutarkhali	20-Aug-18	508,047.00	Physical & Price Contingency	FY 2018-19
40.	Polder-32	44.957	45.083	0.126	Kalabogi	1-May-16	926,000.00	Physical & Price Contingency	FY 2018-19
41.	Polder-32	44.575	44.826	0.251	Kalabogi	23-Jun-19	1,663,527.00	Physical & Price Contingency	FY 2018-19
42.	Polder-32	45.506	45.518	0.012	Kalabogi	10-May-17	32,000.00	Physical & Price Contingency	FY 2017-18
43.	Polder-32	45.620	45.860	0.240	Kalabogi	7-May-20	1,863,723.28	Physical & Price Contingency	FY 2019-20
44.	Polder-32	45.549	45.731	0.182	Sutarkhali	12-Jul-17	1,338,310.00	Physical & Price Contingency	FY 2017-18
45.	Polder-33	1.086	1.127	0.041	Banishanta	19-Sep-17	432,185.30	Physical & Price Contingency	FY 2017-18
46.	Polder-33	1.155	1.184	0.029	Same as 1.086 to 1.127	19-Sep-17	0.00	Physical & Price Contingency	FY 2017-18
47.	Polder-33	0.005	0.060	0.055	Banishanta	1-Jun-17	344,069.00	Physical & Price Contingency	FY 2016-17
48.	Polder-33	1.070	1.116	0.046	Dhangmari	25-May-17	31,798.00	Physical & Price Contingency	FY 2017-18
49.	Polder-33	1.200	1.242	0.042	Baniashanta	20-Aug-18	294,835.00	Physical & Price Contingency	FY 2018-19

CEIP-1 Progress Report No. 71 – March 2021

Royal HaskoningDHV Enhancing Society Together Leading Today for Tomerrow Page 56 of 101

SI.No.	Polder No.	Chainage From	Chainage To	Length (Km)	Name of locations	Engineer Approved Date	Estimated Cost in BDT	Head of Expenditure	FY Year
50.	Polder-33	0.235	0.280	0.045	Baniashanta	13-Aug-18	416,831.00	Physical & Price Contingency	FY 2018-19
51.	Polder-33	17.465	17.595	0.130	Ramnagar	1-Aug-16	865,000.00	Physical & Price Contingency	FY 2016-17
52.	Polder-33	21.730	21.800	0.070	Dacope	11-Aug-18	464,469.00	Physical & Price Contingency	FY 2018-19
53.	Polder-33	48.575	48.658	0.083	Banishanta	16-Aug-16	594,000.00	Physical & Price Contingency	FY 2017-18
54.	Polder-33	48.653	48.741	0.088	Banisanta	13-Aug-18	1,672,456.00	Physical & Price Contingency	FY 2018-19
55.	Polder-33	48.767	48.836	0.069	Same amount of Ch. 48.653 to 48.741	13-Aug-18	0.00	Physical & Price Contingency	FY 2018-19
56.	Polder-33	48.892	48.972	0.080	Banisanta	11-Sep-18	497,585.00	Physical & Price Contingency	FY 2018-19
57.	Polder-33	48.850	49.100	0.250	Banisanta	16-May-18	2,480,308.98	Physical & Price Contingency	FY 2017-18
58.	Polder-33	48.866	49.020	0.154	Banisanta	22-Jul-19	1,456,203.79	Physical & Price Contingency	FY 2019-20
59.	Polder-33	48.868	49.087	0.219	Banisanta	1-Aug-18	1,097,128.00	Physical & Price Contingency	FY 2018-19
60.	Polder-33	48.930	49.050	0.120	Banisanta	24-Aug-16	1,780,283.00	Physical & Price Contingency	FY 2016-17
61.	Polder-33	49.000	49.045	0.045	Banisanta	10-Oct-17	324,000.00	Physical & Price Contingency	FY 2018-19
62.	Polder-33	49.022	49.099	0.077	Banisanta	11-Oct-17	337,240.00	Physical & Price Contingency	FY 2018-19
63.	Polder-33	49.047	49.075	0.028	Banisanta	21-Sep-17	310,880.00	Physical & Price Contingency	FY 2018-19
64.	Polder-35/1	20.020	20.308	0.288	Sarankhola	1-Jul-16	2,800,000.00	Physical & Price Contingency	FY 2017-18
65.	Polder-35/1	23.812	24.014	0.202	Southkhali	24-Apr-18	394,032.65	Physical & Price Contingency	FY 2017-18
66.	Polder-35/1	23.750	23.910	0.160	Bagi	28-Jul-19	3,088,391.80	Physical & Price Contingency	FY 2019-20
67.	Polder-35/1	23.788	23.823	0.035	Southkhali	10-Jan-18	290,938.46	Physical & Price Contingency	FY 2018-19
68.	Polder-35/1	23.967	25.190	1.223	Southkhali	11-Jul-19	5,466,200.55	Physical & Price Contingency	FY 2019-20
69.	Polder-35/1	23.988	24.028	0.040	Sarankhola	24-May-18	355,507.00	Physical & Price Contingency	FY 2018-19
70.	Polder-35/1	23.988	24.028	0.040	Sarankhola	10-Jan-19	257,635.10	Physical & Price Contingency	FY 2018-19
71.	Polder-35/1	24.094	24.154	0.060	Sarankhola	10-Jan-19	535,364.22	Physical & Price Contingency	FY 2018-19
72.	Polder-35/1	24.252	24.329	0.077	Southkhali	29-Jul-18	1,961,705.54	Physical & Price Contingency	FY 2018-19
73.	Polder-35/1	24.273	24.340	0.067	Southkhali	27-Nov-17	1,370,419.82	Physical & Price Contingency	FY 2017-18
74.	Polder-35/1	24.400	24.457	0.057	Sarankhola	1-Aug-16	812,000.00	Physical & Price Contingency	FY 2016-17
75.	Polder-35/1	24.366	24.454	0.088	Bagi	30-Oct-17	1,372,087.83	Physical & Price Contingency	FY 2017-18

CEIP-1

Progress Report No. 71 – March 2021





SI.No.	Polder No.	Chainage From	Chainage To	Length (Km)	Name of locations	Engineer Approved Date	Estimated Cost in BDT	Head of Expenditure	FY Year
76.	Polder-35/1	24.475	24.537	0.062	Bagi	19-Sep-17	761,484.52	Physical & Price Contingency	FY 2016-17
77.	Polder-35/1	24.525	24.605	0.080	Bagi	9-May-18	1,539,821.57	Physical & Price Contingency	FY 2017-18
78.	Polder-35/1	24.594	24.666	0.072	Bagi	30-Oct-17	1,352,571.65	Physical & Price Contingency	FY 2017-18
79.	Polder-35/1	24.815	24.913	0.098	Sarankhola	12-Mar-19	2,355,290.74	Physical & Price Contingency	FY 2018-19
80.	Polder-35/1	24.528	24.598	0.070	Sarankhola	12-Mar-19	445,810.12	Physical & Price Contingency	FY 2018-19
81.	Polder-35/1	24.164	24.251	0.087	Sarankhola	16-May-18	1,847,015.74	Physical & Price Contingency	FY 2017-18
82.	Polder-35/1	23.788	23.833	0.045	Sarankhola		535,205.00	Physical & Price Contingency	FY 2018-19
83.	Polder-35/1	24.590	24.765	0.175	Southkhali	12-Sep-18	2,063,945.09	Physical & Price Contingency	FY 2018-19
84.	Polder-35/1	24.759	24.859	0.100	Southkhali	30-Nov-17	1,801,033.32	Physical & Price Contingency	FY 2017-18
85.	Polder-35/1	24.865	24.955	0.090	Southkhali	3-Dec-17	1,203,275.08	Physical & Price Contingency	FY 2017-18
86.	Polder-35/3	0.127	0.168	0.041	MollikerBer	27-Jul-16	550,000.00	Physical & Price Contingency	FY 2016-17
87.	Polder-35/3	0.130	0.170	0.040	MollikerBer	7-May-17	287,000.00	Physical & Price Contingency	FY 2017-18
88.	Polder-35/3	2.826	2.948	0.122	MollikerBer	27-Apr-17	408,850.00	Physical & Price Contingency	FY 2017-18
89.	Polder-35/3	5.500	5.570	0.070	Basbaria	25-Jul-17	20,270.00	Physical & Price Contingency	FY 2018-19
90.	Polder-35/3	7.000	7.007	0.007	Panchamala of Dema	5-Jul-17	14,000.00	Physical & Price Contingency	FY 2018-19
91.	Polder-35/3	9.867	9.917	0.050	MollikerBer	22-Mar-16	26,000.00	Physical & Price Contingency	FY 2016-17
92.	Polder-35/3	9.873	10.083	0.210	Panchamala of Dema	23-Jul-18	1,635,916.00	Physical & Price Contingency	FY 2018-19
93.	Polder-35/3	9.900	10.050	0.150	Dema	7-May-17	1,046,761.94	Physical & Price Contingency	FY 2016-17
94.	Polder-35/3	10.000	10.040	0.040	Panchamala of Dema	19-Jul-17	45,269.00	Physical & Price Contingency	FY 2017-18
95.	Polder-35/3	10.040	10.085	0.045	Panchamala of Dema	18-Jul-17	51,276.00	Physical & Price Contingency	FY 2017-18
96.	Polder-35/3	10.085	10.120	0.035	Panchamala of Dema	19-Aug-17	39,819.00	Physical & Price Contingency	FY 2018-19
97.	Polder-35/3	10.120	10.160	0.040	Panchamala of Dema	20-Aug-17	45,269.00	Physical & Price Contingency	FY 2018-19
98.	Polder-35/3	13.055	13.155	0.100	Radhabollov of Karapara	23-Jul-18	1,564,711.00	Physical & Price Contingency	FY 2018-19
99.	Polder-35/3	13.283	13.315	0.032	Same amount of ch. 13.055 to 13.155	23-Jul-18		Physical & Price Contingency	FY 2018-19



Page 58 of 101

SI.No.	Polder No.	Chainage From	Chainage To	Length (Km)	Name of locations	Engineer Approved Date	Estimated Cost in BDT	Head of Expenditure	FY Year
100.	Polder-35/3	13.345	13.400	0.055	Same amount of ch. 13.055 to 13.155	23-Jul-18		Physical & Price Contingency	FY 2018-19
101.	Polder-35/3	13.209	13.242	0.033	Radhaballab	8-Oct-16	445,000.00	Physical & Price Contingency	FY 2017-18
102.	Polder-35/3	13.343	13.366	0.023	Same as 13.209 to 13.242	8-Oct-16		Physical & Price Contingency	FY 2017-18
103.	Polder-35/3	13.483	13.510	0.027	Same as 13.209 to 13.242	8-Oct-16		Physical & Price Contingency	FY 2017-18
104.	Polder-35/3	13.110	13.148	0.038	Radhabollov	3-Jun-17	379,048.09	Physical & Price Contingency	FY 2016-17
105.	Polder-35/3	13.569	13.602	0.033	Same as 13.110 to 13.148	3-Jun-17	0.00	Physical & Price Contingency	FY 2016-17
106.	Polder-35/3	13.350	13.387	0.037	Bagerhat	18-Sep-17	268,708.79	Physical & Price Contingency	FY 2017-18
107.	Polder-35/3	13.067	13.187	0.120	Radhaballab	27-Mar-16	1,120,000.00	Physical & Price Contingency	FY 2015-16
108.	Polder-35/3	13.573	13.610	0.037	Radhaballab	27-Mar-16	123,000.00	Physical & Price Contingency	FY 2015-16
109.	Polder-35/3	29.600	29.700	0.100	Khagraghat	26-Aug-17	40,395.00	Physical & Price Contingency	FY 2018-19
110.	Polder-35/3	29.800	29.950	0.150	Same as Ch. 29.600 to 29.700	26-Aug-17		Physical & Price Contingency	FY 2018-19
111.	Polder-35/3	30.000	30.070	0.070	Rampal	12-Jun-17	17,000.00	Physical & Price Contingency	FY 2017-18
112.	Polder-35/3	33.050	33.090	0.040	Betbunia	17-Dec-19	486,087.03	Physical & Price Contingency	FY 2019-20
113.	Polder-35/3	36.625	36.665	0.040	Rampal	31-Aug-16		Physical & Price Contingency	FY 2016-17
114.	Polder-35/3	37.130	37.325	0.195	MollikerBer	19-Jul-17	30,064.00	Physical & Price Contingency	FY 2018-19
115.	Polder-35/3	37.500	37.550	0.050	Rampal	17-Jul-17	9,543.00	Physical & Price Contingency	FY 2017-18
116.	Polder-35/3	37.624	37.774	0.150	MollikerBer	17-Jul-17	34,000.00	Physical & Price Contingency	FY 2017-18
117.	Polder-35/3	38.585	38.904	0.319	MollikerBer	28-Aug-16	158,010.00	Physical & Price Contingency	FY 2016-17
118.	Polder-35/3	38.560	38.980	0.420	MollikerBer	20-Jul-17	41,290.00	Physical & Price Contingency	FY 2017-18
Total				13.53			88,036,342		



3.5 Task C: Supervise Construction & Administer Contract of Package-2

3.5.1 Introduction

The MPR covers all major site activities executed in each of the six Polders up to 31st March, 2021. The Contract was signed on 8th March 2017 for the execution of Rehabilitation/Reconstruction and upgrading of six (6) Polders in total, namely Polder 39/2C, 40/2, 41/1, 43/2C, 47/2 and Polder 48 under CEIP-1 (Contract No: CEIP-1/W-02).

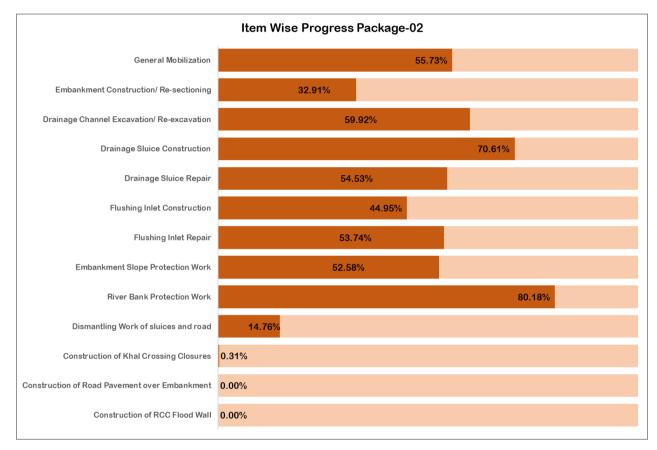


Figure 3-18: Item Wise Progress of Package-2



3.5.2 Physical Progress (Mile Stone Matrix)

Item	Unit	RF Target	Revised	Tentative FY 202	e Program 0-2021		e upto June 2020		re upto 28 ry 2021	Current	t Month		upto 31 March 2021		ive During 020-21
<u>nem</u>	Onic	KF laiget	Quantity	Full	Part	Completed	Partially Completed	Completed	Partially Completed	Completed	Partially Completed	Completed	Partially Completed	Completed	Partially Completed
1	2	3	4	5	6	7	8	9	10	11=(13-9)	12	13	14	15=(13-7)	16
General Mobilization	LS	-	-	-	0	55.	73%	55.	73%	0.0	0%	55	5.73%	0.	00%
		200.054	200.404	66.40		36.11	21.12	39.456	23.796	8.920	24.680	48.376	24.680	12.27	24.680
Embankment Construction/Re-sectioning	Km	208.051	208.101	66.13	0	23.	16%	27.	14%	5.7	8%	32	2.91%	9.	76%
		45.4.63.0	45 4 75 4	74.00		25.981	0	52.300	0.000	15.970	0.000	68.270	0	42.29	0.00
Drainage Channel Excavation/Re-excavation	Km	154.630	154.751	74.00	0	29.	25%	48.	32%	11.6	0%	59	9.92%	30	.67%
During on Chains Construction	N.	50	51	42	0	0	35	1	40	2	39	3	39	3	39
Drainage Sluice Construction	No.	50	51	42	0	59.	26%	65.	13%	5.4	8%	70	0.61%	11	35%
			-			0	2	0	2	0	2	0	2	0	2
Drainage Sluice Repair	No.	6	6	6	0	33.	19%	48.	50%	5.9	3%	54	4.53%	21	33%
						0	21	0	22	1	23	1	23	1	23
Flushing Inlet Construction	No.	50	51	39	0	38.	09%	42.	75%	2.2	0%	44	4.95%	6.	86%
		2.0				1	9	1	15	0	16	1	16	0	16
Flushing Inlet Repair	No.	30	32	22	0	32.	21%	48.	51%	5.2	3%	53	3.74%	21	.52%
			0.175	6 9 9 7		0.75	-	0.870	-	0.280	-	1.150	-	0.400	0.00
Embankment Slope Protection Work	Km	9.480	9.476	6.397	0	40.	57%	49.)4%	3.5	4%	52	2.58%	12	.01%
						4.03	0	4.180	-	0.120	-	4.300	-	0.270	0.00
River Bank Protection Work	Km	4.920	5.691	1.09	0	72.8	80%	79.	55%	0.6	3%	80	0.18%	7.	38%
Construction of Road Pavement	Km		0.00	0	0	-	-	-	-		-	-	-		
Construction of RCC Flood Wall	Km		0.00	0	0	-	-	-	-	-	-	-	-		
Closure Dam Construction	No.		8	4	0	-	-	_	-	-	-	-	0.31% Foundation Construction of the Closure		0.31% Foundation Construction of the Closure

Table 3-43: Physical Works Status of Package-02 as on March, 2021

CEIP-1 Progress Report No. 71 – March 2021





Page 61 of 101

		Progress	s for Con	struction o [.]	f Drainage	sluices				Progress	for Cons	truction of	Flushing Sl	uices			
Package No	Polder No	Number of DS	Dropped	Revised target of DS	100% Completed	Ongoing	Yet to Start	Overall Progress (%)	Sluice in operation.	Number of FS	Dropped	Revised target of FS	100% Completed	Ongoing	Yet to Start	Overall Progress (%)	Sluice in Operation
	39/2C	13	0	13	0	8	5	49.09%	0	21	0	21	0	1	20	3.97%	0
	40/2	10	0	10	0	8	2	62.81%	0	13	7	6	0	4	2	47.46%	0
	41/1	10	0	10	0	9	1	86.54%	0	16	5	11	0	9	2	70.82%	0
2	43/2C	8	0	8	2	5	1	70.56%	0	15	8	7	1	3	3	53.64%	0
	47/2	4	0	4	0	4	0	99.25%	0	5	2	3	0	3	0	98.75%	0
	48	6	0	6	1	5	0	95.71%	0	3	0	3	0	3	0	92.00%	0
	Total	51	0	51	3	39	9	70.61%	0	73	22	51	1	23	27	44.95%	0

Table 3-44: Polder wise Physical Works status of Package-2 as on March, 2021

		Progre	ess for R	epair of	Drainag	e Sluice	es			Progre	ss for Re	epair of F	lushing S	Sluices			
Package No	Polder No	Number of DS	Number of Dropped	Revised target of DS Repair	100% Completed	Ongoing	Yet to Start	Overall Progress (%)	Sluice in operation.	Number of FS	Number of Dropped	Revised target of FS Repair	100% Completed	Ongoing	Yet to Start	Overall Progress (%)	Sluice in operation.
	39/2C	0	0	0	0	0	0	NA	0	0	0	0	0	0	0	NA	0
	40/2	3	0	3	0	1	2	29.92%	0	12	1	11	0	4	7	31.52%	0
	41/1	0	0	0	0	0	0	NA	0	13	1	12	1	6	5	43.79%	0
2	43/2C	0	0	0	0	0	0	NA	0	7	0	7	0	4	3	48.57%	0
	47/2	0	0	0	0	0	0	NA	0	2	0	2	0	2	0	92.50%	0
	48	3	0	3	0	1	2	29.58%	0	0	0	0	0	0	0	NA	0
	Total	6	0	6	0	2	4	54.53%	0	34	2	32	1	16	15	53.74%	0

		Progre	ess for Bank P Work	rotection	Summary	of Slope Pro	tection Work	Progress	for Excavat of Drainag		xcavation		ary of CC I duction Sta	
Package No	Polder No	Target Length (Km)	Completed Length (Km)	% Completed	Target Length (Km)	Completed Length (Km)	% Completed	Number of Canals	RF Target Length (Km)	Completed Length (Km)	% Completed	Target Quantity	Production Quantity	% Completed
Package 2	39/2C	3.787	3.380	89.25%	4.000	0.00	0.00%	11	57.23	23.45	40.98%	5,328,276	4,206,573	78.95%
Package 2	40/2	0.000	0.000			0.40	35.18%	11	4.23	1.83	43.25%	429,969	258,562	60.14%
Package 2	41/1	0.674	0.390	57.86%	0.000	0.00	NA	8	23.13	4.16	17.99%	590,650	412,970	69.92%
Package 2	43/2C	0.540	0.000	0.00%	0.261	0.00	0.00%	8	28.08	8.54	30.41%	435,342	168,662	38.74%
Package 2	47/2	0.690	0.530	76.81%	0.000	0.00	NA	4	9.17	9.17	100.00%	482,227	434,713	90.15%
Package 2	48	0.000	0.000	NA	4.078	0.75	18.39%	11	32.91	21.12	64.18%	539,493	334,830	62.06%
	Package 2 5.691 4.300 80.18% 9.476 1.150 52.58%		53	154.751	68.270	59.92%	7,805,957	5,816,310	74.51%					

Royal HaskoningDHV

		Progres	ss of Const	ruction / F	le-sectior	ning of Em	bankment							Par	tly Comple	ted
Package No	Polder No	Target Length (Km)	Completed Length (Km)	% Completed	New Emb. Length (Km)	Completed New Emb. Length (Km)	% Completed	Resectionin g Length (Km)	Completed Resectioning Length (Km)	% Completed	Retd. Emb. Length (Km)	Completed Retd. Emb. Length (Km)	% Completed	New Emb. Length (Km)	Resectioning Length (Km)	
Package 2	39/2C	59.250	4.62	7.80%	59.25	4.62	7.80%	0.00	0.00	NA	0.00	0.00	NA	1.165	0.000	0.000
Package 2	40/2	34.200	11.65	34.06%	0.00	0.00	NA	34.20	11.65	34.06%	0.00	0.00	NA	0.000	8.260	0.000
Package 2	41/1	33.571	4.50	13.40%	0.00	0.00	NA	31.32	3.50	11.17%	2.25	1.00	44.44%	0.000	7.900	1.000
Package 2	43/2C	25.513	7.56	29.61%	0.00	0.00	NA	22.21	7.56	34.02%	3.00	0.00	0.00%	0.000	1.525	0.000
Package 2	47/2	17.567	16.55	94.21%	0.00	0.00	NA	16.24	16.20	99.77%	1.33	0.35	26.32%	0.000	0.037	0.430
Package 2	48	38.000	3.50	9.21%	0.00	0.00	NA	38.00	3.50	9.21%	0.00	0.00	NA	0.000	4.363	0.000
	-															
	Package 2	208.101	48.376	32.91%	59.250	4.620	7.80%	141.968	42.406	29.87%	6.58	1.35	20.52%	1.165	22.085	1.430

DevCon Leading Today For Tomerrow

CEIP-1 Progress Report No. 71 – March 2021 Page 62 of 101

Table 3-45: Chainage wise detailed Information of Construction of Embankment for Package-2

•	Polder	Location	Status of Work	Length (Km)	Sterting Cheinage (Km)	End Chainage (Km)	Type of Work (New/ Retd./ Resectioning)	LA Problem	LA - Current Status	Required Earthwork Quantity (Cum)	Completed Earthwork Quantity (Cum)	Required Dressing & Turfing (Sqm)	Completed Dressing and turfing (Sqm)	Completed Earthwork %	Completed Dressing and turfing %	Progress as of Mar 2021	Completed Length (km)	Partly Completed Length (km)	Remarks
Packag	• 2	1											1						Possession Received in paper
- 1	39/2C	Pirojpur	Yet to Start	6.500	0.000	6.500	New	Yes	Possession Received	208,390				0.00%	0.00%	0.00%	0.000	0.000	but physically land is not clear for work
2	39/2C	Jalukathi	Yet to Start	6.000	6.500	12.500	New	Yes	Taka Deposited	192,360	_			0.00%	0.00%	0.00%	0.000	0.000	Land problem
			Yet to Start	24.100					to DC Possession	787.075				0.00%	0.00%	0.00%		0.000	Possession Received in paper
3	39/2C	Pirojpur	Tet to start		12.500	36.600	New	Yes	Received								0.000		but physically land is not clear for work
-4	39/2C	Junia, Pirojpur	Ongoing	2.400	36.600	39.000	New	No	do	126,000	131,200	55,000	26,500	104.13%	48.18%	99.65%	2.060	0.340	Work in Progress Possession Received in paper
5	39/2C	Junia, Pirojpur	Yet to Start	4.775	39.000	43.775	New	No	do	86,122				0.00%	0.00%	0.00%			but physically land is not clear for work
6	39/20	Junia, Pirojpur	Ongoing	3.475	43.775	47.250	New	No	do	190,223	96,200			50.57%	0.00%	46.53%	1.200	0.395	Work in Progress
7	39/2C	Junia, Pirojpur	Yet to Start	1.090	47.250	48 340	New	No	do	165.775				0.00%	0.00%	0.00%			Yet to Start
·	39/20	Junia, Pirojpur	Ongoing	2.210	48.340	50.550	New	No	do	151.000	106.000			70.20%	0.00%	64.58%	1360	0.430	Work in Progress
0			-								100,000								Possession Received in paper
9	39/20	Pirojpur	Yet to Start	8.700	50.550	59.250	New	Yes	do	273,702				0.00%	0.00%	0.00%	0.000	0.000	but physically land is not clear for work
10	40/2	Pathargata Mouza	Yet to Start	1.240	0.000	1.240	Resectioning	Pourashava CC Road	NA					0.00%	0.00%	0.00%			Pourashava cc Road. Work is under suspension as per letter no CEIP-1/S2/225 Dated 20.02. 2019 issued by the Project Director.
11	40/2	Pathargata Mouza	Ongoing	1.760	1.240	3.000	Resectioning	No	Possession Received	118,930	110,000	44,238	1,002	92.49%	2.27%	85.27%	1.400	0.760	Work in Progress
12	40/2	Gohorpur	Ongoing	1.150	3.000	4.150	Resectioning	No	NA	63,991	10,000			15.63%	0.00%	14.38%			Work in Progress
13 14	40/2	Gohorpur Gohorpur	Completed	1.700	4.150	5.850 5.950	Resectioning	No No	NA NA	19,892	19,892	28,838	28,838	100.00%	100.00%	100.00% 92.00%	0.10	0.000	Work is Completed Work in Progress
15	40/2	Gohorpur	Completed	0.700	5.950	6.650	Resectioning	No	NA	16,002	16,002	13,052	13,052	100.00%	100.00%	100.00%	0.700	0.000	Work is Completed
16 17	40/2	Nijlathimara	Ongoing	0.850	6.650	7.500	Resectioning	No	NA	18,943	4,500		-	23.76%	0.00%	21.86%	0.000	0.850	Work in Progress
17	40/2	Nijlathimara Tangra Mouza	Ongoing	1.500 3.000	7.500 9.000	9.000	Resectioning Resectioning	No	NA	31,238	10,000	83,762	14,500	32.01% 92.33%	0.00%	29.45% 86.33%	0.000	1.500	Work in Progress Work in Progress
19	40/2	Gapbharia	Ongoing	0.850	12.000	12.850	Resectioning	No	NA	52,726	19,500	35,093	-	36.98%	0.00%	34.02%	0.000	0.850	Work in Progress
20	40/2	Tapalbaria	Ongoing	1.150	12.850	14.000	Resectioning	No	Possession received Possession	109,488	109,000	24,688	15,000	99.55%	60.76%	96.45%	1.150	0.000	Work in Progress
21	40/2	Tapalbaria	Ongoing	1.000	14.000	15.000	Resectioning	Yes	Possession received	84,270	75,000	40,501		89.00%	0.00%	81.88%	0.500	0.500	Work in Progress
22	40/2	Tapalbaria	Ongoing	2.700	15.000	17.700	Resectioning	No	NA Possession	264,202	20,000			7.57%	0.00%	6.96%	0.000	1.200	Work in Progress
23	40/2	Tapalbaria Char donai Mouza	Yet to Start	0.750	17.700	18.450	Resectioning	No	received Possession	57,630	99,752	36,433	30,500	0.00%	0.00%	0.00% 98.70%	1.250	0.000	Program for next year
24	40/2	Char donai Mouza	Ongoing	1.250	18.450	21.000	Resectioning	No	received Possession	111.132	80.000	36,433	30,500	71.99%		98.70% 66.23%	0.900	0.400	Work in Progress
	40/2		Ongoing	1.300			-	No	Possession				-		0.00%				Work in Progress
26	40/2	Char donai Mouza	Ongoing	0.550	21.000	21.550	Resectioning	No	received	41,131 41.856	35,000	22,710 31,338	22,710 18,000	85.09%	100.00%	86.29%	0.000	0.550	Work in Progress
	40/2	Char donai Mouza	Ongoing	1.450	21.550	23.000	Resectioning	NO	NA	41,856	41,856	31,338	18,000	100.00%	57.44%	96.60%	1.450	0.000	LGED Paved Road. Work is
27	40/2	Char donai Mouza	Yet to Start	4.520	23.000	27.520	Resectioning	LGED Road	NA				-	0.00%	0.00%	0.00%			under suspension as per letter no CEIP-1/S2/225 Dated 20.02. 2019 issued by the Project Director. RHD Paved Road. Work is
28	40/2	Hoglapasha	Yet to Start	4.715	27.520	32.235	Resectioning	RHD Road	NA				-	0.00%	0.00%	0.00%			under suspension as per letter no CEIP-1/S2/225 Dated 20.02. 2019 issued by the Project Director. Pourishava Paved Road. Work
29	40/2	Hatempur & Boraitola	Yet to Start	1.515	32.235	33.750	Resectioning	Pourashava Carpeting Road	NA				-	0.00%	0.00%	0.00%			is under suspension as per letter no CEIP-1/52/225 Dated 20.02. 2019 issued by the Project Director.
30	40/2	Pathargata Mouza	Yet to Start	0.450	33.750	34.200	Resectioning	Pourashava cc Road	NA					0.00%	0.00%	0.00%			Pourashava cc Road. Work is under suspension as per letter no CEIP-1/S2/225 Dated 20.02, 2019 issued by the Project Director.
31	41/1	Ayla Patakata UP	Ongoing	2.250	0.000	2.250	Resectioning	No	NA	57,203	57,203	85,000	36,644	100.00%	43.11%	95.45%	2.250	0.000	Work in Progress
32	41/1	Burir Char UP	Yet to Start	0.750	2.250	3.000	Resectioning	RHD Road	NA					0.00%	0.00%	0.00%			RHD Carpeting Road. Work is under suspension as per letter no CEIP-1/52/225 Dated 20.02. 2019 issued by the
33	41/1	Burir Char UP Burir Char UP	Ongoing	2.250	3.000	5.250	Retired	No	received	197,000	130,000		0	65.99%	0.00%	60.71% 66.14%	1.000	1.000	Work in Progress
34	41/1	Burir Char UP	Ongoing	7.550	12.800	12.800	Resectioning	No	NA NA	188,475	45.000	33.250	21.000	71.89%	63.16%	66.14% 85.12%	0.650	0.150	Work in Progress Work in Progress
36	41/1	Burir Char UP	Yet to Start	0.250	13.750	14.000	Resectioning	No	NA	13,304				0.00%	0.00%	0.00%			Program for next year.
37	41/1	Burir Char UP	Yet to Start	4.650	14.000	18.650	Resectioning	LGED Road	NA					0.00%	0.00%	0.00%			LGED Carpeting Road. Work is under suspension as per letter no CEIP-1/52/225 Dated 20.02. 2019 issued by the Project Director.
38	41/1	Burir Char UP	Yet to Start	2.050	18.650	20.700	Resectioning	Pourashava Road	NA					0.00%	0.00%	0.00%			Pourashavah Carpeting Road. Work is under suspension as per letter no CEIP-1/52/225 Dated 20.02. 2019 issued by the Project Director. RHD Carpeting Road. Work is
39	41/1	Burir Char UP	Yet to Start	6.550	20.700	27.250	Resectioning	RHD Road	NA					0.00%	0.00%	0.00%			RHD Carpeting Road. Work is under suspension as per letter no CEIP-1/S2/225 Dated 20.02. 2019 issued by the Project Director. LGED Carpeting Road. Work
40	41/1	Ayla Patakata UP	Yet to Start	2.250	27.250	29.500	Resectioning	LGED Road	NA					0.00%	0.00%	0.00%			is under suspension as per letter no CEIP-1/S2/225 Dated 20.02. 2019 issued by the Project Director.
41	41/1	Ayla Patakata UP	Ongoing	2.500	29.500	32.000	Resectioning	LGED Road	NA	42,400	12,000			28.30%	0.00%	26.04%	0.600	0.200	Work in Progress LGED Carpeting Road. Work
	41/1	Ayla Patakata UP	Yet to Start	1.400	32.000	33.400	Resectioning	LGED Road	NA					0.00%					is under suspension as per
43	41/1	Ayla Patakata UP	Yet to Start	0.171	33.400	33.571	Resectioning	No	NA	8,987				0.00%	0.00%	0.00%			Program for next year

DevCon Leading Today for Tomerrow

Royal HaskoningDHV

CEIP-1 Progress Report No. 71 – March 2021 Page 63 of 101

44 43/2C Suhari Yet to Start 0.074 0.000 0.074 Resultion 45 43/2C Bauria Orgong 0.851 0.074 0.925 Resultion 47 43/2C Bauria Orgong 0.400 0.925 1.325 Resultion 48 43/2C Gabua Orgong 0.400 0.925 1.325 Resultion 49 43/2C Boro Gabua Orgong 0.950 4.004 Assoc Resultion 50 43/2C Boro Gabua Orgong 0.950 4.004 Assoc Resultion 51 43/2C Goro Gabua Yet to Start 1.650 5.850 7.500 Resultion 52 43/2C East Golkhali Yet to Start 1.810 1.100 13.100 Resultion 53 43/2C East Golkhali Yet to Start 2.700 18.000 Resultion 54 43/2C Suharini Char Orgong 1.700 2.000 22.400 Resultion 54 43/2C Suharini Yet to Start 1.210 2.4000 Assoc Resultion 55 43/2C Suhari Yet to Start 1.210 2.4000 <th>k ′LA Problem)</th> <th></th> <th>A - Current Status</th> <th>Required Earthwork Quantity (Cum)</th> <th>Completed Earthwork Quantity (Cum)</th> <th>Required Dressing & Turfing (Sqm)</th> <th>Completed Dressing and turfing (Sqm)</th> <th>Completed Earthwork %</th> <th>Completed Dressing and turfing %</th> <th>Progress as of Mar 2021</th> <th>Length (km)</th> <th>Partly Completed ength (km)</th> <th></th>	k ′LA Problem)		A - Current Status	Required Earthwork Quantity (Cum)	Completed Earthwork Quantity (Cum)	Required Dressing & Turfing (Sqm)	Completed Dressing and turfing (Sqm)	Completed Earthwork %	Completed Dressing and turfing %	Progress as of Mar 2021	Length (km)	Partly Completed ength (km)	
A3/2C Bart Orgong O.00 O.22 Fract Fract 46 43/2C Gabaa Orgong 0.400 0.225 1.325 Resection 48 43/2C Gabaa Orgong 0.950 4.024 A900 Resection 49 43/2C Boro Gabaa Orgong 0.950 4.900 S.850 Resection 50 43/2C Boro Gabaa Orgong 0.950 4.900 S.850 Resection 51 43/2C Boro Gabaa Vet to Start 1.650 S.850 7.500 Resection 52 43/2C East Golkhall Vet to Start 1.810 13.190 Resection 53 43/2C East Golkhall Vet to Start 2.700 18.000 22.400 Resection 54 43/2C Subarinij Char Orgong 1.600 22.400 Resection 57 43/2C Subarinij Char Orgong 1.600 22.400 Resection <t< td=""><td>RHD Road</td><td></td><td>NA</td><td></td><td></td><td></td><td></td><td>0.00%</td><td>0.00%</td><td>0.00%</td><td></td><td></td><td>RHD Carpeting Road. Work is under suspension as per letter no CEIP-1/S2/225 Dated 20.02. 2019 issued by the Project Director.</td></t<>	RHD Road		NA					0.00%	0.00%	0.00%			RHD Carpeting Road. Work is under suspension as per letter no CEIP-1/S2/225 Dated 20.02. 2019 issued by the Project Director.
47 43/2C Gabua Orgong 2.699 1.325 4.024 Resection 48 43/2C Boro Gabua Vet to Start 0.876 4.024 4.900 Resection 49 43/2C Boro Gabua Orgong 0.950 4.900 5.850 Resection 50 43/2C Boro Gabua Vet to Start 1.650 5.850 7.500 Resection 51 43/2C East Golkhali Vet to Start 1.810 13.190 Resection 52 43/2C East Golkhali Vet to Start 1.810 13.190 Resection 53 43/2C East Golkhali Vet to Start 2.700 18.000 Resection 54 43/2C Suharini Char Orgong 1.210 2.4000 Resection 55 43/2C Suharini Vet to Start 1.210 2.4000 2.5210 Resection 56 43/2C Suharii Vet to Start 1.210 2.4000 2.5210 Resection	Yes	pl	evised land blan under preparation	42,009	16,044	21,392		38.19%	0.00%	35.14%	0.325	0.000	Work in Progress
1012 1012 <th< td=""><td>Yes</td><td></td><td>do</td><td>12,341</td><td>12,341</td><td>8,048</td><td>0</td><td>100.00%</td><td>0.00%</td><td>92.00%</td><td>0.400</td><td>0.000</td><td>Work in Progress</td></th<>	Yes		do	12,341	12,341	8,048	0	100.00%	0.00%	92.00%	0.400	0.000	Work in Progress
49 43/2C Boro Gabua Orgong 0.950 4.900 5.850 Resection 50 43/2C Boro Gabua Vet to Start 1.650 5.850 7.500 Resection 51 43/2C Boro Gabua Vet to Start 1.650 5.850 7.500 Resection 52 43/2C East Golkhali Vet to Start 1.810 13.190 15.000 Resection 53 43/2C East Golkhali & Badar Vet to Start 2.700 18.000 20.700 Resection 54 43/2C Suharinij Char Orgong 1.700 20.700 22.400 Resection 56 43/2C Suharinij Char Orgong 1.800 2.5.10 Resection 58 43/2C Suhari Vet to Start 1.210 24.000 2.5.10 Resection 59 47/2 Plarpur Orgong 0.650 2.100 2.750 Resection 61 47/2 Plarpur Orgong 0.680	Yes		do	74,670	42,500	51,868		56.92%	0.00%	52.36%	1.200	0.725	Work in Progress
10 10 10 100 100 100 100 100 100 50 43/2C Boro Gabua Yet to Start 1.650 5.650 7.500 Resection 51 43/2C East Golkhali Orgoing 5.690 7.500 13.190 Resection 52 43/2C East Golkhali Yet to Start 3.000 15.000 Resection 54 43/2C East Golkhali Yet to Start 2.700 18.000 Resection 56 43/2C Suharinij Char Orgoing 1.600 22.400 Resection 57 43/2C Suharinij Char Orgoing 1.600 2.513 RHD Ro. 59 47/2 Suhari Yet to Start 0.303 25.210 2.513 RHD Ro. 61 47/2 Piarpur Orgoing 0.650 2.100 0.000 2.100 Resection 62 47/2 Kichikata Orgoing 0.650 2.100 2.513 Resecti	LGED Road		NA					0.00%	0.00%	0.00%			LGED Carpeting Road. Work is under suspension as per letter no CEIP-1/52/225 Dated 20.02. 2019 issued by the Project Director.
Image: state in the s	Yes		evised land	22,817	21,000	18,158		92.04%	0.00%	84.67%	0.950	0.000	Work in Progress
Image: constraint of the section of the se	LGED Road		NA					0.00%	0.00%	0.00%			LGED Carpeting Road. Work is under suspension as per letter no CEIP-1/S2/225 Dated 20.02. 2019 issued by the Project Director.
43/2C East Golkhali Yet to Start 3.000 15.000 18.000 Retired 54 43/2C East Golkhali & Badar pur Yet to Start 2.700 18.000 20.700 Resection 55 43/2C Subarinij Char Orgoing 1.700 20.700 22.400 Resection 56 43/2C Subarinij Char Orgoing 1.600 24.000 Resection 57 43/2C Subari Yet to Start 1.210 24.000 25.210 Resection 58 43/2C Subari Yet to Start 0.303 25.210 Z5.513 RHD Rot 59 47/2 Piarpur Orgoing 0.650 2.100 0.000 2.100 Resection 61 47/2 Piarpur Orgoing 0.650 6.150 Resection 62 47/2 Kichikata Orgoing 0.650 6.150 6.830 Retired 63 47/2 Kichikata Orgoing 0.534 0.000	Yes	pl	evised land blan under preparation	124,952	70,500	111,806	21,500	56.42%	19.23%	53.45%	3.300	0.000	Work in Progress
54 43/2C East Golkhall & Badar pur Yet to Start 2.700 18.000 20.700 Resection 55 43/2C Suharinij Char Orgong 1.700 20.700 22.400 Resection 56 43/2C Suharinij Char Orgong 1.600 22.400 24.000 Resection 57 43/2C Suhari Yet to Start 1.210 24.000 25.210 Resection 58 43/2C Suhari Yet to Start 0.303 25.210 25.513 RHD Rox 59 47/2 Piarpur Orgong 2.100 0.000 2.100 Resection 60 47/2 Piarpur Orgong 3.400 2.750 6.150 Resection 61 47/2 Piarpur Orgong 6.620 6.150 6.830 Resection 64 47/2 Kichikata Orgong 0.650 6.150 6.830 Resection 65 48 Khakinat Orgong 0.534	Yes		do					0.00%	0.00%	0.00%			Program for next year
14 15/2C pur 16 to Start 2.700 18.000 2.0700 Resettion 55 43/2C Suharinij Char Orgong 1.700 22.400 22.400 Resection 56 43/2C Suharinij Char Orgong 1.600 22.400 24.000 Resection 57 43/2C Suhari Yet to Start 1.210 24.000 25.210 Resection 58 43/2C Suhari Yet to Start 0.303 25.210 25.513 RHD Ro. 60 47/2 Piarpur Orgong 2.100 0.000 2.100 Resection 61 47/2 Piarpur Orgong 3.400 2.750 6.150 Resection 62 47/2 Kichikata Orgong 6.680 6.150 6.830 Resection 64 47/2 Kichikata Orgong 0.534 0.000 0.534 Resection 65 48 Khakata Orgong 0.534 0.000	Yes	-	do					0.00%	0.00%	0.00%			Program for next year
Job Job Job Job Participation Orgoing 1.700 20.700 22.400 Resection 56 43/2C Suharinij Char Orgoing 1.600 22.400 24.000 Resection 57 43/2C Suharinij Char Orgoing 1.600 22.400 25.210 Resection 58 43/2C Suhari Yet to Start 0.303 25.210 25.513 RHD Ro. 59 47/2 Piarpur Orgoing 0.650 2.100 2.750 Resection 60 47/2 Piarpur Orgoing 3.400 2.750 6.150 Resection 61 47/2 Kichikata Orgoing 6.650 1.000 0.534 Resection 64 47/2 Kichikata Orgoing 0.534 0.000 0.534 Resection 65 48 Khakhali Orgoing 0.534 10.134 Resection 66 48 Char Chapalii Completed 0.316<	Yes		do					0.00%	0.00%	0.00%			Program for next year
46 43/2C Suharinij Char Orgong 1.600 22.400 24.000 Resection 57 43/2C Suhari Yet to Start 1.210 24.000 25.210 Resection 58 43/2C Suhari Yet to Start 0.303 25.210 25.513 RHD Rox 59 47/2 Piarpur Ongoing 2.100 0.000 2.100 Resection 60 47/2 Piarpur Ongoing 0.650 2.100 2.570 Resection 61 47/2 Piarpur Ongoing 3.400 2.750 6.150 Resection 62 47/2 Kichikata Ongoing 0.680 6.150 6.830 Retirect 64 47/2 Thankhola Ongoing 4.517 13.050 17.567 Resection 65 48 Khakata Ongoing 0.534 0.000 0.534 Resection 66 49 Char Chapali Completed 0.316 16.450	Yes	-	do	64,993	51,200	50,628		78.78%	0.00%	72.48%	1.380	0.000	Work in Progress
57 43/2C Suhari Yet to Start 1.210 24.000 25.210 Resection 58 43/2C Suhari Yet to Start 0.303 25.210 25.513 RHD Rox 59 47/2 Piarpur Orgoing 2.100 0.000 2.100 Resection 60 47/2 Piarpur Orgoing 0.650 2.100 2.750 Refree 61 47/2 Piarpur Orgoing 3.400 2.750 6.150 Resection 62 47/2 Kichikata Orgoing 0.680 6.150 6.830 Resection 63 47/2 Kichikata Orgoing 0.534 0.000 0.534 Resection 64 47/2 Thankhola Orgoing 0.534 0.000 0.534 Resection 65 48 Khajura Orgoing 0.535 16.450 Resection 66 48 Tolatali, Chapali & Orgoing 0.685 17.135 Resection	Yes		do	73.766	22.000			29.82%	0.00%	27.44%	0.00	0.800	Work in Progress
Ave Ave Ave Ave Ave 58 43/2C Suhari Yet to Start 0.303 25.210 25.513 RHD Roi 59 47/2 Piarpur Orgong 2.100 0.000 2.100 Resection 60 47/2 Piarpur Orgong 0.650 2.100 2.750 Retirect 61 47/2 Piarpur Orgong 3.400 2.750 6.150 Resection 62 47/2 Kichikata Orgong 6.620 6.830 13.050 Resection 64 47/2 Kichikata Orgong 0.534 0.000 0.534 Resection 65 48 Khajura Orgong 0.534 0.000 0.534 Resection 66 48 Char Chapali & Chapali & Chapali & Chapali & Char Chapali Orgong 0.685 16.450 Resection 67 48 Ashakhali Orgong 3.000 18.000 Resection 68 48	Yes	+	do					0.00%	0.00%	0.00%			Program for next year
60 47/2 Papur Orgong 0.650 2.100 2.750 Retirect 61 47/2 Piarpur Orgong 0.650 2.100 2.750 Retirect 62 47/2 Kichikata Orgong 0.680 6.150 6.830 Retirect 63 47/2 Kichikata Orgong 6.620 6.830 13.050 Resection 64 47/2 Thankhola Orgong 6.517 13.050 17.567 Resection 65 48 Khajura Orgong 0.534 0.000 0.534 Resection 66 48 Char Chapali Yet to Start 15.600 0.534 16.134 Resection 67 48 Char Chapali Completed 0.316 16.134 16.450 Resection 68 48 Ashakhali Orgong 0.665 17.135 Resection 69 48 Ashakhali Orgong 3.000 18.000 29.455 Resectio	RHD Road		NA					0.00%	0.00%	0.00%			RHD Carpeting Road. Work is under suspension as per letter no CEIP-1/S2/225 Datec 20.02. 2019 issued by the Project Director.
Arriz Prior Orgong 3.400 2.750 6.150 Resection 61 47/2 Kichikata Orgong 3.400 2.750 6.150 Resection 62 47/2 Kichikata Orgong 0.680 6.150 6.830 Retirect 63 47/2 Kichikata Orgong 6.220 6.830 13.050 Resection 64 47/2 Thankhola Orgong 0.534 0.000 0.534 Resection 65 48 Khajura Orgong 0.534 0.000 0.534 Resection 66 49 Char Chapali Vet to Start 15.600 0.534 16.134 16.450 Resection 67 48 Char Chapali Orgong 0.665 17.135 Resection 68 48 Ashakhali Orgong 3.000 18.000 Resection 69 48 Ashakhali Orgong 3.000 18.000 29.455 Resection	No	-	NA	9,178	9,178	26,745	22,463	100.00%	83.99%	98.72%	2.100	0.000	Work in Progress
11 11	Yes		Possession Received	34,813	8,300		0	23.84%	0.00%	21.93%	0.100	0.000	Work in Progress
47/2 Kichikata Orgong 6.220 6.830 13.050 Resection 64 47/2 Thankhola Orgong 4.517 13.050 17.567 Resection 65 48 Khajura Orgong 0.534 0.000 0.534 Resection 66 48 Tolatali, Chapali & Char Chapali Yet to Start 15.600 0.534 16.430 Resection 67 48 Char Chapali Completed 0.316 16.430 17.135 Resection 68 48 Ashakhali Orgong 0.685 16.450 17.135 Resection 69 48 Ashakhali Orgong 0.865 17.135 18.000 Resection 70 48 Ashakhali Orgong 3.000 18.000 29.455 Resection 71 48 Kuakata Beach Orgong 0.148 30.652 30.800 Resection 73 48 Cuakata Beach Orgong 1.215 30.800	No		NA	36,849	36,849	56,220	47,360	100.00%	84.24%	98.74%	3.400	0.000	Work in Progress
64 47/2 Thankhola Orgoing 4.517 13.050 17.567 Resection 65 48 Khajura Orgoing 0.534 0.000 0.534 Resection 66 48 Tolatali, Chapali & Char Chapali Yet to Start 15.600 0.534 16.134 Resection 67 48 Char Chapali Completed 0.316 16.134 16.450 Resection 68 48 Ashakhali Orgoing 0.665 16.450 17.135 Resection 69 48 Ashakhali Orgoing 0.665 17.135 18.000 Resection 69 48 Ashakhali Orgoing 3.000 18.000 21.000 29.455 Resection 70 48 Kuakata Beach Yet to Start 1.197 29.455 30.652 Resection 71 48 Kuakata Beach Orgoing 1.215 30.800 Resection 72 48 Kuakata Beach Orgoing 2.	Yes		Possession Received	31,378	19,536			62.26%	0.00%	57.28%	0.250	0.430	Work in Progress
Invertie	No		NA	52,700	52,387	84,575	78,748	99.41%	93.11%	98.90%	6.183	0.037	Work in Progress
66 48 Tolatali, Chapali Vet to Start 15.600 0.534 16.134 Resection 67 48 Char Chapali Completed 0.316 16.134 16.450 Resection 68 48 Ashakhali Orgoing 0.665 17.135 Resection 69 48 Ashakhali Orgoing 0.865 17.135 18.000 Resection 69 48 Ashakhali Orgoing 3.000 18.000 29.455 Resection 69 48 Ashakhali Orgoing 3.000 18.000 29.455 Resection 70 48 Kuakata Beach Vet to Start 1.197 29.455 30.652 Resection 71 48 Kuakata Beach Orgoing 1.215 30.800 Resection 72 48 Kuakata Beach Orgoing 2.215 30.800 22.015 Resection 73 48 Cuakta Beach Orgoing 2.285 32.015 34.300	No	-	NA	48,526	48,525	60,057	50,765	100.00%	84.53%	98.76%	4.517	0.000	Work in Progress
66 48 Tolatali, Chapali Yet to Start 15.600 0.534 16.134 Resection 67 48 Char Chapali Completed 0.316 16.134 16.450 Resection 68 48 Ashakhali Orgoing 0.665 17.135 Resection 69 48 Ashakhali Orgoing 3.000 18.000 21.000 Resection 69 48 Ashakhali Orgoing 3.000 18.000 29.455 Resection 69 48 Ashakhali Orgoing 3.000 18.000 29.455 Resection 70 48 Kuakata Beach Yet to Start 1.197 29.455 30.652 Resection 71 48 Kuakata Beach Orgoing 1.215 30.800 Resection 72 48 Kuakata Beach Orgoing 2.285 32.015 Resection 73 48 Orgoing 2.285 32.015 34.300 Resection <	No		NA	3,950	2765		0	70.00%	0.00%	64.40%	0.00	0.500	Work in Progress
48 Ashakhali Orgoing 0.685 16.450 17.135 Resection 48 Ashakhali Orgoing 0.6655 17.135 18.000 Resection 48 Ashakhali Orgoing 3.000 18.000 21.000 Resection 69 48 Ashakhali Vet to Start 8.455 21.000 Resection 70 48 Kuakata Beach Vet to Start 1.197 29.455 30.652 Resection 71 48 Kuakata Beach Orgoing 0.148 30.652 30.800 Resection 72 48 Kuakata Beach Orgoing 1.215 30.800 Resection 73 48 Comping 1.215 30.400 32.015 Resection 74 48 Compieted 0.250 34.300 34.550 Resection	LGED Road	,	NA				0	0.00%	0.00%	0.00%		0.000	LGED Carpeting Road. Work is under suspension as per letter no CEIP-1/S2/225 Dated 20.02. 2019 issued by the Project Director.
48 Ashakhali Orgoing 0.865 17.135 18.000 Resection 48 Ashakhali Orgoing 3.000 18.000 21.000 Resection 69 48 Ashakhali Yet to Start 8.455 21.000 29.455 Resection 70 48 Kuakata Beach Yet to Start 1.197 29.455 30.652 Resection 71 48 Kuakata Beach Orgoing 0.148 30.652 30.800 Resection 72 48 Kuakata Beach Orgoing 1.215 30.800 Resection 73 48 Completed 0.250 34.300 34.500 Resection 74 48 Completed 0.250 34.300 34.550 Resection	No		NA	5,513	5,513	5,863	5,863	100.00%	100.00%	100.00%	0.316	0.000	Work is Completed
48 Ashakhali Orgong 3.000 18.000 21.000 Resection 69 48 Ashakhali Yet to Start 8.455 21.000 29.455 Resection 70 48 Kuakata Beach Yet to Start 1.197 29.455 30.652 Resection 71 48 Kuakata Beach Orgong 0.148 30.652 30.800 Resection 72 48 Kuakata Beach Orgong 1.215 30.800 32.015 Resection 73 48 Completed O.2205 34.300 34.550 Resection 74 48 Completed 0.250 34.300 34.550 Resection	No	+	NA NA	115,564	92,000	40,197	32,158 29.250	79.61% 82.66%	80.00% 62.61%	79.64% 81.06%	0.685	0.000	Work in Progress Work in Progress
69 48 Ashakhali Yet to Start 8.455 21.000 29.455 Resection 70 48 Kuakata Beach Yet to Start 1.197 29.455 30.652 Resection 71 48 Kuakata Beach Orgoing 0.148 30.652 30.800 Resection 72 48 Kuakata Beach Orgoing 1.215 30.800 32.015 Resection 73 48 Kuakata Beach Orgoing 2.285 32.015 34.300 Resection 74 48 Completed 0.250 34.300 34.550 Resection	No		No	302,407	11,794	40,721	23,230	3.90%	0.00%	3.59%	0.000	0.200	Work in Progress
48 Kuakata Beach Ongoing 0.148 30.652 30.800 Resection 72 48 Kuakata Beach Ongoing 1.215 30.800 32.015 Resection 73 48 Congoing 2.285 32.015 34.300 Resection 74 48 Completed 0.250 34.300 34.550 Resection	No		NA	921,014				0.00%	0.00%	0.00%			Program for next year
12 48 Kuakata Beach Orgoing 1.215 30.800 32.015 Resection 73 48 Ongoing 2.285 32.015 34.300 Resection 74 48 Completed 0.2500 34.300 34.550 Resection	LGED Road	1	NA					0.00%	0.00%	0.00%			LGED Carpeting Road. Work is under suspension as per letter no CEIP-1/52/225 Dated 20.02. 2019 issued by the Project Director.
73 48 Orgoing 2.285 32.015 34.300 Resection 74 48 Completed 0.250 34.300 34.550 Resection	No		NA	7,392	5,174			69.99%	0.00%	64.40%	0.00	0.148	Work in Progress
74 48 Completed 0.250 34.300 34.550 Resection	No		NA	40,658	38,570	10,520	4,100	94.86%	38.97%	90.39%	1.000	0.215	Work in Progress
			NA	110,109	99,098			90.00%	0.00%	82.80%	1.00	1.285	Work in Progress
	No		NA	25,871	25,871	2,820	2,820	100.00%	100.00%	100.00%	0.250		Work is Completed
75 48 Ongoing 0.328 34.550 34.878 Resection	No		NA	23,428	20,714	3,231	980	88.42%	30.33%	83.77%	0.250	0.078	Work in Progress
76 48 Ongoing 2.122 34.878 37.000 Resection 77 48 Ongoing 1.000 37.000 38.000 Resection	No	+	NA	222,081	10,000			4.50%	0.00%	4.14% 27.60%	0.000	0.372	Work in Progress Work in Progress

CEIP-1 Progress Report No. 71 – March 2021 Page 64 of 101



Table 3-46: Channel Wise detailed Information for Construction of Drainage Channel for Package-2

					Completed	Required	A = 1 :	Charles an all	
#	Polder	Name of Khal	Status of Work	Length (Km)	Completed Length (km)	Quantity (Cum)	Achieved Quantity (Cum)	Status as of March 2021	Remarks
Package							10,000,00	00.400/	
2	39/2C 39/2C	Chokeydev Khal Pona Khal	Ongoing Yet to Start	5.500 20.000	1.220 0.000	36,491.00 102,282.25	12,000.00	22.18% 0.00%	Work in Progress Program for next year
3	39/2C	Bakshi Khal Br. 2	Ongoing	3.000	2.800	2,769.37	2,500.00	93.33%	Work in progress
4	39/2C	Dasher Khal	Yet to Start	3.750	0.000	19,399.97		0.00%	Program for next year
5	39/2C	Juniher Khal	Completed	3.000	3.000	2,926.00	2,926.00	100.00%	Work Completed
6	39/2C	Teli Khali Khal	Completed	4.500	4.500	1,634.30	1,634.35	100.00%	Work Completed
7	39/2C	Chakluia Khal	Yet to Start	5.500	0.000	28,453.29	-	0.00%	Program for next year
8	39/2C	Hetalia Khal	Ongoing	3.500	3.450	10,108.00	8,978.00	98.57%	Work in Progress
9	39/2C	Nodmollar Khal	Completed	4.000	4.000	11,209.00	11,209.00	100.00%	Work Completed
10	39/2C	Dagrey Khal	Completed	2.000	2.000	27,552.00	27,552.00	100.00%	Work Completed
						,			
11	39/2C	Bauner Khal	Completed	2.480	2.480	-	-	100.00%	Cutting is nail.
12	40/2	Mutainer Khal	Yet to Start	2.400	0.000	42,571.38	-	0.00%	This khal has already been excavated by BWDB (Coonected with DS-1)
13	40/2	Adhania Khal	Dropped	0.000	0.000	23,507.00	-	0.00%	Dropped
14	40/2	Nijladiamar Khal	Dropped	0.000	0.000	43,613.08	-	0.00%	Dropped
15	40/2	Ganpara Khal - 1	Dropped	0.000	0.000		-	0.00%	Dropped
16	40/2	Keoratala Khal	Completed	1.829	1.829	36,574.00	35,558.00	100.00%	Work completed (Connected with
17	40/2	Charduani Khal		0.000	0.000	73,031.75	-	0.00%	DS-6)
17		Hoglapasha Khal	Dropped		0.000	57,367.59	-	0.00%	Dropped
	40/2		Dropped	0.000					Dropped
19	40/2	Munshigonj Khal	Dropped	0.000	0.000	1,663.75	-	0.00%	Dropped
20	40/2	Maser Khal	Dropped	0.000	0.000	37,548.50	-	0.00%	Dropped
21	40/2	Kajibari Khal	Dropped	0.000	0.000	38,060.00	-	0.00%	Dropped
22	40/2	Boroitola Khal	Dropped	0.000	0.000	73,238.00	-	0.00%	Dropped This khal has already been
23	41/1	Lobongla Khal	Yet to Start	4.073	0.000	14,393.64	-	0.00%	excavated by BWDB (Connected with DS-1)
24	41/1	Shonakhali Khal	Dropped	0.000	0.000	17,187.50	-	0.00%	Dropped
25	41/1	Charakgasia Khal	Dropped	0.000	0.000	6,789.75	-	0.00%	Dropped
26	41/1	Charnalar Khal	Ongoing	1.260	1.110	18,345.00	16,323.00	88.10%	Work in progress (Connected with
27	41/1	Burirchar Khal	Yet to Start	6.930	0.000	38,439.50	-	0.00%	DS-4) (Connected with DS-5)
28	41/1	Lobongla Khal Br. 1	Yet to Start	4.390	0.000	161,561.13	-	0.00%	As per approved shop drawing, the excavation quantity is only 5,301.00 Cum which is negligible in compared to length. So the existing section is enough compared to design section. No need re-excavation (Connected with DS-6).
29	41/1	Napit Khali Khal	Ongoing	1.813	1.713	23,564.00	21,848.00	94.48%	Work in progress. (Connected with DS-7)
30	41/1	Choto Lobongla Khal	Completed	4.667	1.338	26,171.00	26,171.00	100.00%	Length of Khal is 4.700Km. But from Km 1.338 to Km 4.700 already excavated by BWDB. (Connected with DS-8)
31	43/2C	Chadkokai Khal	Ongoing	2.540	1.400	65,370.00	35,200.00	55.12%	Work in Progress
32	43/2C	Jamaluddin Khal	Yet to Start	3.961	0.000	13,549.81	-	0.00%	Next year Program
33	43/2C	Mushir Khal - 01	Yet to Start	6.793	0.000	29,157.81	-	0.00%	Next year Program
34	43/2C	Mushir Khal	Ongoing	2.448	1.200	32,013.00	22,000.00	49.02%	Work in Progress
35	43/2C	Pollar Khal	Ongoing	2.264	1.000	41,624.00	19,000.00	44.17%	Work in Progress
36	43/2C	Rishir Khal	Ongoing	1.966	0.200	45,783.00	5,000.00	10.17%	Work in progress
37	43/2C	Taltola Khal	Completed	2.440	2.440	35,930.84	35,715.00	100.00%	Work completed
38	43/2C	Golkhali Khal	Ongoing	5.669	2.300	59,517.00	40,000.00	40.57%	Work in Progress
39	47/2	Eidkhola Khal	Completed	0.676	0.676	8,019.00	8,019.00	100.00%	Work completed
40	47/2	Kichikata Khal	Completed	1.700	1.700	13,607.00	13,607.00	100.00%	Work completed
41	47/2	Dhankhola Khal	Completed	4.791	4.791	53,943.00	53,943.00	100.00%	Work completed
42	47/2	Piarpur Khal	Completed	2.000	2.000	29,714.00	29,714.00	100.00%	Work completed
43	48	Khanjurpara Khal	Ongoing	7.465	6.400	100,302.50	91,603.00	85.73%	Work in Progress
44	48	Matiranga Khal	Completed	1.925	1.925	4,473.90	4,473.90	100.00%	Work completed
45	48	Loxir Khal	Yet to Start	7.000	0.000	2,420.00		0.00%	Next year Program
46	48	Nayapara Khal - 1	Completed	4.250	4.250	31,796.00	31,796.00	100.00%	Work completed
47	48	Tolatali Khal	Ongoing	5.723	2.000	97,230.00	62,000.00	34.95%	Work in progress
48	48	Charchapali Khal	Completed	2.472	2.472	26,483.00	26,483.00	100.00%	Work completed
49	48	Kauarchar Khal	Completed	1.000	1.000	7,818.25	7,818.25	100.00%	Work completed
50	48	Kalaipara Khal	Completed	0.350	0.350	9,547.58	9,547.58	100.00%	Work completed
51	48	Goramkhula Khal	Completed	2.726	2.726	54,163.00	54,163.00	100.00%	Work completed
52	48	Khalifar Khal	Dropped	0.000	0.000	6,924.50	-	0.00%	Dropped
53	48	Maither Khal	Dropped	0.000	0.000	4,983.00	-	0.00%	Dropped
		Total		154.751	68.270	1,366,907.515	716,782.08		

CEIP-1 Progress Report No. 71 – March 2021





							Preparation					
#	Туре	Delder	Sluice	Dropped/ Not	LA			Foundation	Structure -	Installation	Weighted	Descente
#	of HS	Polder	Name	Dropped	Problem	LA - Current Status		sand piling - Sheet Piles	Concreting Work		% progress Mar 2021)	Remarks
							dewatering	Sheet Flies	VV OF K	placing - Gate	War 2021)	
Draina	age Sluid	ce										
1	DS	39/2C	DS-1	Yet to Start	Y	Possession Received					0.00%	Next year program. Resettlement problem.
2	DS	39/2C	DS-2	Ongoing	Y	Possession Received	100%	100%	75%		71.25%	Work in progress
3	DS	39/2C	DS-3	Yet to Start	Y	Possession Received					0.00%	Program for the year 2020-2021
4	DS	39/2C	DS-4	Ongoing	Y	Possession Received	100%	100%	70%		68.50%	Work in progress
5	DS	39/2C	DS-5	Yet to Start	Y	Possession Received					0.00%	Program for the year 2020-2021
6	DS	39/2C	DS-6	Ongoing	Y	Possession Received	100%	100%	15%		38.25%	Work in progress
7	DS	39/2C	DS-7	Ongoing	N	N/A	100%	100%	100%	95%	99.25%	Work in progress (Gate Installed)
8	DS	39/2C	DS-8	Ongoing	Y	Possession Received	100%	100%	100%	45%	91.75%	Work in progress
9	DS	39/2C	DS-9	Yet to Start	Y	Taka Deposited to DC	1000/	10.00/	0.001	1501	0.00%	Land problem issue has not yet been resolved
10	DS	39/2C	DS-10	Ongoing	Y	Possession Received	100%	100%	90%	45%	86.25%	Work in progress
11	DS	39/2C	DS-11	Ongoing		Possession Received	100%	100%	99%	0.00%	84.45%	Work in progress
12 13	DS DS	39/2C 39/2C	DS-12 DS-13	Ongoing Yet to Start	N Y	N/A	100%	100%	100%	90%	98.50% 0.00%	Work in progress (Gate Installed) programfor the year 2020-2021
13	DS	40/2	DS-13 DS-1		N	Possession Received NA	100%	100%	85%		76.75%	Work in progress
14	DS	40/2	DS-1 DS-2	Ongoing Ongoing		NA	100%	100%	100%	90%	98.50%	Work in progress
16	DS	40/2	DS-2 DS-3	Ongoing	N	Possession Received	100%	100%	100%	95%	99.25%	Work in progress
17	DS	40/2	DS-5	Ongoing	N	NA	100%	100%	99%	45%	91.20%	Work in progress
18	DS	40/2	DS-7	Yet to Start	Y	Court case	10078	10078	3378	4378	0.00%	Due to court case work not yet started
19	DS	40/2	DS-7A	Ongoing	Y	N/A	100%	100%	98%	40%	89.90%	Work in progress
20	DS	40/2	DS-8	Ongoing	Y	Court case	100%	100%	5070	.070	30.00%	Work in progress
21	DS	40/2	DS-9	Ongoing	N	Court case	100%	100%	40%		52.00%	Work in progress
22	DS	40/2	DS-10	Ongoing	N	NA	100%	100%	99%	40%	90.45%	Work in progress
23	DS	40/2	DS-10A	Yet to Start	Y	Court case					0.00%	Due to court case work not yet started
23	DS	41/1	DS-1	Ongoing	Ν	Possession Received	100%	100%	100%	70%	95.50%	Work in progress
24	DS	41/1	DS-2	Yet to Start	Ν	NA					0.00%	programfor the year 2020-2021
25	DS	41/1	DS-3	Ongoing	Ν	NA	100%	100%	97%	90%	96.85%	Work in progress
26	DS	41/1	DS-4	Ongoing	N	NA	100%	100%	100%		85.00%	Work in progress
27	DS	41/1	DS-5	Ongoing	N	NA	100%	100%	100%	70%	95.50%	Work in progress
28	DS	41/1	DS-6	Ongoing	Ν	NA	100%	100%	100%	90%	98.50%	Work in progress (Gate Installed)
29	DS	41/1	DS-7	Ongoing	Ν	NA	100%	100%	100%	90%	98.50%	Work in progress
30	DS	41/1	DS-8	Ongoing	Ν	NA	100%	100%	100%	90%	98.50%	Work in progress
31	DS	41/1	DS-9	Ongoing	Ν	NA	100%	100%	100%	90%	98.50%	Work in progress
32	DS	41/1	DS-10	Ongoing	Ν	NA	100%	100%	100%	90%	98.50%	Work in progress
33	DS	43/2C	DS-1	Ongoing	Ν	NA	100%	100%	95%	25%	86.00%	Work in progress
34	DS	43/2C	DS-2	Ongoing	Υ	Revised Land Plan under preparation	100%	15%			13.00%	Work in progress
35	DS	43/2C	DS-3	Ongoing	Ν	NA	100%	100%	99%	80%	96.45%	Work in progress
36	DS	43/2C	DS-4	Ongoing	Ν	NA	100%	100%	72%	25%	73.35%	Work in progress
37	DS	43/2C	DS-5	Ongoing	Ν	NA	100%	100%	99%	75%	95.70%	Work in progress
38	DS	43/2C	DS-6	Yet to Start	Υ	Revised Land Plan under preparation					0.00%	Land & Resettlement issue has not yet been resolved
39	DS	43/2C	DS-7	Completed	Ν	NA	100%	100%	100%	100%	100.00%	Work completed
40	DS	43/2C	DS-8	Completed	Ν	NA	100%	100%	100%	100%	100.00%	Work completed
41	DS	47/2	DS-1	Ongoing	Ν	NA	100%	100%	100%	95%	99.25%	Work in progress
42	DS	47/2	DS-2	Ongoing	Ν	NA	100%	100%	100%	95%	99.25%	Work in progress
43	DS	47/2	DS-3	Ongoing	Ν	NA	100%	100%	100%	95%	99.25%	Work in progress
44	DS	47/2	DS-4	Ongoing	Ν	NA	100%	100%	100%	95%	99.25%	Work in progress
45	DS	48	DS-1	Completed	Ν	NA	100%	100%	100%	100%	100.00%	Work Completed
46	DS	48	DS-2/A	Ongoing	Ν	NA	100%	100%	95%	90%	95.75%	Work in progress
47	DS	48	DS-3/2	Ongoing	Ν	NA	100%	100%	100%	50%	92.50%	Work in progress
48	DS	48	DS-3/3	Ongoing	N	NA	100%	100%	95%	90%	95.75%	Work in progress
49	DS	48	DS-3/4	Ongoing	N	NA	100%	100%	100%	45%	91.75%	Work in progress
50	DS	48	DS-6	Ongoing	Y	Taka Deposited to DC	100%	100%	100%	90%	98.50%	Work in progress

Table 3-47: Detailed Information of Construction Status of Drainage Sluice for Package-2

CEIP-1 Progress Report No. 71 – March 2021





Page 66 of 101

Table 3-48: Detailed Information of Construction Status of Flushing Sluice for Package-2

#	Type of HS	Polder	Sluice Name	Dropped/ Not Dropped	LA Problem	LA - Current Status	Preparation cofferdam- excavation- dewatering	Foundation sand piling - Sheet Piles	Structure - Concreting Work	Installation CC block placing - Gate	Weighted % progress Mar 2021)	Remarks
Flushi	ng Sluic	e										
1	FS	39/2C	FS-1	Yet to Start	Y	Taka Deposited to DC					0%	Land problem issue has not yet been resolved
2	FS	39/2C	FS-2	Yet to Start	Y	do					0%	Land problem issue has not yet been resolved
3 4	FS FS	39/2C 39/2C	FS-2/1 FS-3	Yet to Start Yet to Start	Y Y	do do					0% 0%	Land problem issue has not yet been resolved Land problem issue has not yet been resolved
5	FS	39/2C	FS-5	Yet to Start	Y	do					0%	Land problem issue has not yet been resolved
6	FS	39/2C	FS-6	Yet to Start	Ŷ	do					0%	Land problem issue has not yet been resolved
7	FS	39/2C	FS-6/1	Yet to Start	Y	do					0%	Land problem issue has not yet been resolved
8	FS	39/2C	FS-6/2	Yet to Start	Y	do					0%	Land problem issue has not yet been resolved
9	FS	39/2C	FS-7	Yet to Start	Y	do					0%	Land problem issue has not yet been resolved
10 11	FS FS	39/2C	FS-8	Yet to Start Yet to Start	Y Y	do					0%	Land problem issue has not yet been resolved
12	FS	39/2C 39/2C	FS-9 FS-10	Yet to Start	Y Y	do do					0%	Land problem issue has not yet been resolved Land problem issue has not yet been resolved
13	FS	39/2C	FS-11	Ongoing	Y	do	100%	100%	97%		83%	Work in progress
14	FS	39/2C	FS-12	Yet to Start	Y	do					0%	Land problem issue has not yet been resolved
15	FS	39/2C	FS-13	Yet to Start	Y	do					0%	Land problem issue has not yet been resolved
16	FS	39/2C	FS-14	Yet to Start	Y	do					0%	Land problem issue has not yet been resolved
17	FS	39/2C	FS-14/1	Yet to Start	Y	do					0%	Land problem issue has not yet been resolved
18	FS	39/2C	FS-15	Yet to Start	Y	do					0%	Land problem issue has not yet been resolved
19 20	FS FS	39/2C 39/2C	FS-16 FS-17	Yet to Start Yet to Start	Y	do do					0%	Land problem issue has not yet been resolved Land problem issue has not yet been resolved
20	FS	39/2C 39/2C	FS-17 FS-17/1	Yet to Start	Y	do					0%	Land problem issue has not yet been resolved
22	FS	40/2	FS-1	Dropped							0.00%	Recommended for repair instead of replacement.
23	FS	40/2	FS-3	Dropped							0.00%	Recommended for demolished
24	FS	40/2	FS-4	Dropped							0.00%	Recommended for repair instead of replacement.
25	FS	40/2	FS-4/1	Ongoing	N	NA	100%	100%	100%	85%	97.75%	Work in progress
26	FS FS	40/2	FS-8 FS-9	Yet to Start Ongoing	N	NA	100%	100%	100%	50%	0.00%	Next year Program
26 27	FS	40/2 40/2	FS-10	Ongoing	N	NA	100%	100%	100%	50%	92.50% 92.50%	Work in progress Work in progress
26	FS	40/2	FS-11	Yet to Start	N	NA	10078	10078	10078	5078	0.00%	Next year Program
28	FS	40/2	FS-13	Dropped							0.00%	Recommended for demolished
29	FS	40/2	Fs-14	Dropped							0.00%	Recommended for repair instead of replacement.
30	FS	40/2	FS-16	Ongoing	N	NA	20%				2.00%	Work in progress
31	FS	40/2	FS-17	Dropped							0.00%	Recommended for dropped from program instead of
												replacement due to land problem.
32 33	FS FS	40/2 41/1	FS-20 FS-1	Dropped	N	NA	100%	100%	100%		0.00%	Recommended for repair instead of replacement. Work in progress
34	FS	41/1	FS-3	Ongoing Ongoing	N	NA	100%	100%	100%	90%	98.50%	Work in progress
35	FS	41/1	FS-5	Ongoing	N	NA	100%	100%	100%	90%	98.50%	Work in progress
36	FS	41/1	FS-6	Ongoing	Y		100%	100%	100%	90%	98.50%	Work in progress
37	FS	41/1	FS-7	Yet to Start	Y	Possession Received					0.00%	Land problem issue has not yet been resolved
38	FS	41/1	FS-8	Ongoing			100%	100%	100%	50%	92.50%	Work in progress
39	FS	41/1	FS-9	Ongoing			100%	100%	100%	50%	92.50%	Work in progress
40 41	FS FS	41/1 41/1	FS-12 FS-15	Dropped Ongoing			100%	100%	100%	90%	0.00% 98.50%	DS-8 is to be construction instead of FS-12. Work in progress
41	FS	41/1	FS-15 FS-16	Dropped			10076	100%	100 %	90%	0.00%	Recommended for repair instead of replacement.
43	FS	41/1	FS-21	Dropped	Y						0%	Shifting to repair of Flushing Sluice
44	FS	41/1	FS-22	Dropped	Y						0%	Shifiting to repair of Flushing Sluice
45	FS	41/1	FS-23	Dropped	Y						0%	Shifiting to repair of Flushing Sluice
46	FS	41/1	FS-24	Yet to Start	Y						0.00%	Re-Settlement problem
47	FS	41/1	FS-25	Ongoing	N	NA	100%	100%			30.00%	Work in progress
48 49	FS	41/1	FS-28	Ongoing	Y		100%	100%	100%		85.00%	Work in progress
49 50	FS FS	43/2C 43/2C	FS-1 FS-1A	Yet to Start Ongoing	Y		100%	100%	99%	25%	0.00% 88.20%	Program for next dry season Work in progress
51	FS	43/2C	FS-1A FS-2	Dropped	1		10070	10070	5570	2370	0.00%	Recommended for repair instead of replacement.
												Recommended for demolish instead of replacement
52	FS	43/2C	FS-3	Dropped							0.00%	as per local resident.
53	FS	43/2C	FS-7	Dropped							0.00%	Recommended for repair instead of replacement.
54	FS	43/2C	FS-8	Ongoing	Y	NA	100%	100%	100%	45%	91.75%	Work in progress
55	FS	43/2C	FS-9	Dropped			10021	10.001	10001	700/	0.00%	Recommended for repair instead of replacement.
56 57	FS FS	43/2C 43/2C	FS-10 FS-12	Ongoing Yet to Start	Y Y	N/A Revised Land Plan under	100%	100%	100%	70%	95.50% 0.00%	Work in progress Program for next year
58	FS	43/2C	FS-13	Yet to Start	N	preparation NA					0.00%	Program for next year
59	FS	43/2C	FS-14	Dropped							0.00%	Recommended for repair instead of replacement.
60	FS	43/2C	FS-15	Dropped							0.00%	Recommended for repair instead of replacement.
61	FS	43/2C	FS-16	Dropped							0.00%	Recommended for repair instead of replacement.
62	FS	43/2C	FS-17	Dropped							0.00%	DS-7 is to be construction instead of FS-17
63	FS	43/2C	FS-18	Completed	N	NA	100%	100%	100%	100%	100.00%	Work is completed
64 65	FS	47/2	FS-1	Ongoing	N	NA	100%	100%	100%	90%	98.50%	Work in progress Recommended for repair instead of replacement.
65 66	FS FS	47/2 47/2	FS-2 FS-3	Dropped Dropped							0.00%	Recommended for repair instead of replacement. Recommended for demolish.
67	FS	47/2 47/2	FS-3 FS-6	Ongoing	N	NA	100%	100%	100%	90%	98.50%	Work in progress
68	FS	47/2	FS-7	Ongoing	N	NA	100%	100%	100%	95%	99.25%	Work in progress
69	FS	48	FS-1	Ongoing	N	NA	100%	100%	100%	90%	98.50%	Work in progress
70	FS	48	FS-3	Ongoing	N	NA	100%	100%	100%	50%	92.50%	Work in progress
71	FS	48	FS-4	Ongoing	N	NA	100%	100%	100%		85.00%	Work in progress

Royal HaskoningDHV Enhancing Society Together Leading Today for Tomerrow



Table 3-49: Detailed Information of Repair of Drainage & Flushing Sluice for Package-2

#	Type of HS	Package	Polder	Sluice Name	Status (Dropped/ Not Dropped)	LA Problem	LA - Current Status	Preparation cofferdam- excavation- dewatering	Foundation sand piling - Sheet Piles	Structure - Concreting Work	Installation CC block placing - Gate	Weighted % progress Mar 2021)	Remarks
Drai	nage Slui	ice											
3	DS	2	40/2	DS-1	Yet to Start	Ν	NA					0.00%	Dropped -DS-1
4	DS	2	40/2	DS-4	Yet to Start	N	NA	10.000	10001	0.504	500/	0.00%	Program for current year
5 6	DS DS	2 2	40/2 48	DS-6 DS-3/1	Ongoing Yet to Start	N N	NA NA	100%	100%	95%	50%	89.75% 0.00%	Work in progress Program for current year
						Y	IN/A						
7	DS	2	48	DS-4	Yet to Start							0.00%	Resettlement issue has not yet been resolved
8	DS	2	48	DS-5	Ongoing	N	NA	100%	100%	100%	25%	88.75%	Work in progress
FIUS	hing Slui		40./2	FC 1	Vet to Ctest							0.00%	March usana Dan anana
2	FS FS	2 2	40/2 40/2	FS-1 FS-2	Yet to Start	Ν	NA	100%	100%	95%		0.00% 82.25%	Next year Program
3	FS	2	40/2	FS-2 FS-4	Ongoing	N	NA	100%	100%	95%	50%	87.00%	Work in progress
4	FS	2	40/2	FS-6	Ongoing Ongoing	N	NA	100%	100%	100%	30.%	85.00%	Work in progress Work in progress
5	FS	2	40/2	FS-6/1	Yet to Start	1.1	IN/A	10070	10070	10078		0.00%	Next year Program
6	FS	2	40/2	FS-12	Yet to Start							0.00%	Next year Program
7	FS	2	40/2	FS-14	Yet to Start	Ν	NA					0.00%	Shop drawing is under process of approval
8	FS	2	40/2	FS-16	Dropped							0.00%	Dropped FS-16
9	FS	2	40/2	FS-18	Yet to Start	Ν	NA					0.00%	Shop drawing is under process of approval
10	FS	2	40/2	FS-19	Ongoing	Ν	NA	100%	100%	100%	50%	92.50%	Work in progress
11	FS	2	40/2	FS-20	Yet to Start							0.00%	Next year Program
12	FS	2	40/2	FS-22	Yet to Start							0.00%	Next year Program
13	FS	2	41/1	FS-2	Completed	Ν	NA	100%	100%	100%	100%	100.00%	Work completed
14	FS	2	41/1	FS-4	Ongoing			100%	100%		30%	34.50%	Work in progress
15	FS	2	41/1	FS-5	Dropped							0.00%	Dropped FS-5
16	FS	2	41/1	FS-11	Yet to Start							0.00%	Next year Program
17	FS	2	41/1	FS-13	Yet to Start							0.00%	Next year Program
18	FS	2	41/1	FS-16	Ongoing			100%	100%		50%	37.50%	Work in progress
19	FS	2	41/1	FS-18	Ongoing	Ν	NA	100%	100%	100%		85.00%	Work in progress
20	FS	2	41/1	FS-19	Yet to Start	Ν	NA					0.00%	Shop drawing is under process of approval
21	FS	2	41/1	FS-21	Ongoing			100%	100%	100%		85.00%	Work in progress
22	FS	2	41/1	FS-22	Ongoing			100%	100%	100%	40%	91.00%	Work in progress
23	FS	2	41/1	FS-23	Ongoing	Ν	NA	100%	100%	100%	50%	92.50%	Work in progress
24	FS	2	41/1	FS-30	Yet to Start	Ν	NA					0.00%	Next year Program
25	FS	2	41/1	FS-29	Yet to Start							0.00%	Next year Program
26	FS	2	43/2C	FS-2	Yet to Start						-	0.00%	Next year Program
27	FS	2	43/2C	FS-6	Ongoing			100%	100%	100%		85.00%	Work in progress
28	FS	2	43/2C	FS-7	Ongoing			100%	100%	100%	_	85.00%	Work in progress
29	FS	2	43/2C	FS-9	Yet to Start							0.00%	Next year Program
30	FS	2	43/2C	FS-14	Ongoing			100%	100%	100%		85.00%	Work in progress
31	FS	2	43/2C	FS-15	Ongoing			100%	100%	100%		85.00%	Work in progress
32	FS	2	43/2C	FS-16	Yet to Start							0.00%	Next year Program
33	FS	2	47/2	FS-2	Ongoing			100%	100%	100%	50%	92.50%	Work in progress
34	FS	2	47/2	FS-4	Ongoing			100%	100%	100%	50%	92.50%	Work in progress

Table 3-50: Detailed Information for Slope Protection Work for Package-2

•	Polder #	Length (Km)	LA Problem	LA - Current Status	Status of Work	Starting Chainage (Km)	End Chainage (Km)	Mobilization	Production of CC Blocks	Placing of CC block	Other related work	Completed Length (km)		Remarks
Package 2								3%	77%	9%	11%			
1	39/2C	4.000	N	Possession received	Yet to Started	24.000	51.000					0.000	0.00%	Embankment Construction not done
2	40/2	0.400	N	Possession received	Completed	1.240	1.640	100%	100%	100%	100%	0.400	100.00%	Work is Completed
3	40/2	0.129	N	Possession received	Yet to Started	12.871	13.000					0.000	0.00%	Embankment Construction is in progress
4	40/2	0.393	N	Possession received	Ongoing	13.184	13.577	100%	40%	15%	20%	0.000	37.35%	Partially done 150m & Work in progress
5	40/2	0.215	N	Possession received	Ongoing	13.745	13.960	90%	70%	50%	50%	0.000	66.60%	Patially done 215 meter & work in Progress
6	43/2C	0.078	Y	Proposal under Preparation	Yet to Started	19.885	19.963					0.000	0.00%	Embankment Construction not done
7	43/2C	0.090	Y	Proposal under Preparation	Yet to Started	19.680	19.770					0.000	0.00%	Embankment Construction not done
8	43/2C	0.093	Y	Proposal under Preparation	Yet to Started	19.460	19.553					0.000	0.00%	Embankment Construction not done
9	48	1.215	N	NA	Ongoing	30.800	32.015	100%	70%	50%	80%	0.400	70.20%	Work in progress. Partial work done for length of 500metre.
12	48	2.285	N	NA	Yet to Started	32.015	34.300					0.000	0.00%	Earth work in embk. is in progress
13	48	0.578	N	NA	Ongoing	34.300	34.878	100%	100%	100%	80%	0.350	97.80%	Work in progress. Partial work done for length of 150 metre.
	Total	9.476										1.150		

Dev Con Leading Teday for Temerrow

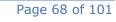


Table 3-51: Detailed Information Bank Protection Work for Package-2

*	Polder	Length (Km)	Status of Work	Starting Chainage (Km)	End Chainage (Km)	Mobilization	Production of CC Blocks	Placing of CC block	Other related work	Completed Length (km)		Remarks
Package 2						3%	85%	9%	3%			
1	39/2C	1.000	Ongoing	42.600	43.600	100%	100%	100%	50%	1.000	98.50%	Work in progress. 850 meter pitching completed
2	39/2C	2.500	Ongoing	51.500	54.000	100%	100%	75%	50%	2.380	96.25%	Work in progress. 1700 meter pitching completed
3	39/2C	0.287	Yet to Start	54.000	54.287					0.000	0.00%	Next year program
4	41/1	0.215	Yet to Start	5.030	5.245					0.000	0.00%	Next year program
5	41/1	0.459	Ongoing	13.230	13.689	100%	100%	70%	70%	0.390	96.40%	Work in progress & 190 meter pitching completed
6	43/2C	0.540	Yet to Start	13.400	13.940					0.000	0.00%	Next year program
7	47/2	0.045	Yet to Start	6.105	6.150						0.00%	Next year program
8	47/2	0.560	Ongoing	6.150	6.710	100%	100%	15%	70%	0.530	91.45%	Work in progress
9	47/2	0.085	Yet to Start	6.710	6.795					0.000	0.00%	Next year program
	Total	5.691								4.300		

Table 3-52: Detailed Information Construction of Closure Dam for Package-2

#	Sluice Closure	Polder	Foundation Construction of the Closure	Closing of the Closure	Final protection of the Closure	Weighted % progress, 31 March 2021	LA Problem	LA - Current Status	Remarks
Clo	osure Dam Const	ruction							
1	Pona upper kha	39/2C				0%	N	NA	Next year Program after completion of adjacent sluice
2	Pona lower khal	39/2C				0%	N	NA	Next year Program after completion of adjacent sluice
3	Junia khal	39/2C	10%			2.50%	N	NA	Next year Program after completion of adjacent sluice
4	Telikhali Khal	39/2C				0%	N	NA	Next year Program after completion of adjacent sluice
5	Bamuner Khal	39/2C				0%	N	NA	Next year Program after completion of adjacent sluice
6	Darulhuda Khal	39/2C				0%	N	NA	Next year Program after completion of adjacent sluice
7	Hetalia Khal	39/2C				0%	N	NA	Next year Program after completion of adjacent sluice
8	Nadmula Khal	39/2C				0%	N	NA	Next year Program after completion of adjacent sluice

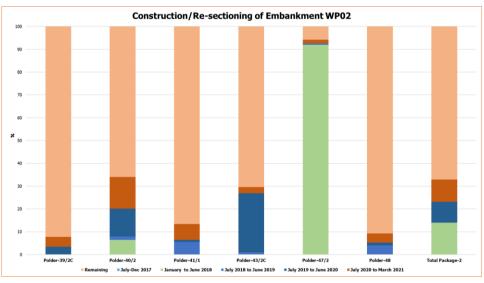
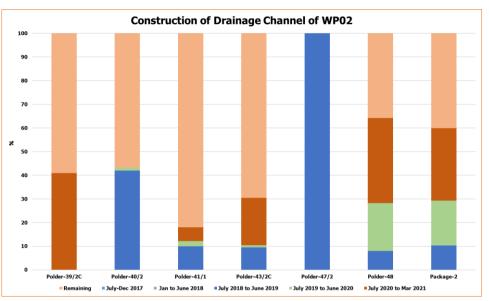


Figure 3-19: Construction/Re-sectioning of Embankment of Package-2







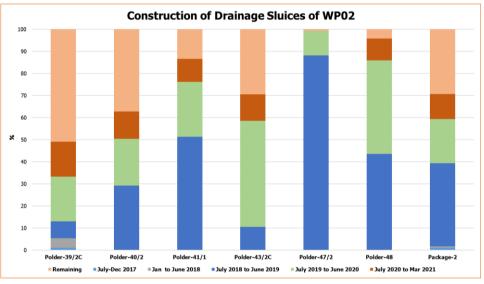


Figure 3-21: Construction of Drainage Sluice of Package-2

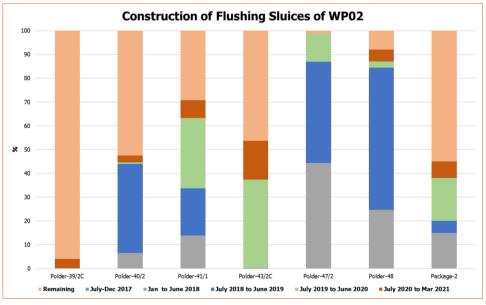
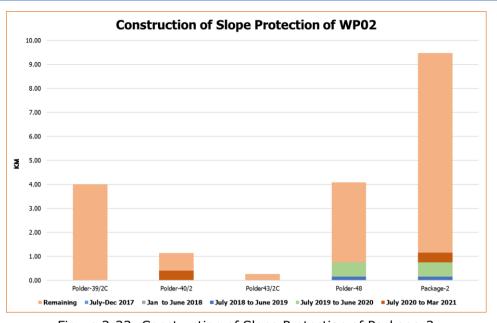
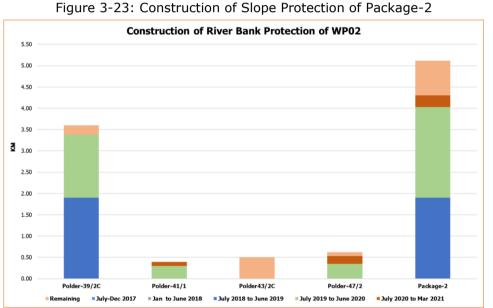


Figure 3-22: Construction of Flushing Sluice of Package-2









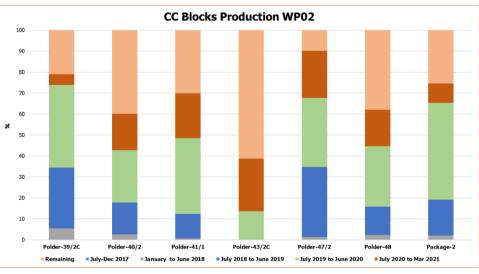


Figure 3-25: CC Blocks Production of Package-2



	Polder	Quantity as per Zero Cost	Cumulative Total		Production during March 2021								
S.N.	Number	Variation (Upto VO No. 01	as of 28 Feb, 2021	40x40x40 (No)	40x40x20 (No)	30x30x30 (No)	40x40x30 (No)	60x60x40 (No)	60x60x60 (No)	Total (No)	as of 31 Mar, 2021		
1	39/2C	5,328,276	4,206,573	0	0	0	0	0	0	0	4,206,573		
2	40/2	429,969	227,339	0	2,537	1,633	27053	0	0	31,223	258,562		
3	41/1	590,650	382,639	23,000	0	3,109	4,222	0	0	30,331	412,970		
4	43/2C	435,342	113,234	50,468	1,217	3,743	0	0	0	55,428	168,662		
5	47/2	482,227	434,713	0	0	0	0	0	0	0	434,713		
6	48	539,493	312,975	0	402	0	10503	9072	1878	21,855	334,830		
	Total =	7,805,957	5,677,473	73,468	4,156	8,485	41,778	9,072	1,878	138,837	5,816,310		

Table 3-53: CC Blocks Production as on March, 2021

3.5.3 Deployment List of Contractor Personnel

The Contractor has established their site offices at Bhandaria, Kalapara, Barguna, Patharghata and their field head quarter at Patuakhali. The deployment list of Contractor staff is appended below in Table 3-54.

SI. No.	Description	Tota	al Nos.	D	haka	Patua	akhali	39,	/2C	40)/2	4	1/1	4	3/2C		47/2		48
		Local	Foreign																
1	Management	14	59	2	6	0	6	4	13	2	10	1	9	2	6	1	0	2	9
2	Technical Staff	59	0	0		0		2		35		3		18		0		1	
3	Admin/Support	12	0	0		0		4		3		2		2		0		1	
4	Operator/Driver	123	0	2		2		15		30		18		23		3		30	
5	Skilled Labor	265	0	1		3		26		60		65		55		5		50	
6	Unskilled Labor	575	0	1		1		53		118		141		131		20		110	
Total=		1048	59	6	6	6	6	104	13	248	10	230	9	231	6	29	0	194	9

Table 3-54: Contractor Staffs available in Package-2

3.5.4 Equipment mobilization

The site works of Package-2 are going on with sufficient machineries and equipment. Mobilisation List of Equipment for Package-2 are reflected in Table 3-55 below.

SI. No.	Description	Polder 39/2C	Polder 40/2	Polder 41/1	Polder 43/2C	Polder 47/2	Polder 48	Total
1	Excavator	24	22	10	20	3	18	97
2	Bull Dozer	2	3	1	1		4	11
3	Dump Truck	8	24	13	13	2	32	92
4	Tractor		41	9	4			45
5	Pay Loader	5	2	3	4	1	4	19
6	Vibratory Roller	3	1	1			1	6
7	Generator	8	5	7	8	2	8	38
8	Vibro Hammer for Sheet Piling	1	1	2	1		1	6
9	Concrete Batching Plant	4	1				3	8
10	Concrete Transit Mixer	1	5	4	7	9	8	34
11	Concrete Pump and CC block making machine	5	1	1			1	8
12	Flat top barge / pontoon for dumping Hard Rock /C.C.Block	2		1		1		4

Table 3-55: Mobilisation List of Equipment for Package-2

CEIP-1 Progress Report No. 71 – March 2021

Royal

HaskoningDHV

Page 72 of 101



SI. No.	Description	Polder 39/2C	Polder 40/2	Polder 41/1	Polder 43/2C	Polder 47/2	Polder 48	Total
13	positioning system for monitoring placing of hard materials and equipment for placing of blocks	3		3				6
14	Tug boat	3		1		1		5
15	Long boom Crane	1					1	2
16	Double drum power driven mooring winches	1						1
17	Roller	1						1
18	Hand operated soil compactor		5	3	1		2	11
19	Concrete mixer machine with appropriate size of hopper	5	12	12	14	9	7	59
20	Concrete vibrator machine			12	12	9	16	49
21	Generator for site electrification	1	6	1	1	1	3	13
22	Power pump	4	13	10	4		64	95
23	Water pump	54	22	43	27	9	10	165
24	Sand Piling Equipment	2		4	4			10
25	Water Sprinkler	1	1	1	1		1	5
26	DGPS						1	1
27	Total Station	1						1
28	RTK-GPS Base,Rover and Data logger(TCU/TSC- 3)with software	2	2	1	2	2	1	10
	Sub-Total	142	167	134	124	49	186	802



Figure 3-26: Bank Protection with Pitching Works (Polder 39/2C)



Figure 3-27: Ongoing Slope Protection Works (Polder 40/2), Barguna





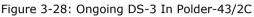




Figure 3-29: Embankment work for Km 14+000-Km 16+000 in Polder-40/2



Figure 3-30: Dumping the CC block work at km 53+390 to km 53+418 in Polder 39/2C



Figure 3-31: Dumping the CC block work at km6+150 to km 6+710 in Polder-47/2

3.5.5 Plans for execution of works please replace the above figure by a new good one either by D/S or F/S

Program for Month of April 2021

Polder 39/2C:

CC Block Manufacturing Yard 1: (A) Nadmulla

No program

CC Block Manufacturing Yard2: (A2) Charkhali

• To manufacture monthly scheduled of 20,000 Nos. blocks (40x40x30 cm)

CC block manufacturing yard 3: (B) Telikhali

• To manufactured monthly schedule of 20,000 nos. (40x40x40)

Other Construction Activities

- Construction of approach dyke of DS-7&12 ;
- Continue construction works for DS-8, DS-10, & DS-11;
- Start the construction work of FS-13, 15, DS-9 &13;
- Start of dumping work & end termination work at Telekhali & Charkhali;
- To Progress the construction of embankment work;
- Re-started the manufacture of CC blocks.
- To Progress the work of DS-2, 4, 6 & FS-11.

Polder 40/2:

- Construction of approach dyke of FS-4/1, FS-9, FS-10, DS-4/5, DS-7A, DS-10;
- Installation of gate in FS-9, FS-10, DS-10 & DS-7A;
- To continue the manufacture CC Blocks;
- To progress the re-sectioning work of embankment;

HaskoningDHV

• To progress the slope protection work from Km 13.7450 to Km 13.960 & other locations;

Page 74 of 101



- To progress the construction work of DS-1, 8 & 9;
- To start the construction work of DS-7 & 10A: .

Polder-41/1:

- To continue manufacturing of CC Blocks at Gulbunia & other sluices locations;
- Construction of approach dyke of DS-1, DS-5, DS-7, DS-8, DS-9, FS-1, FS-3 & FS-8.
- Construction of approach dyke & opening of diversion channel of DS-6, FS-9 & FS-15;
- To progress with the works of DS-3, DS-4, DS-10, FS-6, FS-5, FS-25 & FS-28
- To progress the construction/re-sectioning work of embankment; ٠

Polder 43/2C

- To engaged more equipment & manpower for the re-sectioning work of embankment;
- Make progress with the construction work of FS-1 (A), DS-1, DS-2, & DS-4;
- Construction of approach dyke in DS-3, DS-5, FS-8, FS-10.
- To progress the manufacturing of CC blocks for river bank protection work;
- To Progress the repair works of flushing sluices.

Polder-47/2

- Bring the gates in operation in DS-1, DS-2, DS-3, DS-4, FS-1, FS-6 & FS-7 with opening of diversion channel.
- To progress the construction work of retired embankment
- To complete the repair work of FS-2 & FS-4.
- To progress & complete the river bank protection works. ٠

Polder-48:

- To increase the production rate of manufacturing CC Blocks: •
- Make substantial progress with the slope protection work of sea dyke at Kuakata Beach
- Install gates in DS-3/2, DS-3/4, FS-1, FS-3 & FS-4 & placing of CC blocks in apron with other • works;
- Make progress with the work of DS-2A, DS-3/3 & DS-6 to complete in all respect; •
- Complete the repair work of Drainage Sluice DS-5.
- Make progress the re-sectioning works of embankment.

Other structures and embankment works are planned to be started very soon. Site activities on all structures will go through first, second, third and fourth dry season. The majority of the sites works are scheduled during these four main dry seasons.

Construction of Regional Office Building at Patuakhali, Kalapara and 3.5.6 Pathorghata,

Regional Office Building at Patuakhali: Contractor prepared a detailed design of the Regional Office Building at Patuakhali which was submitted to Project Director, CEIP-1, PMU, and was approved. Approved detailed design was sent to the contractor to start the building at Patuakhali. The contractor started the work on 17th April, 2019 and building work is in progress. The overall progress is about 90%.

Vertical Extension of BWDB's Existing Office Building at Kalapara, Patuakhali: The Building has been completed and handed over to the competent authority.

Rest house Re-construction at Pathorghata, Barguna: Re-construction work of Rest House at Pathorghata has been dropped as per decision of the employer and the saved money will be

CFTP-1 Progress Report No. 71 – March 2021

Royal



used to construct the Office Building cum Rest House at Bhandaria, Pirojpur District. The variation order for the construction of the Office Building cum Rest House at Bhandaria has been submitted to PMU vide Engineer's ref. RDCOR_BC5883-100_L002586_JHL_MAR dated; 28th May, 2020.

Boundary Wall at Pathorghata BWDB Colony: The boundary wall has been completed.

Laboratory Building at Patuakhali: The building has been completed and handed over.

3.5.7 Emergency works in different Polders

The Summary as well as the Details of the emergency works in different Polders are reflected in the following tables as below.

SI. No.	Name of Polder	Total Length	Total Cost Estimate (BDT)
01	Polder-39/2C	0.177	1,666,992.00
02	Polder-40/2	0.35	2,795,174.46
03	Polder-41/1	0.0509	560,125.89
04	Polder-43/2C	0	0.00
05	Polder-47/2	0.848	6,872,990.26
06	Polder-48	0	0.00
	Total =	1.426	11,895,283

Table 3-56: Summary of Emergency works under the head of "Environmental Mitigation Works"

Total available budget as per Contract is BDT: 12,000,000.00

Table 3-57: Summary of Emergency works under the head of "Physical & Price Contingency"

SI. No.	Name of Polder	Total Length	Total Cost Estimate (BDT)
01	Polder-39/2C	0.379	3,489,400
02	Polder-40/2	0	0
03	Polder-41/1	0	0
04	Polder-43/2C	0.185	2,190,292
05	Polder-47/2	0.708	3,228,320
06	Polder-48	0.508	12,359,617
	Total =	1.780	21,267,629.59

Total budget available for Physical & Price Contingency as per Contract is 500,000,000.00



SI. No.	Polder No.	Chainage From	Chainage To	Length (Km)	Name of location	Engineer Approved Date	Estimated Cost in BDT	Remarks	Year
1.	Polder-41/1	5.139	5.190	0.051	Burir Char Barguna	22-Aug-17	560,125.89	Environmental Mitigation Work (Specified Provisional Sum)	FY 2017-18
2.	Polder-47/2	6.168	6.618	0.450	Kalapara	2-0ct-17	1,454,046.70	Environmental Mitigation Work (Specified Provisional Sum)	FY 2017-18
3.	Polder-47/2	6.635	6.660	0.025	Kalapara	2-0ct-17	154,515.16	Environmental Mitigation Work (Specified Provisional Sum)	FY 2017-18
4.	Polder-40/2	12.920	12.989	0.069	Tafalbaria Pathorghata	14-Nov-17	2,795,174.46	Environmental Mitigation Work (Specified Provisional Sum)	FY 2017-18
5.	Polder-40/2	13.215	13.411	0.196	Amount 27,95,174.46	14-Nov-17		Environmental Mitigation Work (Specified Provisional Sum)	FY 2017-18
6.	Polder-40/2	13.992	14.077	0.085	Amount 27,95,174.46	14-Nov-17		Environmental Mitigation Work (Specified Provisional Sum)	FY 2017-18
7.	Polder-39/2C	54.195	54.372	0.177	Nadmulla	16-May-18	1,666,992.00	Environmental Mitigation Work (Specified Provisional Sum)	FY 2017-18
8.	Polder-47/2	6.453	6.478	0.025	Kalapara	15-Jul-18	168,575.92	Environmental Mitigation Work (Specified Provisional Sum)	FY 2017-18
9.	Polder-47/2	31.28	31.408	0.128	Kalapara	15-Jul-18	1,418,282.41	Environmental Mitigation Work (Specified Provisional Sum)	FY 2017-18
10.	Polder-47/2	34.305	34.525	0.220	Kalapara	15-Jul-18	3,677,570.07	Environmental Mitigation Work (Specified Provisional Sum)	FY 2017-18
			Total	1.426			11,895,282.61		

Table 3-58: Detailed of Emergency Works under the head of "Provisional Sum"



		Table	e 3-59: Detai	led of Emer	gency works und	der the head of	"Physical & Price C	ontingency	
SI. No.	Polder No.	Chainage From	Chainage To	Length (Km)	Name of location	Engineer Approved Date	Estimated Cost in BDT	Remarks	Year
1	Polder-39/2C	0.275	0.440	0.165	Bhandaria, Bamuner Khal	24-Mar-18	1,677,973.00	Physical and Price Contingency	FY 2017-18
3	Polder-39/2C	54.512	54.600	0.088	Nadmulla	9-Sep-19	775,917.00	Physical and Price Contingency	FY 2019-20
4	Polder-39/2C	54.608	54.678	0.070	Nadmulla	9-Sep-19	616,858.00	Physical and Price Contingency	FY 2019-20
5	Polder-39/2C	54.010	54.066	0.056	Nadmulla	29-11-20	418,652.35	Physical and Price Contingency	FY 2019-20
1	Polder-43/2C	19.449	19.509	0.060	Kalapara	09-May-20	2,190,291.84	Physical and Price Contingency	FY 2019-20
2	Polder-43/2C	19.646	19.771	0.125	Kalapara	10-May-20		Physical and Price Contingency	FY 2019-20
2	Polder-47/2	6.300	6.375	0.075	Kalapara	01-Aug-18	555,379.53	Physical and Price Contingency	FY 2017-18
3	Polder-47/2	6.550	6.592	0.042	Kalapara	01-Aug-18	290,209.45	Physical and Price Contingency	FY 2017-18
4	Polder-47/2	6.670	6.692	0.022	Kalapara	01-Aug-18	109,704.67	Physical and Price Contingency	FY 2017-18
5	Polder-47/2	6.710	6.727	0.017	Kalapara	01-Aug-18	103,196.95	Physical and Price Contingency	FY 2017-18
6	Polder-47/2	6.265	6.745	0.480	Kalapara	09-May-20	1,870,572.37	Physical and Price Contingency	FY 2019-20
7	Polder-47/2	2.545	2.617	0.072	Pairpur	10-May-20	299,257.47	Physical and Price Contingency	FY 2020-21
6	Polder-48	31.060	31.220	0.160	Kuakata	08-Apr-19	2,414,561.67	Physical and Price Contingency	FY 2017-18
7	Polder-48	31.280	31.408	0.128	Kuakata	29-Jul-18	1,840,849.69	Physical and Price Contingency	FY 2018-19
8	Polder-48	34.305	34.525	0.220	Kuakata	08-Jun-18	8,104,205.60	Physical and Price Contingency	FY 2018-19
Total				1.780			21,267,629.59		

Table 3-59: Detailed of Emergency Works under the head of "Physical & Price Contingency"



3.5.8 Finance (Invoices) Contractor Package-2

IPC-01 of Contractor Package-2 concerned the first instalment of the 5% Advanced payment and was paid on 28 June 2017;

IPC-02 concerned the second instalment of the 5% Advanced payment which was recommended by the Engineer and was paid by the Employer on June 2018;

IPC-3 was recommended by the Engineer and paid by the Employer on 20 June 2018;

IPC-4 was submitted to the Employer on 29th October 2018 by the Engineer with recommendation for payment and paid by the Employer on 19 December 2018;

IPC-5 was submitted to the Engineer on 27 December 2019 and it was sent by the Engineer to the Employer on10 January 2019 with recommendation for payment and paid by the Employer on 30 January 2019;

IPC-6 was submitted to the Engineer on 28 February 2019 and the IPC was sent by the Engineer to the Employer on 14 March 2019 with recommendation for payment and paid by the Employer on 28 March 2019;

IPC-7 has been submitted to the Engineer on 28 April 2019 and the IPC was sent by the Engineer to the Employer on 05 May 2019 with recommendation for payment and paid by the Employer on 22 May 2019;

IPC-8 has been submitted to the Engineer on 25 June 2019 and the IPC was sent by the Engineer to the Employer on 27 June 2019 with recommendation for payment and paid by the Employer on 27 June 2019;

IPC-9 has been submitted to the Engineer on 29 June 2019 and the IPC was sent by the Engineer to the Employer on 30 June 2019 with recommendation for payment and paid by the Employer on 30 June 2019;

IPC-10 has been submitted to the Engineer on 22 October 2019 and the IPC was sent by the Engineer to the Employer on 05 November 2019 with recommendation for payment and paid by the Employer on 22 December 2019;

IPC-11 has been submitted to the Engineer on 04 February 2020 and the IPC was sent by the Engineer to the Employer on 06 February 2020 with recommendation for payment and paid by the Employer on 19 February 2020;

IPC-12 has been submitted to the Engineer on 04 March 2020 and the IPC was sent by the Engineer to the Employer on 07 March 2020 with recommendation for payment and paid by the Employer on 24 March 2020;

IPC-13 has been submitted to the Engineer on 25 April 2020 and the IPC was sent by the Engineer to the Employer on 18 May 2020 with recommendation for payment;

IPC-14 has been submitted to the Engineer on 28 June 2020 and the IPC was sent by the Engineer to the Employer on 30 June, 2020 with recommendation for payment and paid by the Employer on 30 June, 2020.

IPC-15 has been submitted to the Engineer on 14 March 2021 and the IPC was sent by the Engineer to the Employer on 22 March, 2021 with recommendation for payment.

3.5.9 Contract Modifications

The variation order for the construction of the Office Building cum Rest House at Bhandaria has been prepared following the instructions of the Project Director and submitted to PMU vide Engineer's Ref. No. RDCOR_BC5883-100_L002586_JHL_MAR dated; 28th May, 2020. The Engineer has not yet received any instruction in this respect from the Project Director, CEIP-1.

The Contractor was requested to submit an Updated Revised Work Program considering the Completion date of the Contract is 30th June, 2022 receiving a verbal consent from the Competent Authority. Accordingly, the Contractor submitted an Updated Revised Work Program and that was reviewed by the Engineer and submitted to the PMU vide Consultant's letter No. RDCOR_BC5883-100_L002900 _JHL_MAR dated: 20th January, 2021.The Contractor submitted the S-curve based on the Revised Updated Work Program and that has been reviewed by the Consultants and incorporated in the Monthly Progress Report of March, 2021.

6. The Contractor submitted a Claim for Extension of Time and the Claim was evaluated by the Engineer and the Claim evaluation report was submitted to PMU vide Engineer's Ref. No. RDCOR_BC5883-100_L002759_JHL_MAR dated; 25th October, 2020. The submitted evaluation report was reviewed by the PMU and provided some observations on the report. Accordingly, the report was corrected and submitted to the PMU vide Engineer's letter no. RDCOR_BC5883-100_L002844_JHL_MAR dated: 27th December, 2020. The Employer informed that the notice for formal Extension of Time could not be issued till the validity period of Performance Security is extended. Accordingly, the Contractor has been requested to extend the validity period of Performance Security up to 28th July, 2023. As per report of the Contractor this is under process.

					Year		2017	2018	20	19						20	120											2021									202	2		
			Ī	/	Schedul	led	7	12	11	12	1	2	3	4	5	6	7	8	9	10	11	12	1	2	3	4	5	6	7	8	9	10	11	12	1	2	3	4	5	6
Bill No.	Description	Value (Taka)	Weight	Presious Th	iis Month	To Date																																		
1	General	114,147,100.00	1.08%	0.65%	0.00%	0.65%		0.16	-			-	4.94	-					-					3.76	3.76	3.76	3.76	3.76	3.76	3.76	3.76	3.76	3.76	3.76	3.76	3.76	3.76	98, <u>1</u> 3,76	99, 945 3.76	3.76
2	Construction Re-sectioning of Embankment	1,757,533,176.00	16.69%	4.88%	1.04%	5.92%		11.88	3.48	80.14	33.91	121.17	85.91	19.21	9.18	2.99		-	0.12			15.58	39.66	123.49	137.02	145.85	147.02	44.47	11.14	11.14	11.07	145.53	142.46	135.27	133.35	⁹³ -121,88	114.85	118.97	108.39	4.43
3	Excavation/Re-excavation of Drainage Channel	191,966,386.45	1.82%	0.95%	0.23%	1.18%						0.71	0.81	9.92	8.69				-			2.64	13.86	17.82	19.20	18.74	19.20	10.92	-		-	12.46	12.31	^{86, 9} 12,46	12.46	12.02	8.85			-
4	Construction of Drainage Shice	1,564,264,329.54	14.8%	10.42%	0.88%	11.30%		40.88	22.14	124.45	73.92	107.83	112.14	51.03	16.03	0.37	1.78	-				5.99	39.88	41.78	54.98	83.45	91.61	64.47				164.57	71.81	83.72	61.70	45.95	40.88	31.54	28.90	-
5	Repairing of Drainage Staice	18,234,536.00	0.176	0.09%	0.01%	0.10%		0.01	0.11	3.07	0.88	1.38	0.16	0.22			0.49					0.95	1.04	2.21	3.63	4.54	2.56	3.94%	74.405	74.86%	75.32%			-			-			
6	Construction of Flushing Inlets	877,089,164.92	8,33%	3.84%	0.20%	4.03%		4.30	15.16	47.61	40.78	20.37	24.56	8.06	0.62	0.25	2.29					11.44	12.46	42.86	54.78	6. 52(68.83	82.38	50.46				63.40	72.36	55.78	34.53	33.20	34.78	35.74	35.06	
7	Repairing of Hushing Inlets	16,495,126.00	0.16%	0.08%	0.01%	0.09%		0.02	0.39	1.81	0.58	0.84	0.39	0.23	0.01	0.19	-					0.56	4.53	0.70	62, 158 60, 508 1,47	1.69	1.54	0.85				0.68	0.48	0.56	0.69	0.44	-		-	-
8	Embankment Slope Protection Work	1,318,889,277.05	12.52%	6.62%	0.48%	7.09%		19.26	96.30	-160.38	27.54	48.43	37.02	9.09	4.35	-	12.67		2.50	0.06	0.38	53.615	55. 193.45	45.97	45.97	45.97	45.97	70.66	31.15	31.15	30.14	88.96	87.96	86.33	76.46	67.99	71.01	67.79	16.89	-
9	River Bank Protection Work	3,635,041,044.15	34.52%	29.57%	0.23%	29.81%		160.76	173.01	-	69.65	189.69	53.86	50 18. 13% 7.51	615 51.4 040	51,785	51.836 159.07	-	-	1.14	7.57	35.88	54.24	80.07 50.005	14822	149.45	131.66	121.65				73.97	93.97	71.34	67.17	47.17	47.17	43.60	29.25	-
10	Dismantling Work of the Existing Sluices & Roads	57,489,951.02	0.55%	0.09%	0.00%	0.09%			-	-	-	42. 415	44.335				.015	· • •	-48.20	48.275	a.2/1 4k	20 N.		7.35	7.35	7.35	7.35	1.17	-		-	7.35	7.35	3.43	3.43	2.73	2.73	2.73	1.72	
11	Construction of Khal Crossing Closure	101,123,200.00	0.96%	0.00%	0.00%	0.00%			-	-	38. 023			-		/.			-				-	8.36	16.53	21.33	12.62	5.16				5.51	10.67	16.18	16.18	9.96	5.51			-
	Sub Total	9,652,273,291.13	91.65%	57.18%	3.07%	60.26%		237.26	310.59	96.70	47.26	490.42	319.79	105.27	45.31	3.80	176.30	-	2.61	1.20	7.95	95.50	199.13	384.27	489.92	550.96	545.68	373.57	46.05	46.05	44.97	466.19	503.13	468.83	409.72	345.10	329.54	304.13	223.97	8.19
1	Daywork (Provisional Sum)	51,240,887.20	0.49%	0.00%	0.00%	0.00%						27. 97	21.91%	30.67%	02.100	02.101							-	-	-	-		12.97	12.97	12.97	12.97	12.97	-	-		-	-	-		
2	Specified Provisional Sum	64,364,491.00	0.61%	0.15%	0.00%	0.15%					25.1	23											-	4.84	4.84	4.84	4.84	4.84				4.84	4.84	4.84	4.84	4.84	4.84	4.84	4.84	
3	Provisional Sum for Physical and Price Contingencies	174,934,840.32	1.6%	0.09%	0.00%	0.09%					[
	Sub Total	290,540,218.52	2.76%	0.24%	0.00%	0.24%				10. 10.	/ ·					-	-	-	-	-			-	4.84	4.84	4.84	4.84	17.81	12.97	12.97	12.97	17.81	4.84	4.84	4.84	4.84	4.84	4.84	4.84	-
1	Estimated VAT & IT	588,304,642.34	5.59%	0.00%	0.00%	0.00%					915													25.76	29.67	27.78	27.51	18.87	2.30	2.76	2.70	23.50	30.45	28.39	24.85	20.94	20.00	18.48	13.58	0.41
	Sub Total	588,304,642.34	5.59%	0.00%	0.00%	0.00%			9.0		-		-			-	-	-	-	-	-		-	25.76	29.67	27.78	27.51	18.87	2.30	2.76	2.70	23.50	30.45	28.39	24.85	20.94	20.00	18.48	13.58	0.41
	Grand Total	10,531,118,151.99	100.00%	57.43%	3.07%	60.50%		237.26	310.59	96.70	247.26	490.42	319.79	105.27	45.31	3.80	176.30		2.61	1.20	7.95	95.50	199.13	414.86	524.43	583.58	578.03	410.26	61.33	61.79	60.64	507.51	538.42	502.07	439.41	370.88	354.39	327.45	242.39	8.60
	Temporary Savings	956,751,125.00																																					\square	
	Contract Amount	11,487,869,276.99																																					\rightarrow	
Scheduler	Monthly Accomplishment					(0.00%	2.22%	2.44%	4.39%	1.92%	3.896	2.48%	0.82%	0.35%	0.05%	0.38%	0.00%	0.61%	0.01%	0.06%	0.72%	1.49%	3.11%	3.93%	4.38%	4.34%	3.08%	0.46%	0.46%	0.45%	3.81%	4.04%	3.77%	3.30%	2.78%	2.66%	2.46%	1.82%	0.06%
Scheduler	Cumulative Accomplishment						0.00%	10.64%	38.02%	42.41%	44.33%	48.13%	50.61%	51.43%	51.78%	51.83%	52.21%	52.21%	52.82%	52.83%	52,89%	53.61%	55.10%	58.21%	62.15%	66.52%	70.86%	73.94%	74.40%	74.86%	75.32%	79.12% 8	83.16%	86.93%	90.22%	93.01%	95.66%	98.12%	99.94%	100.00%
Actual M	onthly Accomplishment						0.00%	2.15%	2.44%	4.39%	1.55%	3.08%	1.08%	1.16%	1.29%	0.13%	0.06%	0.00%	0.61%	0.01%	0.06%	0.72%	1.09%	2.73%	3.07%															
Actual Cu	mulative Accomplishment						0.00%	10.64%	38.02%	42.41%	44.33%	48.13%	50.61%	51.43%	51.78%	51.83%	52.21%	52.21%	52.82%	52.83%	52,89%	53.61%	54.70%	57.43%	60.50%															
Slippage								0.00%	0.00%	0.00%	0.00%	0.00%	0.00%	0.00%	0.00%	0.00%	0.00%	0.00%	0.00%	0.00%	0.00%	0.00%	-0.40%	-0.78%	-1.64%															
IPC NO.								IPC No.4 (2018.12)		IPC No.10 (2019.11)		IPC No.11 (2020.02)	IPC No.12 (2020.05)		IPC No.13 (2020.05)	PCNo.14 (2020.06)									IPCNn.15															
Cumulati	se Amount of IPC in BDT						-	516,846,581.84	2,698,548,481.03	2,945,821,214.62	2,945,821,214.62	3,230,166,005.20	3,412,443,660.00	3,412,443,660.00	4,634,728,322.93	5,082,904,274.21	5,082,904,274.21	5,082,904,274.21	5,082,904,274.21	5,082,904,274.21	5,082,504,274.21	******	5,082,904,274.21	5,265,181,928.75	5,457,344,015.87															
Current/	amount of IPC in BDT							252,984,708.63	-	247,272,733.59		284,344,790.58	182,277,654.80		1,222,284,662.93	448,175,951.28	-	-	-		-		-	-																
Cumulati	se IPC Percentage						0%	4.91%	25.62%	27.97%	27.97%	30.67%	32,40%	32.40%	44.01%	48.27%	48.27%	48.27%	48.27%	48.27%	48.27%	48.275	48.27%	50.00%	51.82%															

Legend: SCHEDULE Actual Paymen

Figure 3-32: S-Curve for Package-2



Page 81 of 101

3.5.10 Tentative Forecast of Payment of Package-W-2:

IPC No.	Month of Submission	Forecast Value of IPC in BDT	Remark
IPC No.15	March, 2021	191,962,165.00	IPC No. 15 has been submitted by the Contractor with a value of BDT 191,962,165.12 and the IPC has been sent by the Engineer to the Employer on 22 March, 2021 with recommendation for payment.
IPC No.16	April, 2021	551,538,260.00	
IPC No.17	June, 2021	827,307,390.00	
	Total=	1,570,807,815.00	

Table 3-60: Revised Tentative forecast of Payment for FY 2020-21 of Package-2

3.6 Task D: Project Management Support Services

3.6.1 Financial Projection

Disbursements of funds for IPCs are well-known and the planned future disbursements depend on the work plan works scheduling. IPC is submitted when the monetary value of the works done over a new period reaches a threshold value (percentage of the contract value). In general, during a good construction season, each IPC amount of every month to be minimum US\$ 5.82 Million and US\$ 5.46 Million for Package-1 & Package-2 respectively considering the completion date up to June, 2021 for Package-1 and June, 2022 for Package-2. The Contractor of Package-1 has submitted IPC No.24 which is under review by the Consultants and the Contractor of Package-2 has not submitted any IPC during the month of March, 2021. The next IPCs are, however, expected by April, 2021 for both the Packages.

3.6.2 Modification of Consultancy Contract

The Modified Contract No.03 of DDCS & PMS Consultants has been signed by the Project Director and the Consultants on 15th December, 2019. Addendum No. 1 of DDCS & PMS Consultancy Services has been submitted to PMU vide Engineer's Ref. No. RDCOR_BC5883-100_L002743_JHL_AAM dated; 12th October, 2020. The approval of the Addendum No. 1 is in process. However, the Employer has approved the Extension of Time (EOT) for the Consultancy Services for "Detail Design, Construction Supervision and Project Management Support" Contract No. CEIP-1/B2, B3 & C1/S-2 up to June 30, 2022 with the condition that no claim will be acceptable due to this Extension of Time which is communicated to the Team Leader of the Consultants by the Project Director vide Memo No. CEIP-1/S-21/130 dated: 28th January, 2021.

3.7 Consultant Inputs

CEIP-1

3.7.1 Staffing and staff changes approved or in process during the month

Description of Staffs	Position	Original Staff	Current Staff	Remarks
	Team Leader	Jean Henry Laboyrie	Jean Henry Laboyrie	
	Design Engineer	Alec Sleigh	Arend jan van de kerk	
A. International	River Training Engineer	Bert te Slaa	Bert te Slaa	
	Sociologist/Resettlement Specialist	Dr. Salim Zaman	Dr. Salim Zaman	
Key Staff	Quantity Surveyor - 1	Barbara Hellet	Mr. Rainier Manansala	
	Quantity Surveyor - 1	Barbara Hellet	Dela Cruz	
	Construction Resident Engineer - 1	Trevor Morish Hale	Trevor Morish Hale	

Table 3-61: Overview of Staffing (including Proposed Replacements)



Progress Report No. 71 – March 2021 Royal HaskoningDHV Enhancing Society Together Leading Teday for Temerrow

Description of Staffs	Position	Original Staff	Current Staff	Remarks
	Construction Resident Engineer - 2	Gerard Pichel	GM Akram Hossain	
	Contract Management Specialist	Rob Brouwer	Rob Brouwer	
	Procurement Specialist	Barbara Hellet	Barbara Hellet	
	Environmental Specialist	Henk Blok	Henk Blok	
	Morphological Modeler	Henrik Rene Jensen	Henrik Rene Jensen	
	Environmental Specialist	Anders Malgrem Hansen	Anders Malgrem Hansen	
	Quantity Surveyor - 2	Andrew Cook	Andrew Cook	
	Sociologist/Resettlement Specialist	Roy Timmer	Dr. Salim Zaman	
	Geo-Technical Engineer	Joost van der Schrier	Joost van der Schrier	
International	Estuary and River Morphology	Joost van der Schnei		
lon-Key Staff	Modeler	Bo Brahtz Christensen	Bo Brahtz Christensen	
	River and Coastal Expert	Ranjit Galappatti	Ranjit Galappatti	
	Deputy Team Leader	Md. Habibur Rahman	Md. Habibur Rahman	
	Deputy Resident Engineer - 1	Mazibur Rahman Khan	Mr. A.K.M. Sayeed Uddin	
National Key	Deputy Resident Engineer - 2	Md. Gulzer Hossain	Mr. Mohammad Ali	
Staff	Re-settlement Specialist/Sociologist	Kh. Khairul Matin	Md. Zainal Abedin	
			Md. Anwar Hossain	
	Design Engineer	Md. Anwar Hossain Bhuiyan	Bhuiyan	
A. National	Geo-Technical Engineer	Md. Nurul Islam	Md. Nurul Islam	
on-Key Staff	Design Engineer	Mr. Mahbubur Rahman	Mr. Mahbubur Rahman	
.,		Sheikh Muhammad Abdur	Sheikh Muhammad Abdur	
	Environmentalist	Rashid	Rashid	
	Sociologist/Resettlement Specialist	Md. Ferdous Rahman	Md. Ferdous Rahman	
	Geographical Information System			
	Expert	Md. Monirul Haque	Md. Monirul Haque	
	Procurement Specialist	Md. Humayun Kabir	Md. Humayun Kabir	
	Senior Estimator - 1	Md. Ansar Ali Mia	Md. Ansar Ali Mia	
	Senior Estimator - 2	Md. Nazrul Islam	Md. Nazrul Islam	
	Survey Engineer - 1	Pankaj Kumar Moitra	Pankaj Kumar Moitra	
	Survey Engineer - 2	Md. Amirul Islam	Md. Amirul Islam	
	Survey Engineer - 3	ABM Anwar Haidar	Abu Taiub Mia	
	Junior Design Engineer - 1	Ms. Selina Akhter	Ms. Selina Akhter	
	Junior Design Engineer - 2	Ms. Shaikh Naureen Laila	Ms. Selina Akhter	N/A
	Auto CAD Specialist - 1	Ms. Marjan Mallik	Md. Asadujjaman	
	Auto CAD Specialist - 2	Biprojit Paul	Ms. Nahid Farjana	
	River and Coastal Expert	Md.Zahirul Haque Khan	Md.Zahirul Haque Khan	
	Construction Supervision Engineer -1	Md. Mukhlesur Rahman	S.M. Saiful Islam	
	Construction Supervision Engineer - 2	Shyamal Kumar Dutta	Shyamal Kumar Dutta	
	Construction Supervision Engineer - 3	SK Golam Quader	Md. Mainul Islam	N/A
	Construction Supervision Engineer - 4	Abdul Jalil	AKM Mazibur Rahman	
	Quality Control Specialist - 1	Md. Abdur Razzaque Khan	Md. Delowar Hossain	
	Quality Control Specialist - 1 Quality Control Specialist - 2	Md. Sekendar Ali	Md. Rafigul Alam	
	Procurement / Contract Management			
	Specialist	Md. Tafazzal Ali	Md. Aminur Rahman	
	Environmental Specialist	Dr. Quazi Alamgir Kabir	Abu Bakr Siddique	
	Resettlement Specialist/Sociologist	Md. Mustafizur Rahman	Md. Mustafizur Rahman	N/A
	Land Acquisition Officer	Benu Gopal Dey	Kh. Mahabub Alam	
	Geo-Technical and Foundation Specialist	Mizanur Rahman	Ashraf UI Abedin	N/A
	Mechanical Engineer - 1	Monojit Kumar Bagchi	Monojit Kumar Bagchi	N/A
	Mechanical Engineer - 1 Mechanical Engineer - 2	Md. Rashidul Islam	Md. Rashidul Islam	11/74
		Dr. Santosh Kumer Sarker	Dr. Santosh Kumer Sarker	
	Agronomist			N/A
	Fisheries Expert	Md. Mokammel Hossain	Md. Mokammel Hossain	N/A
	Senior Estimator - 2	Md. Nazrul Islam	Md. Nazrul Islam	N/A
	Economist	Md. Aminul Islam	Md. Aminul Islam	
	Construction Supervision Engineer - 5	Md. Sadiqul Islam	Md. Sadiqul Islam	
	Construction Supervision Engineer - 6	Md. Ghiasuddin Ahmad	Md. Ghiasuddin Ahmad	
	Quality Control Specialist - 3	Md. Ali Jinnah	Md. Ali Jinnah	
	Quality Control Specialist - 4	Md. Harun Ur Rashid	Md. Harun Ur Rashid	
Others Staffs	Office Manager	Md. Shahadat Hossain	Md. Shahadat Hossain	
	Office Manager (Khulna)	Jakir Hossen	Md. Mizanur Rahman	
		Mehede Hasan	Mehede Hasan	

CEIP-1 Progress Report No. 71 – March 2021 Royal HaskoningDHV Enhancing Society Together Leading Teday for Tomerrow CDDID



Description of Staffs	Position	Original Staff	Current Staff	Remarks		
	Accounts Officer (Dhaka)	Md. Fazlul Karim Khan	Md. Fazlul Karim Khan			
	Accounts Officer (Dhaka)	Md. Badarudduza	Md. Badarudduza			
	Office Secretary (Dhaka)	Mahmuda Islam	Mahmuda Islam			
	Computer Operator (Dhaka)	Md. Abdulla Al Mamun	Md. Abdulla Al Mamun			
	Computer Operator (Dhaka)	Md. Delowar Hossain	Md. Delowar Hossain			
	Field Engineer	Md. Hasibur Rahman	Md. Hasibur Rahman			
	Field Engineer	Md. Lakidul Islam	Md. Lakidul Islam			
	Field Engineer	Md. Samsul Alam -1	Md. Samsul Alam			
	Field Engineer	Md. Jamal Uddin	Md. Jamal Uddin			
	Field Engineer	Khandaker Shamim Ahmed	Khandaker Shamim Ahmed			
	Field Engineer	Md. Monirul Islam	Md. Monirul Islam			
	Field Engineer	Md. Shohel Rana	Md. Shohel Rana			
	Field Engineer	Md. Abdulla Al Mamun	Md. Abdulla Al Mamun			
	Field Engineer	Md. Rakibul Islam Nahid	Md. Rakibul Islam Nahid			
	Field Engineer	Md. Lutfor Rahman	Md. Lutfor Rahman			
	Field Engineer	Sufia Parvin	Sufia Parvin			
	Field Engineer	Kamrul Hasan	Kamrul Hasan			
	Field Engineer	Mst. Mousumi Khatun	Mst. Mousumi Khatun			
	Field Engineer	Noor A Alam	Noor A Alam			
	Field Engineer	Pritom Mondal	Pritom Mondal			
	Field Engineer	S.M. Shamim Hasan	S.M. Shamim Hasan			
	Field Engineer	Md. Monir Hossain	Md. Monir Hossain			
	Field Engineer	Md. Istique Uddin	Md. Istique Uddin			
	Lab Technician	Md. Aminur Rahman	Md. Aminur Rahman			
	Lab Technician	Md. Rubayat Hossain	Md. Rubayat Hossain			
	Lab Technician	Swapan Kumar Sarker	Swapan Kumar Sarker			
	Lab Technician	Md. Ohidul Islam Sheikh	Md. Ohidul Islam Sheikh			
	Office Secretory (Patuakhali)	Abdullah Al Masun	Abdullah Al Masun			
	Computer Operator (Khulna)	Hosnewara Khatun	Hosnewara Khatun			
	Computer Operator	Md. Bellal Hossain	Md. Bellal Hossain			
	Computer Operator	Md. Kazi Rezaul Hoque	Md. Kazi Rezaul Hoque			
	Computer Operator	Md. Jakaria Islam	Md. Jakaria Islam			
	Office Peon	Md. Jahangir Alam	Md. Jahangir Alam			
	Office Peon	Md. Gaffar Sarker	Md. Gaffar Sarker			
	Office Peon (Khulna)	Md. Sojib Hossen	Md. Sojib Hossen			
	Office Peon (Patuakhali)	Md. Rownagul Islam	Md. Rownaqul Islam			
	Office Peon (Patuakhali)	Md. Babul Akhter	Md. Babul Akhter			
	Office Peon (Dhaka)	Sohan Mia	Sohan Mia			
	Messenger (Dhaka)	Sheikh Rabiul Islam	Sheikh Rabiul Islam			
	Cleaner/ Chowkidar	Md. Shohidul Islam	Md. Shohidul Islam			
	Cleaner/ Chowkidar	Nargis Begum	Nargis Begum			
	Chowkidar (Khulna)	Ariful Islam	Ariful Islam			

3.7.2 Monthly Tentative Forecast of Payment for DDCS & PMS Consultants:

Table 3-62: Revised Tentative forecast of payment for DDCS & PMS Consultants for FY 2020-2021

Invoice No.		Submission Month	Projected Value of Invoice (BDT)/(EURO)	Actual Value of Invoice (BDT)/(EURO)	Remarks
Local Cur	rency				
LC-34		October, 20	19,589,003.00		
LC-35		December, 20	14,669,770.00		
LC-36		January, 21	13,811,729.00		
LC-37		March, 21	25,000,000.00		
LC-38		May, 21	25,000,000.00		
LC-39		June, 21	25,000,000.00		

CEIP-1 Progress Report No. 71 – March 2021 Page 84 of 101





Invoice No.		Submission Month	Projected Value of Invoice (BDT)/(EURO)	Actual Value of Invoice (BDT)/(EURO)	Remarks
	·	Total	123,070,502.00		
Foreign (Currency				
LC-34	July-August, 20	October, 20	62,739.00		
LC-35	September- October,20	December, 20	94,638.00		
LC-36	Nov-Dec, 20	January, 21	96,035.00		
LC-37	January - February 21	March, 21	111,023.00		
LC-38	March-April 21	May, 21	111,548.00		
LC-39	May-June 21	June, 21	120,117.00		
	1	Total	596,099.00		

3.7.3 Finance (Invoices) RHDHV/DDCS & PMS Consultants

Table 3-63: Overview of Consultants Invoices since Project Inception

SI No. of	Payme	nt in EURO		Pa	yment in BDT	
Invoices	Amount invoiced	Date submitted	Date paid	Amount invoiced	Date submitted	Date paid
Advance Payment	481,134.90	30-Dec-14	1-Apr-15	59,249,809.60	30-Dec-14	1-Apr-15
Invoice No 1	50,908.14	25-May-15	11-Jun-15	1,119,426.94	15-June-15	16-Jun-15
Invoice No 2	129,241.61	25-May-15	11-Jun-15	5,952,195.13	17-June-15	16-Jun-15
Invoice No 3 (Part)	60,000.00	21-June-15	22-Jun-15	7,967,524.20	30-Jun-15	30-Jun-15
Invoice No 3 (Part)	70,282.49	21-June-15	06-Oct-15	33,150,070.88	30-Jun-15	27-Sep-15
Invoice No 4	206,972.03	27-Sep-15	02-Dec-15	14,332,732.78	27-Sep-15	29-Nov-15
Invoice No 5	169,555.53	15-Nov-15	10-Dec-15	25,991,948.77	30-Nov-15	10-Jan-16
Invoice No 6	74,062.24	17-Jan-16	04-Feb-16	14,590,698.64	03-Jan-16	27-Jun-16
Invoice No 7	201,749.51	01-June-16	30-Jun-16	15,016,503.44	19-June-16	30-Jun-16
Invoice No 8	140,967.65	01-June-16	30-Jun-16	692,718.66	19-June-16	30-Jun-16
	0.00			36,351,389.86	19-June-16	10-Nov-16 (Partly Paid)
Invoice No 9	153,881.30	30-June-16	30-Jun-16	19,138,626.07	27-Nov-16	02-Mar-17
Invoice No 10	243,824.28	23-Oct-16	09-Nov-16	15,095,311.81	27-Nov-16	02-Mar-17
Invoice No 11	224,255.11	06-Nov-16	1-Jun-17	15,623,144.38	07-Dec-16	18-May-17
Invoice No 12	211,748.62	15-Jan-17	1-Jun-17	51,335,041.98	15-Jan-17	18-May-17
Invoice No 13	149,954.66	10-Apr-17	1-Jun-17	25,796,446.77	16- Mar-17	18-May-17
Invoice No 14	51,073.50	3-May-17	18-06-17	9,847,754.23	1 Jun-17	29-Jun-17
Invoice No 15	359,744.20	16-Oct-17	10-Dec-17	18,863,496.23	29-Jun-17	29-Jun-17 (Partly Payment)
	0.00	16-Oct-17	10-Dec-17	3,123,876.54	10-Dec-17	10-Dec-17 (Partly Payment)
Invoice No. 16	82,732.65	26-Oct-17	10-Dec-17	28,318,643.89	10-Dec-17	29-Jan-18
Invoice No. 17	129,562.33	22-Nov-17	03-Dec-17	1,597,5427.00	10-Dec-17	29-Jan-18
Invoice No. 18	216,541.94	25-Feb-18	30-Apr-18	18284749.64	19-Apri-18	30-Apr-18
Invoice No. 19	126,541.94	15-Apr-18	30-Apr-18	25067376.46	19-Apri-18	30-Apr-18
Invoice No. 20	90,204.56	4-Jun-18	9-Jun-18	36,031,005.53	27-May-18	9-Jun-18
Invoice No. 21	85,705.24	21-June-18	30-Jun-18	18,677,806.77	30-June-18	30-June-18
Invoice No. 22	135,163.94	10-Sep-18	23-Dec-18	20,437,707.45	10-Oct-18	09-Dec-18
Invoice No. 23	122,330.66	01-Jan-19	30-Mar-19	127,219,58.17	20-Dec-18	20-Feb-19

CEIP-1

Progress Report No. 71 – March 2021

Royal HaskoningDHV Page 85 of 101



SI No. of	Payme	ent in EURO		Pay	ment in BDT	
Invoices	Amount invoiced	Date submitted	Date paid	Amount invoiced	Date submitted	Date paid
Invoice No. 24	94,865.43	01-Jan-19	25-Mar-19	12,123,246.79	11-Feb-19	25-Mar-19
Invoice No. 25	101,908.93	14-Mar-19	25-Mar-19	28,104,552.17	21-May-19	30-May-19
Invoice No. 26	102,016.32	26-Jun-19	27-Jun-19	14,008,004.31	27-Jun-19	27-Jun-19
Invoice No. 27	88,698.49	30-Jun-19	30-Jun-19	14,240,648.43	30-Jun-19	30-Jun-19
Invoice No. 28	24,002.59	19-Dec-19	20-Jan-20	37,413,649.93	19-Dec-19	20-Jan-20
Invoice No. 29	60,375.90	19-Dec-19	20-Jan-20	21,506,237.37	19-Dec-19	20-Jan-20
Invoice No. 30	199,141.45	24-Feb-20	25-Feb-20	19,736,470.06	27-Feb-20	25-Feb-20
Invoice No. 31	97400.49	18 Mar-20	30-Jun-20	28,623,021.06	08-May-20	17-May-20
Invoice No. 32	82,884.43	8-May-20	30-Jun-20	18,373,088.31	08-May-20	17-May-20
Invoice No. 33	67,391.39	30-Jun-20	30-Jun-20	18,132,800.03	30-Jun-20	30-Jun-20
Invoice No. 34	62,739.09	14-Oct-20	12-Jan-21	14,624,097.66	14-Oct-20	12-Jan-21
Invoice No. 35	94,637.90	13-Dec-20	12-Jan-21	10,962,805.39	03-Dec-20	12-Jan-21
Invoice No. 36	96,035			13,811,729		
Total Amount Invoiced =	5,140,236.44			787,819,061.33		



Annex 1: Updated Physical Site Works: Package-1& 2

Package-1 (weightage basis)

BoQ Item	Activitiy Name	Unit	Weightage	Weight (Partial)	Name of Work	Quantity as per VO No. 4	Actual Quantity	Percentage Completed		Achieved Weightage	Status as of March 2021	Cotract Value as per Variation No. 4 (BDT)	Cumulatative Value of Work Executed (BDT)	Cumulatative Expenditure (BDT)	Projection (BDT during FY 2020- 21
Item No. 1 General	Mobilisation		7.52%					90.00%	6.772%	6.7723%	90.00%	496,465,529.00	446,818,976.10	460,322,085	36,143,444
Item No. 2 Embanki	ment Construction/ Re-sectioning	Cum	21.96%			5,877,718	5,785,495	98.43%	21.615%	21.6149%	98.43%	1,448,823,605.00	1,426,091,058.72	1,290,473,034	217,738,554
Item No. 3 Drainage	e Channel Excavation/ Re-excavation	Cum	2.18%			1,517,116.65	1,311,588.15	86.45%	1.888%	1.8876%	86.45%	144,057,665.00	124,541,726.13	135,278,828	28,380,876
Item No. 4 Drainage		No	9.89%							9.7847%		668,068,356.80		695,748,862.99	77,171,378
item no. 4 brainage			5.05 %	0.47%	Casting Block size 40cm x 40cm x 20cm.	106,373	99,268	93.32%	0.434%	5.104170	50.5170	30,694,992.88	28,644,798.13	05571407002.55	,,,,,,,,,,,,,,,,,,,,,,,,,,,,,,,,,,,,,,,
					Casting Block size 40cm x 40cm x 20cm.	90,898	70,210	77.24%	0.259%			22,142,752.80	17,103,246.73		
					Other Drainage Sluices Construction Works	615,230,611.12	615,230,611	100.00%	9.091%			615,230,611.12	615,230,611.12		
	Christ Baratia	No	0.13%							0.1221%	95.90%	8,401,731.00	8,057,240.44	7 207 711 02	2,589,063
Item No. 5 Drainage	е зилсе керал	INO	0.1376	0.000		2.747	2.407	03.330/	0.0150/	0.1221%	95.90%			7,287,711.03	2,589,065
					Casting Block size 40cm x 40cm x 20cm. Casting Block size 30cm x 30cm x 30cm.	3,747 4,911	3,497	93.32% 77.24%	0.015%			1,081,234.32	1,009,016.00 924,046.76		
					Other Drainage Sluices Repair Works	6,124,178	6,124,178	100.00%	0.014%			6,124,177.68	6,124,177.68		
lass bla 6 Chucking	Inlat Construction	NI	5 709	0.03%	Other Drainage sidices Repair Works	0,124,170	0,124,170	100.0076	0.05576	E C1C20/	00.500/	378,908,707.59		209 525 592 79	21 562 200
Item No. 6 Flushing	Inlet Construction	No	5.70%							5.6163%	98.59%			308,535,583.78	31,563,300
					Casting Block size 40cm x 40cm x 20cm. Casting Block size 30cm x 30cm x 30cm.	56,323 76,019	52,561 58,718	93.32% 77.24%	0.230%			16,252,564.00 18,518,228.00	15,167,014.92 14,303,633.58		
					Other Flushing Inlets Construction Works	344,137,916	344,137,916	100.00%	5.170%			344,137,915.59	344,137,915.59		
Item No. 7 Flushing	Inlet Repair	No	1.25%							1.2147%	97.31%	82,361,662.08	80,142,698.83	24.398.080.38	32,915,000
item net i neting	iner nepui			0.08%	Casting Block size 40cm x 40cm x 20cm.	17,425	16,261	93.32%	0.071%	1.211770	57.5170	5,028,158.00	4,692,314.85	2 1,550,000.50	52,513,000
					Casting Block size 40cm x 40cm x 20cm.	33,966	26,236	77.24%	0.097%			8,274,117.00	6,390,996.90		
					Other Flushing Inlets Repair Works	69,059,387	69,059,387	100.00%	1.047%			69,059,387.08	69,059,387.08		
Item No. 8 Embanki	ment Slope Protection Work	Km	21.68%							17.8922%	82.52%	1,430,472,110.00		1,332,743,539.47	386,431,539
Territorio Erribaria	inclusion for the control of the con		21.00%	6.08%	Casting Block size 40cm x 40cm x 40cm.	729,950	615,248	84.29%	5.121%	17.052270	02.5270	400,844,743.00	337,857,527.01	(,552,145,555.41	500,451,555
					Casting Block size 40cm x 40cm x 40cm.	2,310,203	1,751,597	75.82%	7.289%			634,312,437.71	480,935,959.13		
					Casting Block size 40cm x 40cm x 20cm.	222,844	160,947	72.22%	1.101%			100,560,583.44			
					Other Embankment Slope Works	294,754,345.85	289,053,176.26	98.07%	4.381%			294,754,345.85	289,053,176.26		
Item No. 9 River Ba	nk Protection Work	Km	22.72%							20.4649%	90.08%	1,498,882,474.37	1,350,213,115.75	1,408,814,494.91	181,592,001
				11.12%	Casting Block size 40cm x 40cm x 40cm.	1,335,844	1,125,935	84.29%	9.371%			733,565,236.88	618,295,589.90		
					Casting Block size 40cm x 40cm x 20cm.	282,163	213,936	75.82%	0.890%			77,473,494.91	58,740,436.68		
					Casting Block size 30cm x 30cm x 30cm.	2,110,963	2,110,807	99.99%	8.266%			545,430,610.37	545,390,303.09		
				0.03%	Casting Block size 40cm x 40cm x 30cm.	4,800	3,467	72.22%	0.024%			2,166,048.00	1,564,410.29		
				2.13%	Other Bank Protection Works	140,247,084.22	126,222,375.79	90.00%	1.913%			140,247,084.22	126,222,375.79		
Item No. 10 Dismant	ling Work	Km	2.03%			133,991,406	93,793,984.20	70.00%	1.422%	1.4216%	70.00%	133,991,406.00	93,793,984.20	21,629,597.30	24,375,000
Item No. 11 Closure	Dam Construction	Km	2.77%							2.7726%	100.00%	182,925,081.00	182,925,081.00	66,543,311.66	116,381,769
				0.69%	Foundation Construction of the Closure	45,731,270	45,731,270.00	100.00%	0.693%			45,731,270.00	45,731,270.00		
				0.55%	Closing of the closure	36,585,016	36,585,016.00	100.00%	0.555%			36,585,016.00	36,585,016.00		
				1.52%	Final Protection Work of the Closure	100,608,795	100,608,795.00	100.00%	1.525%			100,608,795.00	100,608,795.00		
Schedule	e of Day work		0.36%			23,712,392	18,993,034	80.10%	0.288%	0.2879%	80.10%	23,712,392.00	18,993,033.50	3,231,892	20,480,500
Environr	nental Mitigation Works		0.91%			60,200,000	56,491,360	93.84%	0.856%	0.8562%	93.84%	60,200,000.00	56,491,359.67	55,791,359.67	4,408,640
	ncy Works		0.89%			58,913,141	58,913,141	100.00%	0.893%	0.8929%		58,913,141	58,913,141.00	51,931,697.94	
Physical	and Price Contingencies		0.00%			241,086,859	304,075,783	126.13%	0.000%			241,086,859	304,075,783.40	21,800,153.14	95,990,510
Tempora	ary Savings		0.00%			111,842,485	-	0.00%	0.000%			111,842,485	0.00		
Estimate	d Adjustment in VAT (BDT)											85,164,872			
	d Adjustment in IT (BDT)											189,384,811			
			100.00%							l					

Royal HaskoningDHV Enhancing Society Together Leading Today for Tomerrow Page 87 of 101

Package-2

BoQ Item	Activitiy Name	Unit	Weightage	Weight (Partial)	Name of Work	Quantity as per VO No. 01	Actual Quantity of work executed	Percentage Completed	Weighted Percentage	Achieved Weightage	Status on Mar 2021	Value (BDT) as per VO No. 01	Cumulatative Value of Work Executed (BDT)	Cumulatative Expenditure (BDT)	Projection (BDT during FY 2020- 21
Item No. 1	General Mobilization		1.17%					55.73%	0.65%	0.651%	55.73%	114,147,100.00	63,611,301.59	69,189,088.05	15,000,000.00
Item No. 2	Embankment Construction/ Re-sectioning	Cum	17.98%			7,028,144	2,313,128	32.91%	5.92%	5.916%	32.91%	1,757,533,176.00	578,445,632.35	330,690,504.28	548,869,671.77
Item No. 3	Drainage Channel Excavation/ Re-excavation	Cum	1.96%			1,196,248.73	716,782.08	59.92%	1.18%	1.176%	59.92%	191,966,386.45	115,024,628.99	48,127,683.78	47,929,846.32
Item No. 4	Drainage Sluice Construction	No	16.00%							11.297%	70.61%	1,564,264,329.54	1,104,509,189.32	978,676,118.33	505,830,933.27
				0.93%	Casting Block size 40cm x 40cm x 40cm.	90,872	51,834	57.04%	0.53%			90,450,353.92	51,593,461.42		
				0.44%	Casting Block size 30cm x 30cm x 30cm.	177,079	92,646	52.32%	0.23%			43,030,197.00	22,512,943.32		
				14.63%	Other Drainage Sluices Construction Works	1,430,783,778	1,030,402,784	72.02%	10.54%			1,430,783,778.62	1,030,402,784.57		
				14.0376	Other Dramage Stores Construction works	1,430,703,770	1,030,402,704	12.0270	10.5476						
Item No. 5	Drainage Sluice Repair	No	0.19%							0.102%	54.53%	18,234,536.00	9,942,438.45	741,213.57	7,628,722.55
				0.03%	Casting Block size 40cm x 40cm x 20cm.	12,365	14,173	114.62%	0.04%			3,326,185.00	3,812,476.62		
				0.05%	Casting Block size 30cm x 30cm x 30cm.	20,000	10,464	52.32%	0.03%			4,860,000.00	2,542,700.53		
				0.10%	Other Drainage Sluices Repair Works	10,048,351	3,587,261	35.70%	0.04%			10,048,351.00	3,587,261.31		
Item No. 6	Flushing Inlet Construction	No	8.97%							4.032%	44.95%	877,089,164.92	394,239,912.94	242,455,894.97	213,143,463.72
				0.68%	Casting Block size 40cm x 40cm x 40cm.	67,196	38,329	57.04%	0.39%			66,884,210.56	38,151,182.26		
				0.29%	Casting Block size 30cm x 30cm x 30cm.	118,648	62,075	52.32%	0.15%			28,831,464.00	15,084,316.60		
				7.99%	Other Flushing Inlets Construction Works	781,373,490	341,004,414	43.64%	3.49%			781,373,490.36	341,004,414.08		
ltem No. 7	Flushing Inlet Repair	No	0.17%							0.091%	53.74%	16,495,126.00	8,863,771.02	3,709,712.59	48,323,905.91
				0.02%	Casting Block size 40cm x 40cm x 20cm.	6,390	7,324	114.62%	0.02%			1,718,910.00	1,970,216.38		
				0.05%	Casting Block size 30cm x 30cm x 30cm.	21,000	10,987	52.32%	0.03%			5,103,000.00	2,669,835.55		
				0.10%	Other Flushing Inlets Repair Works	9,673,216	4,223,719	43.66%	0.04%			9,673,216.00	4,223,719.08		
Item No. 8	Embankment Slope Protection Work	Km	13.49%							7.093%	52.58%	1,318,889,277.05	693,450,825.52	475,197,388.90	731,727,253.94
				3.67%	i) CC Block: 40cm x 40cm x 30cm.	862,037	385,563	44.73%	1.64%			358,607,392.00	160,394,243.12		
				1.83%	ii) CC Block: 40cm x 40cm x 40cm.	321,340	261,667	81.43%	1.49%			178,665,040.00	145,486,903.10		
				1.75%	iv) CC Block: 60cm x 60cm x 40cm.	85,910	68,019	79.17%	1.39%			171,283,062.50	135,612,881.25		
				3.16%	v) CC Block: 60cm x 60cm x 60cm.	101,059	49,069	48.55%	1.54%			309,207,190.53	150,134,947.23		
				3.08%	Other Embankment Slope Works	301,126,592.02	101,821,850.82	33.81%	1.04%			301,126,592.02	101,821,850.82		
Item No. 9	River Bank Protection Work	Km	37.18%							29.809%	80.18%	4,050,125,322.64	3,246,674,504.04	3,053,296,555.39	479,294,923.59
				32.78%	Casting Block size 40cm x 40cm x 40cm.	5,763,564	4,693,269	81.43%	26.69%			3,560,345,080.96	2,899,188,222.87		
				0.67%	Casting Block size 40cm x 40cm x 30cm.	158,497	70,891	44.73%	0.30%			73,242,624.00	32,759,211.06		
				3.73%	Other Bank Protection Works	364,564,708.15	275,457,431.92	75.56%	2.82%			416,537,617.67	314,727,070.11		
Item No. 10	Dismantling Work of sluices and road	Km	0.59%							0.087%	14.76%	57,489,951.02	8,487,726.05	11,244,893.83	1,920,000.00
				0.385%	Dismantling Works of existing roads	37,628,302	4,515,396	12.00%	0.05%			37,628,301.90	4,515,396.23		
				0.203%	Dismantling Works of existing Sluices	19,861,649	3,972,330	20.00%	0.04063%			19,861,649.12	3,972,329.82		
Item No. 11	Construction of Khal Crossing Closures	Km	1.03%			101,123,200	316,010	0.31%	0.00%	0.003%	0.31%	101,123,200.00	316,010.00		63,202,000.00
Item No. 12	Construction of Road Pavement over Embankment	Km	0.00%			-	-	0.00%	0.00%	0.000%	0	0.00	0.00		0.00
Item No. 13	Construction of RCC Flood Wall	Km	0.00%			-	-	0.00%	0.00%	0.000%		0.00	0.00		0.00
	Schedule of Day work		0.52%			51,240,887	-	0.00%	0.00%	0.000%	0.00%	51,240,887.20	0.00		4,050,000.00
	Environmental Mitigation Works		0.66%			64,354,491	14,651,755	22.77%	0.15%	0.150%	22.77%	64,364,491.00	14,654,031.73	6,754,873.03	1,500,000.00
	Emergency Works (Charge to Physical Contingencies)		0.09%			9,212,768	9,212,768	100.00%	0.09%	0.094%	100.00%	9,212,767.58	9,212,767.58	24,535,573.39	
	Physical and Price Contigencies					490,787,232	-	0.00%	0.00%	0.000%		490,787,232.42	0.00	0.00	5,000,000.00
	Temporary Savings											216,601,686.83			
	Estimated Adjustment in VAT (BDT)											243,531,659.13		69,124,608.77	
	Estimated Adjustment in IT (BDT)											344,772,983.21		143,399,984.99	
			1		1										

CEIP-1 Progress Report No. 71 – March 2021

Page 88 of 101



Annex 3: Labour Influx Report

Initial information on labour influx risks, requirements and implication for work package W-01 under CEIP-1

		1. PROJECT DATA
1.1	Name of Project	Coastal Embankment Improvement Project - Phase I (P128276)
1.2	Contract Package	Package-1
1.3	Date of Commencement	January 2016
1.4	Date of Completion	June 2021
1.5	Location	Polder-32 and Polder-33 under Khulna district; & Polder-35/1; Polder-35/3 under Bagerhat District
1.6	Name and Contact Information (email/phone) of Contractor	CHWE, mainland China
1.7	Name and Contact Information (email/phone) of all sub- Contractors	Project Manager Mr. Sun Huaxin; No sub-contractors; about 56 Chinese and skilled workers influx; 01 Indian worker; local labour and foremen about 610 persons;
1.8	Type of Works (single site, linear, clustered and construction duration)	Civil engineering/hydraulic works: earthen embankment; water control sluices; river bank protection works; embankment slope protection works; closure dam; offices and site buildings; excavation of sediment internal channels (khals); social re-afforestation; single and localized sites, stand-alone site for construction of one structure or one stretch of embankment etc; These are the standard engineering interventions in a typical coastal polder in Bangladesh, since 'time immemorial'; no rocket science; a lot of manual labour work activities, for men and women both;

		2. INITIAL SCREENING LABOR INFLUX REQUIREMENTS AND IMPLICATIONS
2.1	Will the project potentially involve an influx of migrant workers? If yes, are there also foreign labourers mobilized on site?	construction sites; foreign labourers yes, Chinese & Indian, around 56 persons including middle technicians and
2.2	Is the influx of non-local workforce significant for the local community?	



		2. INITIAL SCREENING LABOR INFLUX REQUIREMENTS AND IMPLICATIONS
		At least certain percentage of local people would have been mobilized in civil work that would be beneficial for the local people.
2.3	What are the opportunities for local laborers?	Of course there were opportunities for local worker in civil work. Local residents are poor people with virtually no mobility or transport facilities and are employed in agriculture, aquaculture and civil construction works such as road, buildings etc. in 'urban' areas, mostly intermittent job contracts. There is some small business such as small shops, chicken and duck breeding/farm, aquaculture, and motorbike repair workshops etc which do not employ many people; e.g. Polder-35/1 is located 100 km away from the city of Khulna, hence not much influx from Khulna to Polder-35/1; due to few numbers of small rudimentary road tracks, there is hardly any economic traffic to the 4 Polders; one needs to cross many rivers with (small) ferries; labour market is non-existent for local laborers; Recently for polder-32, 206 local workers engaged for construction workers; P-33, 80 local workers; P-35/1, 207 local workers; P-35/3, 70 local workers. There are no women because, for heavy civil work women are not suitable. By negotiating we fixed the salary, so there is no unsatisfactory and no complain.
2.4	Frequency of outsider's visit	Chinese labourers are generally permanently stationed and working; they live together inside a fenced compound, with professional security guards; Non-local labours are regular, but they have the seasonal vacation during rainy season.
2.5	Environmental sensitivity of the project site	
2.6	Community experience with similar projects?	Much community experience yes as all 139 coastal polders were built back in the 1970s and 1980s and had undergone many subsequent small and big interventions, emergency works, repair and recovery after huge flood disaster events etc.; local labourers are fully familiar with similar types of civil engineering works; And also familiar with the similar movement of non-local labour because in coast region in different time different improvement work have done throughout the specific period.

	3.	SOCIO-ECONOMIC CONSIDERATIONS
3.1	How similar are local and migrant labour backgrounds? (cultural, religious and demographic considerations)	



Page 90 of 101

		Group means not like two separate parts. Both local and non-local workers are working as a part of the project as like a team work.
3.2	Are there increased competitions for resources (e.g. accommodation, water, food, fuel) with the local	Absolutely not;
	community?	
3.3	Given local community characteristics any specific	No adverse impact is anticipated at the moment;
	adverse impacts anticipated?	

	4. LOCAL CO	MMUNITY (Please provide Pol	der wise description of Facil	ities)		
4.1	Size of Local Population	found from the RAP docum		the project area has lesser density. It is 2, 33, 35/1 and 35/3 the total population ely.		
4.2	Working age population and capacity (education, skills, experience)	The labour force (age between 15 and 59 year), the actual number of people available for work is 61%. The labour force includes both the employed and the unemployed. According to BBS, 30% of the people fall in the age group 1-15 year. The literacy rate in the project area roams around 58% whereas the national figure is 51.8%. The livelihood of 66.1% of people depends on agriculture activities;				
4.3	Working age population capacity	<i>Education</i> No information is available	<i>Skill</i> No information	<i>Experience</i> No information		
4.4	Local capacity for infrastructure, services, utilities, health (please provide a short brief)	Inside the 4 Polders, both earthen and pucca roads are available and there are waterways also. There are academic institution, market, religious institution, local government offices, providing necessary public services to the local people. Motor bikes play important role to communicate in project areas. Auto rickshaw is main transportation vehicle; No there is no impact of these facility due to the inflow of chines people.				
4.5	Availability of accommodation, food, water (please provide a short brief)	Contractor provides adequ workers;		and food, protective sheds etc to their		
4.6	Are there any security considerations?	Not from the local governments; Contractor is now paying for the security force mainly in work site cum residential sites.				
4.7	Are there any marginalized, vulnerable, ethnic, indigenous- communities?	Some marginalized and vul but there are no ethnic and		roject side like other places of the country		

	5. MAINTENANCE OF OTHER LABOR RECORDS					
5.1	Is a copy of photo ID of each labourer kept	Yes. NID for local workers and visa copy for chinese workers; no sub-contractors;				
	with the Contractor/ Sub-contractor?					
5.2	Is contact information of labour's next-of-kin	Yes. Family members are mostly close-by. Chinese contractor recruits mainly from the locality;				
	kept for each labourer?					



6. LABOR PROFILE (Please provide Polder wise information)

This data is to be collected for each Polder where civil works has commenced, and cover the regular labour, temporary labour, labour hired through subcontractors or labour contractors / groups.

6.1	Number of laborers by sex	Male		Femal	Total		
		295			2	297	
6.2	Number of laborers by skill	Skilled	Semi-skilled		Unskilled		Total
		195	95			7	297
6.3	Number of laborers by origin	Local (same or adjoining district)			Other Country		<i>Total</i> 297
		190	20			24	
6.4	Number of laborers by age	18-2	5	25-50		Above 50	Total
		108		137		52	297
6.5	Source of labour	Contractor	Subcontractor	Indepe	endent	Other	Total
		297	0	0		0	297

	7. FACILITIES (Please provide Polder wise description of Facilities)					
7.1	Details of labour camps	Number	Permanent/Temp.	Location	Distance from nearest village/habitation	
		2	Permanent	Every CC blocks	Almost within 100m	
		4	Temporary	yard and every work site		
7.2	Type of housing in labour camp on leased land (temporary shelters / kuchha /pukka)	Work site have te	mporary shelter but cc	block yard has puk	ka house	
7.3	Is there any housing on public land like roadsides, open fields and other spaces?	No. Only housing	exist inside the constru	uctional premises.		
7.4	Is there any housing in rented accommodation in residential areas? If so, who is it rented by?	Yes, for the Chine	se and Bangladeshi sei	nior staff. Contracto	or rents the buildings themselves	
7.5	How many laborers have families on/near worksite?		ers do not live with th he local worker mostly		ne their family member visit here for ily	
7.6	Likelihood of family members accompanying (visiting)	They hardly visit		rers have family ho	mes close by; daily transport is done	
7.7	Is drinking water available on site and at the campsite?	Yes				
7.8	Are latrines and urinals provided on site and at the campsite?	Yes				
7.9	Are First Aid facilities provided on site?	Yes				
7.10	Does a doctor visit the worksite / campsite	Yes				

CEIP-1 Progress Report No. 71 – March 2021



Page 92 of 101

	regularly?	
7.11	Is there a tie-up with a hospital or dispensary near the worksite / campsite	Yes
7.12	Is there a facility for cooking / canteen facility for all labour?	Yes
7.13	Are leisure activities / facilities available for all labour	Yes
7.14	Is transport to and from the worksite provided to labour?	Yes, for migrant labourer but no provision for unskilled local labourer.

		8. SUPERVISION BY LABOR OFFICIALS
8.1	Has the worksite / campsite been inspected by a labour official?	In 20-22 November, 2017 and 04-06 February, 2018 WB team visited the work area of CEIP-1,
8.2	How many times has the worksite / campsite been inspected by a labour official since commencement of work?	Six times since commencement from WB. From the part of PMU and BEDB, visited the woks site frequently, as per the need basis.
8.3	What documents were inspected by labour officials?	Accident /injury register, salary sheet/record
8.4	What documents were maintained and which ones were not?	Safety training record, accident register, safety guideline document, compliance register, GRM system notice. Nothing missing, if anything required please give us the valuables suggestion. We will ensure it in work site.
8.5	What directions were given by labour officials?	About personal health and safety
8.6	What is the mode of compliance with such directions?	Action taken in field level as soon as possible
8.7	Are you facing any legal proceedings on labour issues in Labour Court/ Other?	None;

	9. ACCIDENTS, EMERGENCIES AND INCIDENTS (Please provide Polder wise description of Facilities)					
9.1	What is the nature of accidents / emergencies No accident so far has been taken place					
	usually occurring at a worksite like yours?					
9.2	Is a functioning First Aid available at the	Yes				
	campsite / worksite?					
9.3	Is functioning fire-fighting equipment available	Yes				
	at the campsite / worksite?					
9.4	Which is the nearest doctor / clinic / dispensary?	Within some kilometres, alert by mobile phone of which the number is known to all Chinese				
		people (Chinese medical doctor available); doctor covers the four Polders				
9.5	Which is the nearest hospital?	The nearest hospital is situated at Upazila head quarter. But there some clinic or satellite clinic				

CEIP-1 Progress Report No. 71 – March 2021



Page 93 of 101

	9. ACCIDENTS, EMERGE	NCIES AND INCIDENTS (Please provide Polder wise description of Facilities)
		inside the polder. If any worker required critical services then he/she refer to Khulna or Dhaka. The contractor have own car for every camp site and CC block manufacturing site to transport he/she to Khulna or Dhaka.
9.6	Which is the nearest Police Station?	In any Polder, there is Police office close-by, within 10 km range. On the other hand, a team of 2-3 nos. police available in work camp site and cc block manufacturing site cum residential site. If required they will help us. But even no situations arise to do this.
9.7	Are details of nearest doctor / clinic / dispensary / hospital / Police station available and prominently displayed at worksite / campsite?	Yes
9.8	What is the system of informing next of kin?	For the migrant worker, there is focal person to deal with the issue. The contact numbers of all workers are well documented. For the local worker, the system is same. Bengali senior staff employed by the Chinese contractor.
9.9	What is your familiarity with accident reporting procedures?	Chinese Contractor holds regular drills on procedures and protocols to enact in case of accidents
9.10	What is your familiarity with police reporting procedures?	We are well familiar to local police reporting system and we have their contact number and relation. So far, no such incident whereby Police is to be called upon. It is worthy to mention that Contractor site camps are secured by police protection permanently.
9.11	Is there any mechanism to address the work place Sexual Harassment of Women at the project sites?	Yes (sanctions are known to Chinese workers and their bosses). Mechanism is there. We have gender policy. There is complaint system to mitigate sexual harassment. Finally, legal step can be applied where necessary;

Initial information on labour influx risks, requirements and implication for work package W-02 under CEIP-1

	10. PROJECT DATA			
1.1	Name of Project	Coastal Embankment Improvement Project - Phase I (CEIP-1)		
1.2	Contract Package	Package-2		
1.3	Date of Commencement	12 th July, 2017		
1.4	Date of Completion	30 th June, 2022		
1.5	Location	Polder-39/2C, Polder-40/2, Polder-41/1, Polder-43/2C, Polder-47/2 & Polder-48		
1.6	Name and Contact Information	Chongqing International Construction Corporation		
	(email/phone) of Contractor	cicobangladesh@gmail.com/+8801917264485		
1.7	Name and Contact Information	None		
	(email/phone) of all sub-Contractors			
1.8	Type of Works (single site, linear,			
	clustered and construction duration)	2. Excavation and re-excavation of drainage channels in the Polders with a total length of about 188km;		
		3. Construction of 50 drainage sluices;		
		4. Repairing of 6 drainage sluices;		
		5. Construction of 73 flushing sluices;		
		6. Repairing of 8 flushing sluices;		
		7. Construction of embankment slope protection works with a total length of some 9.5km;		
		8. Construction of river bank protection works with a total length of 5.40 km;		
		9. Construction of 8 Khal Closing Closures with varying widths between 35m to 60m;		
		10. Dismantling of 36 drainage sluices, 70 flushing sluices and road pavement for about 50 km;		
		11. Construction of RCC Flood wall with a length of about 17km;		
		12. Construction of Road Pavement with a length of about 51km.		
		Construction duration: 42 months		

	11. INITIAL SCREENING LABOR INFLUX REQUIREMENTS AND IMPLICATIONS				
2.1	Will the project potentially involves an influx of migrant workers? If yes, are	Yes, scattering all over the construction sites. There are no foreign labours mobilized onsite.			
	there also foreign laborers mobilized on site?				
2.2	Is the influx of non-local workforce significant for the local community?	Yes, these benefits are typically related to economic opportunities through employment and/or training by the project, or through selling goods and services. Other benefits include the provision of local infrastructure (e.g., access roads, power or water connection) which is developed for the project and which serves the community beyond the project duration.			
2.3	What are the opportunities for local laborers?	It will bring more employment opportunities to the local labours. It will improve the education status because of workers' training.			
2.4	Frequency of outsider's visit	Normal			
2.5	Environmental sensitivity of the project site	Fuel supply for cooking and heating, fuel storage area, by-pass road construction, sanitation, water supply and construction work.			

CEIP-1 Progress Report No. 71 – March 2021



2.6	Community	experience	with	similar	Embankment construction, Bridge construction and road pavement construction
	projects?				

		12. SOCIO-ECONOMIC CONSIDERATIONS
3.1	How similar are local and migrant labour backgrounds?	, , , , , , , , , , , , , , , , , , , ,
	(cultural, religious and demographic considerations)	background. The demographics are shifted just from one region to another and there is no change on total
		demographics of Bangladesh.
3.2	Are there increased competitions for resources (e.g.	More water, electricity, medical services, transport, education and social services will be required with the
	accommodation, water, food, fuel) with the local	execution of works.
	community?	
3.3	Given local community characteristics any specific adverse	It will bring more influx of additional population and Increased pressure on accommodations and rents, Increase in
	impacts anticipated?	traffic and related accidents

	13. LOCAL COMMUNITY (Please provide Polder wise description of Facilities)				
4.1	Size of Local Population	Polder-39/2C: 84853, Polder-40	D/2: 41317, Polder 41/1: 410	51, Polder-43/2C: 14851, Polder-47/2: 5411, Polder-	
		48: 26260			
4.2	Working age population and capacity (education, skills,	No information			
	experience)				
4.3	Working age population capacity	Education	Skill	Experience	
		No information	No information	No information	
4.4	Local capacity for infrastructure, services, utilities, health (please provide a short brief)	The health centre and hospital a	are available in local place.		
4.5	Availability of accommodation, food, water (please provide a short brief)	Accommodation, water and food	l is available to the local comm	nunity.	
4.6	Are there any security considerations?	Yes			
4.7	Are there any marginalized, vulnerable, ethnic,	No			
	indigenous- communities?				
		14. MAINTENANCE OF OT	THER LABOR RECORDS		
5.1	Is a copy of photo ID of each labourer kept with the	Yes			
	Contractor/ Sub-contractor?				
5.2	Is contact information of labour's next-of-kin kept for each labourer?	No			

15. LABOR PROFILE (Please provide Polder wise information) This data is to be collected for each Polder where civil works has commenced, and cover the regular labour, temporary labour, labour hired through sub-contractors or labour contractors / groups.

6.1	Number of laborers by sex	Male			Female	Total
		1089		18		1,107
6.2	Number of laborers by skill	Skilled	Semi-skille	ed	Unskilled	Total
		535	405		167	1,107
6.3	Number of laborers by origin	Local (same or adjoining	Other distri	icts	Other Country	Total

CEIP-1 Progress Report No. 71 – March 2021



Page 96 of 101

		district)					
		743	305			59	1,107
6.4	Number of laborers by age	18-25		25	50	Above 50	Total
		378		68	0	49	1,107
6.5	Source of labour	Contractor	Subcontractor	Indepe	ndent	Other	Total
		1,107				0	1,107

	16.	FACILITIES (Please pr	ovide Polder wise description	on of Facilities)			
7.1	Details of labour camps	Number	Permanent/Temp.	Location	Distance from nearest village/habitation		
		6	Temporary	Near the project	Within 1 km		
				site			
7.2	Type of housing in labour camp on leased land	Temporary shelter					
	(temporary shelters / kuchha /pukka)						
7.3	Is there any housing on public land like roadsides, open	Yes, there are housing	s on open field.				
	fields and other spaces?						
7.4	Is there any housing in rented accommodation in	Yes, it is rented by the	e Chinese Contractor as ten	nporary shelter.			
	residential areas? If so, who is it rented by?						
7.5	How many laborers have families on/near worksite?	No information					
7.6	Likelihood of family members accompanying (visiting)	Not allowed					
7.7	Is drinking water available on site and at the campsite?	Yes					
7.8	Are latrines and urinals provided on site and at the	Yes					
	campsite?						
7.9	Are First Aid facilities provided on site?	Yes					
7.10	Does a doctor visit the worksite / campsite regularly?	No, sometimes.					
7.11	Is there a tie-up with a hospital or dispensary near the	Yes					
	worksite / campsite						
7.12	Is there a facility for cooking / canteen facility for all	No					
	labour?						
7.13	Are leisure activities / facilities available for all labour	Yes					
7.14	Is transport to and from the worksite provided to labour?	Yes					

		17. SUPERVISION BY LABOR OFFICIALS
8.1	Has the worksite / campsite been inspected by a labour official?	No
8.2	How many times has the worksite / campsite been inspected by a labour official since commencement of work?	None
8.3	What documents were inspected by labour officials?	None
8.4	What documents were maintained and which ones were not?	None



Page 97 of 101

8.5	What directions were given by labour officials?	None
8.6	What is the mode of compliance with such directions?	None
8.7	Are you facing any legal proceedings on labour issues in	No
	Labour Court/ Other?	

	18. ACCIDENTS, EN	IERGENCIES AND INCIDENTS (Please provide Polder wise description of Facilities)
9.1	What is the nature of accidents / emergencies usually occurring at a worksite like yours?	Drowning, Injury from machine
9.2	Is a functioning First Aid available at the campsite / worksite?	Yes
9.3	Is functioning fire-fighting equipment available at the campsite / worksite?	Yes
9.4	Which is the nearest doctor / clinic / dispensary?	Polder-39/2C: Digital X-ray Clinic, 5 minutes by car away from the campsite, 01717-997-914, Kamrunnasar Polder-41/1: DR.Abudus salam M.B.B.S Ex-medical officer of Barguna general hospital, clinic-sharif x-ray clinic, Dispensary mouir medical hall. Polder-47/2: 1 km from our working site to the nearest dispensary Polder-48: 100 m from our temporary camps to the nearest dispensary but the doctor and clinic are 1 km away.
9.5	Which is the nearest hospital?	Polder-39/2C: Upazila Health Complex, 5 minutes by car away from the campsite, 01735-950-462, Fakrel Islam. Polder-41/1: Barguna sader hospital Polder-47/2: 10 km from our working site to the nearest hospital. Polder-48: the nearest hospital is 3 km towards the seaside.
9.6	Which is the nearest Police Station?	Polder-39/2C: Bandarie Police station, 5 minutes by car away from the campsite, 01713-374-337, Kamruzzaman. Polder-41/1: Barguna sader police station. Polder-47/2: 8 km from our working site to the nearest police station. Polder-48: the nearest police station is 3 km approximately around the third bridge.
9.7	Are details of nearest doctor / clinic / dispensary / hospital / Police station available and prominently displayed at worksite / campsite?	Polder-39/2C: Yes, such information shall be printed on paper and displayed at the site office. Polder-41/1: DR.Abudus salam M.B.B.S Ex-medical officer of Barguna general hospital, clinic-sharif x-ray clinic, Disppensary mouir medical hall, Barguna sader hospital, Barguna sader police station, above mentioned details information is true and they are able to respond within short period and mentioned location is very nearest to our worksite. Polder-47/2: Yes. Such, information shall be printed on paper and displayed at the site office. Polder-48: Yes, such information shall be printed on paper and displayed at the site office.
9.8	What is the system of informing next of kin?	A phone number chat including all the Chinese people has been distributed to all working site/ campsite, anything happening at site will be reported immediately to the person who is in charge of corresponding issue.
9.9	What is your familiarity with accident reporting procedures?	For any accident happened at site, the foreman shall report to the site office and site manager immediately, and site office shall write on the accident log book for records. Then site office shall report to the corresponded local government office.
9.10	What is your familiarity with police reporting procedures?	So far, no such incident whereby Police is to be called upon. The Contractor camps are secured by police.
9.11	Is there any mechanism to address the work place Sexual Harassment of Women at the project sites?	No, because all male workers at the project working at sites and the working place for female staff are limited in the camp and office.

Annex 3: Key Performance Indicators and Targets per PAD/DPP

Results Framework and Monitoring

							Proj	ect Deve	lopment	Objective	25				
	Core	Unit of Measure	Base line			C	Cumulati	ve Targe	Values		Data Source/		Responsibl e for	Remarks	
Indicator Name				YR1 14/1 5	YR2 15/1 6	YR3 16/ 17	YR4 17/18	YR5 18/19	YR6 19/20	YR7 20/21	End Target	Frequency	Meth.	Data Collection	
Gross area protected		1000 x ha	-	-	-	-	36.5	67.7	77.9	100.8	100.8	Annual	BWDB	M&E	
Achievement				-	-	-									
Direct project beneficiaries from increased resilience to climate change (number) of which female (percentage) %	x	1000 x person	0	0	0	0	230	480	530	760	760 (50%)	Annual	BWDB	M&E	
Achievement				0	0	0									
Increase cropping intensity		(%)	140	-	-	-	155	167	171	180	180	Annual	BWDB	M&E	
Achievement			ı	-	-	-									
Contingent Emergency Appropriation		Triggered, if requested [Y/N]	NA	NA	NA	NA	NA	NA	NA	NA	NA	NA	BWDB	NA	
Achievement				NA	NA	NA									



Page 99 of 101

	Intermediate Results Indicators														
Indicator Name	Core	Unit of	Base			C	Cumulati	ve Targe	t Values		Frequency	Data Source / Meth.	Responsibl e for Data Collection	Remarks	
		Measure	line	YR1 14/1 5	YR2 15/1 6	YR3 16/ 17	YR4 17/18	YR5 18/19	YR6 19/20	YR7 20/21	End Target				
Length of upgraded embankment		km	0	-	20	121	309	452	551	623	623	Annual	BWDB	M&E	
Achievement				-	0.8	27.9	63.55	164.98	197.114	227.885					26.136 km are in progress
Drainage structures replaced and upgraded		No.	-	-	3	23	59	89	113	129	129	Annual	BWDB	M&E	
Achievement				-	0		20	34	38	41					39 nos. are in progress
Regulators upgraded		No.	-	-	4	28	73	106	123	134	134	Annual	BWDB	M&E	
Achievement			•	-	0	0									
Flushing inlets upgraded		No.	0	-	9	52	127	178	214	244	244	Annual	BWDB	M&E	
Achievement				-	0		15	23	29	30					23 nos. are in progress.
Length of Drainage Channels upgraded		Km	0	-	27	157	381	540	681	794	794	Annual	BWDB	M&E	
Achievement				-	0	11	28.80	134.84	157.80	205.07					
Area restored re/afforested	х	ha	-	-	-	-	-	100	200	300	300	Annual	BWDB	M&E	
Achievement				-	-	-				340.60					Seedlings as of 31 st March, 2021 is 331,500 nos.

CEIP-1 Progress Report No. 71 – March 2021

Page 100 of 101



Tudiatas Nama	Core	Unit of Measure	Base line				Cumulati	ve Target	Values		Frequency	Data Source/ Meth.	Responsible for Data Collection	Remarks	
Indicator Name	Ŭ			YR1 14/15	YR2 15/16	YR3 16/1 7	YR4 17/18	YR5 18/19	YR6 19/20	YR7 20/21	End Target				
Water Management Organization (WMO)		No.	0	-	-	-	1	2	3	4	4	Annual	BWDB	M&E/NGO	
Achievement				-	-	-									
Improved coastal monitoring		Studies	Limited data					1		2	2	Annual	BWDB	M&E	
Achievement		-	-												
BWDB days of training provided	x	No.	0	20	40	60	80	100	120	140	160	Annual	BWDB		Project total needs to be 140 (or PY7 should be 160).
Achievement				33 (341)	33 (341)	33 (341									Reported duration in days (plus per- day)
Client days of training provided - Female	x	No.	0								60	Annual	BWDB		
Achievement				33 (66)	33 (66)	33 (66)									Reported duration in days (plus per- day)
Grievance Redress Committee (GRC)		No.	0		4		10 (36)	13	17			Annual	BWDB	M&E/NGO	GRC have been formed in all 10 Polders under Package 1& 2
Achievement					4 (15 GRC)	4 (15 GRC)	10 (36 GRC)	10 (36 GRC)	10 (36 GRC)	10(36 GRC)					GRC formation undertaken for all polders of Package 01. Total 177 complaints / grievances have received by GRC up to March, 2021. Out of 177 complaints /grievances 42 complaints have been resolved at the entry level 134 cases have resolved through investigations and formal hearing by GRC and 1 case has been under investigations of the GRC. A total number of 51 complaints/grievances have been received at package-2 up to March, 2021 by GRC. 43 cases of them have been resolved at the entry level by the field investigation and 8 cases are under process for investigation and formal hearing by GRC.

