

# Government of the People's Republic of Bangladesh Bangladesh Water Development Board (BWDB)

# Coastal Embankment Improvement Project, Phase-1 (CEIP-1)



Consultancy Services for Detailed Design, Construction Supervision and Project Management Support

> Progress Report No. 72 Month of April, 2021











# **Table of Contents**

Tal	ble of Cor	ntents	i
Lis	t of Table	es	iv
Lis	t of Figur	es	vi
Ab	breviatio	ns and Acronyms	1
1.	Executiv	ve Summary	4
	1.1 Ge	neral	4
	1.2 Im	plementation of Works under Package W/01 and Package W/02	4
	1.2.1	Package W/01 implementation	4
	1.2.2	Package W/02 implementation	6
	1.3 Ot	her tasks of Consultants	7
	1.4 Ke	y challenges and risks and recommendations	8
	1.4.1	Key challenges and risks	8
	1.4.2	Recommendations	8
	1.5 Co	ntractual Tasks of DDCS & PMS Consultants	9
2.	Summar	ry of Key Achievements during the reporting month	10
	2.1 Pa	ckage-1	10
	2.2 Pa	ckage-2	12
	2.3 Pa	ckage-3	14
	2.4 DD	OCS & PMS Consultancy Services	15
3.	Project	Progress	16
		sk A: Review and updated the designs bidding documents and related vironmental and social plans (EIAs, EMPs and RAPs) already prepared,	16
	3.1.1	Review and update of Design of Package-1	. 16
	3.1.2	RAP Implementation Package-1	. 16
	3.1.3	Grievance Redress Mechanism (GRM)	. 17
	3.1.4	Status of Land Acquisition of Package-1	. 18
	3.1.5	Land Acquisition for Package-2	. 19
	3.1.6	Implementation of RAP for Package-2	. 20
	3.1.7	Implementation Activities	. 20
	3.1.8	Payment of Compensation / Resettlement Benefits for Package-2	. 20
	3.1.9	Payment of Compensation under Law (CUL), Package-2	. 20
	3.1.10	Relocation Status of Package-2	. 21
	3.1.11	Grievance Redress Mechanism (GRM)	. 21
	3.1.12	Preparation of EIA of Package-1	. 21







3.2 Tas	sk B: Prepare Design, Bid Documents, EIAs, RAP, etc. for Package-2 Polders22
3.2.1	Data processing and reviewing the shop drawings
3.2.2	Design status of Package-2
3.2.3	Preparation of EIA of Package-2
3.2.4	Preparation of Monthly Progress Report (MPR) of Environmental issues for the month of April, 2021
3.2.5	Holding of Environmental Safeguards Meeting with World Bank
3.2.6	Review and Finalization of 5th Environmental Annual Audit Report
3.2.7	Maintaining communication with Contractor for improvement of EHS quality $\ldots 25$
3.2.8	Status of Fishery Report
3.2.9	Improvement of EHS activities and qualities by the Contractors
3.2.10	Environment-related information, Package-1
3.2.11	Information of working areas, no. of workers involved (both local and expatriate) and steps taken by the Contractor, Package-1 on COVID-19 pandemic 26
3.2.12	Novel coronavirus response, Package-1
3.2.13	Noise measurement of Package-1
3.2.14	Environment-related information, Package-2
3.2.15	Information of working areas, no. of workers involved (both local and expatriate) and steps taken by the Contractor, Package-2 on COVID-19 pandemic
3.2.16	Noise Measurement, Package-2
3.2.17	Information on Grievance Collection Box (GCB)
3.2.18	Recording of Workers' History
3.2.19	EAP/C-ESMP Monitoring
3.2.20	Key EHS compliance Issues (Package-1)
3.2.21	Progress of Mechanical Works
3.3 Tas	sk B: Prepare Design, Bid Documents, EIAs, RAP, etc. for Package-3 Polders
3.3.1	Design
3.3.2	Bidding Document of Package-3
3.3.3	Preparation of EIA of Package-3
3.3.4	RAP Preparation of Package-3
	LAP Preparation for Package-3
	sk C: Supervise Construction & Administer Contract of Package-1 37
3.4.1	Introduction
3.4.2	Physical Progress (Mile Stone Matrix)
3.4.3	Staffing
3.4.4	Equipment Mobilization

3.4.5	Finances of Contractor Package-1
3.4.6	Emergency Works in Package-CEIP-1/W-0155
3.5 Ta	sk C: Supervise Construction & Administer Contract of Package-2 64
3.5.1	Introduction
3.5.2	Physical Progress (Mile Stone Matrix)
3.5.3	Deployment List of Contractor Personnel
3.5.4	Equipment mobilization
3.5.5	Plans for execution of works please replace the above figure by a new good one either by D/S or F/S
3.5.6	Construction of Regional Office Building at Patuakhali, Kalapara and Pathorghata,79
3.5.7	Emergency works in different Polders
3.5.8	Finance (Invoices) Contractor Package-2
3.5.9	Contract Modifications
3.5.10	Tentative Forecast of Payment of Package-W-2:
3.6 Ta	sk D: Project Management Support Services86
3.6.1	Financial Projection
3.6.2	Modification of Consultancy Contract
3.7 Co	nsultant Inputs86
3.7.1	Staffing and staff changes approved or in process during the month
3.7.2	Monthly Tentative Forecast of Payment for DDCS & PMS Consultants:
3.7.3	Finance (Invoices) RHDHV/DDCS & PMS Consultants
nnex 1: Up	odated Physical Site Works: Package-1& 2
nnex 2: La	bour Influx Report93
nnex 3: Ke	ey Performance Indicators and Targets per PAD/RDPP 103









# **List of Tables**

Table 3-1: Updated numbers of Non-titled entities up to April, 2021	
Table 3-2: Polder- wise payment of CUL made by DCs Khulna & Bagerhat till April, 2021	
Table 3-3: Updated Relocation Status as of April, 2021	
Table 3-4: The status of complaints/cases received and resolved by GRC	
Table 3-5: Status of land acquisition for four Polders under Package-1	
Table 3-6: Status of land acquisition for Package-2	
Table 3-7: Payment of Resettlement Benefit to squatter in Package-2	
Table 3-8: Polder- wise payment made by DCs (Pirojpur, Patuakhali & Barguna)	
Table 3-9: Status of relocation in Package-2	
Table 3-10: The status of complaints/cases received and resolved by GRC	21
Table 3-11: Afforestation Status till April, 2021	23
Table 3-12: Afforestation program during 2020-21	23
Table 3-13: Total Plantation Status in CEIP-1	
Table 3-14: Information for the month of April, 2021	26
Table 3-15: Information on locations of various work sites, involved number of workers and s	afety
issues followed in Package-1 areas	27
Table 3-16: Environmental-related Information, Package-2 for April, 2021	28
Table 3-17: Work site information of Package 2, CEIP-1 during the period from 1.4.202	
30.4.2021	29
Table 3-18: Noise Records of Polder 39/2C	30
Table 3-19: Noise level of Polder 40/2	31
Table 3-20: Noise level of Polder 41/1	31
Table 3-21: Noise level of Polder 43/2C	32
Table 3-22: Noise level of Polder 48	
Table 3-23: Measures taken on EHS Risk Management and EAP for Package-1	33
Table 3-24: Measures taken on EHS Risk Management and C-ESMP for Package-2	
Table 3-25: Status of Design for Package-3	
Table 3-26: Physical Works Status of Package-1 as on April, 2021	
Table 3-27: Polder wise Physical Works status of Package-1 as on April, 2021	
Table 3-28: Detailed information of Construction Status of Embankment of Package-1	
Table 3-29: Detailed information of Construction Status of Drainage Channel of Package-1	
Table 3-30: Detailed information of Construction Status of Drainage Sluices of Package-1	
Table 3-31: Detailed Information of Construction Status of Flushing Sluices of Package-1	
Table 3-32: Detailed Information of Repair of Drainage & Flushing Sluices of Package-1	
Table 3-33: Detailed Information of Slope Protection Works of Package-1	
Table 3-34: Detailed Information of Bank Protection Works of Package-1	
Table 3-35: Detailed Information of Construction of Closure Dam of Package-1	
Table 3-36: CC Blocks Production as on April, 2021	
Table 3-37: Information regarding Repair of Flushing Sluices and Drainage Sluices	
Table 3-38: List of Flushing Sluices Dropped from the repairing Program	
Table 3-39: List of Polder-wise Manpower Deployed to the Site of Package-1	
Table 3-40: List of Equipment	
Table 3-41: Revised Tentative forecast of Payment for FY 2020-21 of Package-1	
Table 3-42: Summary of Emergency works under the head of "Environmental Mitigation Work	
Table 3-43: Summary of Emergency works under the head of "Physical & Price Contingency".	
Table 3-44: Details of Emergency Works under the head of "Environmental Mitigation Works"	
Table 3-45: Detailed of Emergency Works under the head of "Physical & Price Contingencies".	
Table 3-46: Physical Works Status of Package-02 as on April, 2021	
Table 3-47: Polder wise Physical Works status of Package-2 as on April, 2021	
Table 3-48: Chainage wise detailed Information of Construction of Embankment for Package-	







## **Bangladesh Water Development Board (BWDB)** Coastal Embankment Improvement Project, Phase-1 (CEIP-1)

		Channel Wise detailed Information for Construction of Drainage Channel for Package6
		Detailed Information of Construction Status of Drainage Sluice for Package-2 7
Table	3-51:	Detailed Information of Construction Status of Flushing Sluice for Package-2 7
Table	3-52:	Detailed Information of Repair of Drainage & Flushing Sluice for Package-2
Table	3-53:	Detailed Information for Slope Protection Work for Package-2
Table	3-54:	Detailed Information Bank Protection Work for Package-2
Table	3-55:	Detailed Information Construction of Closure Dam for Package-2
Table	3-56:	CC Blocks Production as on April, 2021
		Contractor Staffs available in Package-2
Table	3-58:	Mobilisation List of Equipment for Package-2
Table	3-59:	Summary of Emergency works under the head of "Environmental Mitigation Works"8
Table	3-60:	Summary of Emergency works under the head of "Physical & Price Contingency" 8
Table	3-61:	Detailed of Emergency Works under the head of "Provisional Sum" 8
Table	3-62:	Detailed of Emergency Works under the head of "Physical & Price Contingency" 8
Table	3-63:	Revised Tentative forecast of Payment for FY 2020-21 of Package-2 8
Table	3-64:	Overview of Staffing (including Proposed Replacements) 8
Table	3-65:	Revised Tentative forecast of payment for DDCS & PMS Consultants for FY 2020-202
		8
Table	3-66:	Overview of Consultants Invoices since Project Inception







# **List of Figures**

igure 1-1: Polder Wise Progress of Package-1	5
igure 1-2: Polder wise Progress of Package-2	7
igure 3-1: Item Wise Progress of Package-1	38
igure 3-2: Construction/Re-sectioning of Embankment of Package-1	49
igure 3-3: Drainage Channel of Package-1	
igure 3-4: Construction of Drainage Sluices of Package-1	49
igure 3-5: Construction of Flushing Sluice of Package-1	50
igure 3-6: Construction of Slope Protection of Package-1	
igure 3-7: Construction of Bank Protection works of Package-1	
igure 3-8: CC Blocks Production of Package-1	
igure 3-9: Completed DS of Polder-32	
igure 3-10: Completed Slope Protection Works in Polder-32	
igure 3-11: Nalian Closure Dam of Polder-32 (completed)	
igure 3-12: Nalian Closure Dam of Polder-32 (completed)	
igure 3-13: Nalian Closure Dam of Polder-32	
igure 3-14: Completed DS-10 of Polder-33	
igure 3-15: DS-9 of Polder-33	
igure 3-16: DS-6 of Polder-35/3 (Completed)	
igure 3-17: Revised S-Curve of Package-1	
igure 3-18: Item Wise Progress of Package-2	
igure 3-19: Construction/Re-sectioning of Embankment of Package-2	
igure 3-20: Construction of Drainage Channel of Package-2	
igure 3-21: Construction of Drainage Sluice of Package-2	
igure 3-22: Construction of Flushing Sluice of Package-2	
igure 3-23: Construction of Slope Protection of Package-2	
igure 3-24: Construction of River Bank Protection of Package-2	
igure 3-25: CC Blocks Production of Package-2	
igure 3-26: Bank Protection with Pitching Works (Polder 39/2C)	
igure 3-27: Ongoing Slope Protection Works (Polder 40/2), Barguna	
igure 3-28: Ongoing DS-3 In Polder-43/2C	
figure 3-29: Retired embankment from Km 6+150 to Km 6+830 in Polder-47/2	
igure 3-30: Slope Protection work For KM 30+800 to Km 31+450 in Polder-48	
figure 3-31: Dumping the CC block work at km6+150 to km 6+710 in Polder-47/2	
igure 3-32: S-Curve for Package-2	85







# **Abbreviations and Acronyms**

ARIPO Acquisition and Requisition of Immovable Property Ordinance

**BADC** Bangladesh Agriculture Development Corporation

BART Bangladesh Agriculture Research Institute

**BBS** Bangladesh Bureau of Statistics

**BIWTA** Bangladesh Inland Water Transport Authority

Bill of Quantities BoQ

**BRRI** Bangladesh Rice Research Institute BTM Bangladesh Transverse Mercator

**BWDB** Bangladesh Water Development Board

ВМ Bench Mark

CC Climate Change or Cement Concrete (no re-bar, e.g. CC blocks)

CCL Cash Compensation under Law CDP Coastal Development Policy

**CDMP** Comprehensive Disaster Management Program

**CDS** Coastal Development Strategy

**CDSP** Char Development and Settlement Project

Centre for Environmental and Geographic Information Services **CEGIS** 

CEIP-1 Coastal Embankment Improvement Project - Phase 1

**CEP** Coastal Embankment Project

**CERP** Coastal Embankment Rehabilitation Project

**CES** Coastal Embankment System CPP-I Cyclone Protection Project - I CPP-II Cyclone Protection Project - II CZE Coastal Zone Embankment

CZPo Coastal Zone Policy

**CZWMP** Coastal Zone Water Management Program

**CSPS** Cyclone Shelter Preparatory Study DAE Department of Agriculture Extension

DC **Deputy Commissioner** 

DDCS&PMS Detailed Design Construction Supervision and Project Management Support (RHDHV)

**DEM** Digital Elevation Model

DevCon DevConsultants Ltd. Bangladesh Consultants

DHI Danish Hydraulic Institute, Denmark

DLR **Director Land Records** 

DoE Department of Environment DoF Department of Fisheries

DPM Design Planning & Management Consultants

**EAP Environmental Action Plan** 

Emergency Cyclone Recovery and Restoration Project **ECRRP** 

**EDP** Estuary Development Program **EHS Environmental Health and Safety** EIA **Environmental Impact Assessment** 

**EMA** External Monitoring Agency **EMP Environmental Management Plan** 











Page 1 of 107

## **Bangladesh Water Development Board (BWDB)** Coastal Embankment Improvement Project, Phase-1 (CEIP-1)

**EPG Embankment Protection Group** 

**FPs Entitled Persons** 

ES **Embankment Settlers** FAP-7 Flood Action Plan -7

**FCDI** Flood Control Drainage & Irrigation

FGD Focus Group Discussion **FFG** Foreshore Forestry Group GoB Government of Bangladesh

GPP Guidelines for People's Participation

**GPS** Global Positioning System

**GRM** Grievances Redress Mechanism **GRRP** Gorai River Restoration Project

**IBRD** International Bank for Reconstruction & Development

**ICB** International Competitive Bidding **ICZM** Integrated Coastal Zone Management **ICZMP** Integrated Coastal Zone Management Plan **ICZMP** Integrated Coastal Zone Management Program

IDA International Development Agency

**IESCs** Important Environmental and Social Components

IoL Inventory of Losses

**IPC** Interim Payment Certificate (invoice of Contractor) Integrated Planning for Sustainable Water Management **IPSWAM** 

**IWM** Institute of Water Modelling

**IEE** Initial Environmental Examination

**KJDRP** Khulna Jessore Drainage Rehabilitation Project

**KAFCO** Karnaphuli Fertilizer Company Limited

LAP Land Acquisition Plan

M&EC Monitoring and Evaluation Consultants (Third Party Consultants)

**MES** Meghna Estuary Studies

**MOEF** Ministry of Environment and Forest

**MOFDF** Ministry of Food and Disaster Management

**MOWR** Ministry of Water Resources

MSL Mean Sea Level (expressed in + or - mPWD)

**NEPo** National Environmental Policy NGO Non-Government Organization **NWMP** National Water Management Plan

PAP Project Affected People

**PAVC** Property Assessment and Valuation Committee

PBM Permanent Bench Mark

PDC Polder Development Committee

**PMU** Project Management Unit

**PWD** Public Works Department (e.g. + 3 mPWD)

**RHDHV** Royal HaskoningDHV and Partners (The Engineer, DDCS & PMS Consultants)

RAP Resettlement Action Plan

RF Result Framework RoR Record of Rights











## **Bangladesh Water Development Board (BWDB)** Coastal Embankment Improvement Project, Phase-1 (CEIP-1)

SIA Social Impact Assessment

SLR Sea Level Rise

**SMRPFW** Social Management and Resettlement Policy Framework

SRP System Rehabilitation Project

SWZ South Western Zone

SZ Southern Zone

Survey of Bangladesh SoB TRM Tidal River Management **TBM** Temporary Bench Mark ToR Terms of Reference

WARPO Water Resources Planning Organization

WB World Bank

**WMA** Water Management Association

**WMIP** Water Management Improvement Project

**WSIP** Water Sector Improvement Project

WUA Water Users Association









CEIP-1 Page 3 of 107

#### **Executive Summary** 1.

#### 1.1 **General**

This Monthly Progress Report (MPR) is over the month of April, 2021. The Executive Summary Chapter will highlight the various developments and issues at stake in a qualitative manner whereas the remaining Chapters will provide more quantitative information and details on the activities and progress of the month of April, 2021.

The Executive Summary will first focus on the implementation of the 2 (two) Construction Contracts for Package W/01 and Package W/02. In this section, the Consultants activities are also addressed. Activities and issues of a more general nature will be addressed thereafter.

#### Implementation of Works under Package W/01 and Package W/02 1.2

In the current phases of the CEIP-1 Project, Consultant's focus is on the progress of the construction of Civil Works for Package W/01 and Package W/02. Other Consultant's tasks are summarised separately in this Chapter. Compared to previous months, some progress is achieved during April, 2021. Delays in previous months were due to the insufficient Contractor's Field staffs which was caused by visa applications which became stricter as imposed by the Bangladesh Embassy in Beijing and as such hampered the return of Chinese Staff to Bangladesh. However, by this time a major number of proposed Chinese Stafsf have returned to Bangladesh and a few number of staffs are in the process to come. Also, the impact of the pandemic of Corona Virus was not positively contributing to the progress of the Works, rather the impact of the pandemic of Corona Virus has been aggravated from the last week of March 2021 together with associated lock-down for a longer time in Bangladesh.

#### 1.2.1 Package W/01 implementation

The key issues for the month of April, 2021 regarding Package-1 are summarised below as follows:

- The physical progress up to April, 2021 is 91.63% against the revised target of 99.31%. The Revised Work Program has been finalized based on the extension of time of the Contract up to 30<sup>th</sup> June, 2021 by the Employer. They have started the works from mid-December, 2020 and pick up the works in a satisfactory scale in this month but the progress is hampered to some extent due to the pandemic of Corona Virus. The overall progress up to April, 2021 is lagging by 7.69% in respect of the revised target;
- In addition to the aforementioned issues, the Contract was initially extended up to 30th June, 2020 but due to, amongst others, mismanagement of the Contractor and the pandemic of Corona Virus the Contractor could not complete all the works within the extended time. The Contractor has submitted a Claim for Extension of Time with detailed report and supporting documents. After detailed assessment, the Employer has approved the Extension of Time for execution of the works of this Contract up to 30th June, 2021 vide Memo No. CEIP-1/W-01/534 dated: 30th June, 2020 with the condition that no claim will be acceptable due to this Extension of Time;
- The Contractor has completed 38 nos. Drainage Sluices and 29 nos. Flushing Sluices up to April, 2021 and has been working together with the Engineer on the handing over procedures. As per assessment of the Engineer, the Works of Polder 33 and 35/3 have been substantially completed and accordingly, Taking-Over Certificates for Polder 33 and 35/3 have been issued as per GCC Sub-Clause 10.1 (a) and 11.1 and Taking-Over of Polder 32 is in process.

CEIP-1 Progress Report No. 72 - April 2021

HaskoningDHV







Figure 1-1: Polder Wise Progress of Package-1

- As per requirement of the World Bank Mission during 22<sup>nd</sup> February,2021 to 8<sup>th</sup> March,2021 on the environmental aspects of the CEIP-1 Project, the Contractor is undertaking various steps required for improving the EHS issues through the training and motivation of Environment Specialists of the Project in the light as desired by the World Bank's Environmental Specialist;
- In the Contract, there was a provision for repairing works of 30 nos. Flushing Sluices out of which 16 nos. have been dropped (for falling the structures outside the alignment of retired embankment or not repairable). Out of the remaining 14 nos. of repairing of Flushing Sluices 14 nos. have already been completed. There was a provision for repairing works of 2 nos. Drainage Sluices which were already been completed;
- The Engineer requested the Contractor to implement Additional Bank Protection works which are urgently needed to safeguard the embankments of Polder-32 against river bank erosion. The Engineer has provided the terms and conditions as per Works Contract and accordingly the Contractor has submitted a draft Variation Proposal including Bill of Quantities. Contractor and Engineer had various meetings and negotiated a cost estimate and submitted to PMU vide letter no. RDCOR\_BC5883-100\_L02825\_JHL\_AAM dated 15th December, 2020 soliciting the permission to finalise a draft Variation Order based on the negotiated cost for Employer reviewed the cost estimate and provided some the interest of the Project. observations and requested for further negotiation based on the observations. As per advice of the Employer the Engineer further negotiated with the Contractor as per observations of the Employer and negotiated a cost estimate and submitted to the PMU vide letter no. RDCOR BC5883-100 L02901 JHL MAR dated 20th January, 2021 soliciting the permission to prepare a draft Variation Order based on the negotiated cost for the interest of the Project. Due to delay in the latter process the Engineer proposed a phased implementation of these Works, considering first implementing "precautionary" Emergency works like dumping of geo-bags which will be thereafter integrated with the permanent Works consisting of 'amongst others, CC blocks dumping. According to this proposal the Project Director CEIP-1 accompanying Team Leader and Deputy Team Leader of DDCS & PMS Consultants, inspected the vulnerable locations of Polder 32 on 10<sup>th</sup> March, 2021 and after threadbare discussion in a meeting held on 10th March 2021 at Khulna, the Project Director, CEIP-1 gave the decision to take necessary measures to combat the ongoing erosion of the vulnerable locations immediately through Precautionary Emergency Works by dumping 250 kg Geo-bags as per design and drawings. It was also decided in the meeting that the existing working Contractor is to be engaged to execute this Precautionary Emergency River Bank Protection Works. Accordingly, the existing working Contractor was instructed to do the bathymetric surveys of the identified vulnerable locations and provide the site plan & design data of each location. The Contractor has supplied the site plan and design data of all identified vulnerable locations. The draft design and drawings have been prepared by the DDCS & PMS

Progress Report No. 72 - April 2021

Royal

Haskoning DHV

Dev Con Leading Teday for Temerrow

IWM



Consultants based on the supplied site plan and design data. The draft design and drawings with the detailed estimates have been submitted to the Project Director for further action from his kind end. Subsequently the Engineer has sent the draft design and drawings with the detailed estimates to the Contractor with request to take action based on the draft design and drawings to protect the breaching of the embankment and ultimately to save the properties and lives of the people living in the Polder. The Contractor has started the Precautionary Emergency Works based on the instruction of the Project Director, CEIP-1 and Engineer through several digital meeting though the approval of the designs and estimates are yet pending to the competent authority. The approval of the design and estimates are urgently required to issue the work orders to the Contractor.

- The Consultant will prepare a risk assessment of possible delays which could occur and would require a possible extension beyond June 2021. The latter will be further assessed when actual progress made in the month of May, 2021 is available.
- Handing over of various completed Works continued in the month of April 2021.

## 1.2.2 Package W/02 implementation

The key issues for the month of April, 2021 regarding Package-2 are summarised below as follows:

- The physical progress up to April, 2021 is 63.23% against the updated revised target of 66.52%. The Updated Revised Work Program has been finalized based on the assurance of the Competent Authority that the completion date of this Contract will be extended up to 30<sup>th</sup> June, 2022 and submitted to the PMU vide Engineer's letter no. RDCOR\_BC5883-100\_L002900\_JHL\_MAR dated: 20<sup>th</sup> January, 2021. The overall progress is lagging by 3.29% compared to the updated revised target;
- Due to 'amongst others' land acquisition problems in some Polders and the pandemic of Corona Virus, it was not being possible by the Contractor to complete all the works of this Contract within the original Contract period. Based on this, the Contractor submitted a Claim for Extension of Time with a detailed report and supporting documents. It is noted that mis management on the chain of commands within the team of the contractor also caused delays and hence land acquisition problems are not the only reason for the delays. The Claim for Extension of Time was evaluated by the Engineer and submitted the evaluation report to the PMU vide Engineer's letter no. RDCOR BC5883-100 L002759 JHL MAR dated: 25th October, 2020. The submitted evaluation report was reviewed by the PMU and provided some observations on the report. Accordingly, the report has been revised and submitted to the PMU vide Engineer's letter no. RDCOR\_BC5883-100\_L002844\_JHL\_MAR dated: 27th December, 2020. The Employer informed that the notice for formal Extension of Time could not be issued till the validity period of Performance Security is extended. Accordingly, the Contractor was requested to extend the validity period of Performance Security up to 28th July, 2023. The Contractor has extended the validity period of Performance Certificate up to 28th July, 2023 and submitted to the Engineer's office which has been submitted to the PMU vide Engineer's ref.no. RDCOR BC5883-100 L003057 dated: 15th April, 2021.
- As per requirement of the World Bank Mission of 22<sup>nd</sup> February,2021 to 8<sup>th</sup> March, 2021 on the environmental aspects of the CEIP-1 Project, the Contractor is undertaking various steps required for improving the EHS issues through the training and motivation of Environment Specialists of the Project in the light as desired by the World Bank's Environmental Specialist;

CEIP-1

Dev Con Leading Teday for Temerrow





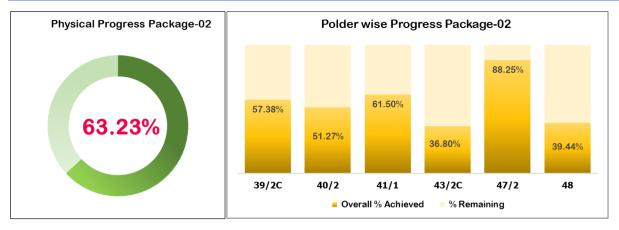


Figure 1-2: Polder wise Progress of Package-2

- The full working season is going on and most of the proposed Chinese Staffs of the Contractor has returned back to Bangladesh by this time but they could not yet achieve the targeted progress of works as per the latest revised Work Program due to their poor planning and management and on the other hand due to the pandemic of Corona Virus the progress of works is affecting. The Engineer and the Employer are providing all types of possible supports so that they can pick up the works up to the satisfactory scale. At the same time, the Engineer is advising the Contractor to revise the plan of activities so that they can cope up the lagging target of the progress and engage Bangladeshi Staffs where possible to cope up with the absence of Chinese Staff;
- The Consultant prepared a risk assessment of possible delays which could occur and would require a possible extension beyond June 2022. The latter will be further assessed when actual progress made in the month of May, 2021 is available.

## 1.3 Other tasks of Consultants

The key issues for the month of April, 2021 regarding the other tasks of Consultants are summarised below:

- 1. As per latest development, the review of the Polder 14/1 has been carried out as per World Bank comments and has been submitted to PMU. Similarly, the EIA reports of the remaining 6 (six) Polders (Polder-15,16,17/1,17/2,23 and 34/3) have already been reviewed in accordance with the EIA reports of Polder-14/1 incorporating the comments of the World Bank and submitted to the PMU for onward transmission to the World Bank;
- Activities also involved the development of a Web based system for tracking of land acquisition, GRM and various video call meetings were conducted to this end with World Bank and the Project Director; this task is nearly completed and awaiting the finalisation of the user acceptance test (UAT). To speed up this process, a dedicated server can be purchased or alternatively a cloud-based server can be utilised;
- 3. Consultants, in consultation with the Project Director have prepared a draft Addendum of Contract for the Consultancy Services. The latter allows for an extension until June, 2022 and provides additional consultancy services to cope up with the extension of Works Contracts for Packages 1 and 2. The Addendum of Contract will increase the cost of original Consultancy Agreement: the latter has also been included in the said RDPP which has been recently approved. It also provides budget to develop and implement a pilot for an ICT (Information and Communications Technology) remote monitoring system. The approval of the Amended Contract is now in process. The Employer has approved the Extension of Time (EOT) for the Consultancy Services for "Detail Design, Construction Supervision and

ress Report No. 72 – April 2021 Royal HaskoningDHV







**Project Management Support"** Contract No. CEIP-1/B2, B3 & C1/S-2 up to June 30, 2022 with the condition that no claim will be acceptable due to this Extension of Time which is communicated to the Team Leader of the Consultants by the Project Director vide Memo No. CEIP-1/S-21/130 dated: 28<sup>th</sup> January, 2021. It is noted that Addendum of Contract should be approved and signed soon because Consultants are now already fully pre-financing, a significant amount of money for continuation of the Services since August 2020;

 The Consultants supported the PMU with various reports and recommendations and attended various video call meetings with World Bank and other stakeholders as and whenever required.

## 1.4 Key challenges and risks and recommendations

## 1.4.1 Key challenges and risks

The key challenges and risks are listed below:

- The weather conditions in April, 2021 were favourable for construction of Civil Works including the works of embankment re-sectioning but due to the poor planning and management constrains the Contractors have failed to achieve the targeted progress of revised Work Program;
- 2. Risks related to the site situations with respect to availability of lands in some cases has improved in some cases.; all stakeholders, including the Client, Client's Local Offices, DC's, Contractor and Consultants, are applying their utmost efforts to organise this in a practical and pragmatic manner. It is Consultant's view that the progress is possible to be made only by the joint efforts of BWDB & Consultants in the interest of the CEIP-1 Project. This is an area which requires continued highest attention of all concerned;
- 3. The global Corona virus is hampering and limiting and, in some cases, stopped the movement of Staff of both the Contractors of Package-W/01 and W/02 and the Consultants. Consultants are following the international developments closely and adhering to travel guidance of e.g., World Health Organisation and Bangladesh Authorities. Restrictions have been imposed on travellers from outside Bangladesh and as a result this has impact on the progress of the Works. Also, the lock-down and cancelation of international flights is not improving the situation;
- 4. Although a draft Amended Contract for DDCS&PMS Consultants Services was already prepared in 2020, it has yet to be approved by the Competent Authorities and signed. As a result, Consultants do not have an updated Contract in place to continue their services.

## 1.4.2 Recommendations

The following recommendations are being furnished:

- When there would be a land availability issue, joint efforts of Contractors, Engineer and Employer should be enhanced to solve the issues at stake. It is highly appreciated that the Employer plays a vital role here and increased efforts should continue; rooms for improvement are less reporting and more resolving on the spot;
- In view of the delays, Engineer will continue pushing the Contractors and making them aware of their contractual obligations;
- Engineer has started to intensify the frequency of progress review meetings with the Contractors after the availability of the Polder Managers in place from the month of March, 2021. The Project Director is also participating in these meetings. The PMU has also started 2-weekly progress review meeting which is being very effective to monitor the progress of works.

Progress Report No. 72 - April 2021

HaskoningDHV







## 1.5 Contractual Tasks of DDCS & PMS Consultants

The specific objectives of the CEIP-1 Consultancy Services are described by the following tasks:

- Task A : Review and update the designs bidding documents and related environmental and social plans (EIAs, EMPs, and RAPs) already prepared;
- Task B : Prepare detailed designs for all remaining polders and works that would be included in the project, including the Engineering and Environment and Social studies (i.e. preparation of EIA, EMP and RAP for each remaining polders);
- Task C : Supervise construction of all works under the Project, and do the contract management as "The Engineer", according to FIDIC rules and regulations and the World Bank Guidelines and its standard bidding documents;
- Task D : Provide overall project management support to the BWDB and Project Management Unit (PMU).

The Construction Works will be executed by BWDB as Employer and the Consultant will function as the Engineer of the Civil Works contracts as per FIDIC. The Consultant will administer the Civil Works contracts and ensure that the project works are implemented in accordance with the provision of the Contracts. The Consultant nominated Engineer's representative for 4 and 6 Polders in Package-1 & 2 respectively under each respective Works Contract.

HaskoningDHV







# 2. Summary of Key Achievements during the reporting month

#### 2.1 Package-1

No.	Item	Key Achievements during the month - Package-1
1	Works	<ul> <li>Construction / Re-Sectioning of Embankment: 1.500 Km (Full) &amp; 1.429 Km (Part);</li> </ul>
		Excavation / Re-Excavation of Drainage Channel: 0.00 Km;
		<ul><li>Construction of Drainage Sluice: 38 nos. Completed;</li></ul>
		Repair of Drainage Sluice: 2 nos. completed;
		<ul><li>Construction of Flushing Inlet: 29 nos. Completed;</li></ul>
		Repair of Flushing Inlet: 14 nos. completed;
		Embankment Slope Protection Works: 0.00 Km;
		River Bank Protection Works: 0.00 Km;
		Nalian Closure Dam: Overall Physical progress 100%. Completed.
2	Contractor Resources	Updated by Contractor Package-1 in terms of labour and equipment.
3	RAP and status of resettlement Payment	• 6127 entities (residential HHs, commercial premises and common property structures) were identified during updating of Inventory of Losses (IoL) in August-December 2015 of whom 820 on private land (titled) and 4633 on government land non-titled EPs (Squatters) and among 4633 EPs, 448 tenants and 226 were wage labourers.
		• The numbers of entities as of April, 2021 stands at 5373 of whom 4645 non-titled (Squatters), 448 tenants and 280 as wage labours.
		• BDT 6,082.22 lac has been paid to the 4328 non-titled EPs (squatters) including 174 numbers tenant and 137 numbers wage labours as compensation/resettlement benefit against their affected residential, fish gher, commercial, tress. Moreover, the compensation has been paid for Social Forestry (27 nos. for CPR) is BDT 16.12 lac and for removing 76 nos. electric poles an amount of BDT 25.48 lac. Total 6,123.82 lac has been compensated against Package-1 up to April, 2021.
4	Status of Land Acquisition	<ul> <li>132.47ha land was programmed for acquisition (LA) in 4 Polders of Package-1. Land acquisition proposal (LAP) were submitted to DC, Khulna and Bagerhat accordingly. A total 1.11 ha. land was omitted from proposal in polder 32 (0.63 ha) and 35/3 (0.48 ha). Now, as per possession received and gazette notification a total land becomes 131.36 ha for acquisition.</li> <li>131.36 ha of land is programmed for acquisition (Polder-32 = 50.60)</li> </ul>
		ha, Polder-33 =14.28 ha, Polder-35/1 =41.34ha& Polder-35/3 = 25.01 ha.).
		• A total 131.36 ha. of land approved by MoL and DC U/S-6 (1).
		<ul> <li>Possession received a total 125.64 ha of land (Polder-32 = 50.02 ha, Polder-33 = 14.28ha, Polder-35/1 = 37.01 ha. &amp; Polder-35/3 = 24.33 ha.)</li> </ul>
		• Possession of total 5.72 ha of lands are yet to be received (0.58ha for Polder no. 32, 4.46ha of Polder 35/1 against three mouzas (Sharankhola Mouza-0.13ha, Rayenda-2.57ha, Kumarkhali-1.76ha.) and 0.68ha land for Polder 35/3.
		Pending Status:
		Polder-32: Approval of DLAC, Issuance of Notices U/S-4, JVS, final approval U/S-6(1) is completed for 0.58ha. Issuance of







No.	Item	Key Achievements during the month - Package-1
		notice under section-7 (U/S-7) has been served on 11 February 2021. (Sreenagor Kalinagor mouza), DC Office has send estimate send to BWDB on 25 April 2021. Now waiting for placement of fund by BWDB.
		<ul> <li>Polder-35/1: Approval of DLAC, Issuance of Notices U/S-4, JVS final approval U/S-6(1) and Issuance of Notices U/S-7 are completed for 4.33ha (Rayenda mouza-2.57, Kumarkhali mouza-1.76 ha). Fund placed 4.33 ha of land on 21 &amp; 25 March, 2021, now issuance of notices U/S-8 are in process of Rayenda mouza and Kumarkhali mouza notices U/S-8 has been served on 28 March 2021 and 12 April 2021. Payment started Kumarkhali mouza 0.14ha land. Remaining 0.13ha land of Shoronkhola Mouza is approved by DLAC, issuance of notices U/S-4, Joint Verification Survey (JVS) has been completed. Finally approved by DC U/S-6(1) on 02 February 2021, issuance of notice under section-7 (U/S-7) has been served on 14 February 2021 and collection of sale figure for preparation of estimate is under process.</li> <li>Polder-35/3: Approval of DLAC, Issuance of Notices U/S-4, JVS, final approval U/S-6(1) and Issuance of Notices U/S-7 are completed for 0.68ha (Borobashbaria mouza-0.68). Fund placed on 21 March, 2021 to DC by BWDB. Now waiting for invarious of notices U/S-8.</li> </ul>
		issuance of notices U/S-8.  • As of April 2021, DC office Khulna & Bagerhat has paid a total BDT <b>7,618.69</b> lac against <b>3,670</b> nos. of awardees among Titled EPs (1215 nos. of Polder-32, 565 nos. of Polder-33, 1428 nos. of Polder-35/1, 462nos. of Polder-35/3). During April, 2021 CUL has been paid to 56 nos. EPS only.
5	Relocation	98.66% of paid EPs have already been relocated. 50.02% EPs have relocated on their own land; 10.61% on newly purchased land; 16.10% EP has replaced to their relatives or others' land; 11.69% have relocated temporarily at nearby area; 1.02% and 2.03% have relocated respectively in Market & Group Relocation In addition wage labour 3.17% and tenant 4.02% are relocated and 1.34% of the paid EPs are yet to be relocated from the ROW.
6	Grievances	178 complaints/grievances have received up to April, 2021 by GRC. 43 complaints/grievances have been resolved at the entry level; while 134 cases have been resolved through investigations and formal hearing by GRC, total 177 cases have been resolved and 1 no is under more investigation. All records of GRC preserved according to the guidelines of RAP policy.
7	Environment	The Contractor is carrying out the EHS compliances, which is improving with time through monitoring and learning. They are improving the EHS compliance in the light of the latest field visit of the World Bank Senior Environmental Specialist. They are also involved in translation of approved EHS risk assessment and C-ESMP into Bangla and Chinese languages for easy understanding for implementation. The Contractors also prepared Guidelines Tool to avoid/check infection from COVID-19 and other infectious diseases with reference to "COVID-19 OHS Protocols" provided by the World Bank. The report prepared by the Contractor; Package-1 has been approved by the World Bank. The Contractor, Package-2 has prepared similar report which has been submitted to the World Bank for approval. The Environmental issues are discussed in the World Bank Environmental monthly meeting









No.	Item	Key Achievements during the month - Package-1
		started from April, 2021, where environment and COVID 19 related issues discussed for further improvement, that also facilitate understanding of the situation by all concerned.
8	Value of Physical Work Done	The total value of physical work done up to April, 2021 is BDT 6,367.72 million and during April, 2021 is BDT 1.60 million.
9	Finance	Total expenditure incurred up to IPC-23 is <b>BDT 5,884.53 million</b> including Adjustment for Changes in Legislation (VAT & IT) & Adjustment for Changes in Cost. An amount of <b>BDT 660.89 million</b> has been recovered from the advance payment of <b>BDT 660.89 million</b> .

#### 2.2 Package-2

No.	Item	Key Achievements during the month - Package-2
1	Surveys and Design	The pre-sections surveys for the remaining sections of the Polders are conducting during FY 2020-2021 subsequently shop drawings are being prepared before execution of Physical works.
2	Works	<ul> <li>Construction / Re-sectioning of Embankment: 9.973 Km (F) &amp; 18.145 Km (Partially);</li> </ul>
		Drainage Channel Excavation/Re-excavation: 8.438 km completed;
		<ul> <li>Construction of Drainage Sluices: 1 no. completed &amp; 39 nos.</li> <li>(Partially) total 4 nos. completed up to April, 2021;</li> </ul>
		Repair of Drainage Sluices: 2 nos. (Partially);
		Construction of Flushing Inlets: 1 no. completed & 22 nos. (Partially); total 2 nos. completed up to April, 2021.
		Repair of Flushing Inlets: 1 no. completed & 16 nos. (Partially);
		➤ Embankment Slope Protection Work: 0.250 km completed.
		River Bank Protections: 0.060 Km completed;
		➤ Construction of Closure Dam: 11.13% completed Foundation Construction of Closure.
3	RAP and status of resettlement Payment	• A total of 6778 entities have been identified of whom 1777 entities are titled and 4747 are non-titled on Government land (squatters) which fluctuate, 135 units are identified as community properties and 119 as other institutions will be affected. A total of 814 tenants have been identified among them 751 are commercial and 63 are residential HHs. Moreover, 328 wage labours have also been identified as affected in commercial premises;
		• BDT <b>3,259.65</b> lac has been paid to <b>2,915</b> non-titled (squatter)as compensation/resettlement benefits against affected residential and commercial structures. An amount of BDT 16.50 lac paid for shifting of electric poles from Polder no- 39/2C, 40/2 and 43/2C. The total <b>3,276.15</b> lac has been compensated up to April, 2021.
4	Preparation of LAP	• 163.79 ha land was programmed for Land Acquisition (LA) in six Polders of Package-2. In polder 39.2C (Pirojpur District) 4.84 ha land is eroded due to river erosion, that area is omitted from the program. In February 2021, a new proposal of 8.26 ha of land has submitted to DC Pirojpur for acquisition. Now the program of land acquisition in Package-2 becomes 167.21 ha.







No.	Item	Key Achievements during the month - Package-2
		• The lands Acquisition Proposal (LAP) for six Polders under Package -2 were submitted to concern DC (Pirojpur, Jhalokathi, Barguna and Patuakhali) for acquisition.
		• 141.92 ha land has been approved by MoL for Polder 39/2C, 40/2, 41/1, 43/2c, 47/2 & 48 out of 167.21 ha. BWDB has placed fund against final estimate of CUL to DC, Barguna for Polder-40/2 and Polder-41/1, DC, Pirojpur & Jhalokathi for 39/2C, & DC, Patuakhali for Polder-43/2C (Part), 47/2 & 48.
		• Fund placed against final estimate to DC Pirojpur for 101.07 ha of land and DC, Jhalokathi for 10.18 ha of land. Notices U/S-7 has been served for 27 mouzas in Polder-39/2C (Pirojpur District- 22mouzas and Jhalokathi District- 5 mouzas). Payment of CUL is going on.
		• Possession received a total of 134.60 ha land (Polder 39/2C- 111.25 ha, in Polder 40/2- 11.68 ha, for Polder 41/1- 8.29 ha, Polder 47/2-2.31 ha& Polder 48- 1.07 ha).
		• DLAC approved 23.20 ha of land against 11 mouzas under polder no-43/2C.Already placement of fund by BWDB to DC for one mouza (0.06 ha). The issuances of notices U/S-4 and JVS are completed for 10 mouzas (area 23.14 ha) and submission to MoL for final approval.
		• Payment of CUL is going on in Polder-39/2C, 40/2, 41/1, 47/2 & 48. As of April, 2021. DC Office Pirojpur, Jhalokathi, Barguna and Patuakhali have paid a total BDT <b>2916.98</b> Lac to <b>1986</b> Awardees. During April, 2021 CUL has been paid to 163 APs.
5	Relocation	<b>45.82%</b> EPs have relocated on their own land; <b>09.25%</b> on newly purchased land; <b>14.60%</b> EPs have relocated to relative's or others' land; <b>18.47%</b> have relocated temporarily at nearby area. <b>05.24%</b> made group relocation. <b>06.61%</b> of the paid EPs are yet to be relocated from the ROW.
6	Grievance Redress Management (GRM)	A total number of <b>51</b> complaints/grievances have been received up to April 2021 by GRC. All of them have been resolved in the entry level by the field investigation.
7	Environment	The Contractor is carrying out the EHS compliances, which is improving with time through monitoring and learning. They are improving the EHS compliance in the light of the latest field visit of the World Bank Senior Environmental Specialist. They are also involved in translation of approved EHS risk assessment and C-ESMP into Bangla and Chinese languages for easy understanding for implementation. The Contractors also prepared Guidelines Tool to avoid/check infection from COVID-19 and other infectious diseases with reference to "COVID-19 OHS Protocols" provided by the World Bank. The report prepared by the Contractor; Package-1 has been approved by the World Bank. The Contractor, Package-2 has prepared similar report which has been submitted to the World Bank for approval. The Environmental issues are discussed in the World Bank Environmental monthly meeting started from April, 2021, where environment and COVID 19 related issues discussed for further improvement, that also facilitate understanding of the situation by all concerned.
8	Value of Physical Work Done	The total value of physical work done up to April, 2021 is BDT 6,518.08 million and during April, 2021 is BDT 270.65 million.

CEIP-1
Progress Report No. 72 - April 2021

Royal HaskoningDHV







No.	Item	Key Achievements during the month - Package-2
9	Finance	Total expenditure incurred up to IPC-15 is <b>BDT 5,457.14 million</b> including Adjustment for Changes in Legislation (VAT & IT) & Adjustment for Changes in Cost. An amount of <b>BDT 306.71 million</b> has been recovered against the advance payment of <b>BDT 1,028.40 million</b> .
10	Contract Administration	The Variation Order No. 3 for construction of Rest House cum Office Building at Bhandaria was submitted to the PMU after recasting the same as per observations of the PMU vide Engineer's letter RDCOR_BC5883-100_L002586_JHL_MAR dated: 28 <sup>th</sup> May, 2020 in the name of Variation Order No.02. The Engineer has not yet received any response in this respect from the employer.

# 2.3 Package-3

CEIP-1

No.	Item	Key Achievements during the Month - Package-3						
1	Surveys and Design	The detailed design of all the infrastructures like Embankment, Drainage Channels, Drainage Regulators, Flushing Regulators, Slope Protection works, Bank Protections works etc. were submitted to the concerned design office of BWDB within June, 2019. By this time the detailed Design of all the infrastructures had been approved by the concerned Design Circle of BWDB. The design of 209.98 km of Embankment Design of 167.37 km of Excavation/ Re-excavation of Drainage Channels, design of 52 nos. Drainage Regulators & 19 nos. Flushing Regulators have been approved by the BWDB Design Circle-5. The typical Mechanical Design for Flap Gates & Vertical lift gates for the D/S & F/S of Package-3 have already been approved by the Mechanical design Circle of BWDB.						
2	Bid Documents	The Draft Bidding Documents was prepared based on preliminary design and submitted to PMU vide Consultant's reference: RDCOR-BE5883-100-L002255_MHR_MAR dated: 17 <sup>th</sup> October, 2019. As per Aide-Memoire of the WB Implementation Support Review Mission, the submitted Bid Documents are to be updated based on the approved design of the related works and to be submitted to the PMU by May, 2021. The preparation of Bidding Documents based on approved design is in progress and expected to be completed by July,2021 at the latest.						
3	RAP	The original RAP was prepared based on original LAP. Later on the crest width of the embankment has been increased by BWDB from 4.50 to 6.00 m based on which the LAP ihas already been updated and submitted to the competent authority. Accordingly, the RAP has also been updated based on updated LAP and will be submitted to the competent authority by the endof May,2021. being updated. Hence, the original RAP has also to be updated based on updated LAP. Following the updated LAP, the LAP/RAP team has to revise the Households (HHs) numbering and Inventory of Losses (IoL) survey in all 7 Polders under Package-3 of CEIP-1.						
4	LAP	The draft LAP was prepared for all Polders, but as per latest decision, the LAP has to be updated based on revised crest width of embankment 6.00m instead of 4.50 m. The updated LAP has already been completed and submitted to the competent authority at the end						

Page 14 of 107

No.	Item	Key Achievements during the Month - Package-3
		of March,2021.
5	Environment	World Bank thorough final review has agreed to finalize the EIA report of Polder-14/1 along with few additional responses, which will be carried out. The EIA reports of the remaining 6 Polders under Package-3 will follow subsequently.

# 2.4 DDCS & PMS Consultancy Services

No.	Item	Key Achievements upto this Month - Consultant
1	Construction	Package-1 physical progress is 91.63% (4 Polders);
	Supervision Systems/Tools	Package-2 physical progress is 63.23% (6 Polders);
	, , , , , , , , , , , , , , , , , , , ,	Package-3 no works contract, hence no physical progress (7 Polders).







## 3. Project Progress

# 3.1 Task A: Review and updated the designs bidding documents and related environmental and social plans (EIAs, EMPs and RAPs) already prepared,

## 3.1.1 Review and update of Design of Package-1

The approved designs were reviewed and updated at the time of commencement of Implementation of the Civil Works. At present the works are being going on accordingly.

## 3.1.2 RAP Implementation Package-1

## 3.1.2.1 Implementation Activities

RAP Implementation for Polders-32, 33, 35/1 and 35/3 under Package-1 is going on. Individual entitlement has been calculated based on Inventory of Losses (IoL) survey and as per PAVC recommended rate of the structures and other assets. A total of **6,127** entities (residential HHs, commercial premises and common property structures) were identified during updating of Inventory of Losses (IoL) in August-October 2015 of whom 820 on private land (titled) and 4633 on government land non-titled EPs (Squatters). Among 4633 EPs, 448 tenants and 226 wage labourers were identified.

The Polder-wise non-titled EPs and payment of compensation as resettlement benefit is reflected in Table 3-1 below.

Paid Non-titled EP's Non-titled EP's (Squatters) (Squatters) Tota Total Amount Paid Paid Total Total Wage paid in Reside Comm Residen Total Polder Comm Ten wage Paid Total Tena Labou **Entities** BDT nce ercial ercial Paid ce ant labour **Entities** (Squa nts rers (Lac) (Squatt (Squat (Squat (Squat (Squat tters) ters) ters) ers) ters) ters) 3 4=(2+3) 12=(4+8+10) 14 6 7=(5+6) 8 9 10 11 872 391 1263 872 390 1262 86 1372 1368 1,621.88 33 871 599 1470 871 339 1210 157 44 75 14 1702 1268 1.756.08 35/1 905 719 1624 905 372 1277 196 38 170 88 1990 1403 2,288.65 35/3 152 136 288 152 116 268 09 09 12 12 309 289 415.61 5373 Total 2800 1845 4645 2800 1217 4017 174 280 4328 6,082.22 Paid for Social Forestry for 27 unit in 33 & 35/3 27 16.12

Table 3-1: Updated numbers of Non-titled entities up to April, 2021

## 3.1.2.2 Payment of Compensation under Law (CUL)

The progress of payment of compensation under law (CUL) is shown in Table 3-2.

Table 3-2: Polder- wise payment of CUL made by DCs Khulna & Bagerhat till April, 2021

Pold er No.	Total Awar dees	No of awardees applied to DC	Total estimated amount of CUL (BDT) Lac	No. of Paid awardees	Nos. of payment cheque distributed by DC	Total paid Amount in BDT Lac	Progress (%)	Remarks
1	2	3	4	5	6	7	8	9
32	3003	2100	1,615.37	1215	530	1,183.35	73.26	
33	2208	1535	1,673.70	565	301	1,072.75	64.09	
35/1	1506	1,506	5,354.81 + 1,385.26* =	1428	1146	4,240.41	62.91	*Fund has been placed for 4.19 ha in

CEIP-1 Progress Report No. 72 - April 2021

HaskoningDHV



Paid for Electric Pole for 67 Unit in 33, 35/1 & 35/3



Grand Total=

4431

25.48

6.123.82

Pold er No.	Total Awar dees	No of awardees applied to DC	Total estimated amount of CUL (BDT) Lac	No. of Paid awardees	Nos. of payment cheque distributed by DC	Total paid Amount in BDT Lac	Progress (%)	Remarks
1	2	3	4	5	6	7	8	9
			6740.07					March, 21, which is not yet started payment to APs
35/3	565	530	(1,510.51 + 71.04)* = <b>1581.55</b>	462	365	1,122.18	70.95	*Fund has been placed for 0.68 ha in March, 21, which is not yet started payment to APs.
Total	7282	5,671	11610.69	3670	2342	7,618.69	65.62	

## 3.1.2.3 Relocation Status and Assessment of Relocation in Package-1

The relocation status and assessment of relocation are reflected in Table 3-3:

Table 3-3: Updated Relocation Status as of April, 2021

	N	Number of squatters relocated by Polders									
Status of relocation	Polder 32	Polder 33	Polder 35/1	Polder 35/3	Total	Progress (in %)					
Relocated on own land	676	722	633	134	2165	50.02					
Relocated on purchased land	97	42	273	47	459	10.61					
Relocated on relative & other's land	245	173	214	65	697	16.10					
Relocated Temporarily at nearby area (Govt. Land)	208	190	105	3	506	11.69					
Group Relocation	29	30	29	0	88	2.03					
Market Relocation	6	0	21	17	44	1.02					
Wage Labour	23	14	88	12	137	3.17					
Tenant	83	44	38	9	174	4.02					
Total Relocated-A	1367	1215	1401	287	4270	98.66					
Not yet relocated	1	53	2	2	58	1.34					
Total Relocation-B	1	53	2	2	58	1.34					
Total Relocation target (A+B) =	1368	1268	1403	289	4328	100					

## 3.1.3 Grievance Redress Mechanism (GRM)

A total **15** Grievance Redress Committees (GRC) have been formed (**1 for each Union**) in four Polders under Package-1 with the representatives of BWDB, Union Parishad, Educational Institution, PAPs, Women representatives and LAP/RAP team.

The status of complaints/cases received and resolved by GRC are reflected in the table below:

Table 3-4: The status of complaints/cases received and resolved by GRC

SL No.	District	Polder No.	Total Complaints/cases	Resolved at entry level	Resolved by GRC	Total	Newly lodged Grievances
1	Khulna	32	58	19	39	58	0
2	Khulna	33	17	8	9	17	0
3	Bagerhat	35/1	30	8	22	30	0
4	Bagerhat	35/3	73	8	64	72	1
		Total =	178	43	134	177	1

Progress Report No. 72 – April 2021

HaskoningDHV







#### 3.1.4 **Status of Land Acquisition of Package-1**

Status of land acquisition for four Polders under Package-1 is shown in Table 3-5.

Table 3-5: Status of land acquisition for four Polders under Package-1

SL.	Polder no.	District	Program for L.A.	Proposal submitte d to DC	Approv	ed (ha)	Possession received	Pend (h		Fund placed BDT in	Payment of CUL by DC	Remarks
	-101		(ha)	(ha)	DLAC	MoL	(ha/date)	DC	MoL	Lac	in BDT Lac	
1	2	3	4	5	6	7	8	9	10	11	12	13
1	32	Khulna	50.60	50.60	50.60	50.60	50.02 (26.09.17)	0.58	-	1615.37	1183.35 73.26%	Land is omitted 0.63 ha. Now total area for acquisition becomes = 50.60 ha. Possession received 50.02 ha and remaining DC Office Khulna has send the estimate to BWDB for placement of fund on 25 April 2021. Now waiting for fund place for 0.58 ha.
2	33	Khulna	14.28	14.28	14.28	14.28	10.94 (27.09.17) & 3.34 (23.09.19) = <b>14.28</b>	-	-	1673.70	1072.75 64.09%	Persuasion is going on APs & DC's office to expedite the CUL payment.
3	35/1	Bagerhat	41.47	41.47	41.47	41.47	30.17 (22.03.18) & 6.84 (26.11.20) = 37.01	4.46	-	5354.81+ 1385.26* = <b>6740.07</b>	4240.41 62.91%	Fund placed for 4.33 ha of land now issuances of notices U/S-8 are under process for 2.57 ha. of Rayenda mouza and notice U/S-8 served for 1.76 ha. land of Kumarkhali mouza. Joint Verification Survey (JVS), final approval U/S-6(1) and notices U/S-7 have been completed of newly submission of 0.13ha of land, which is collection of sale figure for preparation of estimate is under process.
4	35/3	Bagerhat	25.01	25.01	25.01	25.01	24.33 (08.11.17)	0.68	-	1510.51 + 71.04*= 1581.55	1122.18 70.95%	Land is omitted 0.48 ha. from program now program becomes 25.01 ha. Possession received 24.33 ha of land Fund placed for 0.68 ha of land, now waiting for issuance of notices U/S-8. Persuasion is going on APs & DC's office to expedite the CUL payment.
	S	Sub-Total =	131.36	131.36	131.36	131.36	125.64	5.72		11610.69	7618.69 (65.62%)	

<sup>\*</sup>The payment progress (%) is less than February, 2021 due to find placed in March, 2021 is BDT 1456.30 lac for Polder 35/1 & 35/3, Where no payment of CUL is yet started.







#### **Land Acquisition for Package-2** 3.1.5

The status of land acquisition for Package-2 is furnished in the following Table 3-6.

Table 3-6: Status of land acquisition for Package-2

			Progra	Proposal	Approv	ed (ha)	Possessio	F	Pending (	ha)	_	Payment of	
SI. No	Polder no.	District	m for L.A. (ha)	submitted to DC (ha)	DLAC	MoL	n received (ha)	DC	MoL	Court Case portion	Fund placed BDT in Lac	CUL by DC in BDT Lac	
1	2	3	4	5	6	7	8	9	10	11	12	13	14
1	39/2C	Pirojpur	109.33	109.33	101.07	101.07	101.07 (19-12- 2019, 16-03- 2020& 26- 12-20 to 31- 12-20)	8.26	1		9537.58	1240.90 (13.01%)	CUL Payment has been started in Pirojpur District but the payment is very slow. Persuasion is going on APs & DC's office to expedite the CUL payment. Newly proposal submitted for acquisition of 8.26 ha of land. Which is waiting for field visit and approved of DLAC.
		Jhalokathi	10.18	10.18	10.18	10.18	10.18 (02-02-21)				514.75	245.43 (47.68%)	CUL payment is going no.
2	40/2	Barguna	12.45	12.45	12.45	11.68	11.68 (31-7-19, 29-9-19 &30-11-19)			0.77 (court Case)	879.92	723.30 (82.20%)	Approved by MoL of 13.03.2018. All land handed over by DC to BWDB except Court Case portion (0.77 ha). CUL payment is ongoing.
3	41/1	Barguna	8.41	8.41	8.41	8.29	8.29 (16-1-19, 5-5-19 & 24-11-19)	0.12	1		444.52	363.28 (81.72%)	Total 8.29 ha approved by MoL on 13.03.2018 &possession handed over by DC to BWDB. Remaining 0.12ha submitted to DC office on 30.01.2020, Which is approved by DLAC, issuance of notices U/S-4 are completed
4	43/2C	Patuakhali	23.20	23.20	23.20	0.06		0.06	23.14		*8.97		DC has sent the proposal to MoL for final approval U/S-6 (1) for 23.14 ha of land of 10 mouzas. BWDB has placed fund to DC, Patuakhali for remaining 0.06 ha of land on 04-03-2021. Now, issuance of notices U/S-8 is in process. The payment of CUL has not yet started.
5	47/2	Patuakhali	2.57	2.57	2.57	2.57	2.31 (25-11-20)	0.26	1		407.17	241.75 (59.37%)	Total 2.31 ha land handed over by DC to BWDB on 25.11.2020.CUL payment is going on. Preparation of estimate for remaining 0.26 ha of land is under process.
6	48	Patuakhali	1.07	1.07	1.07	1.07	1.07 (28-12-19 & 25-11- 20)	-	-		515.16	102.32 (19.86%)	Total 1.07 ha approved by MoL on 09.07.2018 & 18.12.2019. All land handed over by DC to BWDB. CUL payment is ongoing.
		Total=	167.21	167.21	164.95	141.92	134.60	8.70	23.14	0.77	12308.07	2916.98 (23.70%)	





#### **Implementation of RAP for Package-2** 3.1.6

#### 3.1.7 **Implementation Activities**

The RAP for Package-2 was prepared and cleared by the World Bank in March 2017, later on updated for incorporating some changes of land acquisition and resettlement issues. This updated RAP-2 was cleared by the World Bank in December, 2018. As per updated information a total of 6778 entities have been identified of whom 1777 entities are titled and 4747 are nontitled on Government land (squatters) which may fluctuate, 135 units are identified as community properties and 119 as other institutions will be affected. A total of 814 tenants have been identified among them 751 are commercial and 63 are residential HHs. Moreover, 328 wage labours have also been identified as affected in commercial premises.

## Payment of Compensation / Resettlement Benefits for Package-2

Payment for Compensation and resettlement benefits for non-titled EPs (Squatters) has been started from October 2018. A total of 2,918 EPs have been paid amounting BDT 3,259.65 lac and shifting of electric poles 16.50 lac total amounting of 3,276.15 lac. The detail of the payment of compensation is shown in Table 3-7:

Paid Non-titled EP's Non-titled EP's (Squatters) (Squatters) Total Total Paid Paid Amount Total Total Paid Wage Reside Reside Total Polder Comme Comme Tena Ten wage labor paid in BDT Total Labou **Entities** Entities nts ant (Lac) (Squatt rers (Squatt (Squatt (Squatt (Squatt (Squatt ers) ers) ers) ers) ers) 12=(4+8 (7+9+11) =13 1 3 4=(2+3) 5 7=(5+6) 8 9 10 11 14 39/2C 15 37 0 0 27 0 0 1040 705 1.745 655 172 824 398 2238 824 904.79 40/2 467 377 844 315 156 471 68 n 12 n 924 471 599.22 41/1 323 249 572 43/2C 293 165 458 115 0 24 0 711 458 536.58 95 70 165 93 67 160 8 174 160 155.87 1 47/2 776 593 1002 48 1,369 631 371 198 n 185 n 1752 1002 1.063.19 2716 2031 4747 1987 931 0 Total = 2915 814 0 328 5889 2915 3,259.65 16.50 Shifting of electric poles

Table 3-7: Payment of Resettlement Benefit to squatter in Package-2

#### Payment of Compensation under Law (CUL), Package-2 3.1.9

The Polder wise payment of compensation Under Law (CUL) is furnished in Table 3-8 below:

Table 3-8: Polder- wise payment made by DCs (Pirojpur, Patuakhali & Barguna)

District	Polder No.	Total Awardees	No of awardees applied to DC	Total estimated amount of CUL (BDT) Lac	No. of Paid awardees	Nos. of payment cheque distributed by DC	Total paid Amount in BDT Lac	Progress (%)
1	2	3	4	5	6	7	8	9
Pirojpur	39/2C	16730	4533	9537.58	640	311	1240.90	13.01%
Jhalokathi	39/2C	1154	375	514.75	345	228	245.43	47.66%
Barguna	40/2	798	757	879.92	585	369	723.30	82.20%
Barguna	41/1	546	504	444.52	383	189	363.28	81.72%
Patuakhali	43/2C	0	0	8.97	0	0	0	0.00%

CEIP-1 Progress Report No. 72 - April 2021











3276.15

District	Polder No.	Total Awardees	No of awardees applied to DC	Total estimated amount of CUL (BDT) Lac	No. of Paid awardees	Nos. of payment cheque distributed by DC	Total paid Amount in BDT Lac	Progress (%)
1	2	3	4	5	6	7	8	9
Patuakhali	47/2	114	72	407.17	28	28	241.75	59.37%
Patuakhali	48	30	15	515.16	5	5	102.32	19.86%
	Total=	19372	6256	12308.07	1986	1130	2916.98	23.70%

## 3.1.10 Relocation Status of Package-2

The status of relocation has been given below in Table 3-9 after the first indent payment made.

Table 3-9: Status of relocation in Package-2

		Numbe	r of squa	tters relo	cated by I	Polders	
Status of Relocation	Polder 40/2	Polder 41/1	Polder 43/2C	Polder 47/2	Polder 48	Total	%
Relocated on own land	454	204	259	98	322	1337	45.82
Relocated on purchased land	41	65	29	5	130	270	9.25
Relocated on relative & other's land	145	60	98	3	120	426	14.60
Relocated Temporarily at nearby area (Govt. Land)	124	101	57	49	208	539	18.47
Group Relocation	19	10	0	0	124	153	5.24
Market Relocation	0	0	0	0	0	0	0.00
Total Relocated-A =	783	440	443	155	904	2725	93.39
Not yet relocated	44	31	15	5	98	193	6.61
Total Relocation target (A+B) =	827	471	458	160	1002	2918	100

## 3.1.11 Grievance Redress Mechanism (GRM)

A total 21 Grievance Redress Committees (GRC) have been formed (1 for each Union) in six Polders under Package-2 with the representatives of BWDB, Union Parishad, Educational Institution, PAPs, Women representatives and LAP/RAP team are shown in Table 3-10..

Table 3-10: The status of complaints/cases received and resolved by GRC

SI No.	District	Polder no	Total Complaints/cases	Resolved at entry level	Not Resolved	Newly lodged Grievances
1	Barguna	40/2	18	18	00	0
2	Barguna	41/1	16	16	0	0
3	Patuakhali	43/2C	17	17	0	0
4	Kalapara	47/2	0	0	0	0
5	Kalapara	48	0	0	0	0
		Total =	51	51	00	0

## 3.1.12 Preparation of EIA of Package-1

The EIA of 4 Polders under Package-1 were completed during the study period and duly been approved by the competent authorities including World Bank.









### 3.2 Task B: Prepare Design, Bid Documents, EIAs, RAP, etc. for **Package-2 Polders**

#### Data processing and reviewing the shop drawings 3.2.1

Immediately after the completion of each day's survey work, the raw data is submitted to the DRE. Then the raw data is processed to check the quality by using the field log sheet. The shop drawings of embankment and khals are also verified with the received raw data/field log sheet and reviewing the proposed alignment before giving final approval.

#### 3.2.2 **Design status of Package-2**

All the Detailed Designs of Package-2 were completed and duly been approved by the respective Design Circle of BWDB.

## 3.2.3 Preparation of EIA of Package-2

The EIA of 6 Polders under Package-2 were completed and duly been approved by the competent authorities including World Bank.

The period involves the starting of working season and thus the Contractors getting involved in carrying out new works along with continuation of the previously involved activities. The environmental activities related to Environment, Health and Safety (EHS) including COVID measures and others as carried out during the month of April, 2021 are as follows:

## 3.2.4 Preparation of Monthly Progress Report (MPR) of Environmental issues for the month of April, 2021

The period involves the working season and thus the Contractors are getting involved in carrying out various new activities along with the continuation of the previously incomplete activities. The environmental activities related to Environment, Health and Safety (EHS) and others as carried out during the month of April, 2021 are described as follows:

## 3.2.5 Holding of Environmental Safeguards Meeting with World Bank

An Environmental Safeguards meeting was held with the World Bank on 12.4.2021, where various environmental safeguards issue were discussed. Project Director, CEIP-1 raised some issues on environment whose responses are included in this report as agreed:

## **Consequence of Embankment Breach**

In Polder 35/1 the existing embankment was breached & overtopped during occurrence of Amphan on 20.05.2020. Initially, there was intrusion of saline water overtopping that followed breach of embankment from chainage 23+500 Km to 25+300Km (Bogi area). The river water along with rain water caused inundation of the area for 6-8 hours that receded during the low tide in the river.

Water quality was less saline and about 18-20 houses were inundated. Some of the houses were erected by the local people on the alignment of proposed retired embankment with ill motive of getting compensation for resettlement. The owners of the houses left the area for safety prior to inundation and thus there was no damage or loss of human life. No domestic animal was affected as caused due to submergence of the area. Moreover, there was no crop in the field during the inundation period, thus no crop damage took place due to submergence of the area.

Within a week Mr. Tofael, the then Chief Engineer, Monitoring, BWDB came to visit the damaged area, when representatives of Bangladesh Army also came to resolve the inundation created by Amphan and prevention of further overtopping or breach of the existing embankment. Bangladesh Army representatives also distributed some materials relief to the

Progress Report No. 72 - April 2021

HaskoningDHV









affected people whose houses were inundated. Bangladesh Army team discussed on the breach of the embankment with the Engineers of Bangladesh Water Development Board (BWDB), Khulna and took the responsibilities of the rehabilitation works by them on the request of the Ministry of Water Resources (MOWR). Later on, a comprehensive emergency works were taken up by the Army Team and completed an emergency ring dyke to prevent the saline water intrusion and dumping of Geo bag to protect the river bank from further erosion at the location Polder 35/1 from km 23+500 to km 25+300. They completed the works by November, 2020.

In the meantime, the CEIP-1 also continued their works along the proposed retired embankment from mid-February, 2021 and a satisfactory progress has been achieved. The work is continued and it is expected to be completed by middle of May, 2021.

## Status of construction and gate installation of newly constructed D/S and F/S

Construction and gate installation of all Drainage sluices and flushing sluices have been completed in Polders 32, 33 and 35/3. In Polder 35/1 construction of 12 new and repair of 2 Drainage Sluices have been completed. The gate installation works of 12 new and 3 repairing Flushing sluices is ongoing, which is expected to be completed by the end of May, 2021.

For Package-2 gate installation of total 55 nos. of Drainage sluices and 16 nos. Flushing sluices have been completed till present in all the 6 Polders.

### **Afforestation Status**

The afforestation program is continued, although it is carried out within the suitable time/season of the year. According to the Senior Forestry Specialist, PMU, CEIP-1, the progress of afforestation activities at various locations in different Polders of CEIP-1 are provided in the following Tables:

Seedlings planted Total area Total seedlings (Nos.) in ha SI No. **Polder No** planted Area in Area in **Embankment Mangrove** (Nos.) ha ha 47/2 83,500 33.4 74,000 29.6 157,500 63 2 20 0 40/2 50,000 0 50,000 20 3 41/1 30,000 12 21,000 8.4 51,000 20.4 4 43/2C 28,000 11.2 0 0 28,000 11.2 5 20,000 48 8 0 0 20,000 8 Total Package-2 211,500 84.6 95,000 38 306,500 122.6 1 32 140,500 56.2 0 0 140,500 56.2 2 33 150,000 60 0 0 150,000 60 3 35/1 128,500 51.4 0 0 128,500 51.4 4 35/3 126,000 50.4 0 0 126,000 50.4 Total Package-1 545,000 218 0 n 545,000 218 302.6 **Grand Total** 756500 95,000 38 851,500 340.6

Table 3-11: Afforestation Status till April, 2021

Table 3-12: Afforestation program during 2020-21

District	Polder no.	Length of polder in km	Length without afforestati on in km	Length of afforestatio n in km during 2020-21	Seedlings to be raised during 2020-21 in thousand	Area in ha during 2020-21
Khulna	32	49.5	19.5	10	45	18
Khulna	33	49.5	15.5	5	20	8
Bagerhat	35/1	62.5	35.5	16	70	28
Bagerhat	35/3	40	11	6	25	10
Pirojpur	39/2C	59.25	59.25	6	30	12











District	Polder no.	Length of polder in km	Length without afforestati on in km	Length of afforestatio n in km during 2020-21	Seedlings to be raised during 2020-21 in thousand	Area in ha during 2020-21
То	tal Package-1	260.75	140.8	43	190	76
Barguna	40/2	33.75	26.75	10	50	20
Barguna	41/1	33.64	31.64	8	50	20
Patuakhali	43/2C	37.36	30.36	4	20	8
Patuakhali	47/2	17	1.5	1.5	6	2.4
Patuakhali	48	37.36	35.36	4	30	12
То	tal Package-2	159.11	125.60	27.50	156	62.4
Grand tota	al (Pkg. 1 & 2)	419.86	266.40	70.50	346	138.4

Table 3-13: Total Plantation Status in CEIP-1

Package	District	Polder No.	Length of polder	Length availabl e for afforest ation (Km)	Slope plantati on (ha)	Total seedlings in slope plantatio n	Total mangrove seedlings	Total mangrov e area (ha)	Total area ha	Seedlings to be planted (Qty) in thousand
		47/2	17	15	27	67.5	45	18	45	112.5
	Patuakhali	48	37.36	30	54	135	25	10	64	160
		43/2C	25.28	10	18	45	0	0	18	45
2	Barguna	40/2	33.75	30	54	135	0	0	54	135
		41/1	33.64	20	52	130	12.5	5	57	142.5
	Pirojpur	39/2C	59.25	45	81	202.5	12.5	5	86	215
	Package	2 total=	206.3	150	286	715	95	38	324	810
	Danadaat	35/1	62.5	55	99	247.5	55	22	121	302.5
	Bagerhat	35/3	40	30	54	135	25	10	64	160
1	121	32	49.5	45	81	202.5	32.5	13	94	235
	Khulna	33	49.5	44	80	198.88	42.5	17	97	241.38
	Package 1 total=			174	314	783.9	155	62	376	938.88
	Package 1 & 2 total			324	600	1499	250	100	700	1748.9

## **Status of Turfing Works**

Turfing on embankment slope helps to stabilize the embankment from rain cut. For CEIP-1 embankment there is turfing program with Durba (Meadow grass). Close turfing is essential, for which proper planting of turfing herbs is required. After proper planting they need watering for optimum growth which is limited to availability of sweet (salinity-free) water. Thus, turfing is carried out during rainy season when sweet water is available for rapid growth whenever required.

Turfing status of embankment slopes is enclosed in the monthly progress report of CEIP-1.

## **Emergency precautionary works in Polder-32**

The embankment and Drainage Sluices of Polder-32 were completed by the DDCS & PMS Consultants. But due to dynamic morphological changes of the adjacent Shivsha & Dhaki Rivers, the embankment of Polder-32 has become extremely vulnerable due to severe river erosion at 6 (six) locations (4.00km) along with 3 (three) nos. of Drainage Sluices. At the present context, the permanent Bank Protection Works cannot be taken up for delay of approval of variation proposal as known from the DDCS & PMS consultants. Hence, the Project Director, PMU CEIP\_1 has taken initiatives to protect the newly constructed Embankment & Drainage Sluices of Polder-32 with Emergency precautionary bank protection works. The work

Progress Report No. 72 - April 2021

HaskoningDHV







has already been started by the running contractor of Package-1. It is known that the said precautionary emergency works is expecting to be completed by May, 2021 and the Polder-32 will be stable for the current monsoon. But the permanent works of river bank protection works of Polder-32 has to be implemented during the beginning of the upcoming dry season.

Several other environmental safeguards issues were discussed in the meeting, which are briefed below:

- Discussion was made on finalization of SEIA report of Polder 14/1 of Package-3, where few review issues to be incorporated, which will be followed in other 6 EIA reports subsequently for their finalization.
- Discussion was made on the status of recommendations suggested in the 10th Bi-annual
- The EHS issues along with COVID-19 issues as discussed in the monthly EHS meeting were discussed along with their timely compliance requirement by the Contractor-W-02
- It was also discussed that major action plans (recommendations) of 3<sup>rd</sup> and 4<sup>th</sup> annual audits have been merged to the action plan of 5th environmental annual audit report.
- Finally, it was agreed that a meeting on environmental safeguard issues will be held preferable on first Monday of every month virtually.

## 3.2.6 Review and Finalization of 5th Environmental Annual Audit Report

The draft 5th Environmental Annual Audit Report was prepared by the Third-Party M&E Consultants and afterwards it has been reviewed by the PMU Environmental Specialists and DDCS&PMS Environmental Specialist for finalization and prepared for submission to the World Bank. The report has been shared with the World Bank.

## 3.2.7 Maintaining communication with Contractor for improvement of EHS quality

Continuous contact with the Contractor (specially with W-02) was maintained to suggest them for improvement of the EHS qualities as outlined in the EHS meeting and field observation during the month April, 2021. Thus, some improvement of EHS qualities have been attained, although it needs to be continued further to achieve the goal, for which required efforts need to be undertaken by all concerned. It needs to be mentioned hereby that the present COVID-19 situation affects the pace of improvement of EHS issues mainly.

## 3.2.8 Status of Fishery Report

Contractor, W-01 was scheduled to submit the report on conservation and stocking of threatened fish species in Package-W-01 areas. But they did not comply the task. When contracted the Contractor, it was stated that they need to employ a Fishery Specialist for preparing a nourishment plan for the fish fingerlings for proper growth, which is delayed due to present COVID-19 situation (the issue was cross checked with the PMU Environmental Specialist, expressing the same view).

## 3.2.9 Improvement of EHS activities and qualities by the Contractors

The Contractors Package-1 and Package-2 have carried out various EHS activities along with the improvement of the poorly complied ones. The Contractor, Package-2 has achieved the following EHS compliance as part of agreement of the monthly EHS meeting of March, 2021:

Improvement in COVID-19 practices

HaskoningDHV

Carried out proper placement of Grievance collection boxes along with increasing numbers

Progress Report No. 72 - April 2021









- Improvement in engagement of local and Chinese EHS officers at Polder site
- Started placement of generator on CC/hard surfaces (already done at 4 locations).
- Started improvement of drainage channel in Nadmula automated CC block manufacturing plant (Polder 39/2C, Package-2)
- Fencing of embankment construction work site has been carried out along with erection of cautionary signboard (Polder 39/2C, Package-2)

## 3.2.10 Environment-related information, Package-1

The Contractor, Package-1 has submitted some information related to environment for the month of April, 2021 as part of the regular exercise. The Contractor recruits no under-aged worker and workers' age is verified through cross checking their National ID Cards. The related information are provided in the following Table 3-14:

No. of Env. No. of No. of total workers No. of total training and problem Locations in 4 Polders in this No. of env. trainees in this accidents faced for month grievance month took place env. Comments recorded No. of in this compliance Local **Expatriate** this month No. of trainin month in this worker workers trainee month g Polder 32 18 02 05 19 00 00 00 Polder 33 45 02 00 00 00 00 00 Polder 167 Λ9 05 52 00 00 00 35/1 Polder 20 01 00 00 00 00 00 35/3 11 09 00 OΩ 00 OΩ 00 Khulna Dhaka 02 01 00 00 00 00 00 Total 263 24 10 71 00 00 00

Table 3-14: Information for the month of April, 2021

## 3.2.11 Information of working areas, no. of workers involved (both local and expatriate) and steps taken by the Contractor, Package-1 on COVID-19 pandemic

The Contractor of Package-1 has been involved in various construction /civil activities where a number of local and expatriate workers/ staffs are involved. The works were continued at various work sites during the month of April, 2021 in the Pandemic situation, which is aggravating fast. The Contractors took some emergency measures like provision of PPE, mask, hand gloves, hand sanitizer (containing 75% alcohol), checking of workers' temperature, disinfection of camp and work sites and imposition of some restrictions including social/personal distancing and preparation of isolation areas. Information on workers and work sites along with safety issues provided by the contractor during the reporting period are as follows Table 3-15:

HaskoningDHV







Table 3-15: Information on locations of various work sites, involved number of workers and safety issues followed in Package-1 areas

SI. No.	Location, Polder No. Work site	Type of work	No of workers involved during 01.01.2010 to 31.03.2021		involved during Expected date of work 31.03.2021 completion	
			Local	Expatriate		
1	Dacope Polder-32	Office work	1	02	2021.04.05	Use mask, hand gloves and temperature screening
2	KM40+000- KM42+200 Polder-32	Embankment	08	00	2021.04.20	Use mask and temperature screening
3	KM47+500- KM48+100 Polder-32	Embankment	09	00	2021.04.25	Use mask and temperature screening
5	Closure Dam Polder-32	Embankment	00	00	2021.04.21	Use mask and temperature screening
7	KM0+000- 1+500 Polder-33	Back filling Embankment	26	02	2021.04.28	Use mask and temperature screening
8	KM48+152- 49+300 Polder-33	Back filing and slope cutting	10	00	2021.04.30	Use mask and temperature screening
9	KM47+870- 48+170 Polder-33	Slope protection	9	00	2021.04.22	Use mask and temperature screening
10	Reyanda Polder-35/1	Embankment earth filling	91	00	2021.04.30	Use mask and temperature screening
11	Tafalbari Polder-35/1	C.C Block carrying to other locations	43	00	2021.04.24	Use mask and temperature screening
12	Pollimongal Polder-35/1	Sluice work & embankment earth filling	24	00	2021.04.26	Use mask and temperature screening
13	Khuriakhali Polder-35/1	Embankment earth filling	5	00	2021.04.28	Use mask and temperature screening
14	Tafalbari Polder-35/1	Office work	04	09	2021.04.29	Use mask and temperature screening
15	Bhadhaghat Polder-35/3	Embankment earth filling	20	01	2021.04.29	Use mask and temperature screening
16	Khulna	Office work	11	9	2021.04.30	Use mask, hand gloves and temperature screening
17	Dhaka	Office work	02	01	2021.04.30	Use mask and temperature screening
	Total workers			24		

## 3.2.12 Novel coronavirus response, Package-1

Contractor, Package-1 adopted following measures to combat Coronavirus situation:

- All personnel shall take temperature every day and arrange special personnel to take temperature and check, including office, camp, local construction, sluice and slope protection construction.
- All personnel shall wear surgical masks during operation and shall be provided masks before going to work every day
- Keep hands clean with hand sanitizer and disinfectant to avoid spreading of the virus







- Thorough disinfection drive is conducted every Friday, including office areas, camps, prefabrication plants, construction vehicles and motor vehicles
- Provision of PPE like surgical masks, medical gloves, eye mask to supporting staff (such as gate guard, police)
- Provision of training and awareness on prevention and safety issues related to Corona virus infection during tool box talking.
- Workers are not allowed any leave during work and leaving work site is forbidden strictly.

## 3.2.13 Noise measurement of Package-1

None of the automated CC block manufacturing plants of Package-1 was in operation during the month of April, 2021. Moreover, no generator was in operation during the whole month. So, noise level was not measured at work sites of Package-1.

## 3.2.14 Environment-related information, Package-2

The Contractor, Package-2 has submitted some information related to environment for the month of April, 2021 as part of the regular exercise. The Contractor recruited no under-aged worker and workers' age is verified cross checking their National ID Cards. The related information is provided in Table as follows tables:

Table 3-16: Environmental-related Information, Package-2 for April, 2021

Locations	Work	No. of Total Workers in 6 Polders this Month		Workers in 6		No. of total accidents	No. of total environme	No. of problem faced for environme	
	Local Worke rs	Expatriat e workers	trainees in this month	took place in this month	ntal grievance in this month	ntal compliance in this month	Comment		
Polder 39/2C	180	13	150	1	0	0	One minor finger injury at DS-4 site while working in stacking templates which was sent to local clinic for treatment and got cured.		
Polder 40/2	248	248	215	0	0	0	No injury		
Polder 41/1	220	8	190	0	0	0	No injury		
Polder43/ 2C	231	6	200	1	0	0	One minor finger injury at DS-2 site, which was treated with first aid facilities.		
Polder 48	194	8	165		0	0	No injury		
Dhaka office	6	6					No Injury		
Patuakhal i office	6	6							
Total	1133	56	840	2					

CEIP-1 Progress Report No. 72 - April 2021

HaskoningDHV









# 3.2.15 Information of working areas, no. of workers involved (both local and expatriate) and steps taken by the Contractor, Package-2 on COVID-19 pandemic

The Contractor of Package-2 has been involved in various construction /civil activities, where local and expatriate workers/ staffs are involved, although works have been affected due to COVID-19 situations. Most of the workers continued at various work sites during the month of April, 2021 in the prevailing COVID-19 pandemic situation as provided in the following Table 3-17:

Table 3-17: Work site information of Package 2, CEIP-1 during the period from 1.4.2021 to 30.4.2021

SI. No.	Locati on, Polder No. Work	Type of work	involv 01.4	f workers yed during 2021 to .4.2021	Expected date of work completion	Comments	
	site		Local	Expatriate			
1	39/2C	<ol> <li>Embankment work at km 50+100-51</li> <li>CC Block Manufactured work</li> <li>Steel Bar binding work for Ds-2</li> <li>Replacement of sand for DS-4</li> <li>Formwork for DS-4</li> </ol>	180	13	30 June 2021		
2	40/2	<ol> <li>Sand pipe work for FS-16</li> <li>Inlet -outlet work for DS4-5 and DS-1</li> <li>Embankment work for K14</li> <li>Embankment work for Km13 and Km 6 &amp; Km 3</li> <li>Excavation work for DS-10 and FS-16</li> </ol>	248	9	30 June 2021		
3	41/1	<ol> <li>Casting the concrete for fs-25</li> <li>CC Block Manufacturing</li> <li>Embankment work for Km 31-Km 32</li> <li>Embankment work for Km 4-Km 5</li> </ol>	220	8	30 June 2021		
4	43/2C	<ol> <li>CC Block Manufactured work</li> <li>Embankment work at Km 2- Km 3</li> <li>Embankment work at Km 8-Km 9</li> <li>Embankment work at Km 22+700- Km23+400</li> <li>Casting the concrete for DS-2 and FS-1a</li> <li>Inlet -outlet Form work for DS4 and FS-10 and FS-8</li> <li>Formwork for DS-2</li> </ol>	250	6	30 June 2021		
5	47/2	1. Dumping CC Block	29	0	30 June 2021		
6	48	<ol> <li>CC Block manufactured;</li> <li>Embankment work at Km 34+230- Km36+000</li> <li>Slope Protection work For Km 30+800-Km 31+450</li> </ol>	194	8	30 June 2021		
7.	Dhaka office	Administration and Supervisory works	6	6			
8.	Patuak hali office	Administration and Supervisory works	6	6			
		Total workers=	1133	56			

Note: During this period, contractor has always provided the protective tools to workers, such as Mask, Hand Sanitizer and the 75% of alcohol, most important is we check workers` temperature everyday with Temperature measuring gun. And also, every Polders` camp has prepared the isolation area.







# 3.2.16 Noise Measurement, Package-2

The automated CC manufacturing plants of Polder 39/2C are closed during the month of April, 2021 However, noise have been measured as caused by operation of generator mainly, used for various project related activities as operated in Polders 39/2C, 40/2, 41/1,43/2C and 48 during the month of April, 2021. The noise levels of different work sites of these Polders are provided in Tables 18 to 21 as follow:

Table 3-18: Noise Records of Polder 39/2C

Monitoring Date		30-April -2021
Noise Meter Mod	el	Digital sound level meter AS804
Major noise sour	ces during monitoring	CC block manufacturing Site , Generator.
Location category	у	Mixed area
	CC Block manufacture Mixer machine Yard-1 (x-486822.98, y-501222.532)  CC Block Mixer machine	53, 52.2, 52
	Yard-1 (x-486822.98, y-501222.532)	53. 52 52
	Generator Room (Outside) Yard-1 (X:486814.56 Y:501221.421)	70.1 73 72
	Generator Room (Inside) Yard-1 (X:486814.69 Y:501221.431)	74.5 75 76
	CC Block Stack Area (80 M from Machine) (x-486734.18, y-501289.32)	52.3 54 53
Measurement results, dB	Workshop Area 9x-486732.741, y-502101.720	55 56 54
	Camp Area x-486715.108, y-502101.107	51 50 52
	Community (East) (x-486513.74, y-502104.15)	51 50 53
	Community (West) (x-486789.23, y-502103.163)	52 51 52
	River Side (x-486899.756, y-501973.934)	53 54 53
Daytime standard	d of sound, dB (ECR 1997)	50(residential area);60(mixed area);70(commercial area);75(industrial area)
Daytime standard	d of sound, dB (WHO, 1999)	55 (residential); 55 (institutional); 55 (educational); 70 (commercial area); 75 (industrial area)

HaskoningDHV

CEIP-1









Table 3-19: Noise level of Polder 40/2

Monitoring Date		30-April-2021(Day time)				
Noise Meter Model		Digital sound level meter AS804				
Major noise source	s during monitoring	CC block manufacturing plant, generator				
Location category		Mixedl area				
	CC block casting area(E497100.876 N434366.099 2.90)	56 55.6 57				
	curing area(start point)(E497106.635 N434368.626 2.78)	53 54.5 56				
	curing area (end point)(E497090.418 N434360.046 2.31)	54 55.3 54				
	stacking area (E497126.491 N434341.003 2.88)	51 52.4 52				
Measurement	Generator room in side (E497000.16 N434328.054 3.05)	76.3 76 75.2				
results, dB	Generator room out side (E497000.25 N434328.054 3.05)	69.5 70.1 72				
	Kitchen (E497101.516 N434323.099 2.64)	55.3 52 54.6				
	Camp room No.1(E497100.876 N434366.099 2.66)	50 51.1 53				
	Camp room No.2(E497121.312 N434331.878 2.65)	50 51 50				
	Worker rest house(E497090.418 N434360.046 2.31)	54 54.5 55				
Daytime standard of	of sound, dB(ECR 1997)	50 (residential area); 60 (mixed area); 70 (commercial area); 75 (industrial area)				
Daytime standard of	of sound, dB (WHO, 1999)	55 (residential); 55 (institutional); 55 (educational); 70 (commercial area); 75 (industrial area)				

Table 3-20: Noise level of Polder 41/1

Monitoring Date		30-April-2021(Day time)				
Noise Meter Model		Digital sound level meter AS804				
Major noise sources du	ring monitoring	CC block pre-casting yard, Generator				
Location category		Mixedl area				
	Generator room in side N447291.788 E521447.84	75.6 76 75				
Measurement results,	Generator room out side N447291.788 E521450.00	70 71.2 72				
	curing area(start point) N447318.086 E521433.608	59.6 57 59				
dB	curing area(end point) N447305.458 E521446.412	60 61.2 62.2				
	stacking area N447365.951 E521434.048	55 56.3 54				
	Kitchen N447392.819 E52141.700	56 55.3 55				
	House No.1 N447368.946 E521409.219	51.2 52 52				
	House No.2 N447389.027 E521416.627	51 50 50				
Daytime standard of so	ound, dB (ECR 1997)	50(residential area); 60 (mixed area);70(commercial area); 75 (industrial area)				
Daytime standard of so	ound, dB (WHO, 1999)	55 (residential); 55 (institutional); 55 (educational); 70 (commercial area); 75 (industrial area)				









Page 31 of 107

Table 3-21: Noise level of Polder 43/2C

Monitoring Date		30-April-2021 (Day time)					
Noise Meter Model		Digital sound level meter AS804					
Major noise sources du	ring monitoring	Generator					
Location category		Mixed area					
	D/S 4 country side N454704.912 E540183.263	59 59 58					
	D/S 4 receive side N414704.965 E380021.121	60.12 60 61					
	CC Block manufacture area (manually)	66 65.3 67					
	Mixer machine	69 70 70.2					
Measurement results,	Generator room in side	74 75.3 74					
dB	Generator room out side	70 69.5 69.8					
	F/S1a receive side	63 63.2 65					
	F/S1a country side N454704.912 E540183.263	61 59.2 59					
	Mixer machine	69 68 67					
	Generator room in side	73 72.3 72					
	Generator room out side	68 68 69					
Daytime standard of so	und, dB (ECR 1997)	50(residential area) 60 (mixed area); 70 (commercial area); 75 (industrial area)					
Daytime standard of so	und, dB (WHO, 1999)	55 (residential); 55 (institutional); 55 (educational); 70 (commercial area); 75 (industrial area)					

Table 3-22: Noise level of Polder 48

Monitoring Date: April	30-April-2021						
Noise Meter Model		Digital sound level meter AS804					
Major noise sources during monitori	ng	Generator					
Location category		Mixed area					
	CC Mixer machine N416380.152 E512338.650	70.3 70.2 71					
	curing area (start point) N416365.201 E512314.320	60.3 61 61.3					
	curing area (end point) N416412.693 E512374.993	61 62.2 61					
Measurement results, dB	stacking area N416410.630 E512390.085	59 56 56.8					
	Kitchen N416375.098 E512307.765	55 56.7 56					
	Generator room in side	76 74.5 74					
	Generator room out side	69.5 69 68.3					
	House No.1 N416359.302 E512310.137	50.2 51.3 52					
	House No.2 N416365.201 E512327.038						
Daytime standard of sound, dB (ECI	50(residential area);60(mixed area); 70 (commercial area); 75 (industrial area)						
Daytime standard of sound, dB (WH	55 (residential); 55 (institutional); 55 (educational); 70 (commercial area); 75 (industrial area)						







### 3.2.17 Information on Grievance Collection Box (GCB)

According to the existing information the present status of GCBs in Package-1 and Package-2 are as follows:

In Package-1, Polder 32 has 2 nos. of grievance collection boxes (both at camp sites) and Polder 35/1 has 3 nos. (around automated CC block manufacturing site) of GCBs.

In Package-2 Polder wise GCBs are, in Polder 39/2C there are 3 nos. (at and around automated CC block manufacturing plants), in Polder 40/2 there are 2 nos. (1 at camp site and 1 at mechanical room), in Polder 41/1 there are 2 nos. (1 at gate and 1 at camp site), 43/2C has 1 (1 at camp site and another to be placed soon), 48 has 3 nos. (1 outside store room, 1 outside generator room and 1 outside mechanical room). It is to be mentioned here that the numbers of GCB boxes will be increased whenever the number of work location and workers will increase which is expected with the improvement of COVID 19 situation.

### 3.2.18 Recording of Workers' History

The Contractor, Package-2 is keeping/ maintaining various records of their workers specially information on their age, gender, medical history, contact details of next of kin to notify in case of accident and emergency. The recording is monitored by the Environmentalists of PMU, DDCS&PMS Consultants and Third-party M&E Consultants during their visits at field level.

### 3.2.19 EAP/C-ESMP Monitoring

Monitoring of key EHS risk management according to EAP/C-ESMP in Package-1 and Package-2 have been carried out during the Month of April, 2021 are as follows:

### 3.2.20 Key EHS compliance Issues (Package-1)

Various key EHS measures complied based on EHS risk management in the light of EAP (in Package-1) during the month of April, 2021 are presented in table below:

Table 3-23: Measures taken on EHS Risk Management and EAP for Package-1

SI. no.	Polder/site	Specific individual area	EHS Risk issues	Measures taken to mitigate the risk issues	Remarks
1	Polder 32 & 35/1 Re-sectioning of Embankment	Starting and ending of working length	May occur accident, top soil disruption	Installed cautionary/informative	

HaskoningDHV







SI. no.	Polder/site	Specific individual area	EHS Risk issues	Measures taken to mitigate the risk issues	Remarks
				<ul> <li>Complied barrow area excavation with safe distance from embankment as per technical specification.</li> </ul>	
2	Polder 32, 33, 35/1 & 35/3	Automatic CC manufacturi ng plants	Lockout- tagout (LOTO) of automatic plant	The CC plants are closed kept encircled by security enclosure	No work during the month of April, 2021 in the automated CC manufacturin g plants of these Polders
3	All work sites under Package-1	Covid-19 crisis	Spreading infection of novel corona virus	Strengthening the body resistance through providing enough potable and required medicine Checking the body temperature before entrance in the work sites Reduce the work load Make arrangement for hand washing/hand sanitizer Maintaining the required physical distance Provided additional PPE with regard to Covid-19 situation Enhancement of awareness training to the workers for checking contamination of COVID-19	

## 20.1 Key EHS compliance (Package-2)

Various key EHS measures complied based on EHS risk management in the light of C-ESMP (in Package-2) during the month of April, 2021 are presented in the table below:

Table 3-24: Measures taken on EHS Risk Management and C-ESMP for Package-2

SI. No.	older/si te	Specific individual area	EHS Risk issues	Measures taken to mitigate the risk issues	Remarks
			Lockout-tagout (LOTO) of automatic CC plant of Polder 39/2C	The CC block manufacturing plants are closed and kept encircled by security enclosure	
1.	Polder 39/2C Construct ion of embank ment	Starting and ending of working length	May occur accident, top soil disruption	<ul> <li>Demarcated all work sites clearly</li> <li>Installed cautionary/informative signals to indicate the entry and exits of vehicles and movement of construction equipment in the working area.</li> <li>Disposed of the excess soil at site with no objection from local authority.</li> <li>Conducted regular toolbox talk before starting the work</li> <li>Informed the community before the start of work</li> <li>Provided PPE to the workers during conduct of work</li> <li>Erected the wire up to enough height before starting and ending of the work</li> <li>Checked the physical condition of excavator regularly</li> <li>Checked the physical condition of compaction vehicle regularly</li> <li>Checked the physical condition of truck regularly</li> <li>Conducted training on driving safety at</li> </ul>	

HaskoningDHV







		Specific		Measures taken to mitigate	
SI. No.	older/si te	individual area	EHS Risk issues	the risk issues	Remarks
				regular interval  Borrow area of earth was fixed on agreement with land owners  Documented all borrow agreements  Complied barrow area excavation with safe distance from embankment as per technical	
2.	40/2,41/ 1, 43/2C, 47/2 and 48 CC block manufact uring (by mixer machine) plant.		Stockpile area  Electric firing  Fuel Storage	distance from embankment as per technical specification.  Sprayed water at regular intervals Maintained safe height of the stockpile Provided coverage of stockpiled materials Checked the switch board and wire system regularly Provided fire extinguisher and sand at strategic locations Established fuel storage shed Paved the fuel storage area Provided firefighting equipment and checked the expiration date of hydrants Avoided underground storage of fuel Maintained minimum distance during fueling and re-fueling Made available of fuel absorbent facility at site  Maintained Speed limit Prepared Safe operation manual Provided separate lane for pedestrians and	
2			Waste storage and disposal	forklift  Provided separate collection bins for different waste types  Installed designated dumping area  Installed decanting boxes  Established facility for collection of industrial waste  Ensured safe waste disposal	
3.	Polder 40/2, 41/1, 43/2C& 48 Re- sectionin g of Embank ment and slope protectio n works of Polders 40/2 and Polder 48	Starting and ending of working length	May occur accident, top soil disruption	<ul> <li>Installed cautionary/informative signals to indicate the entry and exits of vehicles and safe movement of construction equipment in the working area.</li> <li>Disposed of excess soil at site with no objection from local authority.</li> <li>Erected the wire up to enough height before starting and ending of the work</li> <li>Checked the physical condition of excavator regularly</li> <li>Checked the physical condition of compaction vehicle regularly</li> <li>Checked the physical condition of truck regularly</li> <li>Conducted training on driving safety at regular interval</li> <li>Borrow area of earth was fixed on agreement with land owners</li> <li>Documented all borrow agreements</li> <li>Complied barrow area excavation with safe distance from embankment as per technical specification.</li> </ul>	
4.	All Polders under Package- 2	Covid-19 crisis	Spreading of the germ of novel corona virus	Checking of body temperature of workers by experienced personnel at all work sites before entrance. Reduce the work load Make arrangement for hand washing/hand sanitizer Maintaining the required distance to avoid infection Provided additional PPE regard to Covid-19 situation Improvement of workers' awareness on control of outbreak and spread of COVID-19	









### 3.2.21 Progress of Mechanical Works

With regard to mechanical aspects the following activities were performed.

### Package-1

The fabrication of all New Gates & Hoisting devices has been completed and already been carried to the site and installation of the devices is going on.

### Package-2

Shop Drawings of Gates and Hoists approved and sent to the Contractor to start fabrication work in China, Pre-Fabrication material test was done at BUET and found in order. Gates and Hoists are being fabricated in China. Already 103 sets of gates and hoists have been arrived at site up to April, 2021. Inspection and testing of these Gates have already been done. Contractor has been advised to install these Gates as early as possible. In total 71 sets of gates have been completed structures out of which 55 sets in Drainage Sluices and 16 sets in Flushing Sluices. The Contractor has been advised to bring the remaining Gates and hoists at the earliest possible time to complete the Drainage and Flushing Sluices in all respect to make them functional.

### Package-3

Remaining Design of Flushing cum Drainage Regulators for Package-3 has got approval from BWDB Design Office. With this all the mechanical Design works in connection with Package-3, CEIP-1 has been completed.

### Task B: Prepare Design, Bid Documents, EIAs, RAP, etc. for 3.3 Package-3 Polders

#### 3.3.1 Design

The detailed information with regard to status of preparation and approval of the design of different items of works of Package-3 has been shown in the Table 3-25 below:

Embankment (Km) Drainage Channel (Km) Drainage Sluice (No.) Flushing Sluice (No.) Achievement Achievement Achievement Achievement Target Polder No. Design Design Design Design Design Design Design Design Prepared Approved Prepared Approved Prepared Approved Prepared Approved 1 14/1 31 25 31 25 13.23 4 31 25 13.23 13.23 4 1 2 15 30.78 30.78 30.78 15 44 15.44 15.44 4 4 4 0 O 0 3 16 44.75 44.75 44.75 47.90 47.90 47.90 17 17 16 0 0 0 4 17/1 38.50 38.50 38.50 35.80 35.80 35.80 10 10 10 0 0 0 5 11.00 17/2 11.00 11.00 12.40 12.40 12.40 3 3 0 0 3 0 36.70 6 36 70 36 70 31 50 31 50 31 50 12 12 12 23 12 12 12 7 34/3 17.00 17.00 17.00 11.10 11.10 11.10 3 3 3 6 6 6 Total: 209.98 209.98 209.98 167.37 167.37 167.37 53 53 52 19 19 19

Table 3-25: Status of Design for Package-3

			Embank	ment Slope	Protection	Gates & Hoists								
River Ba (Km)	nk Protectio	on Works	Works (Km)				rainage Slui	ice (No.)	F	lushing Slu	iice (No.)			
<del> </del>	Achie	vement	<del></del>	Achie	vement	ぉ	Achiev	/ement	ぉ	Achie	evement			
Target	Design Prepared	Design Approved	Target	Design Prepared	Design Approved	Target	Typical Design	Typical Design	Target	Design Prepared	Design Approved			
0.00	0.00	О	4.78	4.78	4.78			О		О	О			
1.60	1.60	1.60	0.00	0.00	О			О		0	О			
0.00	О	О	0.00	О	О			О		0	О			
0.00	О	О	0.00	0	0			О		О	О			
0.00	О	О	0.00	О	0			О		0	О			
0.00	О	О	0.00	О	0			О		0	О			
0.00	О	0	0.00	О	0			0		0	О			
1.60	1.60	1.60	4.78	4.78	4.78	1	1	1	1	1	1			











## **Bidding Document of Package-3**

Preparation of the Bidding Documents based on estimate prepared on the basis of draft design submitted to the concerned design office for approval had been completed and submitted to PMU on 17<sup>th</sup> October, 2019. As per Aide-Memoire of the WB Implementation Support Review Mission during 16<sup>th</sup> August, 2020 to 20<sup>th</sup> August, 2020, the submitted Bid Documents are to be updated based on the approved design of the related works and was schedule to submit to the PMU by March, 2021 but due to delay in the approval of design it could not be submitted within the schedule time. It is in the process of preparation and will be submitted at the earliest possible time.

#### 3.3.3 Preparation of EIA of Package-3

The World Bank, after final review, has agreed to finalize the EIA report of Polder-14/1 along with few additional responses, which will be carried out. The EIA reports of the remaining 6 Polders under Package-3 will follow subsequently.

#### 3.3.4 **RAP Preparation of Package-3**

The design crest level has been increased from 4.50 m to 6.00 m with the instruction of BWDB and the design of embankment was approved accordingly. At present, the LAP has already been updated in accordance with the approved design of embankment. The RAP has also been updated based on updated LAP which will be submitted to the competent authority by May,2021.

#### 3.3.5 **LAP Preparation for Package-3**

BWDB had decided to change the design of embankment providing the crest width 6.00m instead of 4.50 m. At the present context, the designs of embankment have been approved by the Design Circle-5, BWDB considering the crest width 6.00 m. The Works of Package-3 proposes to acquire 85.95 ha land for improvement of Seven Polders. The 3rd Package is likely to displace 4,785 households (HH) and other units. But all these activities will require updated in accordance with the revised LAP already submitted to the competent authority.

#### 3.4 Task C: Supervise Construction & Administer Contract of Package-1

#### 3.4.1 Introduction

The Progress report covers the events up to 30th April, 2021. The Contract for Package-1 was signed on 1st November, 2015 for the execution of Rehabilitation/ Reconstruction and Upgrading of Polder-32; Polder-33; Polder 35/1 and 35/3 under Package-1. The date of formal commencement of work was on 26<sup>th</sup> January, 2016.

Construction of all the thirty-eight (38) Drainage Sluices (DS) are completed including installation of new hoisting devices per revised design drawing. Construction of one Drainage Sluice (DS-18) was dropped in Polder 35/1 due to erosion of the proposed alignment by the Baleshwar River in November 2016. Construction of all the twenty-Nine (29) Flushing Sluices (FS) are completed and repairing of all the fourteen (14) Flushing Sluices are also completed.



HaskoningDHV











Figure 3-1: Item Wise Progress of Package-1

CEIP-1

Dev Con Leading Today for Tomorrow





# 3.4.2 Physical Progress (Mile Stone Matrix)

Table 3-26: Physical Works Status of Package-1 as on April, 2021

Item	Unit	RF	Revised	Tentative Program FY 2020-2021			e upto June 120	Cumulative March		Curre	nt Month		upto 30 April 21	Cumilativ FY 20	re During 20-21	
rteiii		Target	Quantity	Full	Part	Completed	Partially Completed	Completed	Partially Completed	Completed	Partially Completed	Completed	Partially Completed	Completed	Partially Completed	
1	2	3	4	5	6	7	8	9	10	11=(13-9)	12	13	14	15=(13-7)	16	
General Mobilization	LS	-	-	-	0	90.0	00%	90.00	0%	(	0.000	90.0	00%	0.00%		
Embankment Construction/Re-sectioning	Km	200.617	200.617	39.609	0	161.008	19.517	179.509	1.456	1.500	1.429	181.009	1.429	20.00	1.429	
Embankment construction, ite sectioning	KIII	200.017	200.017	33.003	39.609 0		61%	98.43	3%	0	.11%	98.5	54%	4.9	3%	
Drainage Channel Excavation/Re-	Km	151.210	150.299	10 /10	0	131.82	0.000	136.799	0	0.000	0.000	136.80	0	4.98	0.00	
excavation	NIII	151.210	150.299	10.40	18.48 0		12%	86.4	5%	0	.00%	86.4	15%	3.3	4%	
Duning a Chrise Construction	No.	38	38	0	0	38	0	38	0	0	0	38	0	0	0	
Drainage Sluice Construction	INO.	30	36	0	U	98.35%		98.91%		.00%	98.9	91%	0.57%			
Drainage Sluice Repair	No.	,	2	0	0	2	0	2	0	0	0	2	0	0	0	
	NO.	2		0		95.9	90%	95.90	0%	0.00%		95.90%		0.00%		
Floring Talet County sting	N.	20	29	0	0	29	0	29	0	0	0	29	0	0	0	
Flushing Inlet Construction	No.	30	29	0	U	98.27%		98.59%		0.00%		98.59%		0.32%		
El aldre Talai Dered			- 14			13	1	14	0	0	0	14	0	1	0	
Flushing Inlet Repair	No.	14	14	1	0	96.3	33%	97.3	97.31%		0.00%		97.31%		0.98%	
Factor during the Clause During the attention Wards	1/	10.000	10.766	F (00	0	14.166	-	18.116	-	-1.660	-	16.456	-	2.29	0.00	
Embankment Slope Protection Work	Km	19.966	19.766	5.600	0	82.3	34%	82.52	2%	0	.00%	82.5	52%	0.1	9%	
Diver Deal Ducks stine Made	V	4.45	4.25	0.100	0	4.150	-	4.25	-	0.000	-	4.250	-	0.10	0.00	
River Bank Protection Work	Km	4.45	4.25	0.100	0	89.8	88%	90.08	8%	0	.00%	90.0	08%	0.2	0%	
Closure Dam Construction	No.	1	1	1	0	100% of the foundation & 100% Closing of the Closure works		100% of the foundation & 100% Closing of the Closure works & 100% Protection Work of the Closure		0% of the foundation,	0% Closing of the Closure works & 1.10% Protection Work of the Closure	100% or the foundation & 100% Closing of the Closure works & 100% Protection Work of the		0% of the foundation, 0% Closing of the Closure works & 10% Protection Work of the Closure		









Table 3-27: Polder wise Physical Works status of Package-1 as on April, 2021

		Progress	Progress for Construction of Drainage sluices									Progress for Construction of Flushing Sluices						
Package No Pole	Polder No	Number of DS	Dropped	Revised target of DS	100% Completed	Ongoing	Yet to Start	Overall Progress (%)	Sluice in operation.	Number of FS	Dropped	Revised target of FS	100% Completed	Ongoing	Yet to Start	Overall Progress (%)	Sluice in Operation	
	32	8	0	8	8	0	0	100.00%	7	2	1	1	1	0	0	100.00%	1	
	33	12	0	12	12	0	0	100.00%	11	12	6	6	6	0	0	100.00%	6	
1	35/1	15	1	14	14	0	0	100.00%	7	16	4	12	12	0	0	100.00%	0	
	35/3	4	0	4	4	0	0	100.00%	4	10	0	10	10	0	0	100.00%	10	
	Total	39	1	38	38	0	0	98.91%	29	40	11	29	29	0	0	98.59%	17	

		Progre	ess for R	epair of	Drainage	Sluices	5			Progre	ss for Re	epair of F	lushing S	luices			
Package No	Polder No	Number of DS	Number of Dropped	Revised target of DS Repair	100% Completed	Ongoing	Yet to Start	Overall Progress (%)	Sluice in operation.	Number of FS	Number of Dropped	Revised target of FS Repair	100% Completed	Ongoing	Yet to Start	Overall Progress (%)	Sluice in operation.
	32	0	0	0	0	0	0	NA	0	19	13	6	6	0	0	100.00%	0
	33	0	0	0	0	0	0	NA	0	6	3	3	3	0	0	100.00%	0
1	35/1	2	0	2	2	0	0	95.90%	0	3	0	3	3	0	0	100.00%	0
	35/3	0	0	0	0	0	0	NA	0	2	0	2	2	0	0	100.00%	0
	Total	2	0	2	2	0	0	95.90%	0	30	16	14	14	0	0	97.31%	0

		Progress	for Bank Prot	ection Work	Summary	of Slope Pro	tection Work		for Excavat of Drainag				nary of CC E duction Sta	
Package No	Polder No	Target Length (Km)	Completed Length (Km)	% Completed	Target Length (Km)	Completed Length (Km)	% Completed	Number of Canals	RF Target Length (Km)	Completed Length (Km)	% Completed	Target Quantity	Production Quantity	% Completed
Package 1	32	2.000	2.000	100.00%	3.30	3.300	100.00%	7	17.00	17.00	100.00%	1,918,027	1,886,840	98.37%
Package 1	33	1.300	1.300	100.00%	4.02	4.016	100.00%	13	62.83	62.83	100.00%	1,619,763	1,285,083	79.34%
Package 1	35/1	0.800	0.800	100.00%	11.75	8.440	71.83%	18	70.47	56.97	80.84%	3,628,072	2,919,991	80.48%
Package 1	35/3	0.150	0.150	100.00%	0.70	0.700	100.00%	2	0.00	0.00	NA	220,567	220,567	100.00%
	Package 1	4.250	4.250	90.08%	19.766	16.456	82.52%	40	150.299	136.799	86.45%	7,386,429	6,312,481	85.46%

		Progres	s of Constr	uction / Re	-sectionir	ng of Emba	inkment							Par	tly Comple	ted
Package No	Polder No	Target Length (Km)	Completed Length (Km)	% Completed	New Emb. Length (Km)	Completed New Emb. Length (Km)	% Completed	Resectionin g Length (Km)	Completed Resectioning Length (Km)	% Completed	Retd. Emb. Length (Km)	Completed Retd. Emb. Length (Km)	% Completed		Resectioning Length (Km)	
Package 1	32	49.666	49.322	99.31%	0.00	0.00	NA	30.70	30.36	98.88%	18.96	18.96	100.01%	0.000	0.345	0.000
Package 1	33	49.154	43.500	88.50%	0.00	0.00	NA	44.33	38.77	87.47%	4.83	4.73	97.93%	0.000	0.000	0.474
Package 1	35/1	61.972	50.422	81.36%	0.00	0.00	NA	55.35	44.70	80.76%	6.62	5.72	86.41%	0.000	0.000	0.500
Package 1	35/3	39.825	37.765	94.83%	0.00	0.00	NA	28.90	26.95	93.25%	10.93	10.82	98.99%	0.000	0.000	0.110
	Package 1	200.617	181.009	98.54%	0.000	0.000	NA	159.274	140.775	88.39%	41.34	40.23	97.32%	0.000	0.345	1.084











Table 3-28: Detailed information of Construction Status of Embankment of Package-1

Polder ckage 1	er	Location	Status of Work	Length (Km)	Starting Chainage (Km)	End Chainage (Km)	Type of Work (New/ Retd./ Resectioning)	LA Problem	LA - Current Status	Required Earthwork Quantity (Cum)	Completed Earthwork Quantity (Cum)	Required Dressing & Turfing (Sqm)	Completed Dressing and turfing (Sqm)	Completed Earthwork %	Completed Dressing and turfing %	Progress as of April 2021	Completed Length (km)	Partly Completed Length (km)	Remarks
1 32		Valian	Ongoing	0.483	0.000	0.483	Resectioning	N	NA	23,228	23,228	10,272	9,500	100.00%	92.49%	99.40%	0.483	0.000	Work in Progress
2 32		Valian	Ongoing	1.393	0.483	1.876	Retired	N	NA NA	63,519	63,519	29,624	25,500	100.00%	86.08%	98.89%	1.393	0.000	Work in Progress
3 32		Gunari	Ongoing	0.624	1.876	2.500	Resectioning	N	NA	29,858	29,858	13,270	11,500	100.00%	86.66%	98.93%	0.624	0.000	Work in Progress
4 32		Gunari	Ongoing	2.690	2.500	5.190	Retired	N	NA	141,764	141,764	57,207	50,500	100.00%	88.28%	99.06%	2.690	0.000	Work in Progress
5 32		Gunari	Ongoing	0.480	5.190	5.670	Resectioning	N	NA	14,075	14,075	10,208	9,187	100.00%	90.00%	99.20%	0.480	0.000	Work in Progress
6 32		Gunari	Ongoing	0.280	5.670	5.950	Retired	N	NA	15,209	15,209	5,955	5,500	100.00%	92.36%	99.39%	0.280	0.000	Work in Progress
7 32		alabogi	Ongoing	1.300	5.950	7.250	Resectioning	N	NA	47,121	47,120	27,647	25,000	100.00%	90.43%	99.23%	1.300	0.000	Work in Progress
8 32 9 32		alabogi /ita Bhanga	Completed Ongoing	1.800	7.250 9.050	9.050	Retired Resectioning	N N	NA NA	84,911 27,523	84,911 27,523	38,280 24,818	38,280 20,000	100.00% 100.00%	100.00% 80.59%	100.00% 98.45%	1.800	0.000	Work is Completed Work in Progress
10 32		/ita Bhanga	Ongoing	0.333	10.217	10.550	Retired	N	NA NA	12.255	12 250	7.082	7,000	99 96%	98 84%	99.87%	0.333	0.000	Work in Progress
	N.	/ita Bhanga &			101011						37.410	.,	.,		78 85%	98 31%			
11 32	Je	oynagar	Ongoing	1.789	10.550	12.339	Resectioning	N	NA	37,410		38,046	30,000	100.00%	78.85%		1.789	0.000	Work in Progress
12 32		oynagar	Ongoing	0.429	12.339	12.768	Retired	N	NA	15,449	15,449	9,123	-	100.00%	0.00%	92.00%	0.429	0.000	Work in Progress
13 <b>32</b>		oynagar	Ongoing	0.760	12.768	13.528	Resectioning	N	NA	15,933	15,933	16,163	-	100.00%	0.00%	92.00% 92.00%	0.760	0.000	Work in Progress
14 <b>32</b> 15 <b>32</b>		aliyakhali aliyakhali	Ongoing	0.772 1.415	13.528	14.300	Retired	N	NA NA	32,299 26,458	32,299 26,458	16,418 30,092	30,000	100.00%	99.69%	92.00% 99.98%	0.772 1.415	0.000	Work in Progress Work in Progress
16 32		aliyakhali	Ongoing Ongoing	1.040	15.715	16.755	Resectioning Retired	N	NA NA	45,253	45,253	22,117	30,000	100.00%	0.00%	92.00%	1.040	0.000	Work in Progress
7 32		(amarkhola	Ongoing	1.603	16.755	18 358	Resectioning	N	NA NA	37.848	30,000	34.090		79.26%	0.00%	72 92%	1.258	0.345	Work in Progress
8 32		Kamarkhola	Ongoing	0.957	18.358	19.315	Retired	N	NA.	37,999	37,999	20,352	15,000	100.00%	73.70%	97.90%	0.957	0.000	Work in Progress
9 32	: K	Kamarkhola	Completed	0.959	19.315	20.274	Resectioning	N	NA	16,267	16,267	20,395	20,395	100.00%	100.00%	100.00%	0.959	0.000	Work is Completed
0 32		Kamarkhola	Ongoing	1.083	20.274	21.357	Retired	N	NA	40,650	40,650	23,032		100.00%	0.00%	92.00%	1.083	0.000	Work in Progress
32		Calipagar	Ongoing	3.814	21.357	25.171	Resectioning	N	NA	49,814	49,814	81,111	70,000	100.00%	86.30%	98.90%	3.814	0.000	Work in Progress
2 32		Kalinagar Kalinagar ox	Ongoing	0.801	25.171	25.972	Retired	N	NA	26,259	26,250	17,035	15,000	99.97%	88.06%	99.01%	0.801	0.000	Work in Progress
3 32		Litarkhali	Ongoing	4.556	25.972	30.528	Resectioning	N	NA	68,868	68,868	96,891	80,000	100.00%	82.57%	98.61%	4.556	0.000	Work in Progress
4 32 5 32		Sutarkhali Sutarkhali	Ongoing	0.144 0.577	30.528	30.672 31.249	Retired	N N	NA NA	5,221 9,238	5,221 9,238	3,062 12.271	-	100.00%	0.00%	92.00% 92.00%	0.144 0.577	0.000	Work in Progress
32		sutarkhali Sutarkhali	Ongoing Ongoing	0.577	30.672	31.249	Resectioning Retired	N N	NA NA	9,238	9,238	12,271	-	100.00%	0.00%	92.00% 92.00%	0.577	0.000	Work in Progress Work in Progress
7 32		Sutarkhali	Ongoing	0.312	31.870	32.182	Resectioning	N	NA NA	11.679	11.679	6.635		100.00%	0.00%	92.00%	0.821	0.000	Work in Progress
32		Sutarkhali	Ongoing	0.251	32.182	32.433	Retired	N	NA NA	9,696	9,696	5,338	-	100.00%	0.00%	92.00%	0.251	0.000	Work in Progress
32		Sutarkhali	Ongoing	3.294	32.433	35.727	Resectioning	N	NA.	65,968	65,968	70,052	60,000	100.00%	85.65%	98.85%	3.294	0.000	Work in Progress
32		Sutarkhali	Ongoing	0.838	35.727	36.565	Retired	N	NA	38,549	38,549	17,821	15,000	100.00%	84.17%	98.73%	0.838	0.000	Work in Progress
32		Sutarkhali	Ongoing	2.395	36.565	38.960	Resectioning	N	NA	56,875	56,875	50,934	-	100.00%	0.00%	92.00%	2.395	0.000	Work in Progress
32		alabogi	Ongoing	2.950	38.960	41.910	Retired	N	NA	134,676	134,676	62,737	-	100.00%	0.00%	92.00%	2.950	0.000	Work in Progress
32		alabogi	Ongoing	1.136	41.910	43.046	Resectioning	N	NA	42,409	42,409	24,159	-	100.00%	0.00%	92.00%	1.136	0.000	Work in Progress
4 32		alabogi	Ongoing	0.346	43.046	43.392	Retired	N	NA	15,286	15,286	7,358	-	100.00%	0.00%	92.00%	0.346	0.000	Work in Progress
32 32		:alabogi :alabogi	Ongoing Ongoing	1.077 0.797	43.392	44.469 45.266	Resectioning Retired	N N	NA NA	52,885 47.680	52,885 47,680	22,904 16.950		100.00%	0.00%	92.00% 92.00%	1.077 0.798	0.000	Work in Progress Work in Progress
7 32		:alabogi	Ongoing	1.283	45.266	46.549	Resectioning	N	NA NA	33.848	33.848	27.285		100.00%	0.00%	92.00%	1.283	0.000	Work in Progress
8 32		Valian	Ongoing	0.216	46.549	46.765	Retired	N	NA.	11.062	11.062	4,594	4,000	100.00%	87.08%	98.97%	0.216	0.000	Work in Progress
9 32		Valian	Ongoing	0.318	46.765	47.083	Resectioning	N	NA	9,915	9,915	6,763	-	100.00%	0.00%	92.00%	0.318	0.000	Work in Progress
32		Valian	Ongoing	0.251	47.083	47.334	Retired	N	NA	15,967	15,967	5,338	5,000	100.00%	93.67%	99.49%	0.251	0.000	Work in Progress
32		Valian	Ongoing	1.361	47.334	48.695	Resectioning	N	NA	49,268	49,268	28,944	-	100.00%	0.00%	92.00%	1.361	0.000	Work in Progress
32 33		Valian	Ongoing	0.971	48.695	49.666	Retired	N Y	NA	65,931	65,931	20,650	10,000	100.00%	48.43%	95.87%	0.971	0.000	Work in Progress
33		Banishanta Banishanta	Ongoing Ongoing	0.474 0.584	0.000	0.474 1.058	Retired Resectioning	N	NA	24,964 11.192	24,964	9,084	4,000 7,000	100.00%	44.03% 62.54%	95.52% 97.00%	0.374 0.584	0.474	Work in Progress Work in Progress
33		Purbo dangmari	Ongoing	0.492	1.058	1.550	Retired	N	NA NA	9,429	9.429	9,429	4,000	100.00%	42.42%	95.39%	0.492	0.000	Work in Progress
33		Dangmari	Completed	1.290	1.550	2.840	Resectioning	N	NA NA	24,723	24,723	24,723	24,723	100.00%	100.00%	100.00%	1.290	0.000	Work is Completed
33	_ C	Dangmari	Completed	0.461	2.840	3.301	Retired	N	NA	8,835	8,835	8,835	8,835	100.00%	100.00%	100.00%	0.461	0.000	Work is Completed
33		Dangmari to khajira	Completed	5.305	3.301	8.606	Resectioning	N	NA	101,669	101,669	101,669	101,669	100.00%	100.00%	100.00%	5.305	0.000	Work is Completed
33		chajura	Completed	0.101	8.606	8.707	Retired	N	NA NA	1,936	1,936	1,936	1,936	100.00%	100.00%	100.00%	0.101	0.000	Work is Completed
		Chajura	Completed	0.283 0.175	8.707 8.990	8.990 9.165	Resectioning	N N	NA NA	5,424 3.354	5,424 3.354	5,424 3.354	5,424	100.00%	100.00%	100.00%	0.283 0.175	0.000	Work is Completed
33		Burir Dabor Burir Dabor	Completed Completed	1.863	9.165	9.165	Retired Resectioning	N N	NA NA	3,354 35,742	3,354 35,742	3,354 35,742	3,354 35,742	100.00%	100.00% 100.00%	100.00% 100.00%	1.863	0.000	Work is Completed Work is Completed
33		Burir Dabor	Yet to Start	0.499	11.028	11.527	Resectioning	N	NA NA	- 33,742	- 33,742	- 33,742		0.00%	0.00%	0.00%	0.000	0.000	Pavement Road.
33	В	Burir Dabor to Bon	Ongoing	2.563	11.527	14.090	Resectioning	N	NA.	49,062	49.062	49.062	30.000	100.00%	61.15%	96.89%	2.563	0.000	Work in Progress
	10	awdob Bon lawdob to			_														
33		Gazirji	Completed	0.739	14.090	14.829	Retired	N	NA	14,163	14,163	14,163	14,163	100.00%	100.00%	100.00%	0.739	0.000	Work is Completed
33		Gazirji to Ramnagar	Completed	2.293	14.829	17.122	Resectioning	N	NA	43,945	43,945	43,945	43,945	100.00%	100.00%	100.00%	2.293	0.000	Work is Completed
33	R	Ramnagar	Completed	0.528	17.122	17.650	Retired	N	NA	10,119	10,119	10,119	10,119	100.00%	100.00%	100.00%	0.528	0.000	Work is Completed
33		Ramnagar	Ongoing	1.582	17.650	19.232	Resectioning	N	NA	31,622	30,319	31,622	31,622	95.88%	100.00%	96.21%	1.582	0.000	Work in Progress
33	k	Thakurbari to khagraghat	Yet to Start	2.620	19.232	21.852	Resectioning	N	NA	-	-	-	-	0.00%	0.00%	0.00%	0.000	0.000	Pavement Road.
33	T	Dacope to Fangrarchar Shaheberabad(Daco	Completed	4.448	21.852	26.300	Resectioning	N	NA	84,325	84,325	84,325	84,325	100.00%	100.00%	100.00%	4.448	0.000	Work is Completed
33	p	oe) Shaheberabad to	Ongoing	0.730	26.300 27.030	27.030 28.317	Retired	N	NA NA	32,663 24,665	32,663 24,665	13,990 24,665	2,000	100.00%	14.30%	93.14%	0.730	0.000	Work in Progress
	P	oddargonj	Completed				Resectioning	N											Work is Completed
33		Poddargonj	Completed	0.224	28.317	28.541	Retired	N	NA NA	4,293	4,293	4,293	4,293	100.00%	100.00%	100.00%	0.224	0.000	Work is Completed
33		Chunkuri Chunkuri	Yet to Start	2.304 0.455	28.541 30.845	30.845 31.300	Resectioning Resectioning	N N	NA NA	44,156	44,156	44,156	44,156	100.00%	100.00%	100.00%	2.304 0.000	0.000	Work is Completed
33		Chunkuri Chunkuri	Completed	1.052	30.845	31.300	Resectioning Resectioning	N N	NA NA	20,161	20.161	20,161	20.161	100.00%	100.00%	0.00%	1.052	0.000	Energy Pack LPG Gass Work is Completed
33		Chunkuri	Completed	7.413	32.352	39.765	Resectioning	N	NA NA	142,586	142,586	142,586	142,586	100.00%	100.00%	100.00%	7.413	0.000	Work is Completed
33	K	Chunkuri to Kutakhali	Yet to Start	1.980	39.765	41.745	Resectioning	N	NA NA	-	-	-	-	0.00%	0.00%	0.00%	0.000	0.000	Pavement Road.
33	В	Kutakhali to Banishanta	Ongoing	6.505	41.745	48.250	Resectioning	N	NA	125,529	124,667	125,529	124,667	99.31%	99.31%	99.31%	6.505	0.000	Work in Progress
33		Banishata to Banishanta Bazar.	Completed	0.904	48.250	49.154	Retired	N	NA	45,000	45,000	17,325	17,325	100.00%	100.00%	100.00%	0.904	0.000	Work is Completed









#	Polder	Location	Status of Work	Length (Km)	Starting Chainage	End Chainage		LA Problem	LA - Current Status	Required Earthwork Quantity	Completed Earthwork Quantity	Required Dressing &	Completed Dressing and	Completed Earthwork %	Completed Dressing and	Progress as of April 2021	Completed Length (km)	Partly Completed	Remarks
		I=			(Km)	(Km)	Resectioning)			(Cum)	(Cum)	Turfing (Sqm)			turfing %			Length (km)	
71 72	35/1 35/1	Fashiatola Fashiatola	Completed Completed	0.750 1.300	0.000	0.750 2.050	Resectioning Resectioning	N N	NA NA	28,944 51.044	28,944 51.044	20,250 35,100	20,250 35,100	100.00%	100.00%	100.00%	0.750 1.300	0.000	Work is Completed Work is Completed
3	35/1	Fashiatola	Ongoing	0.600	2.050	2.650	Retired	N	NA NA	23,559	23,559	10,600	33,100	100.00%	0.00%	92.00%	0.600	0.000	Work in Progress
4	35/1	East Amtoli	Ongoing	1.250	2.650	3.900	Retired	N	NA	49,081	49,081	21,750	-	100.00%	0.00%	92.00%	1.250	0.000	Work in Progress
75	35/1	East Amtoli	Ongoing	0.300	3.900	4.200	Resectioning	N	NA	11,779	11,779	3,300	-	100.00%	0.00%	92.00%	0.300	0.000	Work in Progress
6	35/1	Kumarkhali	Ongoing	0.700	4.200	4.900	Resectioning	N	NA	27,485	27,485	7,700	-	100.00%	0.00%	92.00%	0.700	0.000	Work in Progress
7	35/1 35/1	Kumarkhali Kumarkhali	Ongoing Ongoing	0.250 1.100	4.900 5.150	5.150 6.250	Resectioning	N N	NA NA	9,816	9,816 43,191	2,750	-	100.00%	0.00%	92.00% 92.00%	0.250 1.100	0.000	Work in Progress Work in Progress
9	35/1	Kumarkhali	Ongoing	0.750	6.250	7.000	Resectioning Resectioning	N	NA NA	29,449	29,449	17.850	-	100.00%	0.00%	92.00%	0.750	0.000	Work in Progress
10	35/1	Khontakata	Ongoing	3.000	7.000	10.000	Resectioning	N	NA NA	117,795	117,795	69,000	-	100.00%	0.00%	92.00%	3.000	0.000	Work in Progress
31	35/1	Boraitola	Ongoing	2.300	10.000	12.300	Resectioning	N	NA	81,148	81,148	50,600	-	100.00%	0.00%	92.00%	2.300	0.000	Work in Progress
12	35/1	Boraitola	Ongoing	1.700	12.300	14.000	Retired	N	NA	67,073	67,073	44,900	-	100.00%	0.00%	92.00%	1.700	0.000	Work in Progress
13	35/1	Boraitola	Ongoing	1.005	14.000	15.005	Resectioning	N	NA	39,652	39,652	23,115	- 446	100.00%	0.00%	92.00%	1.005	0.000	Work in Progress
14	35/1 35/1	Boraitola Rajoir	Ongoing Completed	0.925 2.990	15.005 15.930	15.930 18.920	Resectioning Resectioning	N N	NA NA	36,320 188,824	36,320 188.824	21,275 88.030	1,116 88.030	100.00%	5.25%	92.42% 100.00%	0.925 2.990	0.000	Work in Progress Work is Completed
6	35/1	Chal Ravenda	Completed	1.060	18.920	19.980	Resectioning	N	NA NA	41,621	41,621	32,860	32,860	100.00%	100.00%	100.00%	1.060	0.000	Work is Completed
37	35/1	Chal Rayenda	Ongoing	0.020	19.980	20.000	Resectioning	N	NA NA	785	785	620	-	100.00%	0.00%	92.00%	0.020	0.000	Work in Progress
8	35/1	Tafalbari	Ongoing	0.500	20.000	20.500	Retired	N	NA	19,632	19,632	20,500	-	100.00%	0.00%	92.00%	0.500	0.000	Work in Progress
19	35/1	Tafalbari	Ongoing	0.500	20.500	21.000	Resectioning	N	NA	19,632	19,632	14,500	-	100.00%	0.00%	92.00%	0.500	0.000	Work in Progress
91	35/1 35/1	Gabtola Gabtola	Ongoing	2.500	21.000	23.500	Resectioning Retired	N N	NA NA	98,162 98,162	98,162 89,500	72,500 84.500	-	100.00% 91.18%	0.00%	92.00% 83.88%	2.500 1.500	0.000	Work in Progress
91	35/1	Gabtola Terabeka	Ongoing Ongoing	2.500	23.500	26.000	Retired	N N	NA NA	98,162 78.530	89,500 78.530	84,500 44,000	-	91.18%	0.00%	92.00%	2.000	0.500	Work in Progress Work in Progress
13	35/1	Sharankhola	Completed	1.150	28.000	29.150	Resectioning	N	NA NA	45,155	45,155	25,300	25,300	100.00%	100.00%	100.00%	1.150	0.000	Work is Completed
14	35/1	Sharankhola	Completed	1.450	29.150	30.600	Resectioning	N	NA	56,934	56,934	31,900	31,900	100.00%	100.00%	100.00%	1.450	0.000	Work is Completed
5	35/1	Sharankhola	Completed	2.100	30.600	32.700	Resectioning	N	NA	29,900	29,900	46,200	46,200	100.00%	100.00%	100.00%	2.100	0.000	Work is Completed
16	35/1	Sonatala	Completed	2.300	32.700	35.000	Resectioning	N	NA	90,309	90,309	50,600	50,600	100.00%	100.00%	100.00%	2.300	0.000	Work is Completed
97	35/1	Sonatala	Completed	1.500	35.000	36.500	Resectioning	N N	NA NA	25,500	25,500	33,000	33,000	100.00%	100.00%	100.00%	1.500	0.000	Work is Completed
18	35/1 35/1	Sonatala Rasulpur	Completed Completed	2.000 0.850	36.500 38.500	38.500 39.350	Resectioning Resectioning	N	NA NA	41,742 33.536	41,742 33.536	44,000 17.850	44,000 17.850	100.00%	100.00% 100.00%	100.00% 100.00%	2.000 0.850	0.000	Work is Completed Work is Completed
00	35/1	Rasulpur	Completed	3.110	39.350	42.460	Resectioning	N	NA NA	79,630	79,630	68,420	68,420	100.00%	100.00%	100.00%	3.110	0.000	Work is Completed
01	35/1	Rajaour	Ongoing	1.450	42.460	43.910	Resectioning	N	NA	56,934	56,900	31,900	31,900	99.94%	100.00%	99.95%	1.450	0.000	Work in Progress
02	35/1	Rajaour	Completed	0.140	43.910	44.050	Resectioning	N	NA	5,497	5,497	3,080	3,080	100.00%	100.00%	100.00%	0.140	0.000	Work is Completed
03	35/1	Rajaour	Completed	6.050	44.050	50.100	Resectioning	N	NA	220,870	220,870	133,100	133,100	100.00%	100.00%	100.00%	6.050	0.000	Work is Completed
04	35/1 35/1	Dhansagor	Completed Yet to Start	1.150 9.650	50.100 51.250	51.250 60.900	Resectioning	N N	NA NA	45,155 380,739	45,155	25,300 202,650	25,300	100.00%	100.00%	100.00% 0.00%	1.150 0.000	0.000	Work is Completed
06	35/1	Dhansagor Sannashi	Yet to Start	1.000	60.900	61.900	Resectioning Resectioning	N N	NA NA	35,509		19,800		0.00%	0.00%	0.00%	0.000	0.000	Pavement Road.  Pavement Road.
07	35/1	Sannashi	Ongoing	0.072	61.900	61.972	Retired	N	NA NA	8,476	8,476	4,128	-	100.00%	0.00%	92.00%	0.172	0.000	Work in Progress
08	35/3	Molliker ber	Completed	0.140	0.000	0.140	Resectioning	N	NA	4,724	4,724	3,046	3,046	100.00%	100.00%	100.00%	0.140	0.000	Work is Completed
09	35/3	Molliker ber	Ongoing	0.340	0.140	0.480	Retired	N	NA	15,311	15,311	7,398	7,000	100.00%	94.62%	99.57%	0.340	0.000	Work in Progress
10	35/3	Molliker ber	Completed	0.285	0.480	0.765	Resectioning	N	NA	7,534	7,534	6,202	6,202	100.00%	100.00%	100.00%	0.285	0.000	Work is Completed
11 12	35/3 35/3	Molliker ber	Completed Ongoing	0.375 1.405	0.765	1.140 2.545	Retired Resectioning	N N	NA NA	16,049 53,284	16,049 53,284	8,160 30,573	8,160 20,000	100.00%	100.00% 65.42%	100.00% 97.23%	0.375 1.405	0.000	Work is Completed Work in Progress
13	35/3	Molliker ber	Ongoing	1.403	2.545	3.640	Retired	N	NA NA	51,415	51,414	23,827	22,000	100.00%	92.33%	99.38%	1.095	0.000	Work in Progress
14	35/3	Molliker ber	Ongoing	1.330	3.640	4.970	Resectioning	N	NA NA	39,093	39,093	28,941	27,000	100.00%	93.29%	99.46%	1.330	0.000	Work in Progress
15	35/3	Molliker ber	Ongoing	0.100	4.970	5.070	Retired	N	NA	4,433	4,433	2,176	2,000	100.00%	91.91%	99.35%	0.100	0.000	Work in Progress
16	35/3	Bashbaria	Ongoing	1.715	5.070	6.785	Resectioning	N	NA	49,997	49,997	37,318	36,000	100.00%	96.47%	99.72%	1.715	0.000	Work in Progress
17	35/3	Bashbaria	Ongoing	2.515	6.785	9.300	Retired	N	NA NA	122,038	121,000	54,726	48,000	99.15%	87.71%	98.23%	2.405	0.110	Work in Progress
18 19	35/3 35/3	Panchamala Panchamala	Ongoing Ongoing	0.320 0.980	9.300 9.620	9.620	Resectioning Retired	N N	NA NA	7,225 49.393	7,225 49,393	6,963 21,325	6,900	100.00%	99.09% 93.79%	99.93% 99.50%	0.320 0.980	0.000	Work in Progress Work in Progress
20	35/3	Panchamala	Ongoing	1.900	10.600	12.500	Resectioning	N	NA NA	59,564	59,564	41,344	40,000	100.00%	96.75%	99.74%	1.900	0.000	Work in Progress
21	35/3	Radhaballov	Ongoing	1.365	12.500	13.865	Retired	N	NA NA	72,119	72,119	29,702	25,000	100.00%	84.17%	98.73%	1.365	0.000	Work in Progress
22	35/3	Radhaballov	Ongoing	0.105	13.865	13.970	Resectioning	N	NA	2,982	2,982	2,285	2,000	100.00%	87.54%	99.00%	0.105	0.000	Work in Progress
23	35/3	Radhaballov	Ongoing	0.165	13.970	14.135	Retired	N	NA	5,945	5,945	3,590	1,800	100.00%	50.13%	96.01%	0.165	0.000	Work in Progress
24	35/3	Radhaballov	Ongoing	1.165	14.135	15.300	Resectioning	N N	NA NA	45,703	45,703	25,350	1,000	100.00%	3.94%	92.32%	1.165	0.000	Work in Progress
25 26	35/3 35/3	Karapara Karapara	Ongoing Ongoing	0.270 3.770	15.300 15.570	15.570 19.340	Retired Resectioning	N N	NA NA	17,381 136,405	17,381 136,404	5,875 82.035	2,550 5.000	100.00%	43.40%	95.47% 92.49%	0.270 3.770	0.000	Work in Progress Work in Progress
27	35/3	Dema	Ongoing	0.440	19.340	19.340	Retired	N	NA NA	10,560	10,560	9,574	8,050	100.00%	84.08%	98.73%	0.440	0.000	Work in Progress
28	35/3	Dema	Ongoing	9.320	19.780	29.100	Resectioning	N	NA NA	306,596	306,596	202,803	195,000	100.00%	96.15%	99.69%	9.320	0.000	Work in Progress
29	35/3	Khegraghat	Ongoing	1.160	29.100	30.260	Retired	N	NA	53,605	53,605	25,242	21,000	100.00%	83.20%	98.66%	1.160	0.000	Work in Progress
30	35/3	Dema	Ongoing	3.950	30.260	34.210	Resectioning	N	NA	110,694	109,600	87,040	80,000	99.01%	91.91%	98.44%	3.950	0.000	Work in Progress
31	35/3	Molliker ber	Yet to Start	1.950	34.210	36.160	Resectioning	N	NA NA	-	-	-		0.00%	0.00%	0.00%	0.000	0.000	Work not Required.
32	35/3 35/3	Molliker ber Molliker ber	Ongoing Ongoing	1.220 0.020	36.160 37.380	37.380 37.400	Retired Resectioning	N N	NA NA	55,196 845	55,196 845	26,547 435	24,000 400	100.00%	90.41% 91.91%	99.23% 99.35%	1.220 0.020	0.000	Work in Progress Work in Progress
34	35/3	Molliker ber Molliker ber	Ongoing	0.020	37.400	37.400	Retired	N N	NA NA	20,042	20,042	9,357	9,000	100.00%	91.91%	99.35%	0.020	0.000	Work in Progress
35	35/3	Molliker ber	Ongoing	0.735	37.830	38.565	Resectioning	N	NA NA	31,884	31,884	15,994	15,000	100.00%	93.79%	99.50%	0.735	0.000	Work in Progress
36	35/3	Molliker ber	Ongoing	0.475	38.565	39.040	Retired	N	NA NA	22,108	22,108	10,336	9,000	100.00%	87.07%	98.97%	0.475	0.000	Work in Progress
	35/3	Molliker ber	Ongoing	0.785	39.040	39.825	Resectioning	N	NA	21,453	21,453	17,082	15,500	100.00%	90.74%	99.26%	0.785	0.000	Work in Progress









Table 3-29: Detailed information of Construction Status of Drainage Channel of Package-1

#	Polder	Name of Khal	Status of Work	Length (Km)	Completed Length (km)	Required Quantity (Cum)	Achieved Quantity (Cum)	Status as of April 2021	Remarks
Package	e 1								
1	32	Charar (DS-1)	Completed	1.470	1.470	20,240.00	20,240.00	100.00%	Work completed.
2	32	Hatkhola (DS-2)	Completed	3.321	3.321	44,046.00	44,046.00	100.00%	Work completed.
3	32	Para (DS-3)	Completed	4.313	4.313	30,711.00	30,711.00	100.00%	Work completed.
4	32	Kayratoli (DS-7)	Completed	3.116	3.116	25,240.00	25,240.00	100.00%	Work completed.
5	32	Clozarer (DS-8)	Completed	1.783	1.783	22,915.00	22,915.00	100.00%	Work completed.
6	32	Jaliakhali (DS-16)	Completed	3.000	3.000	8,019.15	8,019.15	100.00%	Work completed.
12	33	Bojan, DS 1	Completed	2.156	2.156	53,571.00	53,571.00	100.00%	Work completed.
9	33	Khejura, DS 2	Completed	5.500	5.500	39,452.00	39,452.00	100.00%	Work completed.
13	33	Borobage, DS 3	Completed	7.500	7.500	28,241.00	28,241.00	100.00%	Work completed.
14	33	Bolder, DS 4	Completed	0.975	0.975	18,618.00	18,618.00	100.00%	Work completed.
8	33	Chara, DS 5	Completed	10.000	10.000	89,475.00	89,475.00	100.00%	Work completed.
15	33	Dhopadi, DS 6	Completed	4.073	4.073	61,069.00	61,069.00	100.00%	Work completed.
16	33	Dacope, DS 7	Completed	3.950	3.950	115,279.00	115,279.00	100.00%	Work completed.
7	33	Bajua, DS 9	Completed	8.890	8.890	51,558.00	51,558.00	100.00%	Work completed.
11	33	Pachin Baju, DS 10	Completed	8.500	8.500	630.00	630.00	100.00%	Work completed.
10	33	Khuntakhali, DS 11	Completed	4.350	4.350	43,945.00	43,945.00	100.00%	Work completed.
17	33	Borobaker, DS 13	Completed	5.616	5.616	34,205.00	34,205.00	100.00%	Work completed.
18	33	Kata, FS 9	Completed	1.320	1.320	31,744.00	31,744.00	100.00%	Work completed.
19	35/1	Terabeka, DS-08 (Khal-01)	Completed	2.505	2.505	18,304.00	18,304.00	100.00%	Work Completed
20	35/1	Rayenda,DS-04(Khal-20)	Completed	9.500	9.500	81,985.00	81,985.00	100.00%	Work Completed
21	35/1	Satgharer, DS-18 (Khal-02)	Yet to Start	1.000	0.000	9,365.00	-	0.00%	Not yet started
22	35/1	Gabtota, DS-07(Khal-04)	Completed	2.000	2.000	10,575.00	10,575.00	100.00%	Work Completed
23	35/1	Tafalbari(Khal-06),DS-06	Completed	6.197	6.197	44,382.00	44,383.00	100.00%	Work Completed
24	35/1	Sonatola(Khal-11),DS-10	Completed	2.500	2.500	14,468.00	14,468.00	100.00%	Work Completed
25	35/1	Jheelbonia(Khal-19),DS-05	Completed	5.730	5.730	38,856.00	38,856.00	100.00%	Work Completed
26	35/1	Thanar(Khal-42),DS-11	Completed	3.511	3.511	70,562.00	70,562.00	100.00%	Work Completed
27	35/1	Khunta kata(Khal-61),DS-	Completed	3.500	3.500	454.50	455.00	100.00%	Work Completed
28	35/1	03 Kumarkhali(Khal-64),DS- 02	Yet to Start	12.500	0.000	196,165.00	-	0.00%	Not yet started
29	35/1	Sannashir(Khal-73),DS-01	Completed	1.500	1.500	11,825.00	11,825.00	100.00%	Work Completed
30	35/1	Andaria(Khal-75),DS-15	Completed	2.075	2.075	32,662.00	32,662.00	100.00%	Work Completed
31	35/1	Kabirajer(Khal-79),DS-13	Completed	3.151	3.151	38,743.00	38,743.00	100.00%	Work Completed
32	35/1	Rajapur(Khal-81),DS-12	Completed	3.730	3.730	77,690.00	77,690.00	100.00%	Work Completed
33	35/1	Khajurbaria(Khal-90),DS- 17	Completed	5.500	5.500	75,241.00	75,241.00	100.00%	Work Completed
34	35/1	Rathiar(Khal-84),DS-16	Completed	4.625	4.625	69,186.00	69,186.00	100.00%	Work Completed
35	35/1	Fajajipara(Khal-76),DS-14	Completed	0.942	0.942	7,695.00	7,695.00	100.00%	Work Completed
36	35/3	Care Khal	Dropped	0.000	0.000	-	-	NA	Not required hence it is drop.
		Total		150.299	136.799	1,517,116.65	1,311,588.15		







Table 3-30: Detailed information of Construction Status of Drainage Sluices of Package-1

#	Polder	Sluice Name	Dropped/ Not Dropped	LA Problem	LA - Current Status	Preparation cofferdam- excavation- dewatering	Foundatio n sand piling - Sheet Piles	Structure - Concreting Work	Installation CC block placing - Gate	Weighted % progress Apr 2021)	Remarks
Drair	age Sluic	e									
1	32	DS-1	Completed	N	NA	100%	100%	100%	100%	100%	Sluice in operation.
2	32	DS-2	Completed	N	NA	100%	100%	100%	100%	100%	Sluice in operation.
3	32	DS-7	Completed	N	NA	100%	100%	100%	100%	100%	Gate Installed.
4	32	DS-8	Completed	N	NA	100%	100%	100%	100%	100%	Sluice in operation.
5	32	DS-9	Completed	N	NA	100%	100%	100%	100%	100%	Sluice in operation.
6	32	DS-10	Completed	N	NA	100%	100%	100%	100%	100%	Sluice in operation.
7	32	DS-11	Completed	N	NA	100%	100%	100%	100%	100%	Sluice in operation.
8	32	DS-16	Completed	N	NA	100%	100%	100%	100%	100%	Sluice in operation.
9	33	DS-1	Completed	N	NA	100%	100%	100%	100%	100%	Sluice in operation.
10	33	DS-2	Completed	N	NA	100%	100%	100%	100%	100%	Sluice in operation.
11	33	DS-3	Completed	N	NA	100%	100%	100%	100%	100%	Sluice in operation.
12	33	DS-4	Completed	N	NA	100%	100%	100%	100%	100%	Sluice in operation.
13	33	DS-6	Completed	N	NA	100%	100%	100%	100%	100%	Sluice in operation.
14	33	DS-7	Completed	N	NA	100%	100%	100%	100%	100%	Sluice in operation.
15	33	DS-8	Completed	N	NA	100%	100%	100%	100%	100%	Sluice in operation.
16	33	DS-9	Completed	N	NA	100%	100%	100%	100%	100%	Sluice in operation.
17	33	DS-10	Completed	N	NA	100%	100%	100%	100%	100%	Gate and hoisting system not yet installed as per revised design
18	33	DS-11	Completed	N	NA	100%	100%	100%	100%	100%	Sluice in operation.
19	33	DS-12	Completed	N	NA	100%	100%	100%	100%	100%	Sluice in operation.
20	33	DS-13	Completed	N	NA	100%	100%	100%	100%	100%	Sluice in operation.
21	35/1	DS-1	Completed	N	NA	100%	100%	100%	100%	100%	Gate and hoisting system not yet installed as per revised design
22	35/1	DS-2	Completed	N	NA	100%	100%	100%	100%	100%	Sluice in operation.
23	35/1	DS-4	Completed	N	NA	100%	100%	100%	100%	100%	Sluice in operation.
24	35/1	DS-5	Completed	N	NA	100%	100%	100%	100%	100%	Sluice in operation.
25	35/1 35/1	DS-6 DS-7	Completed Completed	N N	NA NA	100% 100%	100%	100% 100%	100%	100%	Sluice in operation.
26 27	35/1	DS-7 DS-8	Completed	N	NA NA	100%	100%	100%	100%	100% 100%	Gate and hoisting system not yet installed as per revised design Sluice in operation.
28	35/1	DS-8 DS-11	Completed	N	NA NA	100%	100%	100%	100%	100%	Gate and hoisting system not yet installed as per revised design
29	35/1	DS-11	Completed	N	NA NA	100%	100%	100%	100%	100%	Sluice in operation.
30	35/1	DS-12 DS-13	Completed	N	NA NA	100%	100%	100%	100%	100%	Sluice in operation.
31	35/1	DS-13	Completed	N	NA NA	100%	100%	100%	100%	100%	Gate and hoisting system not yet installed as per revised design
32	35/1	DS-15	Completed	N	NA NA	100%	100%	100%	100%	100%	Gate and hoisting system not yet installed as per revised design
33	35/1	DS-16	Completed	N	NA NA	100%	100%	100%	100%	100%	Gate and hoisting system not yet installed as per revised design
34	35/1	DS-17	Completed	N	NA NA	100%	100%	100%	100%	100%	Gate and hoisting system not yet installed as per revised design
35	35/1	DS-18	Dropped	N	NA	.0070	.00,0	.0070	.0070	0%	DS-18, Suspended due to vulnerable situation of Baleshor River from
36	35/3	DS-1	Completed	N	NA	100%	100%	100%	100%	100%	Sluice in operation.
37	35/3	DS-2	Completed	N	NA.	100%	100%	100%	100%	100%	Sluice in operation.
38	35/3	DS-3	Completed	N	NA	100%	100%	100%	100%	100%	Sluice in operation.
39	35/3	DS-4	Completed	N	NA	100%	100%	100%	100%	100%	Sluice in operation.











Table 3-31: Detailed Information of Construction Status of Flushing Sluices of Package-1

						Preparation	Foundatio			Weighted	
		Sluice	Dropped/	LA	LA -		<b>n</b> sand	Structure -	Installation	%	
#	Polder	Name	Not Dropped	Problem	Current					progress	Remarks
					Status	dewatering	Sheet Piles	Work	placing - Gate	Apr 2021)	
Flush	ing Sluice	e									
1	32	FS-3	Dropped	Υ						0%	Dropped as local chairman does not allow to construct the FS-3 .
2	32	D-10	Completed	N	NA	100%	100%	100%	100%	100%	Sluice in operation.
3	33	FS-1	Dropped	N	NA					0%	Dropped due to Court Case
4	33	FS-3	Dropped	Υ						0%	Dropped as adjacent DS-3 will serve the purpose
5	33	FS-5	Completed	N	NA	100%	100%	100%	100%	100%	Sluice in operation.
6	33	FS-6	Completed	N	NA	100%	100%	100%	100%	100%	Sluice in operation.
7	33	FS-8	Completed	N	NA	100%	100%	100%	100%	100%	Sluice in operation.
8	33	FS-9	Completed	N	NA	100%	100%	100%	100%	100%	Sluice in operation.
9	33	FS-10	Dropped	Υ						0%	Dropped due to Land Problem.
10	33	FS-11	Completed	N	NA	100%	100%	100%	100%	100%	Sluice in operation.
11	33	FS-14	Dropped	Y						0%	Dropped due to Land Problem for excavation of diversion channel
12	33	FS-15	Dropped	N	NA					0%	Structure is good condition, converted to repair. Design data submitted for repair work.
13	33	FS-17	Completed	N	NA	100%	100%	100%	100%	100%	Sluice in operation.
14	33	FS-19	Dropped							0%	Dropped due to Land Problem .
15	35/1	FS-1	Completed	N	NA	100%	100%	100%	100%	100%	Gate and hoisting system not yet installed
16	35/1	FS-2	Completed	N	NA	100%	100%	100%	100%	100%	Gate and hoisting system not yet installed
17	35/1	FS-4	Completed	N	NA	100%	100%	100%	100%	100%	Gate and hoisting system not yet installed
18	35/1	FS-5	Completed	N	NA	100%	100%	100%	100%	100%	Gate and hoisting system not yet installed
19	35/1	FS-6	Dropped	Υ						0%	Dropped due to Land Problem for excavation of diversion channel
20	35/1	FS-7	Completed	N	NA	100%	100%	100%	100%	100%	Gate and hoisting system not yet installed
21	35/1	FS-12	Completed	N	NA	100%	100%	100%	100%	100%	Gate and hoisting system not yet installed
22	35/1	FS-13	Completed	N	NA	100%	100%	100%	100%	100%	Gate and hoisting system not yet installed
23	35/1	FS-14	Dropped	Υ						0%	Dropped due to Land Problem for excavation of diversion channel
24	35/1	FS-15	Dropped	Υ						0%	Dropped due to Land Problem for excavation of diversion channel
25	35/1	FS-16	Completed	N	NA	100%	100%	100%	100%	100%	Gate and hoisting system not yet installed
26	35/1	FS-17	Completed	N	NA	100%	100%	100%	100%	100%	Gate and hoisting system not yet installed
27	35/1	FS-18	Completed	N	NA	100%	100%	100%	100%	100%	Gate and hoisting system not yet installed
28	35/1	FS-19	Completed	N	NA	100%	100%	100%	100%	100%	Gate and hoisting system not yet installed
											The local farmer and UP Member demanded new sluice by their
											letter dated 10.12.2018 to EE & DRE,CEIP-1.Land issues for diversion
29	35/1	FS-21	Dropped	Υ						0%	channel at R/S needs to be solved & decision of compenent authority
											needs for next step of construction of FS-21.Instruction from Dhaka
											office that FS-21 needs to be constructed.BWDB land to be identified
20	25.4	FC 22	Complete to		.,.	1000/	1000/	10.00/	10001	40004	by Resettlement team.
30	35/1	FS-22	Completed	N	NA	100%	100%	100%	100%	100%	Gate and hoisting system not yet installed.
31	35/1	FS-23	Dropped	Y	L NIA	1000/	1000/	10.00/	1000/	0%	Dropped due to Land Problem for excavation of diversion channel
32	35/3	FS-1	Completed	N	NA NA	100%	100%	100%	100%	100%	Sluice in operation.
33	35/3 35/3	FS-3 FS-4	Completed Completed	N	NA NA	100%	100%	100%	100%	100% 100%	Sluice in operation.
35	35/3	FS-4 FS-5	Completed	N N	NA NA	100%	100%	100%	100%	100%	Sluice in operation.
36	35/3	FS-6	Completed	N	NA NA	100%	100%	100%	100%	100%	Sluice in operation. Sluice in operation.
37	35/3	FS-8	Completed	N	NA NA	100%	100%	100%	100%	100%	Sluice in operation.
38	35/3	FS-9	Completed	N	NA NA	100%	100%	100%	100%	100%	Sluice in operation.
39	35/3	FS-10	Completed	N	NA NA	100%	100%	100%	100%	100%	Sluice in operation.
40	35/3	FS-13	Completed	N	NA NA	100%	100%	100%	100%	100%	Sluice in operation.
41	35/3	FS-13	Completed	N	NA NA	100%	100%	100%	100%	100%	Sluice in operation.
41	33/3	1 3-14	Completed	IN .	INA	100 /0	100 /0	10076	100 /0	10076	sidice in operation.





Table 3-32: Detailed Information of Repair of Drainage & Flushing Sluices of Package-1

# T	ype of HS	Package	Polder	Sluice Name	Status (Dropped/ Not Dropped)	LA Problem	LA - Current Status	Preparation cofferdam- excavation- dewatering	Foundatio n sand piling - Sheet Piles	Structure - Concreting Work	Installation CC block placing - Gate	Weighted % progress Apr 2021)	Remarks
Draina	age Slu	ice											
1	DS	1	35/1	DS-03	Completed	N	NA	100%	100%	100%	100%	100%	work completed
2	DS	1	35/1	DS-10	Completed	Ν	NA	100%	100%	100%	100%	100%	work completed
Flushi	ing Slui												
1	FS	1	32	FS-01	Completed	Ν	NA	100%	100%	100%	100%	100%	Sluice in oparetion
2	FS	1	32	FFDFB-01	Completed	Ν	NA	100%	100%	100%	100%	100%	work completed
3	FS	1	32	FFDFM-01	Completed	Ν	NA	100%	100%	100%	100%	100%	work completed
4	FS	1	32	FFDFR-01	Dropped							NA	No need to repair. (FFDFR-01)
5	FS	1	32	FM-08	Completed	Ν	NA	100%	100%	100%	100%	100%	work completed
6	FS	1	32	FS-04	Dropped							NA	Sluice not repairable.(FS-04)
7	FS	1	32	FM-09	Completed	Ν	NA	100%	100%	100%	100%	100%	work completed
8	FS	1	32	FM-10	Completed	Ν	NA	100%	100%	100%	100%	100%	work completed
9	FS	1	32	FM-12	Dropped							NA	No need to repair
10	FS	1	32	FM-01	Dropped							NA	No need to repair
11	FS	1	32	FM-02	Dropped							NA	Sluice is not used any more.
12	FS	1	32	FM-07	Dropped							NA	No to need repair, connected with private pond
13	FS	1	32	FM-11	Dropped							NA	No to need repair, connected with private pond
14	FS	1	32	FO-02	Dropped							NA	Abandoned as outside the retired embankment
15	FS	1	32	FO-03	Dropped							NA	No repair needed
16	FS	1	32	FO-04	Dropped							NA	Abandoned as outside the retired embankment
17	FS	1	32	FO-05	Dropped							NA	Abandoned as outside the retired embankment
18	FS	1	32	FO-06	Dropped							NA	Abandoned as outside the retired embankment
19	FS	1	32	FH-9	Dropped							NA	Engulfed by river erosion
20	FS	1	33	FS-02	Dropped							NA	Private structure, no repair needed
21	FS	1	33	FS-12	Dropped							NA	Private structure, no repair needed
22	FS	1	33	FS-13	Completed	Ν	NA	100%	100%	100%	100%	100%	work completed
23	FS	1	33	FS-15	Completed	Ν	NA	100%	100%	100%	100%	100%	work completed
24	FS	1	33	FS-16	Completed	Ν	NA	100%	100%	100%	100%	100%	work completed
25	FS	1	33	FS-18	Dropped							NA	Private structure, no repair needed
26	FS	1	35/1	FS-03	Completed	Ν	NA	100%	100%	100%	100%	100%	work completed
27	FS	1	35/1	FS-10	Completed	Ν	NA	100%	100%	100%	100%	100%	work completed
28	FS	1	35/1	FS-20	Completed	Ν	NA	100%	100%	100%	100%	100%	work completed
29	FS	1	35/3	FS-02	Completed	Ν	NA	100%	100%	100%	100%	100%	work completed
30	FS	1	35/3	FS-07	Completed	Ν	NA	100%	100%	100%	100%	100%	work completed











Table 3-33: Detailed Information of Slope Protection Works of Package-1

#	Polder #	Length (Km)	LA Problem	LA - Current Status	Status of Work	Starting Chainage (Km)	End Chainage (Km)	Mobilization	Production of CC Blocks	Placing of CC block	Other related work	Completed Length (km)	Status as of April 2021	Remarks
Package 1								3%	77%	7%	13%			
1	32	0.700	N	NA	Completed	4.80	5.50	100%	100%	100%	100%	0.700	100%	Work is Completed
2	32	0.600	N	NA	Completed	7.10	7.70	100%	100%	100%	100%	0.600	100%	Work is Completed
3	32	1.000	N	NA	Completed	9.00	10.00	100%	100%	100%	100%	1.000	100%	Work is Completed
4	32	1.000	N	NA	Completed	15.00	16.00	100%	100%	100%	100%	1.000	100%	Work is Completed
5	33	0.100	N	NA	Completed	28.50	28.60	100%	100%	100%	100%	0.100	100%	Work is Completed
6	33	2.199	N	NA	Completed	41.74	43.93	100%	100%	100%	100%	2.199	100%	Work is Completed
7	33	0.042	N	NA	Completed	44.03	44.07	100%	100%	100%	100%	0.042	100%	Work is Completed
8	33	0.110	N	NA	Completed	45.00	45.11	100%	100%	100%	100%	0.110	100%	Work is Completed
9	33	0.165	N	NA	Completed	45.30	45.47	100%	100%	100%	100%	0.165	100%	Work is Completed
9	33	0.100	N	NA	Completed	45.47	45.57	100%	100%	100%	100%	0.100	100%	Work is Completed
9	33	1.000	N	NA	Completed	45.60	46.60	100%	100%	100%	100%	1.000	100%	Work is Completed
9	33	0.300	N	NA	Completed	47.87	48.17	100%	100%	100%	100%	0.300	100%	Work is Completed
10	35/1	0.277	N	NA	Ongoing	2.02	2.30	100%	100%	85%	75%	0.100	96%	Work Completed.
11	35/1	1.000	N	NA	Completed	2.30	3.30	100%	100%	100%	100%	1.000	100.00%	Work is Completed
12	35/1	0.773	N	NA	Ongoing	3.80	4.57	100%	100%	90%	90%	0.750	98.00%	Work in Progress
13	35/1	0.183	N	NA	Ongoing	5.12	5.30	100%	100%	100%	90%	0.183	98.70%	Work in Progress
14	35/1	0.267	N	NA	Ongoing	5.30	5.57	100%	100%	90%	90%	0.267	98.00%	Work in Progress
15	35/1	0.750	N	NA	Completed	8.00	8.75	100%	100%	100%	100%	0.750	100.00%	Work is Completed
16	35/1	0.500	N	NA	Ongoing	13.50	14.00	100%	100%	90%	75%	0.300	96.05%	Work in Progress
17	35/1	3.000	N	NA	Ongoing	14.00	17.00	100%	100%	90%	90%	2.090	98.00%	Work in Progress
18	35/1	3.000	N	NA	Completed	20.50	23.50	100%	100%	100%	100%	3.000	100.00%	Work is Completed
19	35/1	2.000	N	NA	Ongoing	23.50	25.50	100%	100%	0%	0%	0.000	80.00%	Work in Progress
20	35/3	0.700	N	NA	Completed	39.30	40.00	100%	100%	100%	100%	0.700	100.00%	Work is Completed
	Total	19.766										16.456		

CEIP-1









Table 3-34: Detailed Information of Bank Protection Works of Package-1

#	Polder	Length (Km)	Status of Work	Starting Chainage (Km)	End Chainage (Km)	Mobilization	Production of CC Blocks	Placing of CC block	Other related work		Status as of April 2021	Remarks
Package 1						3%	83%	6%	8%			
1	32	0.750	Completed	20.493	21.243	100%	100%	100%	100%	0.750	100.00%	Completed
2	32	0.500	Completed	25.450	25.950	100%	100%	100%	100%	0.500	100.00%	Completed
3	32	0.750	Completed	48.824	49.574	100%	100%	100%	100%	0.750	100.00%	Completed
4	33	0.200	Completed	0.000	0.200	100%	100%	100%	100%	0.200	100.00%	Completed
5	33	0.400	Completed	0.990	1.390	100%	100%	100%	100%	0.400	100.00%	Completed
6	33	0.500	Completed	17.360	17.860	100%	100%	100%	100%	0.500	100.00%	Completed
7	33	0.200	Completed	21.680	21.880	100%	100%	100%	100%	0.200	100.00%	Completed
8	;35/1	0.300	Dropped	0.300	0.600	0%	0%	0%	0%	0.000	0.0%	Shifted 200m from total 300m to km 3.30 to km 3.60 which has now become km 3.30 to km 3.80. no work is required to the receiving 100m. Design and Drawing is approved by Team Leader, CEIP-1.
9	35/1	0.800	Completed	3.300	4.100	100%	100%	100%	100%	0.800	100.00%	Completed
10	35/3	0.15	Completed	36.220	36.370	100%	100%	100%	100%	0.150	100.00%	Completed
	Total	4.250								4.250		

# Table 3-35: Detailed Information of Construction of Closure Dam of Package-1

#	Sluice Closure F	Polder		_	Protection of the Closure	Weighted % progress (30 April, 2021)	m	LA - Current Status	Remarks
Clo	sure Dam Constr	ruction							
1	Nalian Closure	32	100.00%	100%	100%	100.00%	N	NA	Work completed.







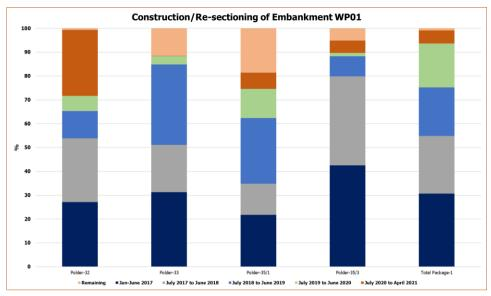


Figure 3-2: Construction/Re-sectioning of Embankment of Package-1

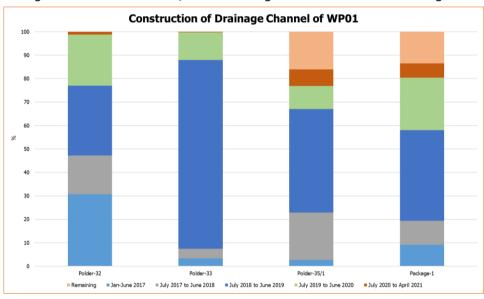


Figure 3-3: Drainage Channel of Package-1

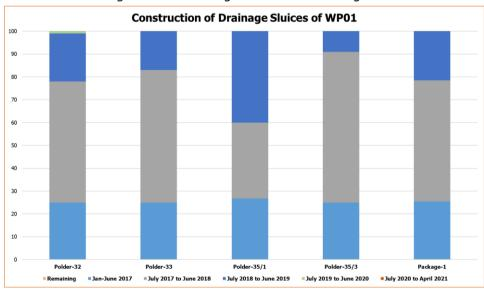


Figure 3-4: Construction of Drainage Sluices of Package-1

Dev Con Leading Today for Tomerrow







Page 49 of 107

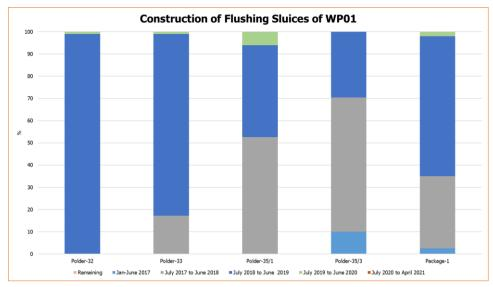


Figure 3-5: Construction of Flushing Sluice of Package-1

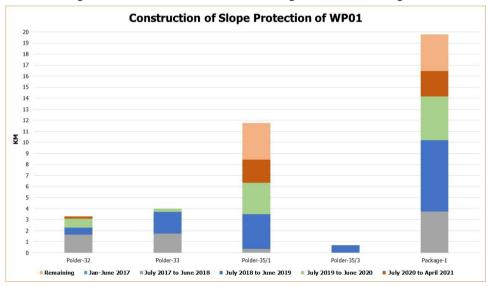


Figure 3-6: Construction of Slope Protection of Package-1

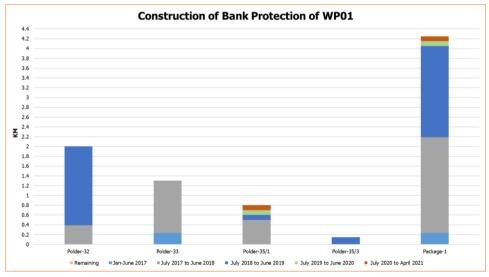


Figure 3-7: Construction of Bank Protection works of Package-1

aux for Tomorrow





Page 50 of 107

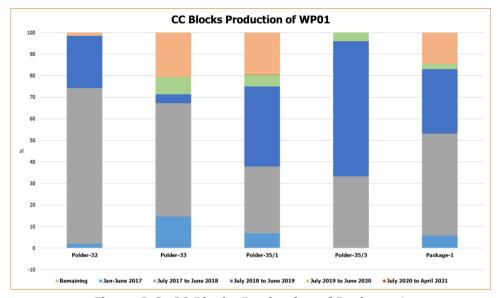


Figure 3-8: CC Blocks Production of Package-1

Table 3-36: CC Blocks Production as on April, 2021

6.11	Polder	Quantity as per Zero Cost	Cumulative		Production	n during Ap	oril 2021		Cumulative Total as of
S.N.	Numbe r	Variation (Upto V.O No. 04)	Total as of 31 Mar, 2021	40x40x40 (No)	40x40x20 (No)	30x30x30 (No)	40x40x30 (No)	Total (No)	30 April, 2021
1	32	1,918,027	1,886,840	0	0	0	0	0	1,886,840
2	33	1,619,763	1,285,083	0	0	0	0	0	1,285,083
2	35/1	3,628,072	2,919,991	0	0	0	0	0	2,919,991
3	35/3	220,567	220,567	0	0	0	0	0	220,567
	Total =	7,386,429	6,312,481	0	0	0	0	0	6,312,481



Figure 3-9: Completed DS of Polder-32



Figure 3-10: Completed Slope Protection Works in Polder-32



Figure 3-11: Nalian Closure Dam of Polder-32 (completed)



Figure 3-12: Nalian Closure Dam of Polder-32 (completed)









Figure 3-13: Nalian Closure Dam of Polder-32



Figure 3-14: Completed DS-10 of Polder-33



Figure 3-15: DS-9 of Polder-33



Figure 3-16: DS-6 of Polder-35/3 (Completed)

Total nos. of Flushing sluice to be repaired as per contract was 30 nos. out of which 16 nos. has been dropped and those are reflected in detailed in Table 3-37 and Table 3-38 below.

Table 3-37: Information regarding Repair of Flushing Sluices and Drainage Sluices

SI No.	Name of Polder	Total Nos. as per Contract	Current Status	Total Dropped	Remarks
01.	Polder-32	20 nos.	6 Nos.	14 Nos.	Mostly fallen outside of the retired embankment.
02.	Polder-33	5 Nos.	3 Nos.	2 Nos.	As those were constructed by the local shrimp culture owners
03.	Polder-35/1	3 Nos.	3 Nos.	0	
04.	Polder-35/3	2 Nos.	2 Nos.	0	
	Total =	30 Nos.	14 Nos.	16 Nos.	

Remaining (30-16) = 14 nos. of Flushing Sluices under repair were in the program, the works of which have already been completed. Total 2 nos. of Drainage Sluices under repair were in program, the work of which have already been completed.

Table 3-38: List of Flushing Sluices Dropped from the repairing Program

Flushing Sluices	Reasons for dropping
Polder 32	
FFDFR-01	Not repairable
FS-04	Not repairable
FM-01	Not repairable
FM-02	Sluice is now in no use.
FM-07	No need to repair, connected with the private pond.
FM-11	No need to repair, connected with the private pond.
FM-12	Sluice could not be identified.

CEIP-1
Progress Report No. 72 - April 2021



Dev Con Leading Today for Tomorrow







Flushing Sluices	Reasons for dropping
FO-02	Outside the Rtd. Embankment
FO-03	Not repairable
FO-04	Outside the Rtd. Embankment
FO-05	Outside the Rtd. Embankment
FO-06	Outside the Rtd. Embankment
FH-09	Engulfed into the river due to river erosion.
FH-18	Private structure
Polder 33	
FS-02	Private structure, repair not needed.
FS-18	Private structure, repair not needed.

# 3.4.3 Staffing

In Table 3-39 below man power deployment for Contract Package-1 is listed and sample check has been done by the Consultants.

Table 3-39: List of Polder-wise Manpower Deployed to the Site of Package-1

SI. No.	Description	Sub-	Total	Khu	ılna	Pold	er 32	Pold	er 33	Polder	35/1	Polder 35/3	
SI. NO.	Description	Ex.	Lo.	Ex.	Lo.	Ex.	Lo.	Ex.	Lo.	Ex.	Lo.	Ex.	Lo.
1	Management	4	0	1	0	1	0	1	0	1	0	1	0
2	Technical Staff	60	54	7	8	1	6	1	10	4	20	0	10
3	Operator/Driver	67	64	0	4	0	10	0	10	3	30	0	10
4	Skilled Worker	107	106	2	0	0	1	0	30	1	70	0	5
5	Common Labor	43	43	0	0	0	0	0	8	0	35	0	0
6	Logistic	6	6	0	1	0	0	0	0	0	5	0	0
	Total	287	273	10	13	2	17	2	58	9	160	1	25

Source by Contractor

### 3.4.4 Equipment Mobilization

The mobilisation of equipment for Package-1 is shown in the table below.

Table 3-40: List of Equipment

					Equi	pment re	quired									Ec	uipment	already d	eployed					
Name of Polder	B.dozer/ S.F roller/ Compactor (150HP) (nos.)	Dum Truck and carry Scraper	Excavator	Concrete Mix Machine	Sand pile driving equipment	Sheet pile driving equipment	CC block manufacting machine	Batching plant	Positioning ship	Survey Vessel	Barge	WheelLoader	B.dozer/ S.F roller/ Compactor (150HP) (nos.)	Dum Truck /Carry Scraper/ Tructor carrier	Excavator	Concrete Mix Machine/Trans it mixer	Sand pile driving equipment	Sheet pile driving equipment	CC block manufacting machine	Batching plant	Positioning ship	Survey Vessel	Barge	WheelLoader
1	2	3	4	5	6	7	8	9	10	11	12	13	14	15	16	17	18	19	20	21	22	23	24	25
Polder- 32	6	23	13	6	4	1	2	2	1	1	6	3	1+2+0	15+5+38	9	6	4	1	2	0	1	1	2	3
Polder- 33	5	17	11	12	10	2	1	1	1	1	6	2	3+0+0	10+5+36	10	6	1	1	1	1	1	1	2	2
Polder- 35/3	5	16	9	7	5	1	1	1	1	1	4	6	6+2+0	12+5+22	11	7	6	1	1	1	1	1	2	6
Polder- 35/1	12	48	23	15	9	2	3	3	1	1	8	3	15+0+5	32+3+25	15	18	5	1	2	2	1	1	4	6
Total	28	104	56	40	28	6	7	7	4	4	24	14	25+4+5 =34	63+18+121 =202	45	37	16	4	6	4	4	4	10	17

### 3.4.5 Finances of Contractor Package-1

Revised Tentative Forecast of Payment for FY 2020-21 for Package-W/-01 is reflected in Table 3-42.

Table 3-41: Revised Tentative forecast of Payment for FY 2020-21 of Package-1

IPC No.	Month of Submission	Forecast Value of IPC in BDT	Remark
IPC No.24	March ,2021	176,500,000.00	IPC No. 24 has been submitted by the Contractor with a value of BDT 167,609,885.85, which is under review by the Consultants.
IPC No.25	April,2021	250,000,000.00	
IPC No.26	May,,2021	300,000,000.00	
IPC No. 27	June,2021	300,960.000.00	
	Total=	1,027,460,000.00	

Progress Report No. 72 - April 2021

CEIP-1







					Year		2016	2016	2017	2017	2018	2018	2019	2019	2020	2020		2020		2021					
					Schedu	iled	1	6	1	6	1	6	1	6	1	6	10	11	12	1	2	3	4	5	6
Bill No.	Description	Value (Taka)	Weight	Previous	This Month	To Date																			
1	General	496,465,529	6.85%	6.77%	0.00%	6.77%											397.5	0.0	0.0	0.0	0.0 96. 5	0.07. 91%	99.31%	100.00%	100.00%
2	Construction/Re-sectioning of Embankment	1,448,823,605	20.00%	21.61%	0.02%	21.64%											1364.4	0.0	9,492, 94	18.8 91.08	18.8	18.8 % 91.60%	18.8 91. 63%	0.0	0.0
3	Excavation/Re-excavation of Drainage Channel	144,057,665	1.99%	1.89%	0.00%	1.89%										89. 84	144.1	0.00%	0.0	0.0	0.0	0.0	0.0	0.0	0.0
4	Construction of Drainage Sluice	652,657,699	9.01%	9.78%	0.00%	9.78%									82. 03	1	652.7	0.0	0.0	0.0	0.0	0.0	0.0	0.0	0.0
5	Repairing of Drainage Sluice	8,401,731	0.12%	0.12%	0.00%	0.12%								/5,	9. 04%	0. 34%	9. 83% 8 8.4	0.83% 6	0.0	0.0	0.0	0.0	0.0	0.0	0.0
6	Construction of Flushing Inlets	375,848,420	5.19%	5.62%	0.00%	5.62%								<b>/</b> / ~	) <del>. 42%</del> 7	8. 42%	375.8	0.0	0.0	0.0	0.0	0.0	0.0	0.0	0.0
7	Repairing of Flushing Inlets	82,361,662	1.14%	1.21%	0.00%	1.21%							65. 12 65.	13%			82.4	0.0	0.0	0.0	0.0	0.0	0.0	0.0	0.0
8	Embankment Slope Protection Work	1,430,472,110	19.75%	17.89%	0.00%	17.89%								/			847.0	97.2	97.2	97.2	97.2	97.2	97.2	0.0	0.0
9	River Bank Protection Work	1,617,950,044	22.34%	20.46%	0.00%	20.46%						53. 19% -5	3. 19%				1491.7	42.1	48.4	42.1	0.0	0.0	0.0	0.0	0.0
10	Dismantling Work	133,991,406	1.85%	1.42%	0.00%	1.42%							4	7.72%			117.9	0.0	8.0	8.0	0.0	0.0	0.0	0.0	0.0
11	Construction of closure-dam	182,925,081	2.53%	2.77%	0.00%	2.77%						43	. 59%				182.9	0.0	0.0	0.0	0.0	0.0	0.0	0.0	0.0
	Sub Total	6,573,954,952	90.75%	89.56%	0.02%	89.59%											5664.9	139.3	163.1	166.1	116.0	116.0	116.0	69.0	0.0
1	Daywork (Provisional Sum)	23,712,392	0.33%	0.29%	0.00%	0.29%					30.6%	du													
2	Specified Provisional Sum	60,200,000	0.83%	0.86%	0.00%	0.86%						/													
3	Provisional Sum for Physical and Price Contingencies	311,245,861	4.30%	0.89%	0.00%	0.89%				21. 599	. 59%														
	Sub Total	395,158,253	5.46%	2.04%	0.00%	2.04%			11, 45	-14	16	10%													
	Miscellenous	274,549,682	3.79%	0.00%	0.00%	0.00%		6. 87%	11.4																
	Grand Total	7,243,662,887.49	100%	91.60%	0.02%	91.63%	0.00	6.1	7% 6%	02%							6451.0	127.4	153.5	156.9	101.7	101.7	101.7	49.90	0.00
Schedule	d Monthly Accomplishment						0.00%	6.87%	4.58%	10.14%	9.08%	22.52%	11.94%	13.91%	2.99%	7.81%	0.00%	1.76%	2.12%	2.17%	1.40%	1.40%	1.40%	0.69%	0.00%
Schedule	d Cumulative Accomplishment						0.00%	6.87%	11.45%	21.59%	30.67%	53.19%	65.13%	79.04%	82.03%	89.84%	90.00%	90.82%	92.94%	95.10%	96.50%	97.91%	99.31%	100.00%	100.00%
Actual M	onthly Accomplishment						0.00%	6.87%	4.58%	10.14%	9.08%	22.52%	11.94%	13.91%	1.30%	9.50%	0.00%	0.02%	0.07%	0.99%	0.25%	0.27%	0.02%		
Actual C	umulative Accomplishment						0.00%	6.87%	11.45%	21.59%	30.67%	53.19%	65.13%	79.04%	80.34%	89.84%	90.00%	90.02%	90.10%	91.08%	91.33%	91.60%	91.63%		
Slippage								0.00%	0.00%	0.00%	0.00%	0.00%	0.00%	0.00%	-1.69%	0.00%	0.00%	-0.79%	-2.84%	-4.02%	-5.17%	-6.31%	-7.69%		
IPC NO.												upto IPC-14	IPC-16	IPC-19 &20 &21	IPC-19 &20 &21	IPC-22*IPC-23						IPC-24			
Cumulati	ive Amount of IPC in BDT						0	177,948,983	291,557,115	1,042,996,392	1,166,012,146	3,157,256,554	3,456,421,462	5,318,107,799	5,318,107,799	5,854,712,598	5,854,712,598	5,854,712,598	5,854,712,598	5,854,712,598	5,854,712,598	5,854,712,598	6,022,322,484		
Current	Amount of IPC in BDT						0	177,948,983	113,608,132	751,439,277	123,015,754	1,991,244,408	299,164,908	1,861,686,337	0	536,604,799	0	0	0	0	0	0	167,609,886		
Cumulati	ive IPC Percentage						0.00%	2.46%	4.02%	14.40%	16.10%	43.59%	47.72%	73.42%	73.42%	80.83%	80.83%	80.83%	80.83%	80.83%	80.83%	80.83%	83.14%		

Figure 3-17: Revised S-Curve of Package-1

Dev Con Leading Today for Tomorrow





#### 3.4.6 **Emergency Works in Package-CEIP-1/W-01**

The emergency works under this Package have taken up to close the breaching of existing embankment at some vulnerable locations. The main target of these emergency works was to stop the intrusion of saline water into the Polders to save the crops. In the Contract, there was a provision for an amount under Environmental Mitigation Works (Specified Provisional Sum). After exhaustion of the above-mentioned amount to meet up the cost of the rest emergency works, the expenditures are being meet up from the Physical & Price Contingencies. The status of expenditure up to April, 2021 are shown below.

Table 3-42: Summary of Emergency works under the head of "Environmental Mitigation Works"

SI.	Name of Polder	Total Length	Total Cost Estimate (BDT)
01	Polder-32	4.187	21,314,699
02	Polder-33	1.454	8,616,598
03	Polder-35/1	0.941	7,981,316
04	Polder-35/3	1.04	2,078,530
	Total =	7.622	39,991,142

<sup>❖</sup> Total available budget as per contract: BDT: 40,000,000

Table 3-43: Summary of Emergency works under the head of "Physical & Price Contingency"

SI. No.	Name of Polder	Total Length	Total Cost Estimate (BDT)
01	Polder-32	5.723	33,140,046
02	Polder-33	1.671	13,399,272
03	Polder-35/1	3.216	32,609,736
04	Polder-35/3	2.919	8,887,288
	Total =	13.529	88,036,342

Total available budget for Physical & Price Contingency as per contract is BDT: 300,000,000

HaskoningDHV

CEIP-1

Dev Con Leading Teday for Temerrow





Table 3-44: Details of Emergency Works under the head of "Environmental Mitigation Works"

SI. No.	Polder No.	Chainage From	Chainage To	Length (Km)	Name of locations	Engineer Approved Date	Estimated Cost in BDT	Head of Expenditure	FY Year
1.	Polder-32	18.840	19.960	1.120	Hatkhola	3-Mar-16	817,000.00	Environmental Mitigation Works	FY 2015-16
2.	Polder-32	7.561	7.991	0.430	Kalibari	14-Mar-16	1,307,000.00	Environmental Mitigation Works	FY 2015-16
3.	Polder-32	8.161	8.350	0.189	Kalibari	14-Mar-16	614,000.00	Environmental Mitigation Works	FY 2015-16
4.	Polder-32	8.491	8.628	0.137	Kalibari	14-Mar-16	1,009,000.00	Environmental Mitigation Works	FY 2015-16
5.	Polder-32	2.883	3.144	0.261	Gunari of Sutharkhali	20-Mar-16	972,969.00	Environmental Mitigation Works	FY 2015-16
6.	Polder-32	44.561	44.931	0.370	Sutarkhali	20-Mar-16	1,039,924.00	Environmental Mitigation Works	FY 2015-16
7.	Polder-32	12.393	12.693	0.300	Jaynagar	23-Mar-16	1,027,000.00	Environmental Mitigation Works	FY 2015-16
8.	Polder-32	16.680	16.900	0.220	Jhaliakhali of Kamarkhola	23-Mar-16	608,000.00	Environmental Mitigation Works	FY 2015-16
9.	Polder-32	18.575	18.690	0.115	Hatkhola	20-Apr-16	817,000.00	Environmental Mitigation Works	FY 2015-16
10.	Polder-32	8.140	8.217	0.077	Kalibari	22-Jan-17	256,000.00	Environmental Mitigation Works	FY 2016-17
11.	Polder-32	45.062	45.100	0.038	Shibsha River	27-Mar-17	631,551.00	Environmental Mitigation Works	FY 2016-17
12.	Polder-32	8.164	8.292	0.128	Sutarkhali	16-Apr-17	811,931.00	Environmental Mitigation Works	FY 2016-17
13.	Polder-32	19.179	19.236	0.057	Kamarkhola	24-Apr-17	460,436.32	Environmental Mitigation Works	FY 2016-17
14.	Polder-32	36.155	36.232	0.077	Sutarkhali	24-Apr-17	337,118.92	Environmental Mitigation Works	FY 2016-17
15.	Polder-32	43.118	43.147	0.029	Sutarkhali	24-Apr-17	103,342.00	Environmental Mitigation Works	FY 2016-17
16.	Polder-32	7.681	7.981	0.300	Sutarkhali	7-May-17	1,433,223.43	Environmental Mitigation Works	FY 2016-17









SI. No.	Polder No.	Chainage From	Chainage To	Length (Km)	Name of locations	Engineer Approved Date	Estimated Cost in BDT	Head of Expenditure	FY Year
17.	Polder-32	44.907	44.935	0.028	Sutarkhali	11-May-17	108,959.00	Environmental Mitigation Works	FY 2016-17
18.	Polder-32	8.566	8.649	0.083	Sutarkhali	16-May-17	619,153.00	Environmental Mitigation Works	FY 2016-17
19.	Polder-32	8.030	8.160	0.130	Sutarkhali	5-Jun-17	639,091.00	Environmental Mitigation Works	FY 2016-17
20.	Polder-32	30.050	30.148	0.098	Sutarkhali	22-Jun-17	7,702,000.00	Environmental Mitigation Works	FY 2016-17
21.	Polder-33	17.447	17.547	0.100	Ramnagar	19-Jan-16	3,601,000.00	Environmental Mitigation Works	FY 2015-16
22.	Polder-33	48.800	48.875	0.075	Banisanta	15-Mar-16	1,175,520.00	Environmental Mitigation Works	FY 2016-17
23.	Polder-33	1.190	1.432	0.242	Banisanta	25-Mar-16	456,000.00	Environmental Mitigation Works	FY 2015-16
24.	Polder-33	0.130	0.280	0.150	Banisanta	2-Jun-16	386,000.00	Environmental Mitigation Works	FY 2015-16
25.	Polder-33	0.600	1.300	0.700	Banisanta	2-Jun-16	1,159,000.00	Environmental Mitigation Works	FY 2015-16
26.	Polder-33	48.800	48.875	0.075	Banisanta	15-Mar-17	1,175,520.00	Environmental Mitigation Works	FY 2016-17
27.	Polder-33	1.220	1.332	0.112	Baniashanta	25-May-17	663,558.00	Environmental Mitigation Works	FY 2016-17
28.	Polder- 35/1	63.050	63.106	0.056	Morelgonj	1-Mar-16	1,317,000.00	Environmental Mitigation Works	FY 2015-16
29.	Polder- 35/1	63.112	63.128	0.016	Same as 63.050 to 63.106	1-Mar-16	0.00	Environmental Mitigation Works	FY 2015-16
30.	Polder- 35/1	20.082	20.163	0.081	Sarankhola	1-Apr-16	100,000.00	Environmental Mitigation Works	FY 2015-16
31.	Polder- 35/1	24.430	24.500	0.070	Sarankhola	23-Apr-17	1,793,272.30	Environmental Mitigation Works	FY 2016-17
32.	Polder- 35/1	2.100	2.466	0.366	Baleswar	8-May-17	609,128.55	Environmental Mitigation Works	FY 2016-17









SI. No.	Polder No.	Chainage From	Chainage To	Length (Km)	Name of locations	Engineer Approved Date	Estimated Cost in BDT	Head of Expenditure	FY Year
33.	Polder- 35/1	24.673	24.864	0.191	Bogi	19-Jun-17	2,080,957.39	Environmental Mitigation Works	FY 2016-17
34.	Polder- 35/1	24.703	24.864	0.161	Southkhali	21-Jun-17	2,080,957.39	Environmental Mitigation Works	FY 2016-17
35.	Polder- 35/3	7.176	7.905	0.729	Panchamala of Dema	22-Mar-16	533,000.00	Environmental Mitigation Works	FY 2016-17
36.	Polder- 35/3	9.558	9.597	0.039	Panchamala of Dema	22-Mar-16	23,000.00	Environmental Mitigation Works	FY 2016-17
37.	Polder- 35/3	9.815	9.887	0.072	Panchamala of Dema	22-Mar-16	34,000.00	Environmental Mitigation Works	FY 2016-17
38.	Polder- 35/3	29.865	29.965	0.100	Radhaballab	27-Mar-16	1,070,000.00	Environmental Mitigation Works	FY 2015-16
39.	Polder- 35/3	3.394	3.494	0.100	MollikerBer	27-Apr-17	418,530.02	Environmental Mitigation Works	FY 2016-17
Total				7.662			39,991,142		







Table 3-45: Detailed of Emergency Works under the head of "Physical & Price Contingencies"

SI.No.	Polder No.	Chainage From	Chainage To	Length (Km)	Name of locations	Engineer Approved Date	Estimated Cost in BDT	Head of Expenditure	FY Year
1.	Polder-32	2.805	2.850	0.045	Gunari of Sutharkhali	7-Jun-18	287,852.00	Physical & Price Contingency	FY 2017-18
2.	Polder-32	2.765	2.858	0.093	Gunari of Sutharkhali	1-Aug-18	474,946.00	Physical & Price Contingency	FY 2018-19
3.	Polder-32	3.093	3.633	0.540	Gunari of Sutharkhali	2-Aug-16	277,000.00	Physical & Price Contingency	FY 2016-17
4.	Polder-32	3.130	3.180	0.050	Gunari of Sutharkhali	11-Sep-17	317,883.95	Physical & Price Contingency	FY 2017-18
5.	Polder-32	3.103	3.241	0.138	Gunari of Sutharkhali	31-Oct-16	593,800.00	Physical & Price Contingency	FY 2016-17
6.	Polder-32	8.060	8.100	0.040	Kalibari	18-Nov-17	77,000.00	Physical & Price Contingency	FY 2018-19
7.	Polder-32	8.321	8.414	0.093	Kalibari	1-May-17	530,000.00	Physical & Price Contingency	FY 2017-18
8.	Polder-32	8.350	8.385	0.035	Kalibari	1-Dec-16	60,000.00	Physical & Price Contingency	FY 2016-17
9.	Polder-32	8.586	8.729	0.143	Kamarkhola	27-Aug-17	922,055.59	Physical & Price Contingency	FY 2017-18
10.	Polder-32	8.600	8.670	0.070	Kalibari	26-Jun-17	150,000.00	Physical & Price Contingency	FY 2017-18
11.	Polder-32	8.650	8.713	0.063	Kamarkhola	6-Jul-17	113,492.00	Physical & Price Contingency	FY 2017-18
12.	Polder-32	13.604	13.644	0.040	Sutarkhali	21-Aug-17	311,091.06	Physical & Price Contingency	FY 2017-18
13.	Polder-32	16.078	16.326	0.248	Jhaliakhali of Kamarkhola	25-Jul-17	1,181,802.00	Physical & Price Contingency	FY 2017-18
14.	Polder-32	16.030	16.300	0.270	Jhaliakhali of Kamarkhola	25-Mar-18	1,033,085.00	Physical & Price Contingency	FY 2017-18
15.	Polder-32	16.078	16.326	0.248	Jhaliakhali of Kamarkhola	28-Sep-17	1,154,217.71	Physical & Price Contingency	FY 2017-18
16.	Polder-32	16.135	16.395	0.260	Jhaliakhali of Kamarkhola	5-Jun-18	1,712,969.00	Physical & Price Contingency	FY 2017-18
17.	Polder-32	16.240	16.300	0.060	Jhaliakhali of Kamarkhola	25-May-18	30,358.00	Physical & Price Contingency	FY 2017-18
18.	Polder-32	16.298	16.525	0.227	Jaliakhali	7-May-16	1,200,000.00	Physical & Price Contingency	FY 2017-18
19.	Polder-32	16.325	16.398	0.073	Jaliakhali	18-Oct-18	706,605.00	Physical & Price Contingency	FY 2018-19
20.	Polder-32	16.514	16.639	0.125	Same amount of Ch. 16.325 to Km 16.398	18-Oct-18	0.00	Physical & Price Contingency	FY 2018-19
21.	Polder-32	16.400	16.445	0.045	Jhaliakhali of Kamarkhola	1-Aug-18	258,751.00	Physical & Price Contingency	FY 2018-19
22.	Polder-32	16.504	16.592	0.088	Jhaliakhali of Kamarkhola	4-Jun-18	539,967.00	Physical & Price Contingency	FY 2017-18











SI.No.	Polder No.	Chainage From	Chainage To	Length (Km)	Name of locations	Engineer Approved Date	Estimated Cost in BDT	Head of Expenditure	FY Year
23.	Polder-32	18.787	19.117	0.330	Hatkhola	3-May-20	1,928,199.75	Physical & Price Contingency	FY 2019-20
24.	Polder-32	19.150	19.225	0.075	Kamarkhola	5-Apr-17	40,000.00	Physical & Price Contingency	FY 2017-18
25.	Polder-32	19.165	19.265	0.100	Kamarkhola	2-Aug-16	625,000.00	Physical & Price Contingency	FY 2017-18
26.	Polder-32	19.141	19.277	0.136	Kamarkhola	22-Aug-17	122,307.32	Physical & Price Contingency	FY 2017-18
27.	Polder-32	24.759	24.859	0.100	Sharankhola	14-Nov-16	1,859,614.00	Physical & Price Contingency	FY 2017-18
28.	Polder-32	25.659	25.719	0.060	Kamarkhola	17-Nov-16	415,302.00	Physical & Price Contingency	FY 2016-17
29.	Polder-32	30.568	30.618	0.050	Sutarkhali	18-Oct-18	90,967.00	Physical & Price Contingency	FY 2018-19
30.	Polder-32	30.890	31.082	0.192	Sutarkhali	7-May-20	1,132,902.26	Physical & Price Contingency	FY 2019-20
31.	Polder-32	30.905	31.070	0.165	Sutarkhali	1-Oct-19	1,153,060.25	Physical & Price Contingency	FY 2019-20
32.	Polder-32	31.345	31.387	0.042	Sutarkhali	27-Apr-17	84,867.18	Physical & Price Contingency	FY 2017-18
33.	Polder-32	36.179	36.268	0.089	Sutarkhali	22-Jun-17	164,657.00	Physical & Price Contingency	FY 2016-17
34.	Polder-32	36.317	36.365	0.048	Sutarkhali	1-Aug-18	307,884.00	Physical & Price Contingency	FY 2018-19
35.	Polder-32	36.225	36.341	0.116	Sutarkhali	11-Aug-18	150,000.00	Physical & Price Contingency	FY 2017-18
36.	Polder-32	41.570	41.620	0.050	Sutarkhali	22-May-18	468,884.00	Physical & Price Contingency	FY 2017-18
37.	Polder-32	43.005	43.110	0.105	Thursday Bazar, Sutarkhali	9-Mar-21	6,202,295.02	Physical & Price Contingency	FY 2020-21
38.	Polder-32	43.115	43.155	0.040	Thursday Bazar, Sutarkhali	1-Aug-18	129,624.00	Physical & Price Contingency	FY 2018-19
39.	Polder-32	44.900	45.120	0.220	Sutarkhali	20-Aug-18	508,047.00	Physical & Price Contingency	FY 2018-19
40.	Polder-32	44.957	45.083	0.126	Kalabogi	1-May-16	926,000.00	Physical & Price Contingency	FY 2018-19
41.	Polder-32	44.575	44.826	0.251	Kalabogi	23-Jun-19	1,663,527.00	Physical & Price Contingency	FY 2018-19
42.	Polder-32	45.506	45.518	0.012	Kalabogi	10-May-17	32,000.00	Physical & Price Contingency	FY 2017-18
43.	Polder-32	45.620	45.860	0.240	Kalabogi	7-May-20	1,863,723.28	Physical & Price Contingency	FY 2019-20
44.	Polder-32	45.549	45.731	0.182	Sutarkhali	12-Jul-17	1,338,310.00	Physical & Price Contingency	FY 2017-18
45.	Polder-33	1.086	1.127	0.041	Banishanta	19-Sep-17	432,185.30	Physical & Price Contingency	FY 2017-18
46.	Polder-33	1.155	1.184	0.029	Same as 1.086 to 1.127	19-Sep-17	0.00	Physical & Price Contingency	FY 2017-18
47.	Polder-33	0.005	0.060	0.055	Banishanta	1-Jun-17	344,069.00	Physical & Price Contingency	FY 2016-17
48.	Polder-33	1.070	1.116	0.046	Dhangmari	25-May-17	31,798.00	Physical & Price Contingency	FY 2017-18
49.	Polder-33	1.200	1.242	0.042	Baniashanta	20-Aug-18	294,835.00	Physical & Price Contingency	FY 2018-19











SI.No.	Polder No.	Chainage From	Chainage To	Length (Km)	Name of locations	Engineer Approved Date	Estimated Cost in BDT	Head of Expenditure	FY Year
50.	Polder-33	0.235	0.280	0.045	Baniashanta	13-Aug-18	416,831.00	Physical & Price Contingency	FY 2018-19
51.	Polder-33	17.465	17.595	0.130	Ramnagar	1-Aug-16	865,000.00	Physical & Price Contingency	FY 2016-17
52.	Polder-33	21.730	21.800	0.070	Dacope	11-Aug-18	464,469.00	Physical & Price Contingency	FY 2018-19
53.	Polder-33	48.575	48.658	0.083	Banishanta	16-Aug-16	594,000.00	Physical & Price Contingency	FY 2017-18
54.	Polder-33	48.653	48.741	0.088	Banisanta	13-Aug-18	1,672,456.00	Physical & Price Contingency	FY 2018-19
55.	Polder-33	48.767	48.836	0.069	Same amount of Ch. 48.653 to 48.741	13-Aug-18	0.00	Physical & Price Contingency	FY 2018-19
56.	Polder-33	48.892	48.972	0.080	Banisanta	11-Sep-18	497,585.00	Physical & Price Contingency	FY 2018-19
57.	Polder-33	48.850	49.100	0.250	Banisanta	16-May-18	2,480,308.98	Physical & Price Contingency	FY 2017-18
58.	Polder-33	48.866	49.020	0.154	Banisanta	22-Jul-19	1,456,203.79	Physical & Price Contingency	FY 2019-20
59.	Polder-33	48.868	49.087	0.219	Banisanta	1-Aug-18	1,097,128.00	Physical & Price Contingency	FY 2018-19
60.	Polder-33	48.930	49.050	0.120	Banisanta	24-Aug-16	1,780,283.00	Physical & Price Contingency	FY 2016-17
61.	Polder-33	49.000	49.045	0.045	Banisanta	10-Oct-17	324,000.00	Physical & Price Contingency	FY 2018-19
62.	Polder-33	49.022	49.099	0.077	Banisanta	11-Oct-17	337,240.00	Physical & Price Contingency	FY 2018-19
63.	Polder-33	49.047	49.075	0.028	Banisanta	21-Sep-17	310,880.00	Physical & Price Contingency	FY 2018-19
64.	Polder-35/1	20.020	20.308	0.288	Sarankhola	1-Jul-16	2,800,000.00	Physical & Price Contingency	FY 2017-18
65.	Polder-35/1	23.812	24.014	0.202	Southkhali	24-Apr-18	394,032.65	Physical & Price Contingency	FY 2017-18
66.	Polder-35/1	23.750	23.910	0.160	Bagi	28-Jul-19	3,088,391.80	Physical & Price Contingency	FY 2019-20
67.	Polder-35/1	23.788	23.823	0.035	Southkhali	10-Jan-18	290,938.46	Physical & Price Contingency	FY 2018-19
68.	Polder-35/1	23.967	25.190	1.223	Southkhali	11-Jul-19	5,466,200.55	Physical & Price Contingency	FY 2019-20
69.	Polder-35/1	23.988	24.028	0.040	Sarankhola	24-May-18	355,507.00	Physical & Price Contingency	FY 2018-19
70.	Polder-35/1	23.988	24.028	0.040	Sarankhola	10-Jan-19	257,635.10	Physical & Price Contingency	FY 2018-19
71.	Polder-35/1	24.094	24.154	0.060	Sarankhola	10-Jan-19	535,364.22	Physical & Price Contingency	FY 2018-19
72.	Polder-35/1	24.252	24.329	0.077	Southkhali	29-Jul-18	1,961,705.54	Physical & Price Contingency	FY 2018-19
73.	Polder-35/1	24.273	24.340	0.067	Southkhali	27-Nov-17	1,370,419.82	Physical & Price Contingency	FY 2017-18
74.	Polder-35/1	24.400	24.457	0.057	Sarankhola	1-Aug-16	812,000.00	Physical & Price Contingency	FY 2016-17
75.	Polder-35/1	24.366	24.454	0.088	Bagi	30-Oct-17	1,372,087.83	Physical & Price Contingency	FY 2017-18











SI.No.	Polder No.	Chainage From	Chainage To	Length (Km)	Name of locations	Engineer Approved Date	Estimated Cost in BDT	Head of Expenditure	FY Year
76.	Polder-35/1	24.475	24.537	0.062	Bagi	19-Sep-17	761,484.52	Physical & Price Contingency	FY 2016-17
77.	Polder-35/1	24.525	24.605	0.080	Bagi	9-May-18	1,539,821.57	Physical & Price Contingency	FY 2017-18
78.	Polder-35/1	24.594	24.666	0.072	Bagi	30-Oct-17	1,352,571.65	Physical & Price Contingency	FY 2017-18
79.	Polder-35/1	24.815	24.913	0.098	Sarankhola	12-Mar-19	2,355,290.74	Physical & Price Contingency	FY 2018-19
80.	Polder-35/1	24.528	24.598	0.070	Sarankhola	12-Mar-19	445,810.12	Physical & Price Contingency	FY 2018-19
81.	Polder-35/1	24.164	24.251	0.087	Sarankhola	16-May-18	1,847,015.74	Physical & Price Contingency	FY 2017-18
82.	Polder-35/1	23.788	23.833	0.045	Sarankhola		535,205.00	Physical & Price Contingency	FY 2018-19
83.	Polder-35/1	24.590	24.765	0.175	Southkhali	12-Sep-18	2,063,945.09	Physical & Price Contingency	FY 2018-19
84.	Polder-35/1	24.759	24.859	0.100	Southkhali	30-Nov-17	1,801,033.32	Physical & Price Contingency	FY 2017-18
85.	Polder-35/1	24.865	24.955	0.090	Southkhali	3-Dec-17	1,203,275.08	Physical & Price Contingency	FY 2017-18
86.	Polder-35/3	0.127	0.168	0.041	MollikerBer	27-Jul-16	550,000.00	Physical & Price Contingency	FY 2016-17
87.	Polder-35/3	0.130	0.170	0.040	MollikerBer	7-May-17	287,000.00	Physical & Price Contingency	FY 2017-18
88.	Polder-35/3	2.826	2.948	0.122	MollikerBer	27-Apr-17	408,850.00	Physical & Price Contingency	FY 2017-18
89.	Polder-35/3	5.500	5.570	0.070	Basbaria	25-Jul-17	20,270.00	Physical & Price Contingency	FY 2018-19
90.	Polder-35/3	7.000	7.007	0.007	Panchamala of Dema	5-Jul-17	14,000.00	Physical & Price Contingency	FY 2018-19
91.	Polder-35/3	9.867	9.917	0.050	MollikerBer	22-Mar-16	26,000.00	Physical & Price Contingency	FY 2016-17
92.	Polder-35/3	9.873	10.083	0.210	Panchamala of Dema	23-Jul-18	1,635,916.00	Physical & Price Contingency	FY 2018-19
93.	Polder-35/3	9.900	10.050	0.150	Dema	7-May-17	1,046,761.94	Physical & Price Contingency	FY 2016-17
94.	Polder-35/3	10.000	10.040	0.040	Panchamala of Dema	19-Jul-17	45,269.00	Physical & Price Contingency	FY 2017-18
95.	Polder-35/3	10.040	10.085	0.045	Panchamala of Dema	18-Jul-17	51,276.00	Physical & Price Contingency	FY 2017-18
96.	Polder-35/3	10.085	10.120	0.035	Panchamala of Dema	19-Aug-17	39,819.00	Physical & Price Contingency	FY 2018-19
97.	Polder-35/3	10.120	10.160	0.040	Panchamala of Dema	20-Aug-17	45,269.00	Physical & Price Contingency	FY 2018-19
98.	Polder-35/3	13.055	13.155	0.100	Radhabollov of Karapara	23-Jul-18	1,564,711.00	Physical & Price Contingency	FY 2018-19
99.	Polder-35/3	13.283	13.315	0.032	Same amount of ch. 13.055 to 13.155	23-Jul-18		Physical & Price Contingency	FY 2018-19











SI.No.	Polder No.	Chainage From	Chainage To	Length (Km)	Name of locations	Engineer Approved Date	Estimated Cost in BDT	Head of Expenditure	FY Year
100.	Polder-35/3	13.345	13.400	0.055	Same amount of ch. 13.055 to 13.155	23-Jul-18		Physical & Price Contingency	FY 2018-19
101.	Polder-35/3	13.209	13.242	0.033	Radhaballab	8-Oct-16	445,000.00	Physical & Price Contingency	FY 2017-18
102.	Polder-35/3	13.343	13.366	0.023	Same as 13.209 to 13.242	8-Oct-16		Physical & Price Contingency	FY 2017-18
103.	Polder-35/3	13.483	13.510	0.027	Same as 13.209 to 13.242	8-Oct-16		Physical & Price Contingency	FY 2017-18
104.	Polder-35/3	13.110	13.148	0.038	Radhabollov	3-Jun-17	379,048.09	Physical & Price Contingency	FY 2016-17
105.	Polder-35/3	13.569	13.602	0.033	Same as 13.110 to 13.148	3-Jun-17	0.00	Physical & Price Contingency	FY 2016-17
106.	Polder-35/3	13.350	13.387	0.037	Bagerhat	18-Sep-17	268,708.79	Physical & Price Contingency	FY 2017-18
107.	Polder-35/3	13.067	13.187	0.120	Radhaballab	27-Mar-16	1,120,000.00	Physical & Price Contingency	FY 2015-16
108.	Polder-35/3	13.573	13.610	0.037	Radhaballab	27-Mar-16	123,000.00	Physical & Price Contingency	FY 2015-16
109.	Polder-35/3	29.600	29.700	0.100	Khagraghat	26-Aug-17	40,395.00	Physical & Price Contingency	FY 2018-19
110.	Polder-35/3	29.800	29.950	0.150	Same as Ch. 29.600 to 29.700	26-Aug-17		Physical & Price Contingency	FY 2018-19
111.	Polder-35/3	30.000	30.070	0.070	Rampal	12-Jun-17	17,000.00	Physical & Price Contingency	FY 2017-18
112.	Polder-35/3	33.050	33.090	0.040	Betbunia	17-Dec-19	486,087.03	Physical & Price Contingency	FY 2019-20
113.	Polder-35/3	36.625	36.665	0.040	Rampal	31-Aug-16		Physical & Price Contingency	FY 2016-17
114.	Polder-35/3	37.130	37.325	0.195	MollikerBer	19-Jul-17	30,064.00	Physical & Price Contingency	FY 2018-19
115.	Polder-35/3	37.500	37.550	0.050	Rampal	17-Jul-17	9,543.00	Physical & Price Contingency	FY 2017-18
116.	Polder-35/3	37.624	37.774	0.150	MollikerBer	17-Jul-17	34,000.00	Physical & Price Contingency	FY 2017-18
117.	Polder-35/3	38.585	38.904	0.319	MollikerBer	28-Aug-16	158,010.00	Physical & Price Contingency	FY 2016-17
118.	Polder-35/3	38.560	38.980	0.420	MollikerBer	20-Jul-17	41,290.00	Physical & Price Contingency	FY 2017-18
Total				13.53			88,036,342		











#### Task C: Supervise Construction & Administer Contract of Package-2 3.5

#### 3.5.1 Introduction

The MPR covers all major site activities executed in each of the six Polders up to 30<sup>th</sup> April, 8<sup>th</sup> The Contract was signed on March 2017 for the execution of Rehabilitation/Reconstruction and upgrading of six (6) Polders in total, namely Polder 39/2C, 40/2, 41/1, 43/2C, 47/2 and Polder 48 under CEIP-1 (Contract No: CEIP-1/W-02).

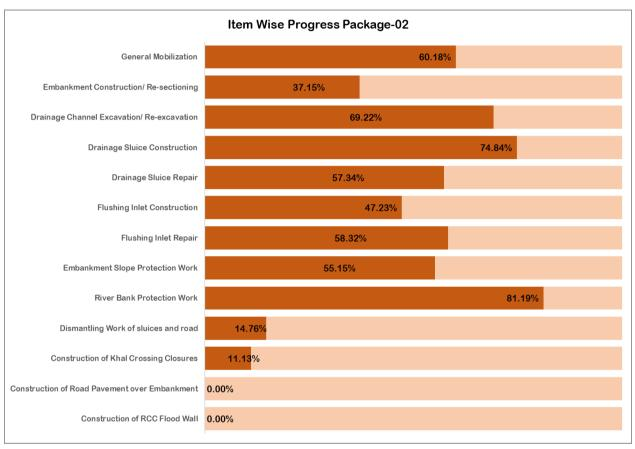


Figure 3-18: Item Wise Progress of Package-2

HaskoningDHV



Page 64 of 107

# **3.5.2** Physical Progress (Mile Stone Matrix)

Table 3-46: Physical Works Status of Package-02 as on April, 2021

									age of a								
Item	Unit	RF Target	Revised	Tentative Program FY 2020-2021			e upto June 2020		ve upto 31 1 2021	Current Month			upto 30 April 021		ve During 020-21		
	Oilit	Ki laiget	Quantity	Full	Part	Complete d	Partially Completed	Completed	Partially Completed	Completed	Partially Completed	Completed	Partially Completed	Completed	Partially Completed		
1	2	3	4	5	6	7	8	9	10	11=(13-9)	12	13	14	15=(13-7)	16		
General Mobilization	LS	-	-	-	0	55.	73%	55.	73%	4.4	5%	60	0.18%	4.	45%		
Enland and Control (Donatical)	17	200.051	200 101	66.12		36.11	21.12	48.376	24.680	9.973	18.145	58.349	18.145	22.24	18.145		
Embankment Construction/Re-sectioning	Km	208.051	208.101	66.13	0	23.	16%	32.	91%	4.2	4%	37	7.15%	14.	00%		
						25.981	0	68.270	0.000	8.438	0.000	76.708	0	50.73	0.00		
Drainage Channel Excavation/Re-excavation	Km	154.630	154.751	74.00	0	29.	29.25%		59.92% 9.30%		69	9.22%	39	.98%			
Desire Chaire Construction	NI-	F0	51	42	0	0	35	3	39	1	39	4	39	4	39		
Drainage Sluice Construction	struction No. 50		51	42	0	59.	26%	70.	61%	4.2	3%	74	1.84%	15.57%			
During Gling Booking	NI-	No.	6		_			0	2	0	2	0	2	0	2	0	2
Drainage Sluice Repair	NO.	6	6	6	0	33.19%		54.	53%	2.81%		57.34%		24.14%			
	No.	50	51	39		0	21	1	23	1	22	2	22	2	22		
Flushing Inlet Construction		50			0	38.09%		44.	95%	2.2	9%	47	7.23%	9.	14%		
Charles a late Dancia	NI-	30	32	22	0	1	9	1	16	0	16	1	16	0	16		
Flushing Inlet Repair	No.	30	32	22	0	32.	21%	53.	74%	4.59%		58.32%		26.11%			
Full colored Class Book of a World	1/		.,	0.400	0.476	6.207		0.75	-	1.150	-	0.250	-	1.400	-	0.650	0.00
Embankment Slope Protection Work	Km	9.480	9.476	6.397	0	40.57%		52.	52.58%		2.57%		55.15%		14.57%		
D: D   D   V   V		4.000	F 604	100		4.03	0	4.300	-	0.060	-	4.360	-	0.330	0.00		
River Bank Protection Work	Km	4.920	5.691	1.09	0	72.	80%	80.	18%	1.0	1%	8	1.19%	8.39%			
Construction of Road Pavement	Km		0.00	0	0	-	-	-	-		-	-	-				
Construction of RCC Flood Wall	Km		0.00	0	0	-	-	-	-	-	-	-	-				
Closure Dam Construction	No.		8	4	0	-	-	-	0.31% completed	-	-	-	11.13% completed		10.82% completed		











Table 3-47: Polder wise Physical Works status of Package-2 as on April, 2021

		Progress	for Cons	truction of	Drainage s	luices				Progress	for Const	ruction of F	lushing Slui	ces			
Package No	Polder No	Number of DS	Dropped	Revised target of DS	100% Completed	Ongoing	Yet to Start	Overall Progress (%)	Sluice in operation.	Number of FS	Dropped	Revised target of FS	100% Completed	Ongoing	Yet to Start	Overall Progress (%)	Sluice in Operation
	39/2C	13	0	13	1	8	4	55.18%	0	21	0	21	0	1	20	3.97%	0
	40/2	10	0	10	0	8	2	68.21%	0	13	7	6	1	3	2	54.75%	0
	41/1	10	0	10	0	9	1	88.28%	0	16	5	11	0	9	2	75.36%	0
2	43/2C	8	0	8	2	5	1	79.60%	0	15	8	7	1	3	3	55.46%	0
	47/2	4	0	4	0	4	0	99.25%	0	5	2	3	0	3	0	98.75%	0
	48	6	0	6	1	5	0	96.88%	0	3	0	3	0	3	0	92.00%	0
	Total	51	0	51	4	39	8	74.84%	0	73	22	51	2	22	27	47.23%	0

	Progress for Repair of Drainage Sluices  ge No Polder No National Action (Revised Access Overall Control of Access Overall								Progre	ss for Re	epair of F	lushing S	luices				
Package No	Polder No	Number of DS	Number of Dropped	Revised target of DS Repair	100% Completed	Ongoing	Yet to Start	Overall Progress (%)	Sluice in operation.	Number of FS	Number of Dropped	Revised target of FS Repair	100% Completed	Ongoing	Yet to Start	Overall Progress (%)	Sluice in operation.
	39/2C	0	0	0	0	0	0	NA	0	0	0	0	0	0	0	NA	0
	40/2	3	0	3	0	1	2	29.92%	0	12	1	11	0	4	7	31.52%	0
	41/1	0	0	0	0	0	0	NA	0	13	1	12	1	6	5	44.04%	0
2	43/2C	0	0	0	0	0	0	NA	0	7	0	7	0	4	3	51.79%	0
	47/2	0	0	0	0	0	0	NA	0	2	0	2	0	2	0	92.50%	0
	48	3	0	3	0	1	2	29.58%	0	0	0	0	0	0	0	NA	0
	Total	6	0	6	0	2	4	57.34%	0	34	2	32	1	16	15	58.32%	0

		Progress	for Bank Prot	ection Work	Summary	of Slope Pro	tection Work	Progress	for Excavat of Drainag				nary of CC E duction Stat	
Package No	Polder No	Target Length (Km)	Completed Length (Km)	% Completed	Target Length (Km)	Completed Length (Km)	% Completed	Number of Canals	RF Target Length (Km)	Completed Length (Km)	% Completed	Target Quantity	Production Quantity	% Completed
Package 2	39/2C	3.787	3.380	89.25%	4.000	0.00	0.00%	11	57.23	23.45	40.98%	5,328,276	4,252,189	79.80%
Package 2	40/2	0.000	0.000	NA	1.137	0.40	35.18%	11	4.23	1.83	43.25%	429,969	268,188	62.37%
Package 2	41/1	0.674	0.390	57.86%	0.000	0.00	NA	8	23.13	4.16	17.99%	590,650	438,581	74.25%
Package 2	43/2C	0.540	0.030	5.56%	0.261	0.00	0.00%	8	28.08	12.19	43.41%	435,342	207,491	47.66%
Package 2	47/2	0.690	0.560	81.16%	0.000	0.00	NA	4	9.17	9.17	100.00%	482,227	436,327	90.48%
Package 2	48	0.000	0.000	NA	4.078	1.00	24.52%	11	32.91	25.91	78.73%	539,493	343,643	63.70%
	Package 2	5.691	4.360	81.19%	9.476	1.400	55.15%	53	154.751	76.708	69.22%	7,805,957	5,946,419	76.18%

		Progres	s of Constr	uction / Re	-sectionir	ng of Emba	ankment							Pa	rtly Comple	ted
Package No	Polder No	Target Length (Km)	Completed Length (Km)	% Completed	New Emb. Length (Km)	Completed New Emb. Length (Km)	% Completed	Resectionin g Length (Km)	Completed Resectioning Length (Km)	% Completed	Retd. Emb. Length (Km)	Completed Retd. Emb. Length (Km)	% Completed	New Emb. Length (Km)	Resectioning Length (Km)	
Package 2	39/2C	59.250	5.56	9.38%	59.25	5.56	9.38%	0.00	0.00	NA	0.00	0.00	NA	1.120	0.000	0.000
Package 2	40/2	34.200	11.95	34.94%	0.00	0.00	NA	34.20	11.95	34.94%	0.00	0.00	NA	0.000	7.560	0.000
Package 2	41/1	33.571	11.79	35.13%	0.00	0.00	NA	31.13	10.79	34.67%	2.30	1.00	43.48%	0.000	1.257	1.200
Package 2	43/2C	25.513	7.76	30.40%	0.00	0.00	NA	22.20	7.76	34.93%	3.00	0.00	0.00%	0.000	2.240	0.000
Package 2	47/2	17.567	16.98	96.66%	0.00	0.00	NA	16.24	16.20	99.77%	1.33	0.78	58.65%	0.000	0.037	0.550
Package 2	48	38.000	4.31	11.34%	0.00	0.00	NA	38.00	4.31	11.34%	0.00	0.00	NA	0.000	4.181	0.000
													,			
	Package 2	208.101	58.349	37.15%	59.250	5.560	9.38%	141.768	51.009	35.98%	6.63	1.78	26.85%	1.120	15.275	1.750











Table 3-48: Chainage wise detailed Information of Construction of Embankment for Package-2

•	Polder	Location	Status of Work	Length (Km)	Starting Chainage (Km)	End Chainage (Km)	Type of Work (New/ Retd./ Resectioning)	LA Problem	LA - Current Status	Required Earthwork Quantity (Cum)	Completed Earthwork Quantity (Cum)	Required Dressing & Turfing (Sqm)	Completed Dressing and turfing (Sqm)	Completed Earthwork %	Completed Dressing and turfing %	Progress as of April 2021	Completed Length (km)	Partly Completed Length (km)	Remarks
Packag	• 2								Possession										Possession Received in
1	39/2C	Pirojpur	Yet to Start	6.500	0.000	6.500	New	Yes	Received	208,390				0.00%	0.00%	0.00%			paper but physically land is not clear for work
2	39/2C	Jalukathi	Yet to Start	6.000	6.500	12.500	New	Yes	Deposited to	192,360				0.00%	0.00%	0.00%			Land problem
3	39/20	Piroipur	Yet to Start	24.100	12.500	36.600	New	Yes	Possession Received	761.889				0.00%	0.00%	0.00%			Possession Received in paper but physically land is
-									Received										not clear for work Work in Progress. Progress
-4	39/2C	Junia, Pirojpur	Ongoing	2.400	36.600	39.000	New	No	do	145,448	133,500	55,000	26,500	91.79%	48.18%	88.30%	2.060	0.340	less this month because required Cum increase
5	39/2C	Junia, Pirojpur	Yet to Start	4.775	39.000	43.775	New	No	do	86,122				0.00%	0.00%	0.00%			Yet to start
6	39/2C	Junia, Pirojpur	Ongoing	3.475	43.775	47.250	New	No	do	218,935	126,000			57.55%	0.00%	52.95%	1.600	0.250	Work in Progress
7	39/2C	Junia, Pirojpur	Yet to Start	1.090	47.250	48.340	New	No	do	34,292				0.00%	0.00%	0.00%			Yet to start
8	39/2C	Junia, Pirojpur	Ongoing	2.210	48.340	50.550	New	No	do	151,000	121,000			80.13%	0.00%	73.72%	1.650	0.430	Work in Progress
	39/2C	Junia, Pirojpur	Yet to Start	3.950	50.550	54.500	New	No	do	124.267				0.00%	0.00%	0.00%			Yet to start
	39/20	Junia, Pirojpur		1.400	54.500	55.900	New	No	do	74.500	12.600			16.91%	0.00%	15.56%	0.250	0.100	Work in Progress
			Crigaria				-				12,000						0.230		Possession Received in
9	39/2C	Pirojpur	Yet to Start	3.350	55.900	59.250	New	Yes	do	105,391				0.00%	0.00%	0.00%		0.000	paper but physically land is not clear for work
10	40/2	Pathargata Mouza	Yet to Start	1.240	0.000	1.240	Resectioning	Pourashava CC Road	NA					0.00%	0.00%	0.00%			Pourashava cc Road, Work is under suspension as per letter no CEIP-1/S2/225 Dated 20.02, 2019 issued by the Project Director.
11	40/2	Pathargata Mouza	Ongoing	1.760	1.240	3.000	Resectioning	No	Possession Received	118,930	112,000	44,238	1,002	94.17%	2.27%	86.82%	1.400	0.360	Work in Progress
12	40/2	Gohorpur	Ongoing	1.150	3.000	4.150	Resectioning	No	NA	63,991	20,000			31.25%	0.00%	28.75%	0.000	1.150	Work in Progress
13	40/2 40/2	Gohorpur Gohorpur	Completed	1.700 0.100	4.150 5.850	5.850	Resectioning Resectioning	No No	NA NA	19,892	19,892	28,838 1.882	28,838	100.00%	100.00%	100.00%	1.700	0.000	Work is Completed Work in Progress
15	40/2	Gohorpur	Completed	0.100	5.850	6.650	Resectioning	No No	NA NA	16,002	16,002	13,052	13,052	100.00%	100.00%	100.00%	0.700	0.000	Work in Progress Work is Completed
16	40/2	Nijlathimara	Ongoing	0.850	6.650	7.500	Resectioning	No	NA	18,943	5,000	10,000	-	26.39%	0.00%	24.28%	0.000	0.850	Work in Progress
17	40/2	Nijlathimara	Ongoing	1.500	7.500	9.000	Resectioning	No	NA	31,238	15,000			48.02%	0.00%	44.18%	0.000	1.500	Work in Progress
18	40/2	Tangra Mouza Gapbharia	Ongoing	3.000 0.850	9.000	12.000	Resectioning Resectioning	No No	NA NA	129,970 52,726	122,000	83,762 35,093	14,500	93.87%	17.31%	87.74% 34.02%	2.500	0.500	Work in Progress Work in Progress
20	40/2	Tapalbaria	Ongoing	1.150	12.850	14.000	Resectioning	No	Possession	109.488	109.000	24.688	15.000	99.55%	60.76%	96.45%	1.150	0.000	Work in Progress
21	40/2	Tapalbaria	Ongoing	1.000	14.000	15.000	Resectioning	Yes	Possession	84.270	82.000	40.501		97.31%	0.00%	89.52%	0.800	0.200	Work in Progress
22	40/2	Tapalbaria	Ongoing	2.700	15.000	17.700	Resectioning	No	received	264.202	20,000			7.57%	0.00%	6.96%	0.000	1.200	Work in Progress
23	40/2	Tapalbaria	Yet to Start	0.750	17.700	18.450	Resectioning	No	Possession	57,630				0.00%	0.00%	0.00%			Program for next year
24	40/2	Char donai Mouza	Ongoing	1.250	18.450	19.700	Resectioning	No	Possession	99,752	99,752	36,433	30,500	100.00%	83.72%	98.70%	1.250	0.000	Work in Progress
25	40/2	Char donai Mouza	Ongoing	1.300	19.700	21.000	Resectioning	No	received Possession received	111,132	95,000			85.48%	0.00%	78.65%	0.900	0.400	Work in Progress
26	40/2	Char donai Mouza	Ongoing	0.550	21.000	21.550	Resectioning	No	Possession received	41,131	35,000	22,710	22,710	85.09%	100.00%	86.29%	0.000	0.550	Work in Progress
	40/2	Char donai Mouza	Ongoing	1.450	21.550	23.000	Resectioning	No	NA	41,856	41,856	31,338	18,000	100.00%	57.4496	96.60%	1.450	0.000	Work in Progress
27	40/2	Char donai Mouza	Yet to Start	4.520	23.000	27.520	Resectioning	LGED Road	NA				-	0.00%	0.00%	0.00%			LGED Paved Road. Work is under suspension as per letter no CEIP-1/52/225 Dated 20.02. 2019 issued by the Project Director. RHD Paved Road. Work is
28	40/2	Hoglapasha	Yet to Start	4.715	27.520	32.235	Resectioning	RHD Road	NA				-	0.00%	0.00%	0.00%			under suspension as per letter no CEIP-1/52/225 Dated 20.02. 2019 issued by the Project Director.
29	40/2	Hatempur & Boraitola	Yet to Start	1.515	32.235	33.750	Resectioning	Pourashava Carpeting Road	NA				-	0.00%	0.00%	0.00%			Pourashava Paved Road. Work is under suspension as per letter no CEIP-1/S2/225 Dated 20.02, 2019 issued by the Project Director.
30	40/2	Pathargata Mouza	Yet to Start	0.450	33.750	34.200	Resectioning	Pourashava cc Road	NA				-	0.00%	0.00%	0.00%			Pourashava cc Road. Work is under suspension as per letter no CEIP-1/S2/225 Dated 20.02. 2019 issued by the Project Director.
31	41/1	Ayla Patakata UP	Ongoing	2.250	0.000	2.250	Resectioning	No	NA	57,203	57,203	85,000	36,644	100.00%	43.11%	95.45%	2.250	0.000	Work in Progress RHD Carpeting Road, Work
32	41/1	Burir Char UP	Yet to Start	0.750	2.250	3.000	Resectioning	RHD Road	NA					0.00%	0.00%	0.00%			is under suspension as per letter no CEIP-1/52/225 Dated 20.02. 2019 issued by the Project Director.
33	41/1	Burir Char UP	Ongoing	2.300	3.000	5.300	Retired	No	Possession Received	197,000	135,000			68.53%	0.00%	63.05%	1.000	1.200	Work in Progress
34	41/1	Burir Char UP	Ongoing	7.500	5.300	12.800	Resectioning	No	NA	188,475	156,460			83.01%	0.00%	76.37%	6.793	0.707	Work in Progress
35	41/1	Burir Char UP	Ongoing	0.950	12.800	13.750	Resectioning	No	NA	51,709	45,000	33,250	21,000	87.03%	63.16%	85.12%	0.650	0.150	Work in Progress
36	41/1	Burir Char UP	Yet to Start	0.250	13.750	14.000	Resectioning	No	NA	13,304				0.00%	0.00%	0.00%			Program for next year.  LGED Carpeting Road, Work
37	41/1	Burir Char UP	Yet to Stert	4.650	14.000	18.650	Resectioning	LGED Road	NA					0.00%	0.00%	0.00%			is under suspension as per letter no CEIP-1/S2/225 Dated 20.02. 2019 issued by the Project Director.
38	41/1	Burir Char UP	Yet to Start	2.050	18.650	20.700	Resectioning	Pourashava Road	NA					0.00%	0.00%	0.00%			Pourashavah Carpeting Road. Work is under suspension as per letter no CEIP-1/S2/225 Dated 20.02. 2019 issued by the Project RHD Carpeting Road. Work
39	41/1	Burir Char UP	Yet to Start	6.550	20.700	27.250	Resectioning	RHD Road	NA	35.500	5,500			0.00%	0.00%	0.00%	0.300		is under suspension as per letter no CEIP-1/S2/225 Dated 20.02. 2019 issued by the Project Director. Work in Progress
40	41/1	Ayla Patakata UP Ayla Patakata UP	Ongoing	2.250	27.250 29.500	29.500 32.000	Resectioning Resectioning	LGED Road	NA NA	35,500 42,400	5,500			15.49% 31.84%	0.00%	14.25% 29.29%	0.300	0.200	Work in Progress Work in Progress
42	41/1	Ayla Patakata UP	Yet to Start	1.260	32.000	33.260	Resectioning	LGED Road	NA					0.00%	0.00%	0.00%			Yet to start
	41/1	Ayla Patakata UP	Yet to Start	0.140	33.260	33.400		LGED Road	NA					0.00%	0.00%	0.00%			is under suspension as per letter no CEIP-1/S2/225
43	41/1	Ayla Patakata UP	Yet to Start	0.171	33.400	33.571	Resectioning	No	NA	8,987				0.00%	0.00%	0.00%			Program for next year
3	-41	Ayla Fatakata UP	. Ct to start	5.171	33.400	33.571	Resectioning	.46	.44	5,267				0.00%	0.00%	0.00%			











	Polder	Location	Status of Work	Length (Km)	Starting Chainage (Km)	End Chainage (Km)	Type of Work (New/ Retd./ Resectioning)	LA Problem	LA - Current Status	Required Earthwork Quantity (Cum)	Completed Earthwork Quantity (Cum)	Required Dressing & Turfing (Sqm)	Completed Dressing and turfing (Sqm)	Completed Earthwork %	Completed Dressing and turfing %	Progress as of April 2021	Completed Length (km)	Partly Completed Length (km)	
44	43/2C	Suhari	Yet to Start	0.074	0.000	0.074	Resectioning	RHD Road	NA					0.00%	0.00%	0.00%			RHD Carpeting Road. Work is under suspension as per letter no CEIP-1/S2/225 Dated 20.02. 2019 issued by the Project Director.
45	43/2C	Bauria	Ongoing	0.851	0.074	0.925	Resectioning	Yes	Revised land plan under preparation	42,009	16,044	21,392	0	38.19%	0.00%	35.14%	0.325	0.000	Work in Progress
46	43/2C	Bauria	Ongoing	0.400	0.925	1.325	Resectioning	Yes	do	12,341	12,341	8,048	0	100.00%	0.00%	92.00%	0.400	0.000	Work in Progress
47	43/2C	Gabua	Ongoing	2.703	1.325	4.028	Resectioning	Yes	do	74,670	50,000	51,868		66.96%	0.00%	61.60%	1.400	0.900	Work in Progress
48	43/2C	Boro Gabua	Yet to Start	0.872	4.028	4.900	Resectioning	LGED Road	NA					0.00%	0.00%	0.00%			LGED Carpeting Road. Work is under suspension as per letter no CEIP-1/S2/225 Dated 20.02. 2019 issued by the Project Director.
49	43/2C	Boro Gabua	Ongoing	0.950	4.900	5.850	Resectioning	Yes	kevisea lana plan under	22,817	21,000	18,158	0	92.04%	0.00%	84.67%	0.950	0.000	Work in Progress
50	43/2C	Boro Gabua	Yet to Start	1.650	5.850	7.500	Resectioning	LGED Road	NA					0.00%	0.00%	0.00%			LGED Carpeting Road. Work is under suspension as per letter no CEIP-1/S2/225 Dated 20.02. 2019 issued by the Project Director.
51	43/2C	Goikhali	Ongoing	5.690	7.500	13.190	Resectioning	Yes	Revised land plan under preparation	124,952	80,500	111,806	21,500	64.42%	19.23%	60.81%	3.300	0.500	Work in Progress
52	43/2C	East Golkhali	Yet to Start	1.810	13.190	15.000	Resectioning	Yes	do					0.00%	0.00%	0.00%			Program for next year
53	43/2C	East Golkhali	Yet to Start	3.000	15.000	18.000	Retired	Yes	do					0.00%	0.00%	0.00%			Program for next year
54	43/2C	East Golkhali & Badar pur	Yet to Start	2.700	18.000	20.700	Resectioning	Yes	do					0.00%	0.00%	0.00%			Program for next year
55	43/2C	Suharinij Char	Ongoing	1.700	20.700	22.400	Resectioning	Yes	do	64,993	52,400	50,628		80.62%	0.00%	74.17%	1.380	0.040	Work in Progress
56	43/2C	Suharinij Char	Ongoing	1.600	22.400	24.000	Resectioning	Yes	do	73,766	22,000			29.82%	0.00%	27.44%	0.00	0.800	Work in Progress
57	43/2C	Suhari	Yet to Start	1.200	24.000	25.200	Resectioning	Yes	do					0.00%	0.00%	0.00%			Program for next year
58	43/2C	Suhari	Yet to Start	0.313	25.200	25.513	RHD Road	RHD Road	NA					0.00%	0.00%	0.00%			RHD Carpeting Road. Work is under suspension as per letter no CEIP-1/S2/225 Dated 20.02. 2019 issued by the Project Director.
59	47/2	Piarpur	Ongoing	2.100	0.000	2.100	Resectioning	No	NA	9,178	9,178	26,745	22,463	100.00%	83.99%	98.72%	2.100	0.000	Work in Progress
60	47/2	Piarpur	Ongoing	0.650	2.100	2.750	Retired	Yes	Possession received	34,813	8,500			24.42%	0.00%	22.46%	0.100	0.550	Work in Progress
61	47/2	Piarpur	Ongoing	3.400	2.750	6.150	Resectioning	No	NA	36,849	36,849	56,220	47,360	100.00%	84.24%	98.74%	3.400	0.000	Work in Progress
62	47/2	Kichikata	Ongoing	0.680	6.150	6.830	Retired	Yes	Possession received	31,378	30,750			98.00%	0.00%	90.16%	0.680	0.000	Work in Progress
63	47/2	Kichikata	Ongoing	6.220	6.830	13.050	Resectioning	No	NA	52,700	52,387	84,575	78,748	99.41%	93.11%	98.90%	6.183	0.037	Work in Progress
64	47/2	Thankhola	Ongoing	4.517	13.050	17.567	Resectioning	No	NA	48,526	48,525	60,057	50,765	100.00%	84.53%	98.76%	4.517	0.000	Work in Progress
65	48	Khajura	Ongoing	0.500	0.000	0.500	Resectioning	No	NA	3,950	2765		0	70.00%	0.00%	64.40%	0.00	0.500	Work in Progress
66	48	Tolatali, Chapali & Char Chapali	Yet to Start	15.634	0.500	16.134	Resectioning	LGED Road	NA				0	0.00%	0.00%	0.00%		0.000	LGED Carpeting Road. Work is under suspension as per letter no CEIP-1/S2/225 Dated 20.02. 2019 issued by the Project Director.
67	48	Char Chapali	Completed	0.316	16.134	16.450	Resectioning	No	NA NA	5,513	5,513	5,863	5,863	100.00%	100.00%	100.00%	0.316	0.000	Work is Completed
68	48	Ashakhali Ashakhali	Ongoing	0.685 0.865	16.450 17.135	17.135 18.000	Resectioning Resectioning	No No	NA NA	115,564 120,046	92,000	40,197 46,721	32,158 29,250	79.61% 89.97%	80.00% 62.61%	79.64% 87.78%	0.685	0.000	Work in Progress Work in Progress
	48	Ashakhali	Ongoing	3.000	18.000	21.000	Resectioning	No	NA NA	302,407	22,500			7.44%	0.00%	6.85%	0.000	0.200	Work in Progress
69	48	Ashakhali	Yet to Start	8.455	21.000	29.455	Resectioning	No	NA	921,014				0.00%	0.00%	0.00%			Program for next year
70	48	Kuakata Beach	Yet to Start	1.197	29.455	30.652	Resectioning	LGED Road	NA					0.00%	0.00%	0.00%			LGED Carpeting Road. Work is under suspension as per letter no CEIP-1/S2/225 Dated 20.02. 2019 issued by the Project Director.
71	48	Kuakata Beach	Ongoing	0.148	30.652	30.800	Resectioning	No	NA	7,392	5,174			69.99%	0.00%	64.40%	0.00	0.148	Work in Progress
72	48	Kuakata Beach	Ongoing	1.215	30.800	32.015	Resectioning	No	NA	40,658	39,570	10,520	4,100	97.32%	38.97%	92.66%	1.000	0.215	Work in Progress
73	48		Ongoing	2.285	32.015	34.300	Resectioning	No	NA	110,109	104,600			95.00%	0.00%	87.40%	1.00	1.285	Work in Progress
74 75	48 48		Completed	0.250	34.300	34.550	Resectioning	No	NA NA	25,871	25,871	2,820	2,820	100.00%	100.00%	100.00% 92.75%	0.250	0.000	Work is Completed
75 76	48		Ongoing	0.328 2.122	34.550 34.878	34.878 37.000	Resectioning Resectioning	No No	NA NA	23,428	23,000	3,231	980	98.17% 50.00%	30.33% 0.00%	92.75% 46.00%	0.250	1.000	Work in Progress Work in Progress
77	48		Ongoing	1.000	37.000	38.000	Resectioning	No	NA NA	12,694	8,251			65.00%	0.00%	59.80%	0.00	0.700	Work in Progress











Table 3-49: Channel Wise detailed Information for Construction of Drainage Channel for Package-2

#	Polder	Name of Khal	Status of Work	Length (Km)	Completed Length (km)	Required Quantity (Cum)	Achieved Quantity (Cum)	Status as of April 2021	Remarks
Package									
1	39/2C	Chokeydev Khal	Ongoing	5.500	1.220	36,491.00	12,000.00	22.18%	Work in Progress
2	39/2C	Pona Khal	Yet to Start	20.000	0.000	102,282.25		0.00%	Program for next year
3	39/2C	Bakshi Khal Br. 2	Ongoing	3.000	2.800	2,769.37	2,500.00	93.33%	Work in Progress
4	39/2C	Dasher Khal	Yet to Start	3.750	0.000	19,399.97		0.00%	Not yet started
5	39/2C	Juniher Khal	Completed	3.000	3.000	2,926.00	2,931.00	100.00%	Work Completed
6	39/2C	Teli Khali Khal	Completed	4.500	4.500	1,634.30	1,634.35	100.00%	Work Completed
7	39/2C	Chakluia Khal	Yet to Start	5.500	0.000	28,453.29		0.00%	Program for next year
8	39/2C	Hetalia Khal	Ongoing	3.500	3.450	10,108.00	8,978.00	98.57%	Work in Progress
9	39/2C	Nodmollar Khal	Completed	4.000	4.000	11,209.00	11,139.00	100.00%	Work Completed
10	39/2C	Dagrey Khal	Completed	2.000	2.000	27,552.00	27,552.00	100.00%	Work Completed
11	39/2C	Bauner Khal	Completed	2.480	2.480	-		100.00%	Cutting is nail.  This khal has already been
12	40/2	Mutainer Khal	Yet to Start	2.400	0.000	42,571.38		0.00%	excavated by BWDB (Coonected with DS-1)
13	40/2	Adhania Khal	Dropped	0.000	0.000	23,507.00		0.00%	Dropped
14	40/2	Nijladiamar Khal	Dropped	0.000	0.000	43,613.08		0.00%	Dropped
15	40/2	Ganpara Khal - 1	Dropped	0.000	0.000			0.00%	Dropped
16	40/2	Keoratala Khal	Completed	1.829	1.829	36,574.00	35,558.00	100.00%	Work completed (Connected with DS-6)
17	40/2	Charduani Khal	Dropped	0.000	0.000	73,031.75		0.00%	Dropped
18	40/2	Hoglapasha Khal	Dropped	0.000	0.000	57,367.59		0.00%	Dropped
19	40/2	Munshigonj Khal	Dropped	0.000	0.000	1,663.75		0.00%	Dropped
20	40/2	Maser Khal	Dropped	0.000	0.000	37,548.50		0.00%	Dropped
21	40/2	Kajibari Khal	Dropped	0.000	0.000	38,060.00		0.00%	Dropped
22	40/2	Boroitola Khal	Dropped	0.000	0.000	73,238.00		0.00%	Dropped
23	41/1	Lobongla Khal	Yet to Start	4.073	0.000	14,393.64		0.00%	This khal has already been excavated by BWDB (Connected with DS-1)
24	41/1	Shonakhali Khal	Dropped	0.000	0.000	17,187.50		0.00%	Dropped
25	41/1	Charakgasia Khal	Dropped	0.000	0.000	6,789.75		0.00%	Dropped
26	41/1	Charnalar Khal	Ongoing	1.260	1.110	18,345.00	16,323.00	88.10%	Work in progress (Connected
27	41/1	Burirchar Khal	Yet to Start	6.930	0.000	38,439.50	.,	0.00%	with DS-4) (Connected with DS-5)
28	41/1	Lobongla Khal Br. 1	Yet to Start	4.390	0.000	161,561.13		0.00%	As per approved shop drawing, the excavation quantity is only 5,301.00 Cum which is negligible in compared to length. So the existing section is enough compared to design section. No need re-excavation (Connected with DS-6).
29	41/1	Napit Khali Khal	Ongoing	1.813	1.713	23,564.00	21,848.00	94.48%	Work in progress. (Connected with DS-7)
30	41/1	Choto Lobongla Khal	Completed	4.667	1.338	26,171.00	26,171.00	100.00%	Length of Khal is 4.700Km. But from Km 1.338 to Km 4.700 already excavated by BWDB. (Connected with DS-8)
31	43/2C	Chadkokai Khal	Ongoing	2.540	2.200	65,370.00	55,400.00	86.61%	Work in Progress
32	43/2C	Jamaluddin Khal	Yet to Start	3.961	0.000	13,549.81		0.00%	Next year Program
33	43/2C	Mushir Khal - 01	Yet to Start	6.793	0.000	29,157.81		0.00%	Next year Program
34	43/2C	Mushir Khal	Ongoing	2.448	1.600	32,013.00	28,500.00	65.36%	Work in Progress
35	43/2C	Pollar Khal	Ongoing	2.264	1.200	41,624.00	21,000.00	53.00%	Work in Progress
36	43/2C	Rishir Khal	Ongoing	1.966	1.400	45,783.00	32,000.00	71.21%	Work in progress
37	43/2C	Taltola Khal	Completed	2.440	2.440	35,930.84	35,715.00	100.00%	Completed
38	43/2C	Golkhali Khal	Ongoing	5.669	3.350	59,517.00	52,100.00	59.09%	Work in Progress
39	47/2	Eidkhola Khal	Completed	0.676	0.676	8,019.00	8,019.00	100.00%	Completed
40	47/2	Kichikata Khal	Completed	1.700	1.700	13,607.00	13,607.00	100.00%	Completed
41	47/2	Dhankhola Khal	Completed	4.791	4.791	53,943.00	53,943.00	100.00%	Completed
42	47/2	Piarpur Khal	Completed	2.000	2.000	29,714.00	29,714.00	100.00%	Completed
43	48	Khanjurpara Khal	Completed	7.465	7.465	100,302.50	100,302.50	100.00%	Completed
44	48	Matiranga Khal	Completed	1.925	1.925	4,473.90	4,473.90	100.00%	Completed
45	48	Loxir Khal	Yet to Start	7.000	0.000	2,420.00		0.00%	Next year Program
46	48	Nayapara Khal - 1	Completed	4.250	4.250	31,796.00	31,796.00	100.00%	Completed
47	48	Tolatali Khal	Completed	5.723	5.723	97,230.00	96,853.22	100.00%	Completed
48	48	Charchapali Khal	Completed	2.472	2.472	26,483.00	26,483.00	100.00%	Completed
49	48	Kauarchar Khal	Completed	1.000	1.000	7,818.25	7,818.25	100.00%	Completed
50	48	Kalaipara Khal	Completed	0.350	0.350	9,547.58	9,547.58	100.00%	Completed
51	48	Goramkhula Khal	Completed	2.726	2.726	54,163.00	54,163.13	100.00%	Completed
52	48	Khalifar Khal	Dropped	0.000	0.000	6,924.50	-	0.00%	Dropped
53	48	Maither Khal	Dropped	0.000	0.000	4,983.00	-	0.00%	Dropped
		Total		154.751	76.708	1,366,907.515	828,069.93		

Royal HaskoningDHV





Page 69 of 107

Table 3-50: Detailed Information of Construction Status of Drainage Sluice for Package-2

#	Type of HS	Polder	Sluice Name	Dropped/ Not Dropped	LA Problem	LA - Current Status	Preparation cofferdam- excavation- dewatering	Foundation sand piling - Sheet Piles	Structure - Concreting Work	Installation CC block placing - Gate	Weighted % progress Apr 2021)	Remarks
Draina	ge Sluic	e										
1	DS	39/2C	DS-1	Yet to Start	Υ	Possession Received					0.00%	Next year program. Resettlement problem.
2	DS	39/2C	DS-2	Ongoing	Υ	Possession Received	100%	100%	80%		74.00%	Work in progress
3	DS	39/2C	DS-3	Yet to Start	Υ	Possession Received					0.00%	Program for the year 2020-2021
4	DS	39/2C	DS-4	Ongoing	Υ	Possession Received	100%	100%	75%		71.25%	Work in progress
5	DS	39/2C	DS-5	Yet to Start	Υ	Possession Received					0.00%	Program for the year 2020-2021
6	DS	39/2C	DS-6	Ongoing	Υ	Possession Received	100%	100%	45%		54.75%	Work in progress
7	DS	39/2C	DS-7	Completed	Ν	N/A	100%	100%	100%	100%	100.00%	Work is completed
8	DS	39/2C	DS-8	Ongoing	Υ	Possession Received	100%	100%	100%	45%	91.75%	Work in progress
9	DS	39/2C	DS-9	Yet to Start	Υ	Taka Deposited to DC					0.00%	Land problem issue has not yet been resolved
10	DS	39/2C	DS-10	Ongoing	Υ	Possession Received	100%	100%	98%	45%	90.65%	Work in progress
11	DS	39/2C	DS-11	Ongoing	Υ	Possession Received	100%	100%	99%		84.45%	Work in progress
12	DS	39/2C	DS-12	Ongoing	Ν	N/A	100%	100%	100%	90%	98.50%	Work in progress (Gate Installed)
13	DS	39/2C	DS-13	Ongoing	Υ	Possession Received	100%	100%	40%		52.00%	programfor the year 2020-2021
14	DS	40/2	DS-1	Ongoing	Ν	NA	100%	100%	95%		82.25%	Work in progress
15	DS	40/2	DS-2	Ongoing	Ν	NA	100%	100%	100%	90%	98.50%	Work in progress
16	DS	40/2	DS-3	Ongoing	Ν	Possession Received	100%	100%	100%	95%	99.25%	Work in progress
17	DS	40/2	DS-5	Ongoing	Ν	NA	100%	100%	100%	90%	98.50%	Work in progress
18	DS	40/2	DS-7	Yet to Start	Υ	Court case					0.00%	Due to court case work not yet started
19	DS	40/2	DS-7A	Ongoing	Υ	N/A	100%	100%	98%	40%	89.90%	Work in progress
20	DS	40/2	DS-8	Ongoing	Υ	Court case	100%	100%	40%		52.00%	Work in progress
21	DS	40/2	DS-9	Ongoing	Ν	Court case	100%	100%	75%		71.25%	Work in progress
22	DS	40/2	DS-10	Ongoing	Ν	NA	100%	100%	99%	40%	90.45%	Work in progress
23	DS	40/2	DS-10A	Yet to Start	Υ	Court case					0.00%	Due to court case work not yet started
23	DS	41/1	DS-1	Ongoing	Ν	Possession Received	100%	100%	100%	90%	98.50%	Work in progress
24	DS	41/1	DS-2	Yet to Start	Ν	NA					0.00%	programfor the year 2020-2021
25	DS	41/1	DS-3	Ongoing	Ν	NA	100%	100%	100%	95%	99.25%	Work in progress
26	DS	41/1	DS-4	Ongoing	Ν	NA	100%	100%	100%	50%	92.50%	Work in progress
27	DS	41/1	DS-5	Ongoing	Ν	NA	100%	100%	100%	90%	98.50%	Work in progress
28	DS	41/1	DS-6	Ongoing	Ν	NA	100%	100%	100%	90%	98.50%	Work in progress (Gate Installed)
29	DS	41/1	DS-7	Ongoing	Ν	NA	100%	100%	100%	95%	99.25%	Work in progress
30	DS	41/1	DS-8	Ongoing	Ν	NA	100%	100%	100%	95%	99.25%	Work in progress
31	DS	41/1	DS-9	Ongoing	Ν	NA	100%	100%	100%	90%	98.50%	Work in progress
32	DS	41/1	DS-10	Ongoing	Ν	NA	100%	100%	100%	90%	98.50%	Work in progress
33	DS	43/2C	DS-1	Ongoing	Ν	NA	100%	100%	97%	60%	92.35%	Work in progress
34	DS	43/2C	DS-2	Ongoing	Υ	Revised Land Plan under preparation	100%	100%	55%		60.25%	Work in progress
35	DS	43/2C	DS-3	Ongoing	Ν	NA	100%	100%	100%	80%	97.00%	Work in progress
36	DS	43/2C	DS-4	Ongoing	Ν	NA	100%	100%	98%	25%	87.65%	Work in progress
37	DS	43/2C	DS-5	Ongoing	Ν	NA	100%	100%	100%	97%	99.55%	Work in progress
38	DS	43/2C	DS-6	Yet to Start	Υ	Revised Land Plan under preparation					0.00%	Land & Resettlement issue has not yet been resolved
39	DS	43/2C	DS-7	Completed	Ν	NA	100%	100%	100%	100%	100.00%	Work completed
40	DS	43/2C	DS-8	Completed	Ν	NA	100%	100%	100%	100%	100.00%	Work completed
41	DS	47/2	DS-1	Ongoing	N	NA	100%	100%	100%	95%	99.25%	Work in progress
42	DS	47/2	DS-2	Ongoing	N	NA NA	100%	100%	100%	95%	99.25%	Work in progress
43	DS	47/2	DS-3	Ongoing	N	NA NA	100%	100%	100%	95%	99.25%	Work in progress
44	DS	47/2	DS-4	Ongoing	N	NA NA	100%	100%	100%	95%	99.25%	Work in progress
45	DS	48	DS-1		N	NA NA	100%	100%	100%	100%	100.00%	Work (in progress  Work Completed
	DS	48		Completed	N N	NA NA						•
46			DS-2/A	Ongoing			100%	100%	100%	95%	99.25%	Work in progress
47	DS	48	DS-3/2	Ongoing 	N	NA	100%	100%	100%	50%	92.50%	Work in progress
48	DS	48	DS-3/3	Ongoing	N	NA	100%	100%	100%	90%	98.50%	Work in progress
49	DS	48	DS-3/4	Ongoing	Ν	NA	100%	100%	100%	45%	91.75%	Work in progress
50	DS	48	DS-6	Ongoing	Υ	Taka Deposited to DC	100%	100%	100%	95%	99.25%	Work in progress









Table 3-51: Detailed Information of Construction Status of Flushing Sluice for Package-2

#	Type of HS	Polder	Sluice Name	Dropped/ Not Dropped	LA Problem	LA - Current Status	Preparation cofferdam- excavation- dewatering	Foundation sand piling - Sheet Piles	Structure - Concreting Work	Installation CC block placing - Gate	Weighted % progress Apr 2021)	Remarks
Flushin	g Sluic	:e					devotering				Apr Ecc.,	
1	FS	39/2C	FS-1	Yet to Start	Υ	Taka Deposited to DC					0%	Land problem issue has not yet been resolved
2	FS	39/2C	FS-2	Yet to Start	Y	do					0%	Land problem issue has not yet been resolved
3	FS	39/2C	FS-2/1	Yet to Start	Y	do					0%	Land problem issue has not yet been resolved
4	FS FS	39/2C 39/2C	FS-3 FS-5	Yet to Start Yet to Start	Y	do					0% 0%	Land problem issue has not yet been resolved  Land problem issue has not yet been resolved
6	FS	39/2C	FS-6	Yet to Start	Y	do					0%	Land problem issue has not yet been resolved
7	FS	39/2C	FS-6/1	Yet to Start	Y	do					0%	Land problem issue has not yet been resolved
8	FS	39/2C	FS-6/2	Yet to Start	Υ	do					0%	Land problem issue has not yet been resolved
9	FS	39/2C	FS-7	Yet to Start	Y	do					0%	Land problem issue has not yet been resolved
10	FS	39/2C	FS-8	Yet to Start	Y	do					0%	Land problem issue has not yet been resolved
11 12	FS FS	39/2C 39/2C	FS-9 FS-10	Yet to Start Yet to Start	Y	do					0% 0%	Land problem issue has not yet been resolved  Land problem issue has not yet been resolved
13	FS	39/2C	FS-11	Ongoing	Y	do	100%	100%	97%		83%	Work in progress
14	FS	39/2C	FS-12	Yet to Start	Y	do			0.70		0%	Land problem issue has not yet been resolved
15	FS	39/2C	FS-13	Yet to Start	Y	do					0%	Land problem issue has not yet been resolved
16	FS	39/2C	FS-14	Yet to Start	Y	do					0%	Land problem issue has not yet been resolved
17	FS	39/2C	FS-14/1	Yet to Start	Y	do					0%	Land problem issue has not yet been resolved
18 19	FS FS	39/2C 39/2C	FS-15 FS-16	Yet to Start Yet to Start	Y	do					0% 0%	Land problem issue has not yet been resolved  Land problem issue has not yet been resolved
20	FS FS	39/2C 39/2C	FS-16 FS-17	Yet to Start Yet to Start	Y	do					0%	Land problem issue has not yet been resolved  Land problem issue has not yet been resolved
21	FS	39/2C 39/2C	FS-17/1	Yet to Start	Y	do					0%	Land problem issue has not yet been resolved
22	FS	40/2	FS-1	Dropped							0.00%	Recommended for repair instead of replacement.
23	FS	40/2	FS-3	Dropped							0.00%	Recommended for demolished
24	FS	40/2	FS-4	Dropped		N14	4000/	40007	4000/	4000/	0.00%	Recommended for repair instead of replacement.
25 26	FS FS	40/2 40/2	FS-4/1 FS-8	Completed Vot to Start	N N	NA NA	100%	100%	100%	100%	100.00% 0.00%	Work is completed Next year Program
26	FS FS	40/2 40/2	FS-8 FS-9	Yet to Start Ongoing	N N	NA NA	100%	100%	100%	95%	99.25%	Work in progress
27	FS	40/2	FS-10	Ongoing	N	NA NA	100%	100%	100%	95%	99.25%	Work in progress
26	FS	40/2	FS-11	Yet to Start	N	NA					0.00%	Next year Program
28	FS	40/2	FS-13	Dropped							0.00%	Recommended for demolished
29	FS	40/2	Fs-14	Dropped							0.00%	Recommended for repair instead of replacement.
30	FS	40/2	FS-16	Ongoing	N	NA	100%	100%			30.00%	Work in progress
31	FS	40/2	FS-17	Dropped							0.00%	Recommended for dropped from program instead of replacement due to land problem.
32	FS	40/2	FS-20	Dropped							0.00%	Recommended for repair instead of replacement.
33	FS	41/1	FS-1	Ongoing	N	NA	100%	100%	100%	45%	91.75%	Work in progress
34	FS	41/1	FS-3	Ongoing	N	NA	100%	100%	100%	95%	99.25%	Work in progress
35	FS	41/1	FS-5	Ongoing	N	NA	100%	100%	100%	95%	99.25%	Work in progress
36	FS	41/1	FS-6	Ongoing	Y		100%	100%	100%	90%	98.50%	Work in progress
37	FS FS	41/1 41/1	FS-7	Yet to Start	Y	Possession Received	1000/	40,007	100%	050/	0.00% 99.25%	Land problem issue has not yet been resolved
38 39	FS	41/1	FS-8 FS-9	Ongoing Ongoing			100%	100%	100%	95% 95%	99.25%	Work in progress Work in progress
40	FS	41/1	FS-12	Dropped			10070	10070	10070	3370	0.00%	DS-8 is to be construction instead of FS-12.
41	FS	41/1	FS-15	Ongoing			100%	100%	100%	95%	99.25%	Work in progress
42	FS	41/1	FS-16	Dropped							0.00%	Recommended for repair instead of replacement.
43	FS	41/1	FS-21	Dropped	Y						0%	Shifiting to repair of Flushing Sluice
44 45	FS FS	41/1 41/1	FS-22 FS-23	Dropped Dropped	Y						0% 0%	Shifiting to repair of Flushing Sluice Shifiting to repair of Flushing Sluice
46	FS	41/1	FS-24	Yet to Start	Y						0.00%	Re-Settlement problem
47	FS	41/1	FS-25	Ongoing	N	NA	100%	100%	50%		57.50%	Work in progress
48	FS	41/1	FS-28	Ongoing	Υ		100%	100%	100%		85.00%	Work in progress
49	FS	43/2C	FS-1	Yet to Start							0.00%	Program for next dry season
50 51	FS	43/2C	FS-1A	Ongoing	Y		100%	100%	99%	85%	97.20%	Work in progress
51	FS	43/2C	FS-2	Dropped							0.00%	Recommended for repair instead of replacement.  Recommended for demolish instead of
52	FS	43/2C	FS-3	Dropped							0.00%	replacement as per local resident.
53	FS	43/2C	FS-7	Dropped							0.00%	Recommended for repair instead of replacement.
54	FS	43/2C	FS-8	Ongoing	Υ	NA	100%	100%	100%	70%	95.50%	Work in progress
55	FS	43/2C	FS-9	Dropped							0.00%	Recommended for repair instead of replacement.
56 57	FS FS	43/2C 43/2C	FS-10 FS-12	Ongoing  Yet to Start	Y	N/A Revised Land Plan under	100%	100%	100%	70%	95.50% 0.00%	Work in progress Program for next year
58	FS	43/2C	FS-13	Yet to Start	N	preparation NA					0.00%	Program for next year
59	FS	43/2C	FS-14	Dropped							0.00%	Recommended for repair instead of replacement.
60	FS	43/2C	FS-15	Dropped							0.00%	Recommended for repair instead of replacement.
61 62	FS FS	43/2C 43/2C	FS-16 FS-17	Dropped Dropped							0.00% 0.00%	Recommended for repair instead of replacement.  DS-7 is to be construction instead of FS-17
63	FS	43/2C 43/2C	FS-18	Completed	N	NA	100%	100%	100%	100%	100.00%	Work is completed
64	FS	47/2	FS-1	Ongoing	N	NA NA	100%	100%	100%	90%	98.50%	Work is completed  Work in progress
65	FS	47/2	FS-2	Dropped							0.00%	Recommended for repair instead of replacement.
66	FS	47/2	FS-3	Dropped							0.00%	Recommended for demolish.
67	FS	47/2	FS-6	Ongoing	N	NA	100%	100%	100%	90%	98.50%	Work in progress
68	FS	47/2	FS-7	Ongoing	N	NA	100%	100%	100%	95%	99.25%	Work in progress
		48	FS-1	Ongoing	N	NA	100%	100%	100%	90%	98.50%	Work in progress
69 70	FS FS	48	FS-3	Ongoing	N	NA	100%	100%	100%	50%	92.50%	Work in progress









Table 3-52: Detailed Information of Repair of Drainage & Flushing Sluice for Package-2

#	Type of HS	Package	Polder	Sluice Name	Status (Dropped/ Not Dropped)	LA Problem	LA - Current Status	Preparation cofferdam- excavation- dewatering	Foundatio n sand piling - Sheet Piles	Structure - Concreting Work	Installation CC block placing - Gate	Weighted % progress Apr 2021)	Remarks
Drai	nage Slu	ice											
3	DS	2	40/2	DS-1	Yet to Start	N	NA					0.00%	Dropped -DS-1
4	DS	2	40/2	DS-4	Yet to Start	N	NA	1000/	1000/	0.50/	F 00/	0.00%	Program for current year
5	DS DS	2	40/2 48	DS-6 DS-3/1	Ongoing Yet to Start	N N	NA NA	100%	100%	95%	50%	89.75% 0.00%	Work in progress Program for current year
7	DS	2	48	DS-4	Yet to Start	Y	1471					0.00%	Resettlement issue has not yet been resolved
8	DS	2	48		Ongoing		NIA	1000/	1000/	1000/	250/		Work in progress
	hing Slui		48	DS-5	Ongoing	N	NA	100%	100%	100%	25%	88.75%	work in progress
1	FS	2	40/2	FS-1	Yet to Start							0.00%	Next year Program
2	FS	2	40/2	FS-2	Ongoing	N	NA	100%	100%	95%		82.25%	Work in progress
3	FS	2	40/2	FS-4	Ongoing	N	NA	100%	100%	90%	50%	87.00%	Work in progress
4	FS	2	40/2	FS-6	Ongoing	N	NA	100%	100%	100%		85.00%	Work in progress
5	FS	2	40/2	FS-6/1	Yet to Start							0.00%	Next year Program
6	FS	2	40/2	FS-12	Yet to Start							0.00%	Next year Program
7	FS	2	40/2	FS-14	Yet to Start	N	NA					0.00%	Shop drawing is under process of approval
8	FS	2	40/2	FS-16	Dropped							0.00%	Dropped FS-16
9	FS	2	40/2	FS-18	Yet to Start	N	NA					0.00%	Shop drawing is under process of approval
10	FS	2	40/2	FS-19	Ongoing	N	NA	100%	100%	100%	50%	92.50%	Work in progress
11	FS	2	40/2	FS-20	Yet to Start							0.00%	Next year Program
12	FS	2	40/2	FS-22	Yet to Start							0.00%	Next year Program
13	FS	2	41/1	FS-2	Completed	N	NA	100%	100%	100%	100%	100.00%	Work completed
14	FS	2	41/1	FS-4	Ongoing			100%	100%		50%	37.50%	Work in progress
15	FS	2	41/1	FS-5	Dropped							0.00%	Dropped FS-5
16	FS	2	41/1	FS-11	Yet to Start							0.00%	Next year Program
17	FS	2	41/1	FS-13	Yet to Start							0.00%	Next year Program
18	FS	2	41/1	FS-16	Ongoing			100%	100%		50%	37.50%	Work in progress
19	FS	2	41/1	FS-18	Ongoing	N	NA	100%	100%	100%		85.00%	Work in progress
20	FS	2	41/1	FS-19	Yet to Start	N	NA					0.00%	Shop drawing is under process of approval
21	FS	2	41/1	FS-21	Ongoing			100%	100%	100%		85.00%	Work in progress
22	FS	2	41/1	FS-22	Ongoing			100%	100%	100%	40%	91.00%	Work in progress
23	FS	2	41/1	FS-23	Ongoing	N	NA	100%	100%	100%	50%	92.50%	Work in progress
24	FS	2	41/1	FS-30	Yet to Start	N	NA					0.00%	Next year Program
25	FS	2	41/1	FS-29	Yet to Start							0.00%	Next year Program
26	FS	2	43/2C	FS-2	Yet to Start							0.00%	Next year Program
27	FS	2	43/2C	FS-6	Ongoing			100%	100%	100%		85.00%	Work in progress
28	FS	2	43/2C	FS-7	Ongoing			100%	100%	100%	50%	92.50%	Work in progress
29	FS	2	43/2C	FS-9	Yet to Start							0.00%	Next year Program
30	FS	2	43/2C	FS-14	Ongoing			100%	100%	100%	50%	92.50%	Work in progress
31	FS	2	43/2C	FS-15	Ongoing			100%	100%	100%	50%	92.50%	Work in progress
32	FS	2	43/2C	FS-16	Yet to Start							0.00%	Next year Program
33	FS	2	47/2	FS-2	Ongoing			100%	100%	100%	50%	92.50%	Work in progress
34	FS	2	47/2	FS-4	Ongoing			100%	100%	100%	50%	92.50%	Work in progress

Table 3-53: Detailed Information for Slope Protection Work for Package-2

	Polder #	Length (Km)	LA Problem	LA - Current Status	Status of Work	Starting Chainage (Km)	End Chainage (Km)	Mobilization	Production of CC Blocks	Placing of CC block	Other related work	Completed Length (km)		Remarks
Package 2								3%	77%	9%	11%			
1	39/2C	4.000	N	Possession received	Yet to Started	24.000	51.000					0.000	0.00%	Embankment Construction not done
2	40/2	0.400	N	Possession received	Completed	1.240	1.640	100%	100%	100%	100%	0.400	100.00%	Work completed
3	40/2	0.129	N	Possession received	Yet to Started	12.871	13.000					0.000	0.00%	Embankment Construction is in progress
4	40/2	0.393	N	Possession received	Ongoing	13.184	13.577	100%	40%	15%	20%	0.000	37.35%	Partially done 393 m & work in progress
5	40/2	0.215	N	Possession received	Ongoing	13.745	13.960	90%	70%	50%	50%	0.000	66.60%	Patially done 215 meter & work in Progress
6	43/2C	0.078	Υ	Proposal under Preparation	Yet to Started	19.885	19.963					0.000	0.00%	Embankment Construction not yet done
7	43/2C	0.090	Υ	Proposal under Preparation	Yet to Started	19.680	19.770					0.000	0.00%	Embankment Construction not yet done
8	43/2C	0.093	Υ	Proposal under Preparation	Yet to Started	19.460	19.553					0.000	0.00%	Embankment Construction not done
9	48	1.215	N	NA	Ongoing	30.800	32.015	100%	70%	57%	80%	0.650	70.83%	Work in progress. Partial work done for length of 300metre.
12	48	2.285	N	NA	Yet to Started	32.015	34.300					0.000	0.00%	Earth work in embk. is in progress
13	48	0.578	N	NA	Ongoing	34.300	34.878	100%	100%	100%	80%	0.350	97.80%	Work in progress. Partial work done for length of 150 metre.
	Total	9.476										1.400		









Table 3-54: Detailed Information Bank Protection Work for Package-2

#	Polder	Length (Km)	Status of Work	Starting Chainage (Km)	End Chainage (Km)	Mobilization	Production of CC Blocks	Placing of CC block	Other related work	Completed Length (km)		Remarks
Package 2						3%	85%	9%	3%			
1	39/2C	1.000	Ongoing	42.600	43.600	100%	100%	100%	50%	1.000	98.50%	Work in progress. 850 meter pitching completed
2	39/2C	2.500	Ongoing	51.500	54.000	100%	100%	75%	50%	2.380	96.25%	Work in progress. 1700 meter pitching completed
3	39/2C	0.287	Yet to Start	54.000	54.287					0.000	0.00%	Next year program
4	41/1	0.215	Yet to Start	5.030	5.245					0.000	0.00%	Next year program
5	41/1	0.459	Ongoing	13.230	13.689	100%	100%	75%	70%	0.390	96.85%	Work in progress. Placing work completed 390 meter.
6	43/2C	0.540	Ongoing	13.400	13.940	50%	35%	0%	30%	0.030	32.15%	Work in progress
7	47/2	0.045	Yet to Start	6.105	6.150					0.000	0.00%	Next year program
8	47/2	0.560	Ongoing	6.150	6.710	100%	100%	54%	70%	0.560	94.96%	Work in progress
9	47/2	0.085	Yet to Start	6.710	6.795					0.000	0.00%	Next year program
	Total	5.691								4.360		

Table 3-55: Detailed Information Construction of Closure Dam for Package-2

#	Sluice Closure	Polder	Foundation Construction of the Closure	Closing of the Closure	Final protection of the Closure	Weighted % progress, 30 April 2021	LA Problem	LA - Current Status	Remarks
Clo	sure Dam Cons	truction	25%	20%	55%				
1	Pona upper kha	39/2C				0%	N	NA	Next year Program after completion of adjacent sluice
2	Pona lower khal	39/2C				0%	N	NA	Next year Program after completion of adjacent sluice
3	Junia khal	39/2C	100%	100%	80%	89%	N	NA	Work in Progress
4	Telikhali Khal	39/2C				0%	N	NA	Next year Program after completion of adjacent sluice
5	Bamuner Khal	39/2C				0%	N	NA	Next year Program after completion of adjacent sluice
6	Darulhuda Khal	39/2C				0%	N	NA	Next year Program after completion of adjacent sluice
7	Hetalia Khal	39/2C				0%	N	NA	Next year Program after completion of adjacent sluice
8	Nadmula Khal	39/2C				0%	N	NA	Next year Program after completion of adjacent sluice

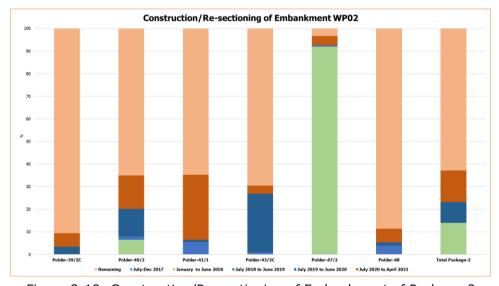


Figure 3-19: Construction/Re-sectioning of Embankment of Package-2

Dev Con Leading Today for Tomorrow







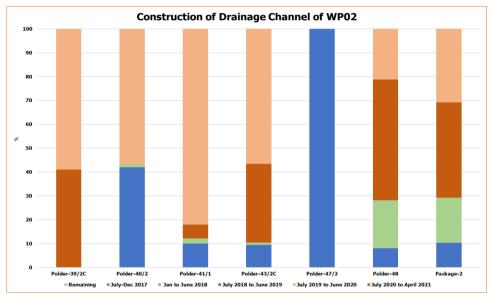


Figure 3-20: Construction of Drainage Channel of Package-2

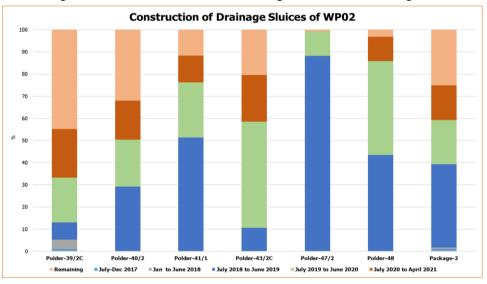


Figure 3-21: Construction of Drainage Sluice of Package-2

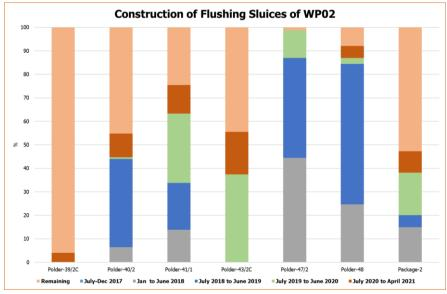


Figure 3-22: Construction of Flushing Sluice of Package-2

Dev Con





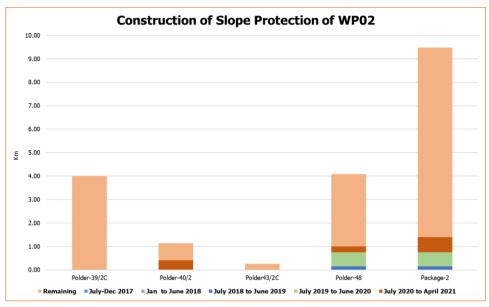


Figure 3-23: Construction of Slope Protection of Package-2

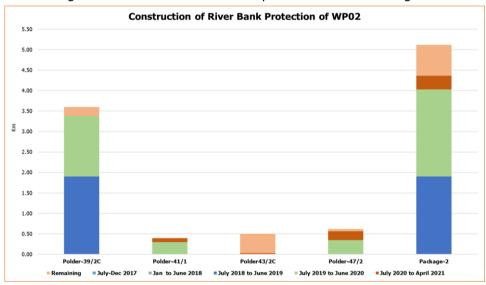


Figure 3-24: Construction of River Bank Protection of Package-2

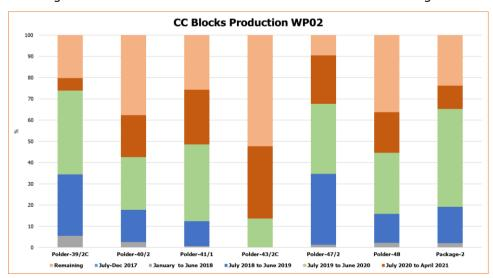


Figure 3-25: CC Blocks Production of Package-2

Dev Con







Page 75 of 107

Table 3-56: CC Blocks Production as on April, 2021

	Polder	Quantity as per Zero Cost	Cumulative Total	Production during March 2021							Cumulative Total
S.N.	Number	Variation (Upto VO No. 01	as of 28 Feb, 2021	40x40x40 (No)	40x40x20 (No)	30x30x30 (No)	40x40x30 (No)	60x60x40 (No)	60x60x60 (No)	Total (No)	as of 31 Mar, 2021
1	39/2C	5,328,276	4,206,573	0	0	0	0	0	0	0	4,206,573
2	40/2	429,969	227,339	0	2,537	1,633	27053	0	0	31,223	258,562
3	41/1	590,650	382,639	23,000	0	3,109	4,222	0	0	30,331	412,970
4	43/2C	435,342	113,234	50,468	1,217	3,743	0	0	0	55,428	168,662
5	47/2	482,227	434,713	0	0	0	0	0	0	0	434,713
6	48	539,493	312,975	0	402	0	10503	9072	1878	21,855	334,830
	Total =	7,805,957	5,677,473	73,468	4,156	8,485	41,778	9,072	1,878	138,837	5,816,310

#### 3.5.3 **Deployment List of Contractor Personnel**

The Contractor has established their site offices at Bhandaria, Kalapara, Barguna, Patharghata and their field head quarter at Patuakhali. The deployment list of Contractor staff is appended below in Table 3-57.

Table 3-57: Contractor Staffs available in Package-2

Sl. No.	Description	Total Nos.	Dhaka	Patuakhali	39/2C	40/2	41/1	43/2C	47/2	48
1	Management	14	2	0	4	2	1	2	1	2
2	Technical Staff	59	0	0	2	35	3	18	0	1
3	Admin/Support	12	0	0	4	3	2	2	0	1
4	Operator/Driver	133	2	2	25	30	18	23	3	30
5	Skilled Labor	299	1	3	50	60	65	65	5	50
6	Unskilled Labor	616	1	1	95	118	131	140	20	110
	Total=	1133	6	6	180	248	220	250	29	194

#### 3.5.4 **Equipment mobilization**

The site works of Package-2 are going on with sufficient machineries and equipment. Mobilisation List of Equipment for Package-2 are reflected in Table 3-58 below.

Table 3-58: Mobilisation List of Equipment for Package-2

SI. No.	Description	Polder 39/2C	Polder 40/2	Polder 41/1	Polder 43/2C	Polder 47/2	Polder 48	Total
1	Excavator	24	22	10	20	3	18	97
2	Bull Dozer	2	3	1	1		4	11
3	Dump Truck	8	24	13	13	2	32	92
4	Tractor		41	9	4			45
5	Pay Loader	5	2	3	4	1	4	19
6	Vibratory Roller	3	1	1			1	6
7	Generator	8	5	7	8	2	8	38
8	Vibro Hammer for Sheet Piling	1	1	2	1		1	6
9	Concrete Batching Plant	4	1				3	8
10	Concrete Transit Mixer	1	5	4	7	9	8	34
11	Concrete Pump and CC block making machine	5	1	1			1	8
12	Flat top barge / pontoon for dumping Hard Rock /C.C.Block	2		1		1		4

Progress Report No. 72 - April 2021

Dev Con Leading Teday for Temerrow HaskoningDHV







SI. No.	Description	Polder 39/2C	Polder 40/2	Polder 41/1	Polder 43/2C	Polder 47/2	Polder 48	Total
13	Positioning system for monitoring placing of hard materials and equipment for placing of blocks	3		3				6
14	Tug boat	3		1		1		5
15	Long boom Crane	1					1	2
16	Double drum power driven mooring winches	1						1
17	Roller	1						1
18	Hand operated soil compactor		5	3	1		2	11
19	Concrete mixer machine with appropriate size of hopper	5	12	12	14	9	7	59
20	Concrete vibrator machine			12	12	9	16	49
21	Generator for site electrification	1	6	1	1	1	3	13
22	Power pump	4	13	10	4		64	95
23	Water pump	54	22	43	27	9	10	165
24	Sand Piling Equipment	2		4	4			10
25	Water Sprinkler	1	1	1	1		1	5
26	DGPS						1	1
27	Total Station	1						1
28	RTK-GPS Base,Rover and Data logger(TCU/TSC-3)with software	2	2	1	2	2	1	10
	Sub-Total	142	167	134	124	49	186	802



Figure 3-26: Bank Protection with Pitching Works (Polder 39/2C)



Figure 3-27: Ongoing Slope Protection Works (Polder 40/2), Barguna









Figure 3-28: Ongoing DS-3 In Polder-43/2C



Figure 3-29: Retired embankment from Km 6+150 to Km 6+830 in Polder-47/2



Figure 3-30: Slope Protection work For KM 30+800 to Km 31+450 in Polder-48



Figure 3-31: Dumping the CC block work at km6+150 to km 6+710 in Polder-47/2

# 3.5.5 Plans for execution of works please replace the above figure by a new good one either by D/S or F/S

Program for Month of May, 2021

Polder 39/2C:

CC Block Manufacturing Yard1: (A) Nadmulla

No program

CC Block Manufacturing Yard2: (A2) Charkhali

To manufacture monthly scheduled of 20,000 Nos. blocks (40x40x30 cm)

CC block manufacturing yard 3: (B) Telikhali

To manufactured monthly schedule of 20,000 nos. (40x40x40)

## **Other Construction Activities**

- Construction of approach dyke of DS-8, 10, 11 & DS-12;
- Start the construction work of FS-13, 15 & DS-9;
- Start of dumping work & end termination work at Telekhali & Charkhali;
- To Progress the construction of embankment work;
- Speed up the manufacturing of CC blocks.
- To Progress the work of DS-2, 4, 6, 13 & FS-11;
- To close the river closure near DS-12.

## Polder 40/2:

- Construction of approach dyke of FS-4/1, FS-9, FS-10, DS-4/5, DS-7A, DS-10;
- Installation of gate in FS-9, FS-10, DS-10 & DS-7A;
- To continue the manufacture CC Blocks;











- To progress the re-sectioning work of embankment;
- To progress the slope Protection work from Km 13.7450 to Km 13.960 & other location;
- To progress the construction work of DS-1, 8 & 9;
- To start the construction work of DS-7 & 10A;

### Polder-41/1:

- To continue manufacturing of CC Blocks at Gulbunia & other sluices locations;
- Construction of approach dyke of DS-1, DS-5, DS-7, DS-8, DS-9, FS-1, FS-3 & FS-8.
- Construction of approach dyke & opening of diversion channel of DS-6, FS-9 & FS-15;
- To progress with the works of DS-4, DS-10, FS-25 & FS-28;
- To progress the construction/re-sectioning work of embankment.
- To re-start the dumping work at Gulbunia site.

## Polder 43/2C

- To engaged more equipment & manpower for the re-sectioning work of embankment;
- Make progress with the construction work of FS-1 (A), DS-1, DS-2, & DS-4;
- Construction of approach dyke in DS-3, DS-5, FS-8, FS-10.
- To progress the manufacturing of CC blocks for river bank protection work;
- To Progress the repair works of flushing sluices;
- To continue the dumping work km 13.940.

## Polder-47/2

- Bring the gates in operation in DS-1, DS-2, DS-3, DS-4, FS-1, FS-6 & FS-7 with opening of diversion channel.
- To progress the construction work of retire embankment
- To complete the repair work of FS-2 & 4.
- To progress & complete the river bank protection works.

## Polder-48:

- To increase the production rate of manufacturing CC Blocks:
- Make substantial progress with the slope protection work of sea dyke at Kuakata Beach
- Install gates in DS-3/2, DS-3/4, FS-1, FS-3 & FS-4 & placing of CC blocks in apron with other works;
- Make progress with the work of DS-2A, DS-3/3 & DS-6 to complete in all respect;
- Complete the repair work of Drainage Sluice DS-5.
- Make progress the re-sectioning works of embankment.

Other structures and embankment works are planned to be started very soon. Site activities on all structures will go through first, second, third and fourth dry season. The majority of the sites works are scheduled during these four main dry seasons.

#### 3.5.6 Construction of Regional Office Building at Patuakhali, Kalapara and Pathorghata,

Regional Office Building at Patuakhali: Contractor prepared a detailed design of the Regional Office Building at Patuakhali which was submitted to Project Director, CEIP-1, PMU, and was approved. Approved detailed design was sent to the contractor to start the building at Patuakhali. The contractor started the work on 17 April 2019 and building work is in progress. The overall progress is about 92%.

Vertical Extension of BWDB's Existing Office Building at Kalapara, Patuakhali: The Building has been completed and handed over to the competent authority.











Rest house Re-construction at Pathorghata, Barguna: Re-construction work of Rest House at Pathorghata has been dropped as per decision of the employer and the money saved will be used to construct the Office Building cum Rest House at Bhandaria, Pirojpur District. The variation order for the construction of the Office Building cum Rest House at Bhandaria is in process.

Boundary Wall at Pathorghata BWDB Colony: The boundary wall has been 100% completed.

Laboratory Building at Patuakhali: The building has been completed and handed over.

## **Emergency works in different Polders**

The Summary as well as the Details of the emergency works in different Polders are reflected in the following tables as below.

Table 3-59: Summary of Emergency works under the head of "Environmental Mitigation Works"

SI. No.	Name of Polder	Total Length	Total Cost Estimate (BDT)
01	Polder-39/2C	0.177	1,666,992.00
02	Polder-40/2	0.35	2,795,174.46
03	Polder-41/1	0.0509	560,125.89
04	Polder-43/2C	0	0.00
05	Polder-47/2	0.848	6,872,990.26
06	Polder-48	0	0.00
	Total =	1.426	11,895,283

Total available budget as per Contract is BDT: 12,000,000.00

Table 3-60: Summary of Emergency works under the head of "Physical & Price Contingency"

SI. No.	Name of Polder	Total Length	Total Cost Estimate (BDT)
01	Polder-39/2C	0.379	3,489,400
02	Polder-40/2	0	0
03	Polder-41/1	0	0
04	Polder-43/2C	0.185	2,190,292
05	Polder-47/2	0.708	3,228,320
06	Polder-48	0.508	12,359,617
	Total =	1.780	21,267,629.59

Total budget available for Physical & Price Contingency as per Contract is 500,000,000.00

HaskoningDHV





CEIP-1

Table 3-61: Detailed of Emergency Works under the head of "Provisional Sum"

SI. No.	Polder No.	Chainage From	Chainage To	Length (Km)	Name of location	Engineer Approved Date	Estimated Cost in BDT	Remarks	Year
1.	Polder-41/1	5.139	5.190	0.051	Burir Char Barguna	22-Aug-17	560,125.89	Environmental Mitigation Work (Specified Provisional Sum)	FY 2017-18
2.	Polder-47/2	6.168	6.618	0.450	Kalapara	2-Oct-17	1,454,046.70	Environmental Mitigation Work (Specified Provisional Sum)	FY 2017-18
3.	Polder-47/2	6.635	6.660	0.025	Kalapara	2-Oct-17	154,515.16	Environmental Mitigation Work (Specified Provisional Sum)	FY 2017-18
4.	Polder-40/2	12.920	12.989	0.069	Tafalbaria Pathorghata	14-Nov-17	2,795,174.46	Environmental Mitigation Work (Specified Provisional Sum)	FY 2017-18
5.	Polder-40/2	13.215	13.411	0.196	Amount 27,95,174.46	14-Nov-17		Environmental Mitigation Work (Specified Provisional Sum)	FY 2017-18
6.	Polder-40/2	13.992	14.077	0.085	Amount 27,95,174.46	14-Nov-17		Environmental Mitigation Work (Specified Provisional Sum)	FY 2017-18
7.	Polder-39/2C	54.195	54.372	0.177	Nadmulla	16-May-18	1,666,992.00	Environmental Mitigation Work (Specified Provisional Sum)	FY 2017-18
8.	Polder-47/2	6.453	6.478	0.025	Kalapara	15-Jul-18	168,575.92	Environmental Mitigation Work (Specified Provisional Sum)	FY 2017-18
9.	Polder-47/2	31.28	31.408	0.128	Kalapara	15-Jul-18	1,418,282.41	Environmental Mitigation Work (Specified Provisional Sum)	FY 2017-18
10.	Polder-47/2	34.305	34.525	0.220	Kalapara	15-Jul-18	3,677,570.07	Environmental Mitigation Work (Specified Provisional Sum)	FY 2017-18
			Total	1.426			11,895,282.61		







Table 3-62: Detailed of Emergency Works under the head of "Physical & Price Contingency"

SI. No.	Polder No.	Chainage From	Chainage To	Length (Km)	Name of location	Engineer Approved Date	Estimated Cost in BDT	Remarks	Year
1	Polder-39/2C	0.275	0.440	0.165	Bhandaria, Bamuner Khal	24-Mar-18	1,677,973.00	Physical and Price Contingency	FY 2017-18
3	Polder-39/2C	54.512	54.600	0.088	Nadmulla	9-Sep-19	775,917.00	Physical and Price Contingency	FY 2019-20
4	Polder-39/2C	54.608	54.678	0.070	Nadmulla	9-Sep-19	616,858.00	Physical and Price Contingency	FY 2019-20
5	Polder-39/2C	54.010	54.066	0.056	Nadmulla	29-11-20	418,652.35	Physical and Price Contingency	FY 2019-20
1	Polder-43/2C	19.449	19.509	0.060	Kalapara	09-May-20	2,190,291.84	Physical and Price Contingency	FY 2019-20
2	Polder-43/2C	19.646	19.771	0.125	Kalapara	10-May-20		Physical and Price Contingency	FY 2019-20
2	Polder-47/2	6.300	6.375	0.075	Kalapara	01-Aug-18	555,379.53	Physical and Price Contingency	FY 2017-18
3	Polder-47/2	6.550	6.592	0.042	Kalapara	01-Aug-18	290,209.45	Physical and Price Contingency	FY 2017-18
4	Polder-47/2	6.670	6.692	0.022	Kalapara	01-Aug-18	109,704.67	Physical and Price Contingency	FY 2017-18
5	Polder-47/2	6.710	6.727	0.017	Kalapara	01-Aug-18	103,196.95	Physical and Price Contingency	FY 2017-18
6	Polder-47/2	6.265	6.745	0.480	Kalapara	09-May-20	1,870,572.37	Physical and Price Contingency	FY 2019-20
7	Polder-47/2	2.545	2.617	0.072	Pairpur	10-May-20	299,257.47	Physical and Price Contingency	FY 2020-21
6	Polder-48	31.060	31.220	0.160	Kuakata	08-Apr-19	2,414,561.67	Physical and Price Contingency	FY 2017-18
7	Polder-48	31.280	31.408	0.128	Kuakata	29-Jul-18	1,840,849.69	Physical and Price Contingency	FY 2018-19
8	Polder-48	34.305	34.525	0.220	Kuakata	08-Jun-18	8,104,205.60	Physical and Price Contingency	FY 2018-19
Total				1.780			21,267,629.59		

Page 82 of 107

Royal
HaskoningDHV
Enhancing Society Together

Leading Today for Tomorrow

#### 3.5.8 Finance (Invoices) Contractor Package-2

- IPC-01 of Contractor Package-2 concerned the first instalment of the 5% Advanced payment and was paid on 28 June 2017;
- IPC-02 concerned the second instalment of the 5% Advanced payment which was recommended by the Engineer and was paid by the Employer on June 2018;
- **IPC-3** was recommended by the Engineer and paid by the Employer on 20 June 2018;
- IPC-4 was submitted to the Employer on 29th October 2018 by the Engineer with recommendation for payment and paid by the Employer on 19 December 2018;
- IPC-5 was submitted to the Engineer on 27 December 2019 and it was sent by the Engineer to the Employer on 10 January 2019 with recommendation for payment and paid by the Employer on 30 January 2019;
- IPC-6 was submitted to the Engineer on 28 February 2019 and the IPC was sent by the Engineer to the Employer on 14 March 2019 with recommendation for payment and paid by the Employer on 28 March 2019;
- IPC-7 has been submitted to the Engineer on 28 April 2019 and the IPC was sent by the Engineer to the Employer on 05 May 2019 with recommendation for payment and paid by the Employer on 22 May 2019;
- IPC-8 has been submitted to the Engineer on 25 June 2019 and the IPC was sent by the Engineer to the Employer on 27 June 2019 with recommendation for payment and paid by the Employer on 27 June 2019:
- IPC-9 has been submitted to the Engineer on 29 June 2019 and the IPC was sent by the Engineer to the Employer on 30 June 2019 with recommendation for payment and paid by the Employer on 30 June 2019;
- IPC-10 has been submitted to the Engineer on 22 October 2019 and the IPC was sent by the Engineer to the Employer on 05 November 2019 with recommendation for payment and paid by the Employer on 22 December 2019;
- **IPC-11** has been submitted to the Engineer on 04 February 2020 and the IPC was sent by the Engineer to the Employer on 06 February 2020 with recommendation for payment and paid by the Employer on 19 February 2020;
- IPC-12 has been submitted to the Engineer on 04 March 2020 and the IPC was sent by the Engineer to the Employer on 07 March 2020 with recommendation for payment and paid by the Employer on 24 March 2020;
- IPC-13 has been submitted to the Engineer on 25 April 2020 and the IPC was sent by the Engineer to the Employer on 18 May 2020 with recommendation for payment;
- IPC-14 has been submitted to the Engineer on 28 June 2020 and the IPC was sent by the Engineer to the Employer on 30 June, 2020 with recommendation for payment and paid by the Employer on 30 June, 2020.
- IPC-15 has been submitted to the Engineer on 14 March 2021 and the IPC was sent by the Engineer to the Employer on 22 March, 2021 with recommendation for payment.







CEIP-1

#### 3.5.9 **Contract Modifications**

The variation order for the construction of the Office Building cum Rest House at Bhandaria has been prepared following the instructions of the Project Director and submitted to PMU vide Engineer's Ref. No. RDCOR BC5883-100 L002586 JHL MAR dated; 28th May, 2020. The Engineer has not yet received any instruction in this respect from the Project Director, CEIP-1.

The Contractor was requested to submit an Updated Revised Work Program considering the Completion date of the Contract is 30<sup>th</sup> June, 2022 receiving a verbal consent from the Competent Authority. Accordingly, the Contractor submitted an Updated Revised Work Program and that was reviewed by the Engineer and submitted to the PMU vide Consultant's letter No. RDCOR BC5883-100 L002900 JHL MAR dated: 20th January, 2021. The Contractor submitted the S-curve based on the Revised Updated Work Program and that has been reviewed by the Consultants and incorporated in the Monthly Progress Report of April, 2021.

The Contractor submitted a Claim for Extension of Time and the Claim was evaluated by the Engineer and the Claim evaluation report was submitted to PMU vide Engineer's Ref. No. RDCOR\_BC5883-100\_L002759\_JHL\_MAR dated; 25th October, 2020. The submitted evaluation report was reviewed by the PMU and provided some observations on the report. Accordingly, the report was corrected and submitted to the PMU vide Engineer's letter no. RDCOR\_BC5883-100\_L002844\_JHL\_MAR dated: 27th December, 2020. The Employer informed that the notice for formal Extension of Time could not be issued till the validity period of Performance Security is extended. Accordingly, the Contractor has been requested to extend the validity period of Performance Security up to 28th July, 2023. The Contractor has extended the validity period of Performance Certificate up to 28th July, 2023 and submitted to the Engineer's office which has been submitted to the PMU vide Engineer's ref.no. RDCOR BC5883-100 L003057 dated: 15th April, 2021.

Progress Report No. 72 - April 2021

HaskoningDHV

CEIP-1







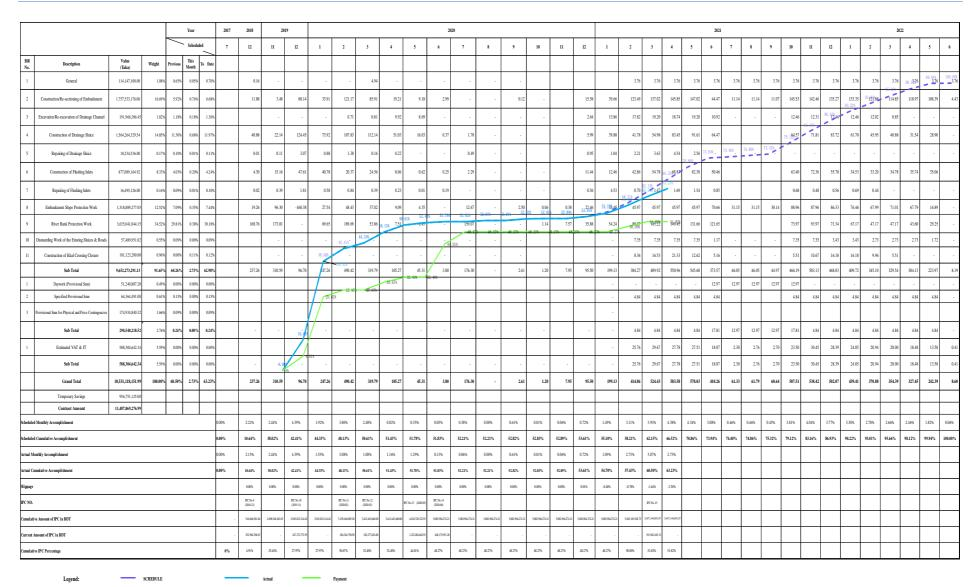


Figure 3-32: S-Curve for Package-2





## 3.5.10 Tentative Forecast of Payment of Package-W-2:

Table 3-63: Revised Tentative forecast of Payment for FY 2020-21 of Package-2

IPC No.	Month of Submission	Forecast Value of IPC in BDT	Remark
IPC No.15	March, 2021	191,962,165.00	IPC No. 15 has been submitted by the Contractor with a value of BDT 191,962,165.12 and the IPC has been sent by the Engineer to the Employer on 22 March, 2021 with recommendation for payment.
IPC No.16	May, 2021	551,538,260.00	
IPC No.17	June, 2021	827,307,390.00	
	Total=	1,570,807,815.00	

#### 3.6 Task D: Project Management Support Services

#### 3.6.1 **Financial Projection**

Disbursements of funds for IPCs are well-known and the planned future disbursements depend on the work plan works scheduling. IPC is submitted when the monetary value of the works done over a new period reaches a threshold value (percentage of the contract value). In general, during a good construction season, each IPC amount of every month to be minimum US\$ 8.74 Million and US\$ 5.87 Million for Package-1 & Package-2 respectively considering the completion date up to June, 2021 for Package-1 and June, 2022 for Package-2. The Contractor of Package-1 has submitted IPC No.24 which is under review by the Consultants and the Contractor of Package-2 has submitted IPC No. 15 month of April, 2021. The next IPCs are, however, expected by May, 2021 for both the Packages.

#### 3.6.2 **Modification of Consultancy Contract**

The Modified Contract No.03 of DDCS & PMS Consultants has been signed by the Project Director and the Consultants on 15th December, 2019. Addendum No. 1 of DDCS & PMS Consultancy been submitted to PMU vide Engineer's Ref. No. RDCOR BC5883-100\_L002743\_JHL\_AAM dated; 12<sup>th</sup> October, 2020. The approval of the Addendum No. 1 is in process. However, the Employer has approved the Extension of Time (EOT) for the Consultancy Services for "Detail Design, Construction Supervision and Project Management Support" Contract No. CEIP-1/B2, B3 & C1/S-2 up to June 30, 2022 with the condition that no claim will be acceptable due to this Extension of Time which is communicated to the Team Leader of the Consultants by the Project Director vide Memo No. CEIP-1/S-21/130 dated: 28th January, 2021.

#### 3.7 **Consultant Inputs**

#### 3.7.1 Staffing and staff changes approved or in process during the month

Table 3-64: Overview of Staffing (including Proposed Replacements)

Description of Staffs	Position	Original Staff	Current Staff	Remarks
	Team Leader	Jean Henry Laboyrie	Jean Henry Laboyrie	
	Design Engineer	Alec Sleigh	Arend jan van de kerk	
A. International	River Training Engineer	Bert te Slaa	Bert te Slaa	
Key Staff	Sociologist/Resettlement Specialist	Dr. Salim Zaman	Dr. Salim Zaman	
Key Stair	Quantity Surveyor - 1	Barbara Hellet	Mr. Rainier Manansala	
	Quantity Surveyor - 1	barbara nellet	Dela Cruz	
	Construction Resident Engineer - 1	Trevor Morish Hale	Trevor Morish Hale	











Description of Staffs	Position	Original Staff	Current Staff	Remarks
	Construction Resident Engineer - 2	Gerard Pichel	GM Akram Hossain	
	Contract Management Specialist	Rob Brouwer	Rob Brouwer	
	Procurement Specialist	Barbara Hellet	Barbara Hellet	
	Environmental Specialist	Henk Blok	Henk Blok	
	Morphological Modeler	Henrik Rene Jensen	Henrik Rene Jensen	
	Environmental Specialist	Anders Malgrem Hansen	Anders Malgrem Hansen	
	Quantity Surveyor - 2	Andrew Cook	Andrew Cook	
	Sociologist/Resettlement Specialist	Roy Timmer	Dr. Salim Zaman	
	Geo-Technical Engineer	Joost van der Schrier	Joost van der Schrier	
. International Non-Key Staff	Estuary and River Morphology Modeler	Bo Brahtz Christensen	Bo Brahtz Christensen	
	River and Coastal Expert	Ranjit Galappatti	Ranjit Galappatti	
	Deputy Team Leader	Md. Habibur Rahman	Md. Habibur Rahman	
		Mazibur Rahman Khan		
N. 42 L17	Deputy Resident Engineer - 1		Mr. A.K.M. Sayeed Uddin	
National Key	Deputy Resident Engineer - 2	Md. Gulzer Hossain	Mr. Mohammad Ali	
Staff	Re-settlement Specialist/Sociologist	Kh. Khairul Matin	Md. Zainal Abedin	
	Design Engineer	Md. Anwar Hossain Bhuiyan	Md. Anwar Hossain Bhuiyan	
A. National	Geo-Technical Engineer	Md. Nurul Islam	Md. Nurul Islam	
lon-Key Staff	Design Engineer	Mr. Mahbubur Rahman	Mr. Mahbubur Rahman	
	Environmentalist	Sheikh Muhammad Abdur Rashid	Sheikh Muhammad Abdur Rashid	
	Sociologist/Resettlement Specialist	Md. Ferdous Rahman	Md. Ferdous Rahman	
	Geographical Information System Expert	Md. Monirul Haque	Md. Monirul Haque	
	Procurement Specialist	Md. Humayun Kabir	Md. Humayun Kabir	
	Senior Estimator - 1	Md. Ansar Ali Mia	Md. Ansar Ali Mia	
	Senior Estimator - 2	Md. Nazrul Islam	Md. Nazrul Islam	
	Survey Engineer - 1	Pankaj Kumar Moitra	Pankaj Kumar Moitra	
		Md. Amirul Islam	Md. Amirul Islam	
	Survey Engineer - 2			
	Survey Engineer - 3	ABM Anwar Haidar	Abu Taiub Mia	
	Junior Design Engineer - 1	Ms. Selina Akhter	Ms. Selina Akhter	
	Junior Design Engineer - 2	Ms. Shaikh Naureen Laila	Ms. Selina Akhter	N/A
	Auto CAD Specialist - 1	Ms. Marjan Mallik	Md. Asadujjaman	
	Auto CAD Specialist - 2	Biprojit Paul	Ms. Nahid Farjana	
	River and Coastal Expert	Md.Zahirul Haque Khan	Md.Zahirul Haque Khan	
	Construction Supervision Engineer -1	Md. Mukhlesur Rahman	S.M. Saiful Islam	
	Construction Supervision Engineer - 2	Shyamal Kumar Dutta	Shyamal Kumar Dutta	
	Construction Supervision Engineer - 3	SK Golam Quader	Md. Mainul Islam	N/A
	Construction Supervision Engineer - 4	Abdul Jalil	AKM Mazibur Rahman	
	Quality Control Specialist - 1	Md. Abdur Razzaque Khan	Md. Delowar Hossain	
	Quality Control Specialist - 2	Md. Sekendar Ali	Md. Rafigul Alam	
	Procurement / Contract Management Specialist	Md. Tafazzal Ali	Md. Aminur Rahman	
	Environmental Specialist	Dr. Quazi Alamgir Kabir	Abu Bakr Siddique	
	Resettlement Specialist/Sociologist	Md. Mustafizur Rahman	Md. Mustafizur Rahman	N/A
	Land Acquisition Officer	Benu Gopal Dey	Kh. Mahabub Alam	.,
	Geo-Technical and Foundation Specialist	Mizanur Rahman	Ashraf Ul Abedin	N/A
	Mechanical Engineer - 1	Monojit Kumar Bagchi	Monojit Kumar Bagchi	N/A
	Mechanical Engineer - 2	Md. Rashidul Islam	Md. Rashidul Islam	14//1
		Dr. Santosh Kumer Sarker	Dr. Santosh Kumer Sarker	N/A
	Agronomist	Md. Mokammel Hossain	Md. Mokammel Hossain	N/A N/A
	Fisheries Expert			1
	Senior Estimator - 2	Md. Nazrul Islam	Md. Nazrul Islam	N/A
	Economist	Md. Aminul Islam	Md. Aminul Islam	
	Construction Supervision Engineer - 5	Md. Sadiqul Islam	Md. Sadiqul Islam	
	Construction Supervision Engineer - 6	Md. Ghiasuddin Ahmad	Md. Ghiasuddin Ahmad	
	Quality Control Specialist - 3	Md. Ali Jinnah	Md. Ali Jinnah	
	Quality Control Specialist - 4	Md. Harun Ur Rashid	Md. Harun Ur Rashid	
. Others Staffs	Office Manager	Md. Shahadat Hossain	Md. Shahadat Hossain	
	Office Manager (Khulna)	Jakir Hossen	Md. Mizanur Rahman	
	Office Manager (Patuakhali)	Mehede Hasan	Mehede Hasan	





Description of Staffs	Position	Original Staff	Current Staff	Remarks
	Accounts Officer (Dhaka)	Md. Fazlul Karim Khan	Md. Fazlul Karim Khan	
	Accounts Officer (Dhaka)	Md. Badarudduza	Md. Badarudduza	
	Office Secretary (Dhaka)	Mahmuda Islam	Mahmuda Islam	
	Computer Operator (Dhaka)	Md. Abdulla Al Mamun	Md. Abdulla Al Mamun	
	Computer Operator (Dhaka)	Md. Delowar Hossain	Md. Delowar Hossain	
	Field Engineer	Md. Hasibur Rahman	Md. Hasibur Rahman	
	Field Engineer	Md. Lakidul Islam	Md. Lakidul Islam	
	Field Engineer	Md. Samsul Alam -1	Md. Samsul Alam	
	Field Engineer	Md. Jamal Uddin	Md. Jamal Uddin	
	Field Engineer	Khandaker Shamim Ahmed	Khandaker Shamim Ahmed	
	Field Engineer	Md. Monirul Islam	Md. Monirul Islam	
	Field Engineer	Md. Shohel Rana	Md. Shohel Rana	
	Field Engineer	Md. Abdulla Al Mamun	Md. Abdulla Al Mamun	
	Field Engineer	Md. Rakibul Islam Nahid	Md. Rakibul Islam Nahid	
	Field Engineer	Md. Lutfor Rahman	Md. Lutfor Rahman	
	Field Engineer	Sufia Parvin	Sufia Parvin	
	Field Engineer	Kamrul Hasan	Kamrul Hasan	
	Field Engineer	Mst. Mousumi Khatun	Mst. Mousumi Khatun	
	Field Engineer	Noor A Alam	Noor A Alam	
	Field Engineer	Pritom Mondal	Pritom Mondal	
	Field Engineer	S.M. Shamim Hasan	S.M. Shamim Hasan	
	Field Engineer	Md. Monir Hossain	Md. Monir Hossain	
	Field Engineer	Md. Istique Uddin	Md. Istique Uddin	
	Lab Technician	Md. Aminur Rahman	Md. Aminur Rahman	
	Lab Technician	Md. Rubayat Hossain	Md. Rubayat Hossain	
	Lab Technician	Swapan Kumar Sarker	Swapan Kumar Sarker	
	Lab Technician	Md. Ohidul Islam Sheikh	Md. Ohidul Islam Sheikh	
	Office Secretory (Patuakhali)	Abdullah Al Masun	Abdullah Al Masun	
	Computer Operator (Khulna)	Hosnewara Khatun	Hosnewara Khatun	
	Computer Operator	Md. Bellal Hossain	Md. Bellal Hossain	
	Computer Operator	Md. Kazi Rezaul Hogue	Md. Kazi Rezaul Hoque	
	Computer Operator	Md. Jakaria Islam	Md. Jakaria Islam	
	Office Peon	Md. Jahangir Alam	Md. Jahangir Alam	
	Office Peon	Md. Gaffar Sarker	Md. Gaffar Sarker	
	Office Peon (Khulna)	Md. Sojib Hossen	Md. Sojib Hossen	
	Office Peon (Patuakhali)	Md. Rownagul Islam	Md. Rownagul Islam	
	Office Peon (Patuakhali)	Md. Babul Akhter	Md. Babul Akhter	
	Office Peon (Dhaka)	Sohan Mia	Sohan Mia	
	Messenger (Dhaka)	Sheikh Rabiul Islam	Sheikh Rabiul Islam	
	Cleaner/ Chowkidar	Md. Shohidul Islam	Md. Shohidul Islam	
	Cleaner/ Chowkidar	Nargis Begum	Nargis Begum	
	Chowkidar (Khulna)	Ariful Islam	Ariful Islam	

#### 3.7.2 **Monthly Tentative Forecast of Payment for DDCS & PMS Consultants:**

Table 3-65: Revised Tentative forecast of payment for DDCS & PMS Consultants for FY 2020-2021

Invoice No.		Submission Month	Projected Value of Invoice (BDT)/(EURO)	Actual Value of Invoice (BDT)/(EURO)	Remarks
Local Cur	rency				
LC-34		October, 20	19,589,003.00		
LC-35		December, 20	14,669,770.00		
LC-36		January, 21	13,811,729.00		
LC-37		March, 21	25,000,000.00		
LC-38		May, 21	25,000,000.00		
LC-39		June, 21	25,000,000.00		









Invoice No.		Submission Month	Projected Value of Invoice (BDT)/(EURO)	Actual Value of Invoice (BDT)/(EURO)	Remarks
		Total	123,070,502.00		
Foreign (	Currency				
LC-34	July-August, 20	October, 20	62,739.00		
LC-35	September- October,20	December, 20	94,638.00		
LC-36	Nov-Dec, 20	January, 21	96,035.00		
LC-37	January - February 21	March, 21	111,023.00		
LC-38	March-April 21	May, 21	111,548.00		
LC-39	May-June 21	June, 21	120,117.00		
	1	Total	596,099.00		

#### Finance (Invoices) RHDHV/DDCS & PMS Consultants 3.7.3

**Table 3-66: Overview of Consultants Invoices since Project Inception** 

SI No. of	Payme	nt in EURO		Pay	yment in BDT	
Invoices	Amount invoiced	Date submitted	Date paid	Amount invoiced	Date submitted	Date paid
Advance Payment	481,134.90	30-Dec-14	1-Apr-15	59,249,809.60	30-Dec-14	1-Apr-15
Invoice No 1	50,908.14	25-May-15	11-Jun-15	1,119,426.94	15-June-15	16-Jun-15
Invoice No 2	129,241.61	25-May-15	11-Jun-15	5,952,195.13	17-June-15	16-Jun-15
Invoice No 3 (Part)	60,000.00	21-June-15	22-Jun-15	7,967,524.20	30-Jun-15	30-Jun-15
Invoice No 3 (Part)	70,282.49	21-June-15	06-Oct-15	33,150,070.88	30-Jun-15	27-Sep-15
Invoice No 4	206,972.03	27-Sep-15	02-Dec-15	14,332,732.78	27-Sep-15	29-Nov-15
Invoice No 5	169,555.53	15-Nov-15	10-Dec-15	25,991,948.77	30-Nov-15	10-Jan-16
Invoice No 6	74,062.24	17-Jan-16	04-Feb-16	14,590,698.64	03-Jan-16	27-Jun-16
Invoice No 7	201,749.51	01-June-16	30-Jun-16	15,016,503.44	19-June-16	30-Jun-16
Invoice No 8	140,967.65	01-June-16	30-Jun-16	692,718.66	19-June-16	30-Jun-16
	0.00			36,351,389.86	19-June-16	10-Nov-16 (Partly Paid)
Invoice No 9	153,881.30	30-June-16	30-Jun-16	19,138,626.07	27-Nov-16	02-Mar-17
Invoice No 10	243,824.28	23-Oct-16	09-Nov-16	15,095,311.81	27-Nov-16	02-Mar-17
Invoice No 11	224,255.11	06-Nov-16	1-Jun-17	15,623,144.38	07-Dec-16	18-May-17
Invoice No 12	211,748.62	15-Jan-17	1-Jun-17	51,335,041.98	15-Jan-17	18-May-17
Invoice No 13	149,954.66	10-Apr-17	1-Jun-17	25,796,446.77	16- Mar-17	18-May-17
Invoice No 14	51,073.50	3-May-17	18-06-17	9,847,754.23	1 Jun-17	29-Jun-17
Invoice No 15	359,744.20	16-Oct-17	10-Dec-17	18,863,496.23	29-Jun-17	29-Jun-17 (Partly Payment)
	0.00	16-Oct-17	10-Dec-17	3,123,876.54	10-Dec-17	10-Dec-17 (Partly Payment)
Invoice No. 16	82,732.65	26-Oct-17	10-Dec-17	28,318,643.89	10-Dec-17	29-Jan-18
Invoice No. 17	129,562.33	22-Nov-17	03-Dec-17	1,597,5427.00	10-Dec-17	29-Jan-18
Invoice No. 18	216,541.94	25-Feb-18	30-Apr-18	18284749.64	19-Apri-18	30-Apr-18
Invoice No. 19	126,541.94	15-Apr-18	30-Apr-18	25067376.46	19-Apri-18	30-Apr-18
Invoice No. 20	90,204.56	4-Jun-18	9-Jun-18	36,031,005.53	27-May-18	9-Jun-18
Invoice No. 21	85,705.24	21-June-18	30-Jun-18	18,677,806.77	30-June-18	30-June-18
Invoice No. 22	135,163.94	10-Sep-18	23-Dec-18	20,437,707.45	10-Oct-18	09-Dec-18
Invoice No. 23	122,330.66	01-Jan-19	30-Mar-19	127,219,58.17	20-Dec-18	20-Feb-19









SI No. of	Payme	nt in EURO		Pay	ment in BDT	
Invoices	Amount invoiced	Date submitted	Date paid	Amount invoiced	Date submitted	Date paid
Invoice No. 24	94,865.43	01-Jan-19	25-Mar-19	12,123,246.79	11-Feb-19	25-Mar-19
Invoice No. 25	101,908.93	14-Mar-19	25-Mar-19	28,104,552.17	21-May-19	30-May-19
Invoice No. 26	102,016.32	26-Jun-19	27-Jun-19	14,008,004.31	27-Jun-19	27-Jun-19
Invoice No. 27	88,698.49	30-Jun-19	30-Jun-19	14,240,648.43	30-Jun-19	30-Jun-19
Invoice No. 28	24,002.59	19-Dec-19	20-Jan-20	37,413,649.93	19-Dec-19	20-Jan-20
Invoice No. 29	60,375.90	19-Dec-19	20-Jan-20	21,506,237.37	19-Dec-19	20-Jan-20
Invoice No. 30	199,141.45	24-Feb-20	25-Feb-20	19,736,470.06	27-Feb-20	25-Feb-20
Invoice No. 31	97400.49	18 Mar-20	30-Jun-20	28,623,021.06	08-May-20	17-May-20
Invoice No. 32	82,884.43	8-May-20	30-Jun-20	18,373,088.31	08-May-20	17-May-20
Invoice No. 33	67,391.39	30-Jun-20	30-Jun-20	18,132,800.03	30-Jun-20	30-Jun-20
Invoice No. 34	62,739.09	14-Oct-20	12-Jan-21	14,624,097.66	14-Oct-20	12-Jan-21
Invoice No. 35	94,637.90	13-Dec-20	12-Jan-21	10,962,805.39	03-Dec-20	12-Jan-21
Invoice No. 36	96,035			13,811,729		
Total Amount Invoiced =	5,140,236.44			787,819,061.33		

As said, Consultants do not have an updated Contract in place which is hampering payments to Consultants and as a result, Consultants is already pre-financing since August 2020; this is an undesirable situation.

CEIP-1







# Annex 1: Updated Physical Site Works: Package-1& 2 Package-1 (weightage basis)

BoQ Item	Activitiy Name	Unit	Weightage	Weight (Partial)	Name of Work	Quantity as per VO No. 4	Actual Quantity	Percentage Completed		Achieved Weightage	Status as of April 2021	Cotract Value as per Variation No. 4 (BDT)	Cumulatative Value of Work Executed (BDT)	Cumulatative Expenditure (BDT)	Projection (BDT during FY 2020 21
Item No. 1	General Mobilisation		7.52%					90.00%	6.772%	6.7723%	90.00%	496,465,529.00	446,818,976.10	460,322,085	36,143,444
tem No. 2	Embankment Construction/ Re-sectioning	Cum	21.96%			5,877,718	5,791,995	98.54%	21.639%	21.6392%	98.54%	1,448,823,605.00	1,427,693,271.26	1,290,473,034	217,738,554
tem No. 3	Drainage Channel Excavation/ Re-excavation	Cum	2.18%			1,517,116.65	1,311,588.15	86.45%	1.888%	1.8876%	86.45%	144,057,665.00	124,541,726.13	135,278,828	28,380,876
	Drainage Sluice Construction	No	9.89%							9.7847%	98.91%	668,068,356.80	660,978,655.98	695,748,862.99	77,171,378
110111 110. 4	Drainage state construction	140	3.03 %	0.47%	Casting Block size 40cm x 40cm x 20cm.	106.373	99,268	93.32%	0.434%		30.3170	30,694,992.88	28,644,798.13	033,740,002.33	77,171,570
					Casting Block size 30cm x 30cm x 30cm.	90,898	70,210	77.24%	0.259%			22,142,752.80	17,103,246.73		
				9.09%	Other Drainage Sluices Construction	615,230,611.12	615,230,611	100.00%	9.091%			615,230,611.12	615,230,611.12		
				9.09%	Works	015,230,011.12	015,230,011	100.00%	9.091%			013,230,011.12	013,230,011.12		
Item No. 5	Drainage Sluice Repair	No	0.13%							0.1221%	95.90%	8,401,731.00	8,057,240.44	7,287,711.03	2,589,063
				0.02%	Casting Block size 40cm x 40cm x 20cm.	3,747	3,497	93.32%	0.015%			1,081,234.32	1,009,016.00		
				0.02%	Casting Block size 30cm x 30cm x 30cm.	4,911	3,793	77.24%	0.014%			1,196,319.00	924,046.76		
				0.09%	Other Drainage Sluices Repair Works	6,124,178	6,124,178	100.00%	0.093%			6,124,177.68	6,124,177.68		
tem No. 6	Flushing Inlet Construction	No	5.70%							5.6163%	98.59%	378,908,707.59	373,608,564.08	308,535,583.78	31,563,300
				0.25%	Casting Block size 40cm x 40cm x 20cm.	56,323	52,561	93.32%	0.230%			16,252,564.00	15,167,014.92		
				0.28%	Casting Block size 30cm x 30cm x 30cm.	76,019	58,718	77.24%	0.217%			18,518,228.00	14,303,633.58		
				5.17%	Other Flushing Inlets Construction Works	344,137,916	344,137,916	100.00%	5.170%			344,137,915.59	344,137,915.59		
tem No. 7	Flushing Inlet Repair	No	1.25%							1.2147%	97.31%	82,361,662.08	80,142,698.83	24,398,080.38	32,915,000
				0.08%	Casting Block size 40cm x 40cm x 20cm.	17,425	16,261	93.32%	0.071%			5,028,158.00	4,692,314.85		
				0.13%	Casting Block size 30cm x 30cm x 30cm.	33,966	26,236	77.24%	0.097%			8,274,117.00	6,390,996.90		
				1.05%	Other Flushing Inlets Repair Works	69,059,387	69,059,387	100.00%	1.047%			69,059,387.08	69,059,387.08		
tem No. 8	Embankment Slope Protection Work	Km	21.68%							17.8922%	82.52%	1,430,472,110.00	1,180,475,713.75	1,332,743,539.47	386,431,539
				6.08%	Casting Block size 40cm x 40cm x 40cm.	729,950	615,248	84.29%	5.121%			400,844,743.00	337,857,527.01		
				9.61%	Casting Block size 40cm x 40cm x 20cm.	2,310,203	1,751,597	75.82%	7.289%			634,312,437.71	480,935,959.13		
				1.52%	Casting Block size 40cm x 40cm x 30cm.	222,844	160,947	72.22%	1.101%			100,560,583.44	72,629,051.35		
				4.47%	Other Embankment Slope Works	294,754,345.85	289,053,176.26	98.07%	4.381%			294,754,345.85	289,053,176.26		
tem No. 9	River Bank Protection Work	Km	22.72%							20.4649%	90.08%	1,498,882,474.37	1,350,213,115.75	1,408,814,494.91	181,592,001
				11.12%	Casting Block size 40cm x 40cm x 40cm.	1,335,844	1,125,935	84.29%	9.371%			733,565,236.88	618,295,589.90		
					Casting Block size 40cm x 40cm x 20cm.	282,163	213,936	75.82%	0.890%			77,473,494.91	58,740,436.68		
				8.27%	Casting Block size 30cm x 30cm x 30cm.	2,110,963	2,110,807	99.99%	8.266%			545,430,610.37	545,390,303.09		
					Casting Block size 40cm x 40cm x 30cm.	4,800	3,467	72.22%	0.024%			2,166,048.00	1,564,410.29		
				2.13%	Other Bank Protection Works	140,247,084.22	126,222,375.79	90.00%	1.913%			140,247,084.22	126,222,375.79		
em No. 10	Dismantling Work	Km	2.03%			133,991,406	93,793,984.20	70.00%	1.422%		70.00%	133,991,406.00	93,793,984.20	21,629,597.30	24,375,000
em No. 11	Closure Dam Construction	Km	2.77%							2.7726%	100.00%	182,925,081.00	182,925,081.00	66,543,311.66	116,381,769
				0.69%	Foundation Construction of the Closure	45,731,270	45,731,270.00	100.00%	0.693%			45,731,270.00	45,731,270.00		
				0.55%	Closing of the closure	36,585,016	36,585,016.00	100.00%	0.555%			36,585,016.00	36,585,016.00		
				1.52%	Final Protection Work of the Closure	100,608,795	100,608,795.00	100.00%	1.525%			100,608,795.00	100,608,795.00		
	Schedule of Day work		0.36%			23,712,392	18,993,034	80.10%	0.288%	0.2879%	80.10%	23,712,392.00	18,993,033.50	3,231,892	20,480,500
	Environmental Mitigation Works		0.91%			60,200,000	56,491,360	93.84%	0.856%	0.8562%	93.84%	60,200,000.00	56,491,359.67	55,791,359.67	4,408,640
	Emergency Works		0.89%			58,913,141	58,913,141	100.00%	0.893%	0.8929%	100.00%	58,913,141	58,913,141.00	51,931,697.94	
	Physical and Price Contingencies		0.00%			241,086,859	304,075,783	126.13%	0.000%			241,086,859	304,075,783.40	21,800,153.14	95,990,510
	Temporary Savings		0.00%			111,842,485	-	0.00%	0.000%			111,842,485	0.00		
	Estimated Adjustment in VAT (BDT)											85,164,872			
	Estimated Adjustment in IT (BDT)											189,384,811			
			100.00%		·					91.63%		7,243,662,887,41	6,367,722,345.10	5.884.530.230.36	1,256,161,575









## Package-2

BoQ Item	Activitiy Name	Unit	Weightage	Weight (Partial)	Name of Work	Quantity as per VO No. 01	Actual Quantity of work executed	reiceillage	Weighted Percentage		Status on Apr 2021	Value (BDT) as per VO No. 01	Cumulatative Value of Work Executed (BDT)	Cumulatative Expenditure (BDT)	Projection (BDT during FY 2020 21
Item No. 1	General Mobilization		1.17%					60.18%	0.70%	0.703%	60.18%	114,147,100.00	68,691,126.98	69,189,088.05	15,000,000.00
Item No. 2	Embankment Construction/ Re-sectioning	Cum	17.98%			7,028,144	2,611,145	37.15%	6.68%	6.679%	37.15%	1,757,533,176.00	652,970,964.29	330,690,504.28	548,869,671.77
Item No. 3	Drainage Channel Excavation/ Re-	Cum	1.96%			1,196,248.73	828,069.93	69.22%	1.36%	1.359%	69.22%	191,966,386.45	132,883,395.29	48,127,683.78	47,929,846.32
	Drainage Sluice Construction	No	16.00%			,,,,,,,,,,,,,,,,,,,,,,,,,,,,,,,,,,,,,,,	,			11.973%	74.84%	1,564,264,329.54	1,170,631,449.82	978,676,118.33	505,830,933.2
itelli No. 4	Drainage sidice Construction	INO	10.00%	0.93%	Casting Black size 40cm v 40cm v 40cm	90,872	54,143	EO E00/	0.55%	11.57570	74.0470		53,892,086.52	370,070,110.33	303,630,933.2
				0.93%	Casting Block size 40cm x 40cm x 40cm.  Casting Block size 30cm x 30cm x 30cm.	177,079	98,820	59.58% 55.81%	0.25%			90,450,353.92 43,030,197.00	24,013,320.61		
					Other Drainage Sluices Construction										
				14.63%	Works	1,430,783,778	1,092,726,042	76.37%	11.18%			1,430,783,778.62	1,092,726,042.69		
Item No. 5	Drainage Sluice Repair	No	0.19%							0.107%	57.34%	18,234,536.00	10,454,890.40	741,213.57	7,628,722.55
				0.03%	Casting Block size 40cm x 40cm x 20cm.	12,365	15,448	124.93%	0.04%			3,326,185.00	4,155,470.05		
				0.05%	Casting Block size 30cm x 30cm x 30cm.	20,000	11,161	55.81%	0.03%			4,860,000.00	2,712,159.05		
				0.10%	Other Drainage Sluices Repair Works	10,048,351	3,587,261	35.70%	0.04%			10,048,351.00	3,587,261.31		
Item No. 6	Flushing Inlet Construction	No	8.97%							4.237%	47.23%	877,089,164.92	414,281,669.02	242,455,894.97	213,143,463.72
				0.68%	Casting Block size 40cm x 40cm x 40cm.	67,196	40,037	59.58%	0.41%			66,884,210.56	39,850,918.28		
				0.29%	Casting Block size 30cm x 30cm x 30cm.	118,648	66,212	55.81%	0.16%			28,831,464.00	16,089,612.34		
				7.99%	Other Flushing Inlets Construction Works	781,373,490	358,341,138	45.86%	3.67%			781,373,490.36	358,341,138.40		
Item No. 7	Flushing Inlet Repair	No	0.17%							0.098%	58.32%	16,495,126.00	9,620,242.35	3,709,712.59	48,323,905.9°
				0.02%	Casting Block size 40cm x 40cm x 20cm.	6,390	7,983	124.93%	0.02%			1,718,910.00	2,147,468.95		
				0.05%	Casting Block size 30cm x 30cm x 30cm.	21,000	11,719	55.81%	0.03%			5,103,000.00	2,847,767.00		
				0.10%	Other Flushing Inlets Repair Works	9,673,216	4,625,006	47.81%	0.05%			9,673,216.00	4,625,006.40		
Item No. 8	Embankment Slope Protection Work	Km	13.49%							7.439%	55.15%	1,318,889,277.05	727,306,949.91	475,197,388.90	731,727,253.94
				3.67%	i) CC Block: 40cm x 40cm x 30cm.	862.037	429,259	49.80%	1.83%			358,607,392.00	178,571,746.65	,,	,,
				1.83%	ii) CC Block: 40cm x 40cm x 40cm.	321,340	264,633	82.35%	1.50%			178,665,040.00	147,135,815.12		
				1.75%	iv) CC Block: 60cm x 60cm x 40cm.	85,910	68,019	79.17%	1.39%			171,283,062.50	135,612,881.25		
				3.16%	v) CC Block: 60cm x 60cm x 60cm.	101,059	53,598	53.04%	1.68%			309,207,190.53	163,992,192.66		
				3.08%	Other Embankment Slope Works	301,126,592.02	101,994,314.23	33.87%	1.04%			301,126,592.02	101,994,314.23		
Item No. 9	River Bank Protection Work	Km	37.18%							30.185%	81.19%	4,050,125,322.64	3.287.637.321.91	3,053,296,555.39	479,294,923,5
				32.78%	Casting Block size 40cm x 40cm x 40cm.	5,763,564	4,746,461	82.35%	26.99%			3,560,345,080.96	2,932,046,893.94		
				0.67%	Casting Block size 40cm x 40cm x 30cm.	158,497	78,925	49.80%	0.34%			73,242,624.00	36,471,817.34		
				3.73%	Other Bank Protection Works	364,564,708.15	279,301,023.99	76.61%	2.86%			416,537,617.67	319,118,610.62		
Item No. 10	Dismantling Work of sluices and road	Km	0.59%							0.087%	14.76%	57,489,951.02	8,487,726.05	11,244,893.83	1,920,000.00
				0.385%	Dismantling Works of existing roads	37,628,302	4,515,396	12.00%	0.05%			37,628,301.90	4,515,396.23	, ,	
				0.203%	Dismantling Works of existing Sluices	19,861,649	3,972,330	20.00%	0.04063%			19,861,649.12	3,972,329.82		
	6		4 0004	0.20576	Distributing Works of existing stoices					0.4450/	44.420/				62 202 202 2
Item No. 11	Construction of Khal Crossing Closures	No.	1.03%			101,123,200	11,249,956	11.13%	0.12%	0.115%	11.13%	101,123,200.00	11,249,956.00		63,202,000.00
Item No. 12	Construction of Road Pavement over Embankment	Km	0.00%			-	-	0.00%	0.00%	0.000%	0	0.00	0.00		0.00
Item No. 13	Construction of RCC Flood Wall	Km	0.00%			-	-	0.00%	0.00%	0.000%		0.00	0.00		0.00
	Schedule of Day work		0.52%			51,240,887	-	0.00%	0.00%	0.000%	0.00%	51,240,887.20	0.00		4,050,000.00
	Environmental Mitigation Works		0.66%			64,354,491	14,651,755	22.77%	0.15%	0.150%	22.77%	64,364,491.00	14,654,031.73	6,754,873.03	1,500,000.00
	Emergency Works (Charge to Physical Contingencies)		0.09%			9,212,768	9,212,768	100.00%	0.09%	0.094%	100.00%	9,212,767.58	9,212,767.58	24,535,573.39	
	Physical and Price Contigencies					490,787,232	-	0.00%	0.00%	0.000%		490,787,232.42	0.00	0.00	5,000,000.00
	Temporary Savings											216,601,686.83			
	Estimated Adjustment in VAT (BDT)											243,531,659.13		69,124,608.77	
	Estimated Adjustment in IT (BDT)											344,772,983.21		143,399,984.99	
											I	,,		,	









## **Annex 2: Labour Influx Report**

Initial information on labour influx risks, requirements and implication for work package W-01 under CEIP-1

		1. PROJECT DATA
1.1	Name of Project	Coastal Embankment Improvement Project - Phase I (P128276)
1.2	Contract Package	Package-1
1.3	Date of Commencement	January 2016
1.4	Date of Completion	June 2021
1.5	Location	Polder-32 and Polder-33 under Khulna district; & Polder-35/1; Polder-35/3 under Bagerhat District
1.6		CHWE, mainland China
	(email/phone) of Contractor	
1.7	Name and Contact Information	Project Manager Mr. Sun Huaxin; No sub-contractors; about 56 Chinese and skilled workers influx; 01 Indian
	(email/phone) of all sub-	worker; local labour and foremen about 610 persons;
	Contractors	
1.8	Type of Works (single site,	Civil engineering/hydraulic works: earthen embankment; water control sluices; river bank protection works;
	linear, clustered and	embankment slope protection works; closure dam; offices and site buildings; excavation of sediment internal
	construction duration)	channels (khals); social re-afforestation; single and localized sites, stand-alone site for construction of one
		structure or one stretch of embankment etc;
		These are the standard engineering interventions in a typical coastal polder in Bangladesh, since 'time
		immemorial'; no rocket science; a lot of manual labour work activities, for men and women both;

		2. INITIAL SCREENING LABOR INFLUX REQUIREMENTS AND IMPLICATIONS
2.1	Will the project potentially	
	involve an influx of migrant	construction sites; foreign labourers yes, Chinese & Indian, around 56 persons including middle technicians and
	workers? If yes, are there also	
	foreign labourers mobilized on	The mobilization of foreign worker started in November 2015 and on ward.
	site?	
2.2	Is the influx of non-local	Not significant because there are many stand-alone construction sites and the number of Chinese/foreign
	workforce significant for the	workers per stand-alone site is about 3 to 5 Chinese men; this is not disruptive for the social cohesion of the
	local community?	local site; local stand-alone construction sites are mostly far away from community centres (rural setting,
		remote sites; sluices are not located inside a community);
		In the camp site, there have a separate place for their living, dining. Also police from local Thana/authority
		provide the security for the safety of Chinese workers. There have two or three local translator; if any problem arises they will arrange communication with local people.
		Even now there is no complain from local people, mentioned that in camp site also have a register to note down
		to take proper action within appropriate time.









		2. INITIAL SCREENING LABOR INFLUX REQUIREMENTS AND IMPLICATIONS
		At least certain percentage of local people would have been mobilized in civil work that would be beneficial for the local people.
2.3	What are the opportunities for local laborers?	Of course there were opportunities for local worker in civil work. Local residents are poor people with virtually no mobility or transport facilities and are employed in agriculture, aquaculture and civil construction works such as road, buildings etc. in 'urban' areas, mostly intermittent job contracts. There is some small business such as small shops, chicken and duck breeding/farm, aquaculture, and motorbike repair workshops etc which do not employ many people; e.g. Polder-35/1 is located 100 km away from the city of Khulna, hence not much influx from Khulna to Polder-35/1; due to few numbers of small rudimentary road tracks, there is hardly any economic traffic to the 4 Polders; one needs to cross many rivers with (small) ferries; labour market is non-existent for local laborers;  Recently for polder-32, 206 local workers engaged for construction workers; P-33, 80 local workers; P-35/1, 207 local workers; P-35/3, 70 local workers. There are no women because, for heavy civil work women are not suitable.  By negotiating we fixed the salary, so there is no unsatisfactory and no complain.
2.4	Frequency of outsider's visit	Chinese labourers are generally permanently stationed and working; they live together inside a fenced compound, with professional security guards;  Non-local labours are regular, but they have the seasonal vacation during rainy season.
2.5	Environmental sensitivity of the project site	Refer to the four approved EIA Reports of the 4 Polders; in general, the close location of the border lines of the Sundarbans mangrove forest prompt the Chinese Contractor to take care/be alerted of the possible negative impacts on the water, noise, environment, biodiversity of the Sundarbans;
2.6	Community experience with similar projects?	Much community experience yes as all 139 coastal polders were built back in the 1970s and 1980s and had undergone many subsequent small and big interventions, emergency works, repair and recovery after huge flood disaster events etc.; local labourers are fully familiar with similar types of civil engineering works; And also familiar with the similar movement of non-local labour because in coast region in different time different improvement work have done throughout the specific period.

backgrounds? (cultural, religious and demographic considerations)  in many ways and similar in some ways. They have different language, ethnicity, belief system even political system but it does not create any problem to perform the job or pose any risk for the project. The migrant is few in number that does not make any imbalance in local social coherence. The main similarities imply that both groups come from same profession;  There is no issue at all, because the non-local workers are busy in day time for work. Also the work site is located in different place from their residence.		3.	SOCIO-ECONOMIC CONSIDERATIONS
for local people.	3.1	backgrounds? (cultural, religious and demographic	in many ways and similar in some ways. They have different language, ethnicity, belief system even political system but it does not create any problem to perform the job or pose any risk for the project. The migrant is few in number that does not make any imbalance in local social coherence. The main similarities imply that both groups come from same profession;  There is no issue at all, because the non-local workers are busy in day time for work. Also the work site is located in different place from their residence.  No negative impact on job market because this project makes the more opportunity of job











		Group means not like two separate parts. Both local and non-local workers are working as a part of the project as like a team work.
3.2	Are there increased competitions for resources (e.g.	Absolutely not;
	accommodation, water, food, fuel) with the local community?	
3.3	Given local community characteristics any specific adverse impacts anticipated?	No adverse impact is anticipated at the moment;

	4. LOCAL COMMUNITY (Please provide Polder wise description of Facilities)					
4.1	Size of Local Population	Bangladesh is highly densely populated country but the project area has lesser density. It is found from the RAP document that inside the Polder-32, 33, 35/1 and 35/3 the total population amounts to 38397, 62305, 99182 and 33075 respectively.				
4.2	Working age population and capacity (education, skills, experience)	The labour force (age between 15 and 59 year), the actual number of people available for work is 61%. The labour force includes both the employed and the unemployed. According to BBS, 30% of the people fall in the age group 1-15 year. The literacy rate in the project area roams around 58% whereas the national figure is 51.8%. The livelihood of 66.1% of people depends on agriculture activities;				
4.3	Working age population capacity	EducationSkillExperienceNo information availableNo information availableNo information available				
4.4	Local capacity for infrastructure, services, utilities, health (please provide a short brief)	Inside the 4 Polders, both earthen and pucca roads are available and there are waterways also. There are academic institution, market, religious institution, local government offices, providing necessary public services to the local people. Motor bikes play important role to communicate in project areas. Auto rickshaw is main transportation vehicle;  No there is no impact of these facility due to the inflow of chines people.				
4.5	Availability of accommodation, food, water (please provide a short brief)	Contractor provides adequate accommodation, water and food, protective sheds etc to their workers; Yes these facilities are easily available for rent and consumption				
4.6	Are there any security considerations?	Not from the local governments; Contractor is now paying for the security force mainly in work site cum residential sites.				
4.7	Are there any marginalized, vulnerable, ethnic, indigenous- communities?	Some marginalized and vulnerable people are in the project side like other places of the country but there are no ethnic and indigenous groups.				

	5. MAINTENANCE OF OTHER LABOR RECORDS					
5.1	Is a copy of photo ID of each labourer kept	Yes. NID for local workers and visa copy for chinese workers; no sub-contractors;				
	with the Contractor/ Sub-contractor?					
5.2	Is contact information of labour's next-of-kin	Yes. Family members are mostly close-by. Chinese contractor recruits mainly from the locality;				
	kept for each labourer?					











## 6. LABOR PROFILE (Please provide Polder wise information)

This data is to be collected for each Polder where civil works has commenced, and cover the regular labour, temporary labour, labour hired through sub-contractors or labour contractors / groups.

6.1	Number of laborers by sex	Male		Female			Total
		285	5		2		287
6.2	Number of laborers by skill	Skilled	Semi-skill	lled Unskilled		nskilled	Total
		237	40			10	287
6.3	Number of laborers by origin	Local (same or	Other distr	tricts Ot		er Country	Total
		adjoining district)					287
		244	23			20	
6.4	Number of laborers by age	18-2	?5	25-	50	Above 50	Total
		108	3	16	54	15	287
6.5	Source of labour	Contractor	Subcontractor	Indepe	endent	Other	Total
		287	0	C	)	0	287

	7. FAC	ILITIES (Please pro	vide Polder wise descri	iption of Facilities)	
7.1	Details of labour camps	Number	Permanent/Temp.	Location	Distance from nearest village/habitation
		2	Permanent	Every CC blocks	Almost within 100m
		4	Temporary	yard and every work site	
7.2	Type of housing in labour camp on leased land (temporary shelters / kuchha /pukka)	Work site have te	mporary shelter but cc	block yard has puk	ka house
7.3	Is there any housing on public land like roadsides, open fields and other spaces?	No. Only housing	exist inside the constru	uctional premises.	
7.4	Is there any housing in rented accommodation in residential areas? If so, who is it rented by?	Yes, for the Chine	se and Bangladeshi ser	nior staff. Contracto	or rents the buildings themselves
7.5	How many laborers have families on/near worksite?		ers do not live with the local worker mostly		ne their family member visit here for ily
7.6	Likelihood of family members accompanying (visiting)		the project side. Labour by vehicles of Contract		mes close by; daily transport is done
7.7	Is drinking water available on site and at the campsite?	Yes			
7.8	Are latrines and urinals provided on site and at the campsite?	Yes			
7.9	Are First Aid facilities provided on site?	Yes			
7.10	Does a doctor visit the worksite / campsite	Yes			











	regularly?	
7.11	Is there a tie-up with a hospital or dispensary near the worksite / campsite	Yes
7.12	Is there a facility for cooking / canteen facility for all labour?	Yes
7.13	Are leisure activities / facilities available for all labour	Yes
7.14	Is transport to and from the worksite provided to labour?	Yes, for migrant labourer but no provision for unskilled local labourer.

		8. SUPERVISION BY LABOR OFFICIALS
8.1	Has the worksite / campsite been inspected by a labour official?	In 20-22 November, 2017 and 04-06 February, 2018 WB team visited the work area of CEIP-1,
8.2	How many times has the worksite / campsite been inspected by a labour official since commencement of work?	Six times since commencement from WB. From the part of PMU and BEDB, visited the woks site frequently, as per the need basis.
8.3	What documents were inspected by labour officials?	Accident /injury register, salary sheet/record
8.4	What documents were maintained and which ones were not?	Safety training record, accident register, safety guideline document, compliance register, GRM system notice. Nothing missing, if anything required please give us the valuables suggestion. We will ensure it in work site.
8.5	What directions were given by labour officials?	About personal health and safety
8.6	What is the mode of compliance with such directions?	Action taken in field level as soon as possible
8.7	Are you facing any legal proceedings on labour issues in Labour Court/ Other?	None;

	9. ACCIDENTS, EMERGE	9. ACCIDENTS, EMERGENCIES AND INCIDENTS (Please provide Polder wise description of Facilities)					
9.1	What is the nature of accidents / emergencies   No accident so far has been taken place						
	usually occurring at a worksite like yours?						
9.2	Is a functioning First Aid available at the campsite / worksite?	Yes					
9.3	Is functioning fire-fighting equipment available at the campsite / worksite?	Yes					
9.4	Which is the nearest doctor / clinic / dispensary?	Within some kilometres, alert by mobile phone of which the number is known to all Chinese people (Chinese medical doctor available); doctor covers the four Polders					
9.5	Which is the nearest hospital?	The nearest hospital is situated at Upazila head quarter. But there some clinic or satellite clinic					











	9. ACCIDENTS, EMERGE	NCIES AND INCIDENTS (Please provide Polder wise description of Facilities)
		inside the polder. If any worker required critical services then he/she refer to Khulna or Dhaka. The contractor have own car for every camp site and CC block manufacturing site to transport he/she to Khulna or Dhaka.
9.6	Which is the nearest Police Station?	In any Polder, there is Police office close-by, within 10 km range.  On the other hand, a team of 2-3 nos. police available in work camp site and cc block manufacturing site cum residential site. If required they will help us. But even no situations arise to do this.
9.7	Are details of nearest doctor / clinic / dispensary / hospital / Police station available and prominently displayed at worksite / campsite?	Yes
9.8	What is the system of informing next of kin?	For the migrant worker, there is focal person to deal with the issue. The contact numbers of all workers are well documented. For the local worker, the system is same. Bengali senior staff employed by the Chinese contractor.
9.9	What is your familiarity with accident reporting procedures?	Chinese Contractor holds regular drills on procedures and protocols to enact in case of accidents
9.10	What is your familiarity with police reporting procedures?	We are well familiar to local police reporting system and we have their contact number and relation. So far, no such incident whereby Police is to be called upon. It is worthy to mention that Contractor site camps are secured by police protection permanently.
9.11	Is there any mechanism to address the work place Sexual Harassment of Women at the project sites?	Yes (sanctions are known to Chinese workers and their bosses). Mechanism is there. We have gender policy. There is complaint system to mitigate sexual harassment. Finally, legal step can be applied where necessary;











## Initial information on labour influx risks, requirements and implication for work package W-02 under CEIP-1

		10. PROJECT DATA		
1.1	Name of Project	Coastal Embankment Improvement Project - Phase I (CEIP-1)		
1.2	Contract Package	Package-2		
1.3	Date of Commencement	12 <sup>th</sup> July, 2017		
1.4	Date of Completion	30 <sup>th</sup> June, 2022		
1.5	Location	Polder-39/2C, Polder-40/2, Polder-41/1, Polder-43/2C, Polder-47/2 & Polder-48		
1.6	Name and Contact Information	Chongqing International Construction Corporation		
	(email/phone) of Contractor	cicobangladesh@gmail.com/+8801917264485		
1.7	Name and Contact Information	None		
	(email/phone) of all sub-Contractors			
1.8	Type of Works (single site, linear,	1. Upgrading via new construction and re-sectioning of embankments with a length of about 209km;		
	clustered and construction duration)	2. Excavation and re-excavation of drainage channels in the Polders with a total length of about 188km;		
		3. Construction of 50 drainage sluices;		
		4. Repairing of 6 drainage sluices;		
		5. Construction of 73 flushing sluices;		
		6. Repairing of 8 flushing sluices;		
		7. Construction of embankment slope protection works with a total length of some 9.5km;		
		8. Construction of river bank protection works with a total length of 5.40 km;		
		9. Construction of 8 Khal Closing Closures with varying widths between 35m to 60m;		
		10. Dismantling of 36 drainage sluices, 70 flushing sluices and road pavement for about 50 km;		
		11. Construction of RCC Flood wall with a length of about 17km;		
		12. Construction of Road Pavement with a length of about 51km.		
		Construction duration: 42 months		

	11. INITIAL SCREENING LABOR INFLUX REQUIREMENTS AND IMPLICATIONS				
2.1	Will the project potentially involves an	potentially involves an Yes, scattering all over the construction sites. There are no foreign labours mobilized onsite.			
	influx of migrant workers? If yes, are				
	there also foreign laborers mobilized				
	on site?				
2.2	Is the influx of non-local workforce	Yes, these benefits are typically related to economic opportunities through employment and/or training by the project, or through			
	significant for the local community?	selling goods and services. Other benefits include the provision of local infrastructure (e.g., access roads, power or water connection)			
		which is developed for the project and which serves the community beyond the project duration.			
2.3	What are the opportunities for local	It will bring more employment opportunities to the local labours. It will improve the education status because of workers' training.			
	laborers?				
2.4	Frequency of outsider's visit	Normal			
2.5	Environmental sensitivity of the project	Fuel supply for cooking and heating, fuel storage area, by-pass road construction, sanitation, water supply and construction work.			
	site				











2.6	Community e	experience	with	similar	Embankment construction, Bridge construction and road pavement construction
	projects?				

		12. SOCIO-ECONOMIC CONSIDERATIONS
3.1	How similar are local and migrant labour backgrounds? (cultural, religious and demographic considerations)	The labour no matter where they from are Bangladesh citizen. They almost have the same cultural and religious background. The demographics are shifted just from one region to another and there is no change on total demographics of Bangladesh.
3.2	Are there increased competitions for resources (e.g. accommodation, water, food, fuel) with the local community?	More water, electricity, medical services, transport, education and social services will be required with the execution of works.
3.3	Given local community characteristics any specific adverse impacts anticipated?	It will bring more influx of additional population and Increased pressure on accommodations and rents, Increase in traffic and related accidents

	13. LOCAL COMMUNITY (Please provide Polder wise description of Facilities)								
4.1	Size of Local Population	Polder-39/2C: 84853, Polder-40/2: 41317, Polder 41/1: 41051, Polder-43/2C: 14851, Polder-47/2: 5411, Polder-							
		48: 26260							
4.2	Working age population and capacity (education, skills,	No information							
	experience)								
4.3	Working age population capacity	Education	Skill	Experience					
		No information	No information	No information					
4.4	Local capacity for infrastructure, services, utilities, health	The health centre and hospital a	re available in local place.						
	(please provide a short brief)								
4.5	Availability of accommodation, food, water (please provide	Accommodation, water and food is available to the local community.							
	a short brief)								
4.6	Are there any security considerations?	Yes							
4.7	Are there any marginalized, vulnerable, ethnic,	No							
	indigenous- communities?								
		14. MAINTENANCE OF OT	HER LABOR RECORDS						
5.1	Is a copy of photo ID of each labourer kept with the	Yes							
	Contractor/ Sub-contractor?								
5.2	Is contact information of labour's next-of-kin kept for	No							
	each labourer?								

## 15. LABOR PROFILE (Please provide Polder wise information)

This data is to be collected for each Polder where civil works has commenced, and cover the regular labour, temporary labour, labour hired through sub-contractors or labour contractors / groups.

6.1	Number of laborers by sex	Male			Female	Total
		1089		18		1,107
6.2	Number of laborers by skill	Skilled	Semi-skilled		Unskilled	Total
		535	405		167	1,107
6.3	Number of laborers by origin	Local (same or adjoining	Other distri	icts	Other Country	Total











		district)					
		743	305			59	1,107
6.4	Number of laborers by age	18-25		25-50		Above 50	Total
		378	68	0	49	1,107	
6.5	Source of labour	Contractor	Subcontractor	Indepe	ndent	Other	Total
		1,107				0	1,107

	16. FACILITIES (Please provide Polder wise description of Facilities)										
7.1	Details of labour camps	Number	Permanent/Temp.	Location	Distance from nearest village/habitation						
		6	Temporary	Near the project	Within 1 km						
				site							
7.2	Type of housing in labour camp on leased land	Temporary shelter									
	(temporary shelters / kuchha /pukka)										
7.3	Is there any housing on public land like roadsides, open	Yes, there are housing	s on open field.								
	fields and other spaces?										
7.4	Is there any housing in rented accommodation in	Yes, it is rented by the	Chinese Contractor as ter	mporary shelter.							
	residential areas? If so, who is it rented by?										
7.5	How many laborers have families on/near worksite?	No information									
7.6	Likelihood of family members accompanying (visiting)	Not allowed									
7.7	Is drinking water available on site and at the campsite?	Yes									
7.8	Are latrines and urinals provided on site and at the	Yes									
	campsite?										
7.9	Are First Aid facilities provided on site?	Yes									
7.10	Does a doctor visit the worksite / campsite regularly?	No, sometimes.									
7.11	Is there a tie-up with a hospital or dispensary near the	Yes									
	worksite / campsite										
7.12	Is there a facility for cooking / canteen facility for all	No									
	labour?										
7.13	Are leisure activities / facilities available for all labour	Yes									
7.14	Is transport to and from the worksite provided to labour?	Yes									

		17. SUPERVISION BY LABOR OFFICIALS
8.1	Has the worksite / campsite been inspected by a labour official?	No
8.2	How many times has the worksite / campsite been inspected by a labour official since commencement of work?	None
8.3	What documents were inspected by labour officials?	None
8.4	What documents were maintained and which ones were not?	None











8.5	What directions were given by labour officials?	None
8.6	What is the mode of compliance with such directions?	None
8.7	Are you facing any legal proceedings on labour issues in	No
	Labour Court/ Other?	

	18. ACCIDENTS, EM	TERGENCIES AND INCIDENTS (Please provide Polder wise description of Facilities)
9.1	What is the nature of accidents / emergencies usually occurring at a worksite like yours?	Drowning, Injury from machine
9.2	Is a functioning First Aid available at the campsite / worksite?	Yes
9.3	Is functioning fire-fighting equipment available at the campsite / worksite?	Yes
9.4	Which is the nearest doctor / clinic / dispensary?	Polder-39/2C: Digital X-ray Clinic, 5 minutes by car away from the campsite, 01717-997-914, Kamrunnasar Polder-41/1: DR.Abudus salam M.B.B.S Ex-medical officer of Barguna general hospital, clinic-sharif x-ray clinic, Dispensary mouir medical hall.  Polder-47/2: 1 km from our working site to the nearest dispensary Polder-48: 100 m from our temporary camps to the nearest dispensary but the doctor and clinic are 1 km away.
9.5	Which is the nearest hospital?	Polder-39/2C: Upazila Health Complex, 5 minutes by car away from the campsite, 01735-950-462, Fakrel Islam. Polder-41/1: Barguna sader hospital Polder-47/2: 10 km from our working site to the nearest hospital. Polder-48: the nearest hospital is 3 km towards the seaside.
9.6	Which is the nearest Police Station?	Polder-39/2C: Bandarie Police station, 5 minutes by car away from the campsite, 01713-374-337, Kamruzzaman.  Polder-41/1: Barguna sader police station.  Polder-47/2: 8 km from our working site to the nearest police station.  Polder-48: the nearest police station is 3 km approximately around the third bridge.
9.7	Are details of nearest doctor / clinic / dispensary / hospital / Police station available and prominently displayed at worksite / campsite?	Polder-39/2C: Yes, such information shall be printed on paper and displayed at the site office.  Polder-41/1: DR.Abudus salam M.B.B.S Ex-medical officer of Barguna general hospital, clinic-sharif x-ray clinic, Disppensary mouir medical hall, Barguna sader hospital, Barguna sader police station, above mentioned details information is true and they are able to respond within short period and mentioned location is very nearest to our worksite.  Polder-47/2: Yes. Such, information shall be printed on paper and displayed at the site office.  Polder-48: Yes, such information shall be printed on paper and displayed at the site office.
9.8	What is the system of informing next of kin?	A phone number chat including all the Chinese people has been distributed to all working site/ campsite, anything happening at site will be reported immediately to the person who is in charge of corresponding issue.
9.9	What is your familiarity with accident reporting procedures?	For any accident happened at site, the foreman shall report to the site office and site manager immediately, and site office shall write on the accident log book for records. Then site office shall report to the corresponded local government office.
9.10	What is your familiarity with police reporting procedures?	So far, no such incident whereby Police is to be called upon. The Contractor camps are secured by police.
9.11	Is there any mechanism to address the work place Sexual Harassment of Women at the project sites?	No, because all male workers at the project working at sites and the working place for female staff are limited in the camp and office.











# **Annex 3: Key Performance Indicators and Targets per PAD/RDPP**

Project Development Object	tive Indic	ators				
To increase the area protected in select	ed polders fro	om tidal floo	ding and freque	ent storm surges		
Indicator Name	Unit of Measure		Baseline	Actual (Previous)	Actual (Current)	Target
Gross area protected	ha	Value	0.00	30,350.00	37,310.00	66,012.00
	Sub Type	Date	22-Apr-2013	28-Sep-2020	28-Feb-2021	30-Jun-2022
		Comments			Area protected is in proportion to the share of embankment with earthwork completed.	The end date was revised during the restructuring
Indicator Name	Unit of Measure		Baseline	Actual (Previous)	Actual (Current)	End Target
Direct project beneficiaries from increased resilience to climate change (number)	person	Value	0.00	333,024.00	339,017.00	724,202.00
	Sub Type	Date	22-Apr-2013	28-Sep-2020	28-Feb-2021	30-Jun-2022
		Comments			Beneficiaries are in proportion to the share of embankment with earthwork completed	The end date was revised during the restructuring
	Unit of Measure		Baseline	Actual (Previous)	Actual (Current)	End Target
Female beneficiaries	Percentage	Value	0.00	50.00	50.00	50.00
To improve agricultural production by r	educing salin	e water intru	usion in selected	polders		
Indicator Name	Unit of Measure		Baseline	Actual (Previous)	Actual (Current)	End Target
Increase cropping intensity	Percentage	Value	140.00	140.00	140	180.00
	Sub Type	Date	22-Apr-2013	28-Sep-2020	28-Feb-2021	30-Jun-2022
		Comments			Will be calculated via end-line survey, though mid-line survey may also show results, in which case they will be reported.	The end date was revised during the restructuring
To improve the Government of Banglad	esh's capacit	y to respond	to an emergen	су		
Indicator Name	Unit of Measure		Baseline	Actual (Previous)	Actual (Current)	End Target











Contingent Emergency Appropriation	Text	Value	NA	N/A	N/A	Triggered if requested
	Sub Type	Date	22-Apr-2013	28-Sep-2020	28-Feb-2021	30-Jun-2022
		Comments			Not Triggered Yet	The end date was revised during the restructuring
Intermediate Results Indic	ators					
Rehabilitation and Improvement of Po	lders					
Indicator Name	Unit of Measure		Baseline	Actual (Previous)	Actual (Current)	End Target
Length of Upgraded Embankment	km	Value	0.00	227.885	239.358	408.00
	Sub Type	Date	22-Apr-2013	31-Mar-2021	30-Apr-2021	30-Jun-2022
		Comments		W-01: 179.509 Km (out of 200.617 Km) W-02: 48.376 Km (out of 208.03 Km)	W-01: 181.009 Km (out of 200.617 Km) W-02: 58.349 Km (out of 208.03 Km)	The end date was revised during the restructuring
Indicator Name	Unit of Measure		Baseline	Actual (Previous)	Actual (Current)	End Target
Drainage Structures replaced	Number	Value	0.00	41	42	88.00
	Sub Type	Date	22-Apr-2013	31-Mar-2021	30-Apr-2021	30-Jun-2022
		Comments		W-01: 38 number (out of 38) W-02: 3 number (out of 51)	W-01: 38 number (out of 38) W-02: 4 number (out of 51)	The end date was revised during the restructuring
Indicator Name	Unit of Measure		Baseline	Actual (Previous)	Actual (Current)	End Target
Drainage Structures Repaired	Number	Value	0.00	2.00	2.00	8.00
	Sub Type	Date	22-Apr-2013	31-Mar-2021	30-Apr-2021	30-Jun-2022
		Comments		W-01: 2 number (out of 2) W-02: 0 number (out of 6)	W-01: 2 number (out of 2) W-02: 0 number (out of 6)	The end date was revised during the restructuring
Indicator Name	Unit of Measure		Baseline	Actual (Previous)	Actual (Current)	End Target
Flushing Inlets Replaced	Number	Value	0.00	30	31	80.00
	Sub Type	Date	22-Apr-2013	31-Mar-2021	30-Apr-2021	30-Jun-2022
		Comments		W-01: 29 number (out of 29) W-02: 01 number (out of 51)	W-01: 29 number (out of 29) W-02: 02 number (out of 51)	The end date was revised during the restructuring
Indicator Name	Unit of Measure		Baseline	Actual (Previous)	Actual (Current)	End Target











Flushing inlets Repaired	Number	Value	0.00	15	15	44.00
	Sub Type	Date	22-Apr-2013	31-Mar-2021	30-Apr-2021	30-Jun-2022
		Comments		W-01: 14 number (out of 14)	W-01: 14 number (out of 14)	The end date was revised during the restructuring
				W-02: 1 number (out of 32)	W-02: 1 number (out of 32)	
Indicator Name	Unit of Measure		Baseline	Actual (Previous)	Actual (Current)	End Target
Length of Drainage Channels Upgraded	km	Value	0.00	205.07	213.51	305.00
	Sub Type	Date	22-Apr-2013	31-Mar-2021	30-Apr-2021	30-Jun-2022
		Comments		W-01: 136.799 Km (out of 150.299 Km) W-02: 68.70 Km (out of 154.751 Km)	W-01: 136.799 Km (out of 150.299 Km) W-02: 76.708 Km (out of 154.751 Km)	The end date was revised during the restructuring
Indicator Name	Unit of Measure		Baseline	Actual (Previous)	Actual (Current)	End Target
Length of River Bank Protection	km	Value	0.00	8.550	8.610	9.37
	Sub Type	Date	22-Apr-2013	31-Mar-2021	30-Apr-2021	30-Jun-2022
		Comments		W-01: 4.25 Km (out of 4.25 Km)	W-01: 4.25 Km (out of 4.25 Km)	The end date was revised during the restructuring
				W-02: 4.300 Km (out of 5.691 Km)	W-02: 4.36 Km (out of 5.691 Km)	
Indicator Name	Unit of Measure		Baseline	Actual (Previous)	Actual (Current)	End Target
Length of Slope Protection	km	Value	0.00	15.12	17.856	28.00
	Sub Type	Date	22-Apr-2013	31-Mar-2021	30-Apr-2021	30-Jun-2022
		Comments		W-01: 18.116 Km (out of 19.766 Km) W-02: 1.150 Km (out of 9.476 Km)	W-01: 16.456 Km (out of 19.766 Km) W-02: 1.400 Km (out of 9.476 Km)	The end date was revised during the restructuring
Implementation of Social and Environ	mental Manag	ement Frame	eworks and Plans	· ·		
Indicator Name	Unit of Measure		Baseline	Actual (Previous)	Actual (Current)	End Target
Area Afforested	На	Value	0.00	332.00	340.60	600.00
	Sub Type	Date	22-Apr-2013	28-Sep-2020	31-Jan-2021	30-Jun-2022
		Comments			302.60 ha embankment plantation and 38.00 ha foreshore plantation	The end date was revised during the restructuring











Indicator Name	Unit of Measure		Baseline	Actual (Previous)	Actual (Current)	End Target
Water Management Association (WMA)	Number	Value	0.00	0.00	0	10.00
	Sub Type	Date	22-Apr-2013	28-Sep-2020	31-Jan-2021	30-Jun-2022
		Comments			WMG Registration: 125 (out of 143)	The end date was revised during the restructuring
Construction Supervision, Project Mon	itoring and Ev	aluation, and	d Coastal Zone N	Monitoring		
Indicator Name	Unit of Measure		Baseline	Actual (Previous)	Actual (Current)	End Target
Improved coastal monitoring (Text)	Text	Value	Limited Data	In Progress	In Progress	Modelling of the long-term physical processes and other relevant phenomena (subsidence, climate change, river morphology etc.) (scale: macro, meso and micro).      An investment plan describing a phased polder improvement roadmap for Bangladesh Coast.
	Sub Type	Date	22-Apr-2013	28-Sep-2020	31-Jan-2021	30-Jun-2022
		Comments			<ol> <li>Some of the interim Reports of Macro and Mesoscale Modelling have been received and currently those are being Other Modelling works are in progress</li> <li>The investment plan is in progress, these are also linked to the completion of the modelling works, which are underway</li> </ol>	Reflecting the scope of works of the analytics (long-term monitoring, research and analysis of the coastal zone).  The end date was revised during the restructuring
Project Management, Technical Assista	ance, Training	and Strategi	c Studies			
Indicator Name	Unit of Measure		Baseline	Actual (Previous)	Actual (Current)	End Target
BWDB Person Days of training provided	Number	Value	0.00	461.00	536.00	1,200.00
	Sub Type	Date	22-Apr-2013	28-Sep-2020	22-Feb-2021	30-Jun-2022
		Comments				The end date was revised during the restructuring
Indicator Name	Unit of Measure		Baseline	Actual (Previous)	Actual (Current)	End Target
Grievance Redress Committee (GRC)	Number	Value	0.00	36.00	36.00	36.00
	Sub Type	Date	22-Apr-2013	31-Mar2021	30-Apr-2021	30-Jun-2022
		Comments			All Committees are formed and functional	The end date was revised during the restructuring
Indicator Name	Unit of		Baseline	Actual (Previous)	Actual (Current)	End Target











	Measure					
Detailed design of future 7 Polders (including EIA, RAP/LAP)	Number	Value	0.00	7.00	7.00	7.00
	Sub Type	Date	22-Apr-2013	31-Mar2021	30-Apr-2021	30-Jun-2022
		Comments		All Design completed by	All Design completed by consultant	The end date was revised during the restructuring
				consultant  Embankment: Approved (all, 210.030 km)  Drainage Channel – Design done, approval (7)  DS: Design done (53), approval (52)  FS: Design done (19), approval (19)  RBP: Design done (1.6 km), approval (1.60)  SPW: Design done (4.78), approval (4.78)  EIAs for 6 polders being revised in line with the IPOEvetted EIA for Polder 14/1	<ul> <li>Embankment: Approved (all, 210.030 km)</li> <li>Drainage Channel – Design done, approval (7)</li> <li>DS: Design done (53), approval (52)</li> <li>FS: Design done (19), approval (19)</li> <li>RBP: Design done (1.6 km), approval (1.60)</li> <li>SPW: Design done (4.78), approval (4.78)</li> <li>EIAs for 6 polders being revised in line with the IPOE-vetted EIA for Polder 14/1</li> </ul>	Get update from CE Design Circle regarding package 3 design approval.









